KUBOTA TRACTOR CORPORATION

1000 Kubota Drive, Grapevine, TX 76051 Tel 888-4 KUBOTA

Visit our web site at: KubotaUSA.com





Specifications			RTV-XG850			
Model name						
Type Body color			General purpose			Special Black
Body colo			Orange	Orange, Green and Desert Sand	RealTree®* AP Camouflage	Біаск
Engine	Type		2-cylinders, 4-cycle, Gas, DOHC			
	Displacement cc					
	Horsepower HP (kW) /rpm					
	Cooling system		Liquid 56, 650			
		Ah, CCA				
Transmiss				CVT PLUS (CVT with		
Gear selection Max. Traveling speed mph (km/h)		Hi-Lo range forward, neutral, reverse 0-40 (0-64.4)				
	Front differential	pn (km/n)	Limited-slip differential			
4WD system Steering	Rear differential		EnniceU-sing onnerential Foot operated differential lock			
	near differentiar		Foot operated universities and the second se			
Steering			4-wheel hydraulic disc brake			
Brakes	Front / Rear					
	Parking brake		Rear wheel, hand operated Independent, Dual cast iron A-arms with adjustable spring preload			
Suspension Ground clearance	Front suspension					
	Front suspension travel	in. (mm)	9 (229) Independent with coil over shock			
	Rear suspension		· ·			
	Rear suspension travel	in. (mm)	8.5 (216)			
	Front	in. (mm)	<u>9.8 (249)</u> 9.9 (249)			
		9.9 (249) LED (High-Low) with 2 reflectors				
Headlight						
Occupant Protective System (OPS)	Tubular overhead structure	in. (mm)	2.0 (50.8)			
	Sear bens		3-point SAE J2194 and OSHA ROPS standards			
	Certification				A ROPS standards	
Seating			2			
Dimonsions	Length	in. (mm)	117 (2,973) *without bumper 119.6 (3,093) *include bumper			
	Width	in. (mm)	63.2 (1.605)			
	Height, overall	in. (mm)	79.5 (2,020) *include ROPS 52 (1,320)			
Dimensions	Front tread centers Rear tread centers	in. (mm)	52 (1,320) 52 (1,320)			
		in. (mm)	80.5 (2,045)			
	Wheelbase	in. (mm)				
	Turning radius	ft. (m)	13.1 (4.0)			
Weight Ibs. (kg)		1,761 (799) *dry				
Towing capacity Ibs. (kg)		Flat : 2,000 (907.2) / Slope : 1,550 (703)				
Payload c		lbs. (kg)		1,435 (
Cargo bed	Material		Steel			
	Width x Length x Depth	in. (mm)	40.5 x 57.5 x 11.4 (1,030 x 1,465 x 290)			
	Volume	cu. F. (m³)	15.2 (0.43)			
	Cargo bed load	lbs. (kg)	1,000 (454) / 600 (272) *California model			
	Dumping system		Manual			
	Power Lift			Optional electric hydraulic power lift		
Fuel tank capacity US gal (L)		8.64 (32.7)				
Sound rating at operator's ear at max rpm db. (A)		89.8				
Tires	Front and rear	ATV	25 x 10-12, 6-ply			
		HDWS		0-12, 6-ply	Optional	25 x 10-12, 6-ply
Front guard			Optional		Standard front guard	
Alloy wheel			Optional	Optional: Orange, Green / Standard: Orange (Bed liner, ATV tire model), Desert sand	Optional	Standard
Steering tilt			Not available	Standard		
Spray-on bed liner			Not available	Optional Standard		Standard

. LIMITED . 2YB/1000 HB WARRANTY

ealtree®" is a registered trademark of dan Outdoor Enterprises, Ltd. company reserves the right to change above specifications without notice. values in "Ground clearance" and sight" are those of the machine equipped he tires in the table above. highway use only.

a Tractor Corporation reserves the right to be the stated specifications without notice. brochure is for descriptive purposes only easonable efforts were used to set forth the information; some items shown may nal and some products shown may not able at all dealerships. Kubota disclaims sentations and warranties, express d, or any liability from the use of this . For complete warranty, safety and nformation, consult your local Kubota ad the operator's manual. Power (HP/ and the operator's manual. Power (HP/ d other specifications are based on various ds or recommended practices. For your Kubota strongly recommends the use of a Protective Structure (ROPS) and seat belt st all applications. This brochure is intended United States and US territories only. For ion regarding Kubota products or services these areas, see Kubota Corporation's global A. Kubota does not provide parts, warranty or or any Product which is re-sold or retailed puntry other than the country for which the untry other than the country for which the were designed or manufactured.

Kubota Genuine Parts or maximum 📻 erformance, lurability and afety



KUBOTA 4WD GASOLINE UTILITY VEHICLE

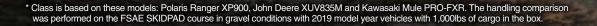
For Earth, For Life Kubota



DURABILITY MEETS SPEED

The RTV-XG850 is the ultimate Sidekick for work or play. Durability meets speed, so you can get your work done quickly. We deliver on this with class-leading* handling and acceleration with cargo. Leaving plenty of time to do what you love, with those you love. Every machine comes standard with our 2 year or 1,000 hour warranty, because trust is earned, not given.





2



READY FOR EVERYTHING

• POWER THROUGH IT • DO IT WITH PURPOSE • ELEVATE YOUR EXPERIENCE • YOUR RELIABLE ADVANTAGE

KUBOTA 4WD GASOLINE UTILITY VEHICLE



The desert sand color is a limited edition. It will be available in 2022 as an accessory-equipped vehicle

POWER THROUGH IT

When the great outdoors calls, jump in your Sidekick and hit the gas. The Sidekick's powerful 48 HP gasoline engine gives you the speed to get there fast. Up to 40 mph fast. With impressive acceleration and torque, you can cover long distances and rough terrain with confidence. It's the sort of confidence you get with an advanced all-new twin cylinder engine.





Powerful gas engine

The Sidekick's quick acceleration and high transport speed—up to 40 mph come from a powerful 48 HP gasoline engine. Equipped with a CVT Plus transmission, this rugged, water-cooled engine provides plenty of torque for an astonishingly quick and smooth take-off. ISC (Idle Speed Control) and highland correction ensure stable power for most situation. You should not have to worry about overheating with a built-in microcomputer that monitors engine oil temperature and sounds an alarm.



CVT Plus (Continuously Variable Transmission with Centrifugal Clutch)

The Sidekick is equipped with Kubota's worry-free CVT Plus transmission. The centrifugal clutch keeps the thick, doublecogged belts tight for minimal slippage, ensuring fast response and excellent belt durability. Fully shielded to keep out dust and water, the CVT Plus also cools the CVT belts with a large cooling fan for even greater durability.

Power supply

The Sidekick offers electrical power for a wide range of equipment. The regulator and fully shielded generator are controlled by a microcomputer to ensure stable power for most attachment, including a work light, optional LED headlight, heater or winch.



DO IT WITH PURPOSE

Power and speed combined with agility and stability, provides best in class acceleration and handling*.

Designed for easy handling at any speed, it's always a comfortable drive thanks to the enhanced speed-sensitive EPS (Electronic Power Steering). Tuned front and rear independent suspension offers a consistently smooth ride with rugged loading performance, while the engine assists braking for control during descents. Plus, a selectable full-time 4WD gives you the perfect traction and control on any terrain.

*Class is based on these models: Polaris Ranger XP900, John Deere XUV835M and Kawasaki Mule PRO-FXR. The handling comparison was performed on the FSAE SKIDPAD course in gravel conditions with 2019 model year vehicles with 1,000lbs of cargo in the box.

Light at low-speed and firm at high-speed, the Sidekick's speed-sensitive 45A EPS (Electronic Power Steering) offers exceptional steering control, improving not only handling, but also stability. Standard on all models, the EPS helps to keep driving characteristics even when the vehicle is carrying cargo, or when implements are installed on the front of the vehicle.





Speed-sensitive EPS



Front and rear independent suspension

Even with a full load, the suspension system helps prevent the vehicle from bottoming out. Front and rear independent suspension delivers a smooth ride with plenty of clearance. It's designed for the perfect balance of comfort and capable loading performance.



Selectable full-time 4WD

The selectable 4WD system ensures outstanding traveling performance, even with load, providing traction and control in various terrains. The 4WD system can easily be turned off when 2WD is sufficient for current driving conditions.

ELEVATE YOUR EXPERIENCE

Got a big hauling job? Get a Sidekick. It's built to handle a wide range of hauling jobs, from gear and supplies to tools and materials. And it can carry a lot, up to 15.2 cubic feet or half a ton (1,000 lbs*.) in a rugged steel cargo box with optional electric hydraulic lift for fast and effortless dumping.

The Sidekick is even ready to tow your boat, trailer and more by providing a 2,000 lbs. of towing capacity and standard trailer hitch. And don't worry about losing your gear in rough terrain. Strong and sturdy steel cargo tie-down hooks help keep it secure.

*600 lbs. on CA. models



Towing capacity

Be confident in the power of your Sidekick. With a classleading 2,000 lbs. (1,500 lbs. on inclines) towing capacity and standard trailer hitch, it's ready for a wide range of towing jobs, from boats to trailers and so much more.



Carry up to 15.2 cubic feet of cargo

The Sidekick really shines when you've got a big job to do. Its heavy-duty steel cargo box can carry up to 15.2 cubic feet or half a ton (1,000 lbs.) of tools, firewood, gear, supplies, building material-whatever needs to be moved from here to there. Plus, with seriously smooth suspension and extra clearance, the Sidekick is designed to help prevent bottoming out. So go ahead, load it up!



Handle any terrain

Limited Slip Differential (LSD) provide exceptional handling in all conditions. The Sidekick 4wd system is design to deliver optimum handling in all terrain condition, even fully loaded with cargo or towing 2,000 lbs. on a trailer.





Dumping cargo box

Fast and effortless, the Sidekick's cargo box with standard assist damper or optional electric over hydraulic lift makes short work of unloading cargo. Simply lift the cargo box or push the switch to dump and watch as the cargo box rises and your cargo slides out. Now that's easy.

YOUR RELIABLE ADVANTAGE

Wherever you go, the Sidekick will make the journey comfortable and convenient. From the new ergonomic meter panel steering wheel and shift knob, to the bright LED headlights and a ton of convenience utility features, the Sidekick has everything you need to enjoy the trip.



The smart new meter panel alerts you to all major vehicle functions with seatbelt and parking brake alarms and overheating and intermediate gear control indicators. The modern white LCD display provides excellent visibility at all times, even under difficult lighting conditions.



Performance enhanced steering wheel and shift knob

Designed to match the Sidekick's bold style, the ergonomic steering wheel and shift knob improve driver experience and overall comfort. The angle of the steering wheel can be adjusted* to fit your posture for easier handling and greater control. (*Tilt Steering not available on general purpose model)



LED headlights

Let your Sidekick lead the way with cuttingedge LED headlights that offer improved brightness and visibility—and last longer, too! For even greater brightness, a 4-headlight option is available.



Half doors and shoulder guards

Half doors on both sides keep out dirt, brush and other unwanted elements. Also new redesigned side bars make it easier to get in and out. Shoulder guards on the ROPS help keep occupants safely inside the vehicle during tight turns.



Newly designed flat bench seat

designed to provide hours of working smart.



The new flat bench seat is ergonomically comfort. Providing the appropriate space for both driver and passenger-now that's



Under-seat storage compartments

Large compartments under the split-bench seats are ideal for storing tools, tie-downs and personal items.



Glove box

A large glove box on the passenger side provides quick and convenient access to personal items and frequently used gear. For safety and security, the glove box is equipped with a cover and a key*.

(*glove box door not available on general purpose model)



Cup holder

A convenient cup holder keeps your or other electronic beverage tumbler or device on the go travel mug secure with a convenient and always within DC outlet. reach.



Charge your phone



ACCESSORY PACKAGES



MARKSMAN PACKAGE

The Sidekick Marksman package is the hunter's ideal running mate. Built for the thrill of the hunt, 18 accessories provide more capability and protection. Perfect for those who need to cover long distances, move quickly, or will be hunting in especially rough or uneven terrain.

\$3,174 MSRP* 18 Accessories

Model Shown: \$15.402*

Key Accessories



Flip Down Windshield WARN VRX Winch \$595.00 \$415.00



LED Work Lights* Under Body Protection* \$513.18 \$850.40 (* Includes lights and mounting kits) (* Includes protection accessories)



FRONTIER PACKAGE

This is the Sidekick Frontier package, which makes direct eve contact with the best outdoor rides you've ever had, and dares to do better. 18 accessories increase comfort, storage and capability to help elevate your outdoor experience.

\$8,066 MSRP* 18 Accessories Model Shown: \$15.622*

Key Accessories



CAB COMPONENTS

Cab accessories provide increased protection from the elements, and offer additional comfort. From windshields. to mirrors, and full cab enclosures we have you covered.

LIGHTING

For those who don't let anything get in their way when they have something to get done, lighting options illuminate your way enhancing visibility in low-light conditions.

Note: Pricing is for year 2022 models. Vehicles shown in images are year 2021 models. Model prices exclude taxes, license, title and other applicable fees. Package prices exclude taxes, and installation fees. Installation rates vary.

ACCESSORIES & IMPLEMENTS



Sport Roof 77700-VP0800A \$355.00





Break Away Side Mirrors* 77700-10706 \$190.00 (* for 2 mirrors)


Poly Windshield



Glass Windshield 77700-VP0802 \$755.00

PROTECTION

Building on an already durable platform, these accessories enhance protection of key components and increase the versatility of the machine. Ensuring you can rely on your Sidekick, day in and day out.



Bush Guard K7811-99230 \$88.49

Rear Bumper K7811-99250 **\$254**.94





Tail Lamp Guard K7811-99660 \$140.55

A-Arm Guard* K7811-99150 \$227.91


(* Price of one set, different part numbers for front and rear sets



LED Headlights Upgrade K7811-99680 \$411.07



Switch Panel 77700-10732 \$99.00



13.5" Light Bar 77700-VP0891 \$395.00



Turn Signal / Hazard Kit K7811-99610 \$307.40

WORK

Sidekick owners know the fun starts when the work does. Nothing feels better than a job well done. These accessories make quick work of even the toughest jobs.



Electric Bed Lift K7811-99670 \$900.77



WARN AXON 3.500 lb Winch 77700-11556 \$645.00



72" Snow Blade \$2.289.00



Interior Rearview Mirror 77700-VP0816 \$45.00

