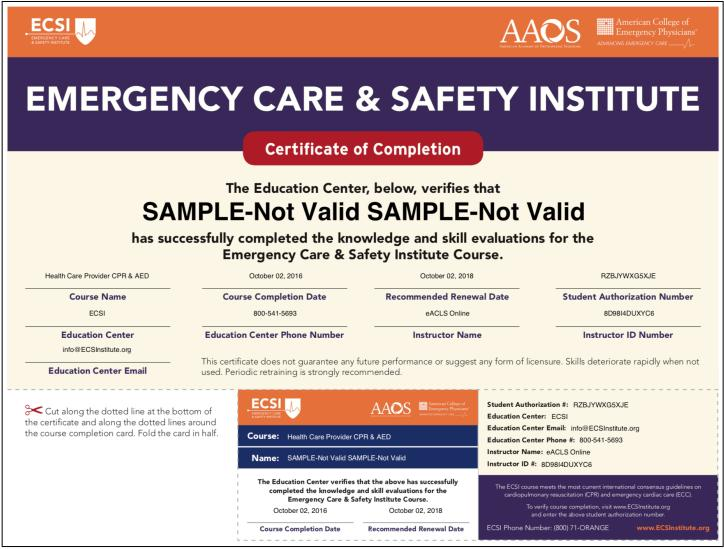
Pennsylvania Department of Health, Bureau of EMS Approved CPR Program Card Guide

AAOS – Emergency Care & Safety Institute – Healthcare Provider CPR (Professional)


Provider Certification



ECSI EMERGENCY CARE A JARETY INSTITUTE	AAAOOS	Student Authorization #: RZBJYWXG5XJE Education Center: ECSI
Course: Health Care Provider	CPR & AED	Education Center Email: info@ECSInstitute.org Education Center Phone #: 800-541-5693
Name: SAMPLE-Not Valid S	AMPLE-Not Valid	Instructor Name: eACLS Online Instructor ID #: 8D98I4DUXYC6
completed the knowledge Emergency Care & S	s that the above has successfully e and skill evaluations for the Safety Institute Course.	The ECSI course meets the most current international consensus guidelines on cardiopulmonary resuscitation (CPR) and emergency cardiac care (ECC). To verify course completion, visit www.ECSInstitute.org
October 02, 2016 Course Completion Date	October 02, 2018 Recommended Renewal Date	and enter the above student authorization number. ECSI Phone Number: (800) 71-ORANGE www.ECSInstitute.org

This card is valid in PDF form or printed out. Provider cards can be verified on our website at: http://ecsinstitute.org/EdCenter/StudentCertificateLookup.aspx

Instructor Certification



This card is valid in PDF form or printed out.

<u> American Heart Association – BLS Provider</u>

Provider Cards Electronic Cards

New Cards. Issue date beginning October 21, 2021.

BASIC LIFE SUPPORT	BASIC LIFE SUPPORT
BLS provider where the second states of the second	Training Center Name Training Center ID TC City, State TC Phone
Issue Date Renew By eCard Code To view or verify authenticity, students and employers should scan this QR code with their mobile device or go to www.heart.org/cpr/mycards.	Instructor Name Instructor ID © 2020 American Heart Association 20-3001 10/20

BASIC	CLIFE SUPPORT
BLS Provider	American Heart Association.
in accordance with the cu	pleted the cognitive and skills evaluations urriculum of the American Heart Association upport (CPR and AED) Program.
Issue Date	Renew By
Training Center Name	Instructor Name
Training Center ID	Instructor ID
Training Center City, State	eCard Code
Training Center Phone Number	QR Code 回訳回 XCS分詞 回訳家
	should scan this QR code with their mobile device or go to www.heart.org/cpr/mycards. leart Association. All rights reserved. 20-3001 10/20

Previous cards. Not valid after January 31, 2023. Last date to issue is January 31, 2021.

BASIC LIFE	SUPPORT	BASIC LIFE	SUPPORT
BLS Provider	American Heart Association	Training Center Name	
		Training Center ID	
The above individual has successfully evaluations in accordance with the Association Basic Life Suppor	curriculum of the American Heart	TC Address	
		TC Phone	
Issue Date Recommended	newal Date	Instructor Name	
To view or verify authenticity, students and employers		Instructor ID	
should scan this QR code with their mobile device or go to www.heart.org/cpr/mycards.	THE ALL	© 2016 American Heart Association 15-3001 3/16	




Layout

- **General:** All information on the eCard is digitally populated from the information entered by the Training Center Coordinator (TCC) or Instructor.
- Branding: eCards feature the official AHA logo.
- Copyright: All cards have a copyright notice.
- **Dates:** The issue date appears as the 2-digit month and day and 4-digit year. The recommended renewal date appears as the 2-digit month and 4-digit year, 2 years from the issue date.
- **eCard code:** The eCard code is printed on the card. The format of the code is the last 2 digits of the year the eCard was issued, followed by a 3-digit course code and a 7-digit random number. This code may be used by students or employers to access and verify eCards at www.heart.org/cpr/mycards.

- QR code: eCards feature a QR code, which can be scanned with a mobile device to view the eCard.
- Verification: eCards include the website address where students and employers can view or verify eCards.

Printed Cards




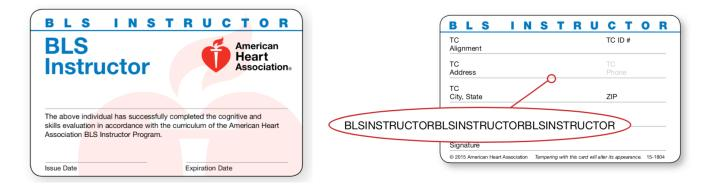
Training Center Na	ame					TC ID	#	
TC Info	City,	State		ZIP		TC Phone)	
Course Location								
Instructor Name						Inst. II	D #	
Holder's Signature								

Instructor Cards

New Cards. Issue date beginning November 18, 2020.

BASIC LIFE SUPPORT			BASIC LIFE SUPPORT
in accordance with t	completed the cognitive ar he curriculum of the Ameri e Support (BLS) Instructor	can Heart Association	Training Center Alignment Training Center ID TC City, State
Issue Date	Renew By	eCard Code	TC Phone Instructor ID
To view or verify authent should go to www.heart.	icity, instructors and employ .org/cpr/mycards.	yers	© 2020 American Heart Association 20-3016 10/20





Front of Card

- The course name is preprinted on the card.
- Indicate the student's name (eg, first name, middle initial, and last name).
- Heartsaver course completion cards also feature an area on the front of the card listing optional modules for the course. AHA Instructors are to strike through the optional modules **not** completed.
- Indicate the issue date as a 2-digit month and day, and 4-digit year (4/15/2017). For cards issued by International Training Centers using CPRverify, the date will follow the standard international format of 2-digit day, abbreviated month, and 4-digit year (15 Apr 2017).
- Indicate the recommended renewal/expiration date, 2 years from the issue date (2-digit month and 4-digit year; 04/2019). For cards issued by International Training Centers using CPRverify, the date will show the month, spelled out, and the 4-digit year (April 2019). The card is valid through the end of the month.

Back of Card

All of the following items are required unless otherwise noted:

- Indicate the TC's address and contact information.
- Indicate the name of the TC.
- Indicate the location of the course. Provide a general description of where the course was conducted.
- Indicate the TC's AHA identification number.
- Indicate the Instructor ID number.
- All information on the back of the card must be stamped, typed, or computer printed. It cannot be handwritten.
- On provider cards, indicate the Director's/Instructor's AHA Instructor Network identification number.
- On instructor cards, indicate the **receiving** instructor's AHA Instructor Network identification number.

The instructor identification number should be for the person whose name is on the front of the card.

• The person who has completed the course must sign his or her name in black or blue ink. A missing signature does not invalidate the card.

Security Features

- Card layout: Each sheet of cards is formatted for printing both sides at the same time.
- Color designation: Each discipline is designated by a color stripe at the top edge of both sides. Heartsaver and BLS are blue, ACLS and ACLS EP are red, and PALS and PEARS are purple.
- Copyright: All cards have a copyright notice.
- BLS Instructor card is "BLSINSTRUCTORBLSINSTRUCTOR" (Figure 1).

This will be seen on the two (2) year BLS Provider card



Individuals who possess a valid **RQI BLS Provider**, **RQI ACLS Provider**, or **RQI PALS Provider** eCard have demonstrated, and continue to demonstrate, the equivalent requirements for completion of AHA healthcare provider courses.

eCard Layout

• General: RQI eCards are issued as part of RQI BLS, RQI ACLS, and RQI PALS programs.

• **Dates:** The date the card was last updated appears as the 2-digit month, 2-digit day, and 2-digit year. The date the card expires appears as the 2-digit month and 2-digit year, 2 years from the last updated date. eCards are valid through the end of the month.

• eCard Code and QR Code: RQI eCards feature an eCard Code and a QR Code that link back to the individual student.

• *Verification:* RQI eCards can be verified by scanning the QR Code or entering the eCard Code from the student's eCard at http://cpr.heart.org/RQIverify.

<u> American Red Cross – Basic Life Support</u>

The Red Cross offers digital certifications for participants who have successfully completed our courses; most of the certifications you will come across will be digital, 8.5" x 11" certificates (PDF or printed documents). Students also have the ability to request wallet cards.


Red Cross certificates are also verifiable by scanning the QR code on the certificate, or by entering the unique certificate ID number at <u>redcross.org/confirm</u>.

Provider Certification

• **Basic Life Support** (this is the 2019 version of the certificate; when we updated our Basic Life Support program, we dropped "for Healthcare Providers" from the certification name)



• **Basic Life Support for Healthcare Providers** (note, this is the 2016 version of the course/certificate which was just updated in January 2019; you should expect to see this certification name through 8/31/21)



• Emergency Medical Response: ARC has dropped "for Healthcare Providers" from the certification name.




Instructor Certification

The Instructor Certificate will look the same but will say "completed the requirements for Basic Life Support Instructor". The QR code will validate authenticity.

American Safety & Health Institute BLS for Healthcare Providers and Professional Rescuers

Provider Cards

Printed Cards



Electronic Cards



Monday, September 09, 2019

Vien Philavanh

Dear Vien

Congratulations on successfully completing your American Safety & Health InstituteBasic Life Support (G2015) dass. In an effort to be more environmentally friendly your ASHI Approved Training Center has chosen to issue your certification card electronically.

The digital certification card below is identical to a printed version of the card and documents that a properly authorized ASHI Instructor evaluated your knowledge and hands on skills in accordance with the program standard. You may duplicate this page as needed to provide proof of your training.

Go online to access your HSI Passport and take advantage of the additional training resources available to you:

Metronome for CPR Rate
CPR and First Aid Skill Guides
Digital download of Student Handbook

Mobile Application Downloads
 E-mail Renewal Notification
 Rate Your Program Survey

American Safety & Health Institute 1450 Westec Drive Eugene, OR 97402 800-447-3177

Find the mobile app in the appstore on your smartphone or tablet.

Register now at www.hsi.com/passport/. Use the registration code 157762 to register.

Jessica's Cool TC 1450 I Don't Care Ave Sacramento, CA 95458



Instructor Cards

	Robert Carpenter is hereby authorized as:	Ge
BLS & Er	mergency Medical Re	sponse
Lev	el 7 Instructor Train	er
47849	56301	06/18/2020
Training Center ID	Registry No.	Expiration Date
541-284-3898 800-447-3177 hsi.com		SAFETY& Institute

Level	Training Programs Authorized to Teach	Plus Levels
1	Bloodborne Pathogens; Basic First Aid; Wildemess First Aid; CABS	-
2	CPR and AED; Bloodborne Pathogena; Emergency Oxygen	-
3	Bloodborne Pathogene; Basic First Aid; Wilderness First Aid; CABS; CPR and AED; Emergency Oxygen; Pediatric CPR, AED, and First Aid	-
4	CPR Pro; CPR and AED; Bloodborne Pathogene; Emergency Oxygen	-
5	CPR Pro	1-4
6	Advanced First Aid	1-5
7	Emergency Medical Response	1-6
8	ACLS, PALS	1-7
9	Wilderness First Responder; Wilderness EMT Upgrade	1-7

Visit hs.com for more information. ASHI is a member of the HSI family of brands.



EMS Safety Services – BLS for Healthcare Providers

Provider Cards

BLS	Student Name				in the EMS Safety course(s) specified. Traini and exceeds the requirements by Federal C	
for Healthcare	Issue Date		YES	NO		l: www.emssafety.com/login
Providers		AED	Х		Instructor Name	Instructor Number
	Expiration Date	Adult CPR	Х		Language Engl	
		Child CPR	Х		Instructor Email	
	6	Infant CPR	Х		Instructor Phone	Card Number
SAFET Teaching skills for lif	Y Er	nergency Oxygen				
(8)	00) 215-9555 wwv	v.emssafety.com			(800) 215-95	555 www.emssafety.com

A digital BLS certificate will start with a D, followed with roughly 7-8 numbers. As more digital certificates are issued, the amount of numbers in the control number will change. EMS Safety's physical card will include a control number with roughly 7-8 numbers. This number will also change as card more cards are used.

Instructor Cards

EMERGENCY CA	The holder of this card has been certified to teach the programs marked 'YES' below					
Instructor Name	Issue Date					
		Y	es no		YES	NO
		CPR/AED and First Aid		Mentor		
Instructor Number	Expiration Date	Bloodborne Pathogens		Instructor Trainer		
		BLS for Healthcare Providers		Select Instructor		
EINS SAFETY Teaching skills for life		Emergency Oxygen		California Childcare		
(800) 215-9555 w	ww.emssafety.com	(800) 2	15-9555 w	ww.emssafety.com		

EMS Safety's instructor certification for BLS Instructors should include an "X" in the "yes" column, next to BLS (as shown below).

	YES	NO
CPR/AED and First Aid		
Bloodborne Pathogens		
BLS for Healthcare Providers	x	
Emergency Oxygen		

Geisinger Resuscitation Program CPR	The above individual has successfully completed the requirements for cardiopulmonary resuscitation training in accordance with the curriculum for the Geisinger Resuscitation Program in substantial compliance with the International Liaison Committee on Resuscitation and American Heart Association guidelines.				
Geisinger	Issue date: Renewal date: Program director: Douglas F. Kupas, MD, FAEMS, FACEP Program manager: Dawna Barna, MSN, RN-BC It is fraudulent to tamper with or alter information on this card.				

Caring	Geisinger Cardiopulmonary Resuscitation (CPR Certificate of Completion
	This certificate is presented to:
Geisinge Geisinger Education a International L	e above individual has successfully completed the requirement for r Cardiopulmonary Resuscitation in accordance with the curriculum of the id Medical Simulation (GEMS) Resuscitation Program in substantial compliance with the aison Committee on Resuscitation and American Heart Association guidelines. two years with a yearly required refresher course and skills assessment.
R	uccessfully completed on: enewal due: earner signature:
Dawna J. Barna, MSN Program Nurse Edu	

Geisinger CPR does not have an instructor card. Instructors are very restricted and tightly educated and monitored. Geisinger keeps a list of instructor credentialing.

National Safety Council

All instructors are reminded of the following with regard to issuing course completion cards:

- **Two separate completion cards must be issued** whenever a combined First Aid and CPR course is taught. Instructors may not issue a single card for both first aid and CPR.
- All completion cards must be printed or typed. Hand-written completion cards are not acceptable.
- Expiration dates for all cards may not exceed 2 years from completion date.
- **Cards must be filled out completely and include the correct course name.** The course completion card template you received with your instructor kit includes a field in the upper-right hand portion of the card. The correct course title must be printed on every card:



- Only official NSC course titles may be printed on completion cards. The only course title that may are accepted on NSC completion cards is:
 - BLS for Health Care Providers

Cards are valid for up to two years.

Here is a copy of the authorization email the instructors receive after taking the First Aid Online Renewal Course. It takes up to 24 hours for them to receive the email letter.



NSC First Aid Instructor Authorization

Instructor Name: Fname Lname ID# 123456789 Expiration Date: 01/01/2020

By accepting this instructor authorization, you agree to follow the terms and conditions of your National Safety Council instructor agreement. Thank you for teaching others to have the confidence to respond. We look forward to a continued partnership with you.

National Safety Council (800) 621-7619

nsc.org f y in 🖸



Eliminating Preventable Deaths	Eliminating Preventable Deat
<text><text><text><text><text><text><text><text><text><text><text><text><text></text></text></text></text></text></text></text></text></text></text></text></text></text>	<list-item><list-item><list-item><list-item><list-item><list-item><list-item><text></text></list-item></list-item></list-item></list-item></list-item></list-item></list-item>
1121 Spring Laka Drive Teacos, B. 60143-3201 (800) 621-7619 P nic.org	1127 Spring Lake Drive Maters. 8, 40143-3201 (803), 421-7219. P esc.org

ProTrainings LLC – Healthcare Provider (BLS) Adult, Child, and Infant CPR/AED

All of our certification samples for digital and hard copies are the same. <u>Here is a link to those sample</u> <u>certifications</u> to distinguish between 100% online, Blended (online + hands-on, or a full classroom course. Note the top right corner will state "blended" or "classroom" to help identify the different certifications. All of our certifications that fall under a BLS level of training should be accepted, that would be these courses:

- Healthcare Provider Level BLS/CPR, AED, and First Aid for all ages (ProFirstAid Advanced)
- Healthcare Provider Level BLS/CPR and AED for all ages (ProCPR)
- Healthcare Level BLS/CPR instructor

Provider Cards Classroom Card



Classroom certifications will display the following information:

- Course curriculum
- Student's name
- Date issued
- Renewal date
- Continuing Education equivalent
- Certificate number
- QR code, to access online record of card
- Instructor's name and contact information

Blended Cards



With our Blended learning program, participants can complete their training and written test online at www.protrainings.com. After successfully completing the training and passing the written test, the participant must complete a hands-on practice and skill evaluation with a currently certified Instructor from ProTrainings. After an Instructor marks the certification complete, a digital signature is printed on the back of the card on the "skill evaluator" line. Completed certificates are available online and a printed copy is mailed to the student.

Blended certification cards have the word "BLENDED" on the front of the card in the red header section. On a blended card, the instructor will always be listed as Roy Shaw. The skill evaluator's name will be added as a second line. Below is one illustration of how a blended healthcare provider CPR card would appear.

<u>ProTrainings LLC – ProCPR Healthcare Provider (BLS) Adult, Child, and Infant CPR/AED & First</u> Aid

Classroom Card



18

Blended Cards



With our Blended learning program, participants can complete their training and written test online at www.protrainings.com. After successfully completing the training and passing the written test, the participant must complete a hands-on practice and skill evaluation with a currently certified Instructor from ProTrainings. After an Instructor marks the certification complete, a digital signature is printed on the back of the card on the "skill evaluator" line. Completed certificates are available online and a printed copy is mailed to the student.

Blended certification cards have the word "BLENDED" on the front of the card in the red header section. On a blended card, the instructor will always be listed as Roy Shaw. The skill evaluator's name will be added as a second line. Below is one illustration of how a blended healthcare provider CPR card would appear.



Instructor Cards

Basic Life Support





Sample Student

has successfully completed the course requirements and cognitive evaluation in accordance with Pacific Medical Training curriculum and American Heart Association® guidelines.



Renew by

2097-12-31

2099-12-31

eCard code

QR code

1234-5678-9012

Training center name

Pacific Medical Training

To verify authenticity, scan the QR code or visit https://pacmed.net/verify © Pacific Medical Training