
KARCHER

makes a difference







KÄRCHER EXTRACTORS.

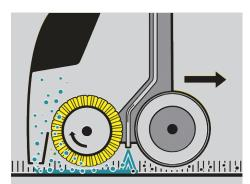
Carpet cleaning that is reliable and robust with a variety of machines to cover every cleaning need.

KÄRCHER **EXTRACTORS**

Our extractors are the perfect addition for your maintenance program. With our wide assortment of compact, walk-behind, box & wand, and stand-on extractors. you're sure to find the right tool for your job.



EXTRACTOR EFFICIENCY



CONFIGURATIONS & OPTIONS

Many Kärcher extractors can be configured for a variety of optional accessories for spot, stair and furniture cleaning.

BIG JOB. SMALL JOB - WE'VE GOT YOU COVERED

Kärcher commercial carpet extractors are specially designed to wash the deepest embedded dirt and germs from high traffic commercial areas. Kärcher's full line of powerful carpet extractors lets you clean quickly and easily, saving your company time and money. We offer a range of carpet cleaning machines including compact extractors, walk-behind carpet extractors, as well as box and wand extractors. We are also the only company that offers a stand-on carpet cleaning machine, making carpet extraction and encapsulation a breeze. Several of our extractors offer an interim/ deep extraction option so you can do these two important tasks with just one machine. Through scheduled maintenance, you will be able to remove deeply embedded soils, restore the appearance of your carpet, and extend the life of your carpet.























PUZZI 64/35









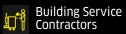


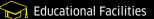


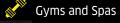
WHERE WE CLEAN





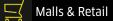






Healthcare Institutions





Offices

Transportation



BRC 30/15 Clipper 12

Clipper DUO

Armada BRC 40/22 C









BRC 46/76 C Bp

3,000

COMPACT

Kärcher's Compact Carpet Extractors are ideal for cleaning

smaller to medium-sized carpets, upholstery and textile flooring. Some units are also ideal for cleaning vehicle interiors.

BRC 30/15 C

Our compact commercial carpet extractors give you the flexibility to spot clean, do interim maintenance or deep clean your carpets. When you need your carpets to look good and be ready for heavy traffic quickly choose a Kärcher to get the job done right.

CONFIGURATIONS & OPTIONS

Kärcher compact carpet extractors can be configured with a variety of optional accessories for spot, stair and furniture cleaning.

- 2/2 gallon fresh/waste water tank

Presto 3 - 25' power cord

- 53 PSI Pump pressure

- 2.1/1.8 gallon fresh/waste water tank

Puzzi 8/1 C - cleans 129 - 194'

- 14.5 PSI Pump pressure

- 2.6/2.3 gallon fresh/waste water tank Puzzi 10/1 - cleans 215 - 269'

- 14.5 PSI Pump pressure

- 4.5/4 gallon fresh/waste water tank

BRC 30/15 C - cleans up to 2,624'

- 26 PSI Spray pressure

- 7/7 gallon fresh/waste water tank

- cleans up to 2,100 Ft²/Hr

- 90 PSI Pump pressure

- 8/8 gallon fresh/waste water tank **Admiral 8**

- cleans up to 2,500 Ft²/Hr

- 90 PSI Pump pressure

- 6/5 gallon fresh/waste water tank Armada - cleans up to 5,437 Ft²/Hr

BRC 40/22 C - 100 PSI Pump pressure

- Working width 18"

- 12/12 gallon fresh/waste water tank Clipper 12

- cleans up to 3,200 Ft²/Hr

- 90 PSI Pump pressure

- Working width 16"

- 10/10 gallon fresh/waste water tank Clipper DUO

- cleans up to 3,850 Ft²/Hr

- 100 PSI Pump pressure

















Clipper DUO

Clipper 12

Puzzi 8/1 C

Puzzi 10/1

Admiral 8

Cadet 7

Armada BRC 40/22 C



WALK- BEHIND & STAND-ON

Walk-Behind and Stand-on Carpet Extractors provide superior cleaning performance and innovative technology in a durable, easy-to-use design.

Chariot 3



Kärcher's walk-behind and standon carpet extractors are suitable for conventional spray extraction, interim cleaning and deep restorative extraction of large carpeted areas. Our walk-behind extractors are designed for exceptional maneuverability and long service life.

When you need extraction and interim cleaning productivity for large areas of soft floor, the Chariot 3 iExtract 26 DUO is the industry's only stand-on interim and deep extraction machine.

BRC 46/76 W

- 20/20 gallon fresh/waste water tank
- cleans 5,000 Ft²/Hr
- 100 PSI pump pressure

Commodore **DUO**

- 19/17 gallon fresh/waste water tank
- cleans up to 6,000 Ft^2/Hr
- 100 PSI pump pressure

Chariot 3 IExtract 26 DUO

- 25/28 gallon fresh/waste water tank
- cleans 6,864 Ft²/Hr
- on-board charger avail. with AGM or wet-cell batteries



BRC 46/76 W



Commordore DUO







Kärcher has improved the performance, the speed and in most cases, lowered the in use cost for our complete line of detergents. At the same time, we have removed all of the phosphate, NTA and EDTA additives and replaced them with better performing materials that have less environmental impact.



Kärcher box and wand carpet extractors offer a portable and economical solution for your cleaning needs. With up to a 17-gallon tank and models featuring an 1,850 watt internal water heater, they will give you the power for fast, efficient carpet cleaning.

CONFIGURATIONS & OPTIONS

Kärcher box and wand carpet extractors can be configured with a variety of optional accessories for spot, stair and furniture cleaning.

- 8/4 gallon fresh/waste water tank **PUZZI** - cleans 646 - 807 Ft²/Hr 30/4

- Spray rate (GPM/I/s) 0.78/3

- 13/11 gallon fresh/waste water tank

PUZZI - internal water heater - cleans 1,000 Ft²/Hr 50/14 E

- 0 - 200 PSI Spray pressure

- 13/11 gallon fresh/waste water tank PUZZI - cleans 1,000 Ft²/Hr

50/35 C - 0 - 500 PSI Spray pressure

- 17/14 gallon fresh/waste water tank PUZZI - cleans 1,000 Ft²/Hr

64/35 E - 1,850 W Internal water heater



PUZZI 30/4



PUZZI 50/14



PUZZI 64/35

KÄRCHER EXTRACTORS

Model	Order#	Tank: Fresh Water/ Dirty Water (Gal)	Productivity (ft²/hr)	dBA	Agency Certification & USGBC - LEED Compliant	Weight (LBS)	PDIR Category
Presto 3	9.840-068.0	2/2		N/A		18	D
Puzzi 8/1 C	1.100-228.0	2.1 / 1.8	129	71		19.8	D
Puzzi 10/1	1.100-133.0	2.6 / 2.3	215	73		23.5	D
Puzzi 30/15 C	1.008-058.0	4.5 / 4	656	77		75	R
Cadet 7	1.008-022.0	7 / 7	2,100	69	LEED**	87	R
Admiral 8	1.008-017.0	8 / 8	2,500	68.5	LEED**	92	R
Armada BRC 40/22 C	1.006-673.0	13 / 11	5,437	66	LEED**	100	I, R
Clipper 12	1.008-025.0	12 / 12	3,200	68.7	LEED**		R
Clipper DUO	1.008-048.0	17 / 14	3,850	73		166	I, R
Puzzi 30/4	1.101-126.0	8 / 4	646	66	LEED**	61.6	R
Puzzi 50/14 E	1.006-673.0	13 / 11	1,000	66	LEED**	134	R
Puzzi 50/35 C	1.006-672.0	13 / 11	1,000	66	LEED**	115	R
Puzzi 64/35 E	1.006-674.0	17 / 14	1,000	66	LEED**	139	R
BRC 46/76 W	1.008-650.0	20 / 20	5,000	69	LEED**	120	R
Commodore DUO	1.008-612.0	19 / 17	6,000	63	LEED**	340	I, R
Chariot 3 IExtract 26 DUO	1.006-674.0	25 / 28	6,864	69	LEED**	418	I, R

^{**} Leadership in Energy and Environmental Design and is widely used green building rating system.

ACCESSORII This is a parti	ES al list, please consult our website for a complete list	BRC 30/15	Cadet" 7	Admiral™ 8	Armada® BRC 40/22 C	Clipper™ 12	Clipper" DUO	BRC 46/76 W	Commodore" DUO	Chariot™ 3 iExtract DUO	Puzzi™ 50/14 E & 50/35 C	Puzzi" 64/35 E (500 psi)
Order No.	Description											
8.604-105.0	Pro heater											
8.626-077.0	High temp vac/solution hose assembly for pro heater											
8.604-106.0	Pro spray powered sprayer	-		•	•	-	•	•	•	-	•	
8.600-060.0	Deluxe professional wand with high temp hose, 500 psi											
8.600-061.0	Standard wand	•	_	•	•	_	_	_	_	•		
8.600-005.0	Spotting wand											
9.840-628.0	Spotting wand kit (includes 12 foot vacuum/solution hose, carrying bag)	-	_	_	_	_	_	_	_	_		
8.604-148.0	Flip tool 14 inch											
8.600-000.0	Double dry hand tool	-	_	•	•	_	•	•	•	_		
9.840-617.0	Double dry hand tool kit (includes 12 foot vacuum/solution hose, carrying bag)											
8.600-002.0	Hand tool combines solution spray with 3.5 inch vacuum head, up to 250 psi	_	_	_	_	_	_	_	_	_		
8.600-001.0	Deluxe hand tool kit (includes 12-foot vacuum/solution hose, carrying bag)											
8.604-119.0	Fast-action spray wand with 25 foot solution hose							_	•	_		
8.604-118.0	Extraction spray wand with 4 foot solution hose											
8.602-724.0	Double dry hand tool adapter—connect double dry hand tool directly to extractor—fits 1/4 inch hose	•					•					
8.600-246.0	1.5-inch vac hose coupler, required for accessory tool use											
8.626-069.0	Fill hose with faucet adapter											
8.600-175.0	Hose carrying case–nylon mesh											
8.600-414.0	Hose assembly 12 foot x 1.5 inches vac x 250 psi solution hoses			•	•	-	•	•	•	-	•	
8.600-415.0	Hose assembly 16 foot x 1.5 inches vac x 250 psi solution hoses											
8.628-416.0	Hose assembly 25 foot x 1.5 inches vac x 250 psi solution hoses											
8.632-900.0	AquaFoil wand											
8.626-074.0	Vacuum hose set 500 psi, 16.5 foot										•	
8.624-189.0	Vacuum hose set 500 psi, 25 foot											
9.840-819.0	Deluxe hose and wand kit 500 psi, AquaFoil wand, 25 foot hose set and bag										•	•
9.840-637.0	Complete hose and wand kit 500 psi, Pro Wand, 25 foot hose set and bag											

Please contact us for more information:

Kärcher North America 6398 N Kärcher Way Aurora, CO 80019 U.S.A.

Phone +1 888-805-9852 Fax +1 800-248-8409

www.karcherna.com/us