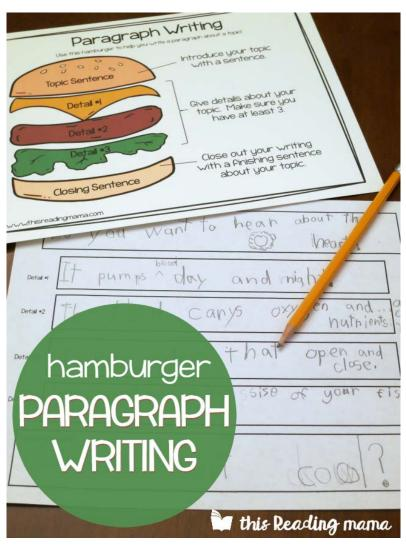
PARAGRAPH WRITING Graphic Organizers



Use these graphic organizers to help kids learn how to write a paragraph with a main idea and supporting details.

See how we used these @

THIS READING MAMA

Clip art & Font by:



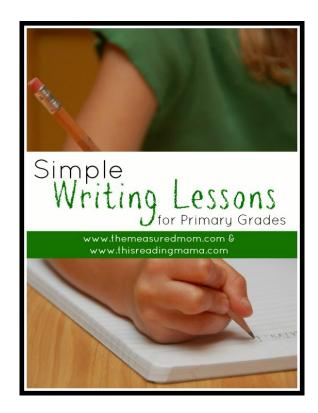


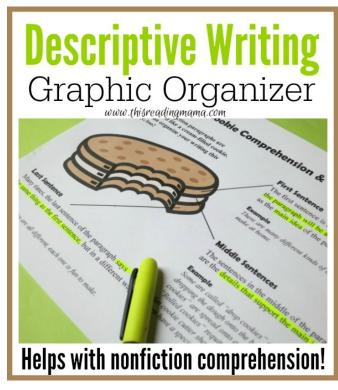



Terms of Use: This printable pack was created for you to use at home with your child/students or with multiple children in your classroom or tutoring setting. Please do not share between teachers, sell, host, reproduce, giveaway, or store on any other site (including a blog, Facebook, 4Shared, Dropbox, etc.). Thank you!

You Might Also Like

Click on any of the images to get to the post.





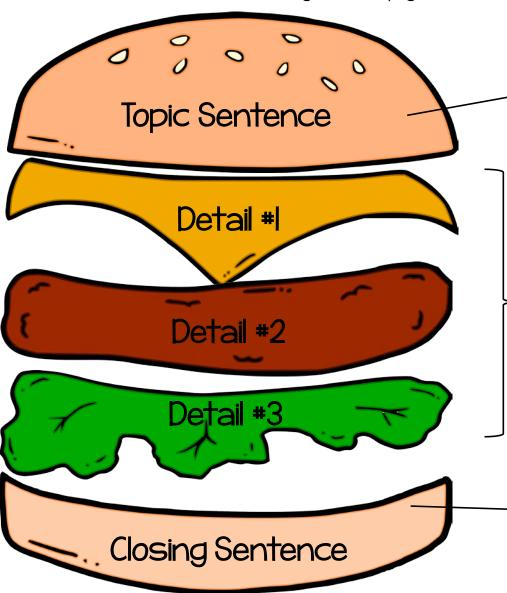


Let's Connect!

Blog: <u>www.thisreadingmama.com</u> Subscribe to my Newsletter: <u>HERE</u> Facebook: /thisreadingmama Pinterest: /thisreadingmama
Twitter: @thisreadingmama
TpT: /This-Reading-Mama
Email: becky@thisreadingmama.com

Paragraph Writing

Use this hamburger to help you write a paragraph about your topic!



Introduce your topic with a sentence.

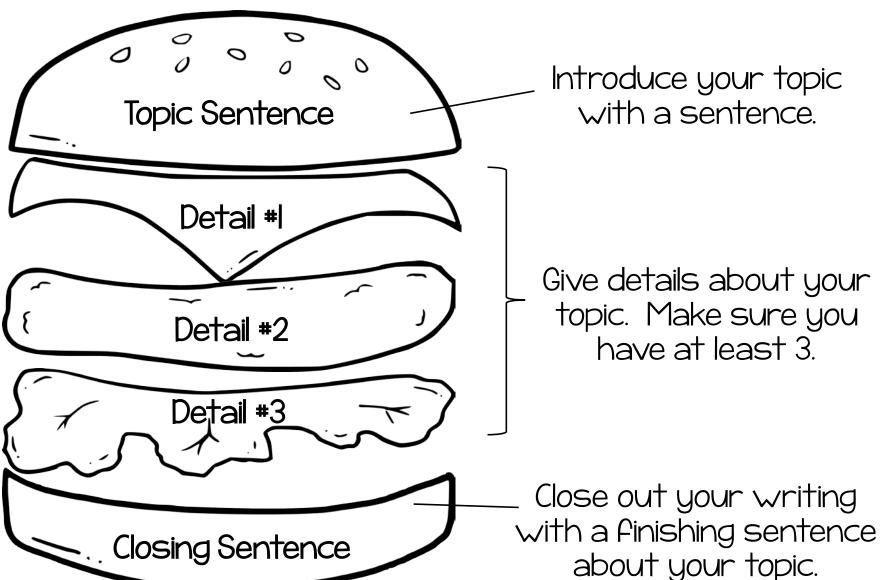
Give details about your topic. Make sure you have at least 3.

Close out your writing with a finishing sentence about your topic.

www.thisreadingmama.com

Paragraph Writing

Use this hamburger to help you write a paragraph about your topic!



www.thisreadingmama.com

www.thisreadingmama.com