



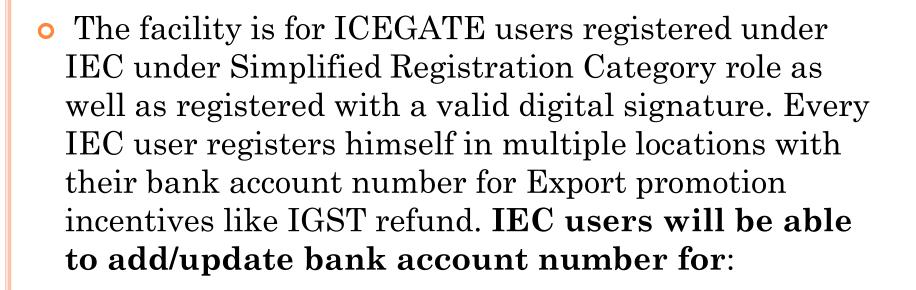


# ONLINE REGISTRATION PROCEDURE

Bank A/c for Export Promotion Incentive (INC)

Authorized Dealer Code Registration (ADC)





- o a. Bank A/c for Export Promotion Incentive (INC)
- b. Authorized Dealer Code Registration (ADC)

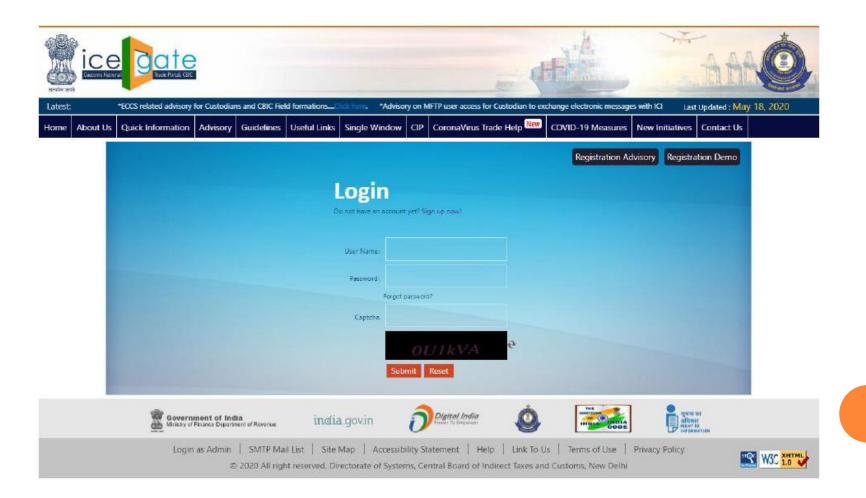






## **❖** Bank A/c for Export Promotion Incentive Step 1:

Login into ICEGATE with ICEGATE Login ID and password









#### Step 2:

On left panel click on Bank Account Management, Export Promotion Bank Account Management page appears

About Us
About CBIC
What is ICEGATE
What is ICES
Citizen's Charter
DG( Systems), Delhi
Welcome to ICEGATE
JOB STATUS
CB WISE DAILY SUMMARY
NAVIGATION DOCUMENT
FOR NEW DTS
E-PAYMENT
FILE UPLOAD



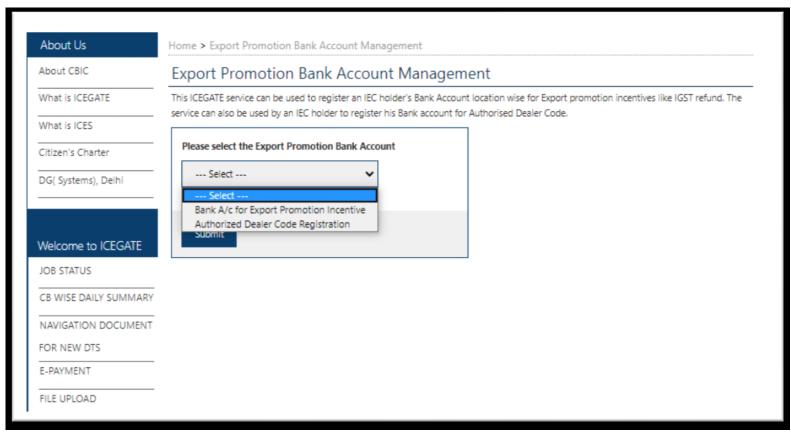




#### Step 3:

On Export Promotion Bank Account Management page, the user gets two options

- 1. Bank A/c for Export Promotion Incentive
- 2. Authorized Dealer Code Registration









## If user selects Bank A/c for Export Promotion Incentive and clicks on Submit, the Bank A/c for Export Promotion Incentive Dashboard page appears.

INC users can view all their registered locations with bank account details.

	CX	JOIL PROMOLI	on Bank Account Man	agement			
What is ICEGATE	Authorized Dealer Code Registration						
What is ICES							
Citizen's Charter		Location Code	Bank Name	AD Code	Bank A/c Number	Status at Customs	
DG( Systems), Delhi		INDEL4	HDFC BANK LTD.	0510005	12618020000143	Approved	
		INDER6	HDFC BANK LTD.	0510005	12618020000143	Approved	
Welcome to ICEGATE	0	INNSA1	HDFC BANK LTD.	0510005	12612560000143	Approved	
JOB STATUS		INCPL6	HDFC BANK LTD.	0510005	12618020000143	Approved	
NAVIGATION DOCUMENT	0	INSTT6	HDFC BANK LTD.	0510005	10530200006699	Approved	
FOR NEW DTS				2542225			
E-PAYMENT		INAPL6	HDFC BANK LTD.	0510005	10530200006699	Approved	
FILE UPLOAD		INPPG6	CENTURION BANK LIMITED	0520012	10530200006699	Approved	
e-SANCHIT		INTKD6	HDFC BANK LTD.	0510005	12612560000214	Approved	
APPLICATION FOR SCMTR	0	INFBD6	HDFC BANK LTD.	0510005	12618020000143	Approved	
GSTIN Enquiry			1.0.0		1201002000113		
GST Validation Details	* Us	ser can choose multip	le location codes for adding a single	bank account.			

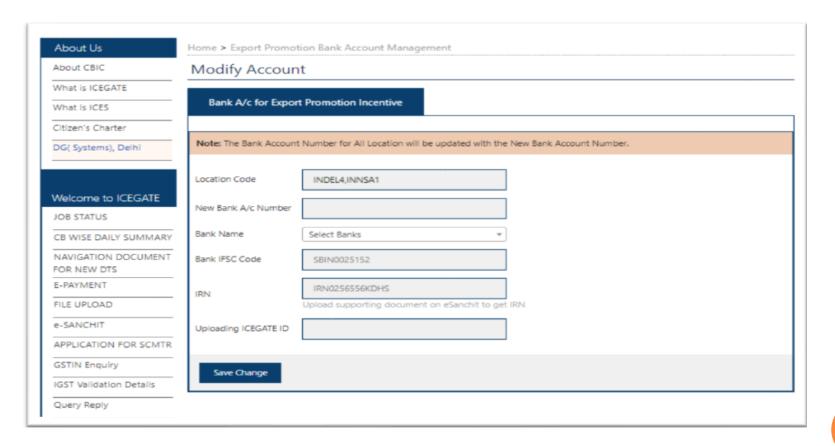


- Note:
- User can add/modify bank account for their registered locations.
- If user has added bank account for all his registered location, he won't be able request for bank account addition for any location.
- User can modify existing bank account for one or more locations with a new bank account.
- User won't be able to request for add/modify bank account for any location with the bank account number which is already being used by any other IEC user.



## Step 4. a) Modify Account (INC)

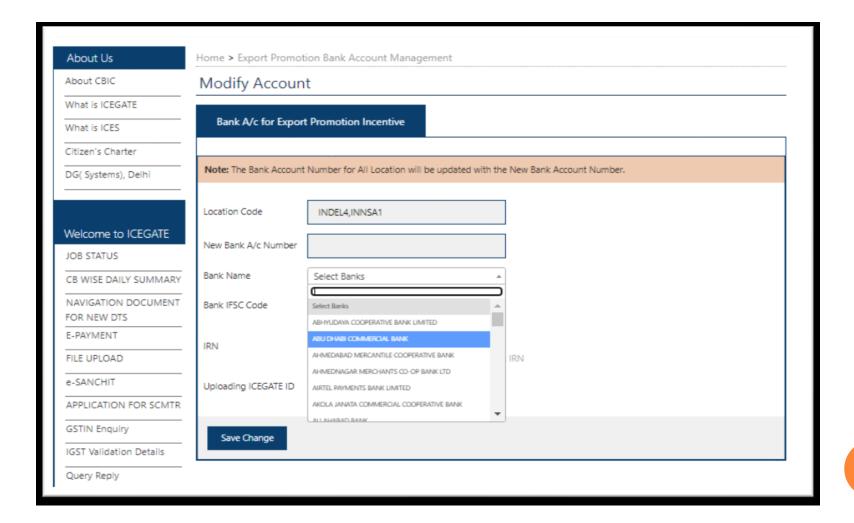
If INC user selects one or more location from INC dashboard and clicks on Modify Account, Modify Account page opens













- On modify page selected locations and Banks lists gets prepopulated.
- Bank list dropdown has auto complete feature in which user may enter some key word from bank name and bank name gets searched.
- User is asked to select bank name and enter valid IFSC code. The IFSC code is validated against bank name.
- Uses is asked to enter valid IRN number of the documents he has uploaded in e-SANCHIT and uploading ICEGATE ID.

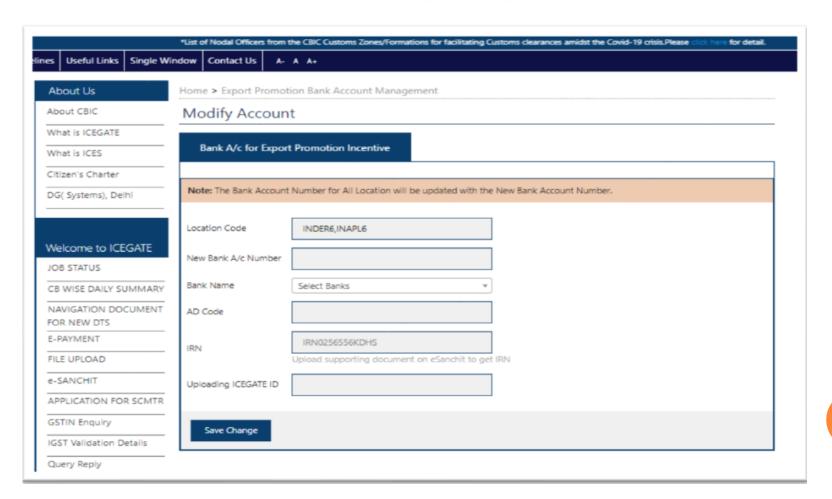






#### b) Modify Account (ADC)

If ADC user selects one or more location from ADC dashboard and clicks on **Modify Account, Modify Account page opens** 





- On modify page selected locations and Banks lists gets prepopulated.
- Bank list dropdown has auto complete feature in which user may enter some key word from bank name and bank name gets searched.
- User is asked to select bank name and enter valid AD code. The AD code is validated against bank name.
- Uses is asked to enter valid IRN number of the documents he has uploaded in e-SANCHIT and uploading ICEGATE ID.





#### Step 5:

On modify page, if user enters all valid inputs and clicks on **Save Changes**, a 6 digits **OTP** is sent to user's email id and mobile number and user is directed to the **OTP** page as below:

J	CIP	CoronaVirus Trade Help	COVID-19 Measures	New Initiatives	Contact Us	
About Us	Н	lome > Export Promotion Ba	nk Account Manageme	ent		
About CBIC		One Time Password	d Verification			
What is ICEGATE	17					
What is ICES	$\  \ $	Please enter OTP received or	n your registered mobile	number		
Citizen's Charter						
DG( Systems), Delhi	П					
	1	Re-send OTP Verify	ОТР			
	L					
Welcome to ICEGATE						
IOD STATUS						
JOB STATUS						
CB WISE DAILY SUMMARY						
CB WISE DAILY SUMMARY						
CB WISE DAILY SUMMARY						
CB WISE DAILY SUMMARY NAVIGATION DOCUMENT FOR NEW DTS						

Once the OTP is verified, request for bank account modification is submitted to ICEGATE. User may view the status of the request on the dashboard by clicking on status icon.







#### About Us

About CBIC

What is ICEGATE

What is ICES

Citizen's Charter

DG( Systems), Delhi

#### Welcome to ICEGATE

JOB STATUS

CB WISE DAILY SUMMARY

NAVIGATION DOCUMENT FOR NEW DTS

E-PAYMENT

FILE UPLOAD

e-SANCHIT

APPLICATION FOR SCMTR

**GSTIN Enquiry** 

IGST Validation Details

Query Reply

CB DIRECTORY ENQUIRY

#### Home > Bank Account Management

#### Export Promotion Bank Account Management

#### Bank A/c for Export Promotion Incentive

	Location Code	Bank Name	Bank IFSC Code	Bank A/c Number	Status at Customs	Status at PFMS	
0	INDEL4	HDFC BANK LTD	HDFC0001261	12618020000143	Accepted	Accepted	•
0	INDER6	HDFC BANK	HDFC0001261	12618020000143	Accepted	Accepted	•
0	INNSA1	HDFC BANK LTD	HDFC0001261	12618020000143	Accepted	Accepted	•
0	INCPL6	KOTAK MAHINDRA BANK	KKBK0004253	2211469157	Accepted	Accepted	•
0	INPPG6	KOTAK MAHINDRA BANK	KKBK0004253	2211469157	Accepted	Accepted	
0	INTKD6	KOTAK MAHINDRA BANK	KKBK0004253	2211469157	Accepted	Pending	
0	INFBD6	HDFC BANK LTD	HDFC0001261	12618020000143	Accepted	Accepted	

<sup>\*</sup> User can choose multiple location codes for adding a single bank account.

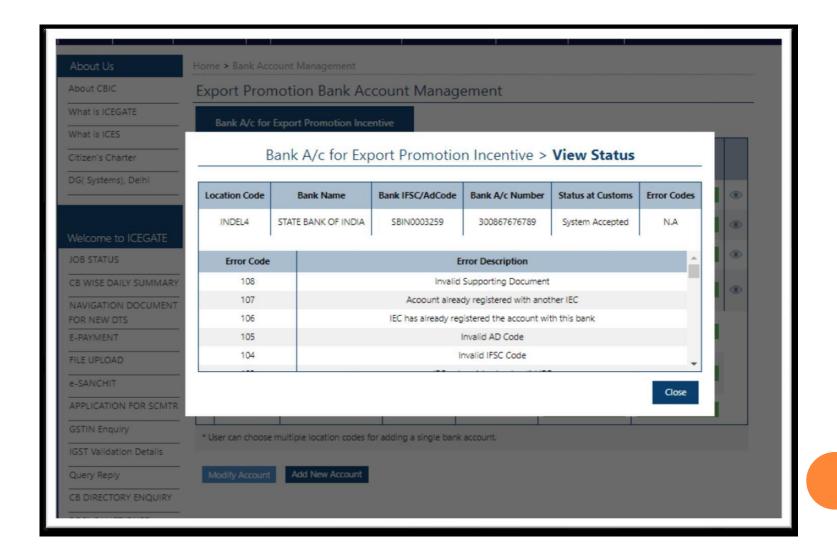
Modify Account

Add New Account









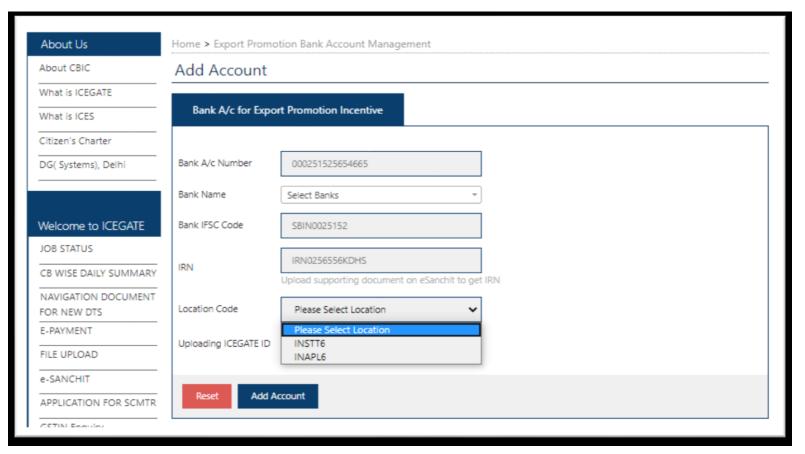


- On Status page, users can view request status with error code if any.
- User can view description of the error code.
- Status at Custom may have following status:
- a. System Pending- if request is pending for veriffication at system level.
- o b. System Rejected-If request has a error
- c. Custom Approved-If request has no error and ICEGATE has approved the request. The bank account will be reflected on dashboard once the request is Custom Approved.
- o d. Custom Rejected- if request has been rejected by ICEGATE officers.
- e. Custom Pending- if request has no any system level error and request is pending at ICEGATE.



### Step 6. a) Add Account (INC)

### If INC user clicks on Add Account on INC dashboard, Add Account page opens





- Add Account page opens. On add account page, location dropdown contains only those locations on which user is registered and he has not added any bank account for the same.
- Bank list dropdown has auto complete feature in which user may enter some key word from bank name and bank name gets searched.
- User is asked to select bank name and enter valid IFSC code. The IFSC code is validated against bank name.
- Uses is asked to enter valid IRN number of the documents he has uploaded in e-sanchit and uploading ICEGATE id.

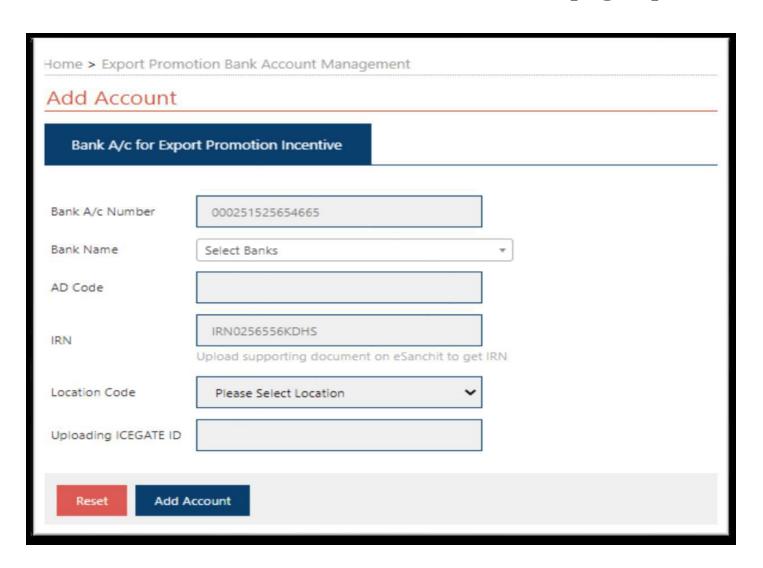






#### b) Add Account (ADC)

#### If ADC user clicks on Add Account, Add Account page opens





- On add account page, location dropdown contains only those locations on which user is registered and he has not added any bank account for the same.
- Bank list dropdown has auto complete feature in which user may enter some key word from bank name and bank name gets searched.
- User is asked to select bank name and enter valid AD code. The AD code is validated against bank name.
- Uses is asked to enter valid IRN number of the documents he has uploaded in e-sanchit and uploading ICEGATE id.





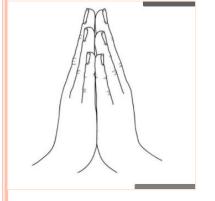
#### **Step 7:**

On add account page, if user enters all valid inputs and clicks on Save Changes, a 6 digits OTP is sent to user's email id and mobile number and user is directed to the OTP page as below:

etui Links	Single Window	CIP	CoronaVirus Trade Help	COVID-19 Measures	New Initiatives	Contact Us	
About	Us	Н	lome > Export Promotion B	ank Account Manageme	ent		
About (	BIC	(	One Time Passwor	d Verification			
What is ICEGATE What is ICES Citizen's Charter		17					
What is	ICES	-	Please enter OTP received o	on your registered mobile	number		
Citizen'	Charter	-					
DG( Svs	tems), Delhi	-					
	terris), Derri	-	Re-send OTP Verify	OTP			
		H	ne-send off	, cir			
Welcor	ne to ICEGATE						
JOB STA	TUS						
CB WIS	E DAILY SUMMARY	Y					
NAVIGA	TION DOCUMENT	- Г					
FOR NE	W DTS	_					
E-PAYN	ENT						
	LOAD	_					
FILE UP							



- Once the OTP is verified, request for bank account modification is submitted to ICEGATE.
   Once the bank account add request is approved by
- ICEGATE, the bank account details will start reflecting on ADC dashboard.









### THANK YOU

#### • <u>Head Office Address</u>: <u>PUNE</u> Exim Management Services

o Office # 5, 2nd Floor, Arihant Complex, Karve Road, Pune, Pin - 411004 Maharashtra India.

Tel: +91 99215 77744 Email: eximpune@eximmanagementservices.com

- Branch Offices : MUMBAI
- Exim Management Services,
- o Plot No. 514, C-628, 6th floor, Steel Chamber Towers, Kalamboli Steel Market, Kalamboli Navi Mumbai Pin 410218, Maharashtra, India.

Tel: +91 99215 77744 Email: eximbom@eximmanagementservices.com

NASHIK & AHMADABAD

Visit us: WWW.EXIMMANAGEMENTSERVICES.COM

Email - Sales@eximmanagementservices.com

