# **Loops In Python: Part 1**

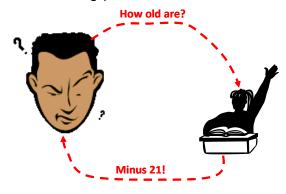
In this section of notes you will learn how to rerun parts of your program without duplicating instructions.

James Tam

#### **Repetition: Computer View**

 Continuing a process as long as a certain condition has been met.

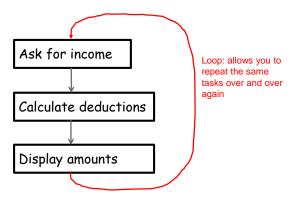
Ask for age as long as the answer is negative (outside allowable range)



ames Tam

# **Looping/Repetition**

- How to get the program or portions of the program to automatically re-run
  - Without duplicating the instructions
  - Example: you need to calculate tax for multiple people



James Tam

## **How To Determine If Loops Can Be Applied**

- •Something needs to occur multiple times (generally it will repeat itself as long as it's true some condition has been met).
- •Example 1:



Re-running the entire program

# Play again? Run game again END GAME

Code like format
While the player wants to play
Run the game again

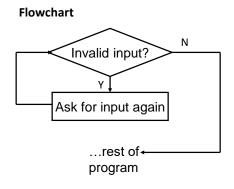
James Tam

#### **How To Determine If Loops Can Be Applied (2)**

#### •Example 2:

```
Enter your age (must be non-negative): -1
Enter your age (must be non-negative): 37
Enter your height (must be non-negative):
```

Re-running specific parts of the program



#### **Code like format**

While input is invalid

Prompt user for input

James Tan

#### **Basic Structure Of Loops**

Whether or not a part of a program repeats is determined by a loop control (typically the control is just a variable).

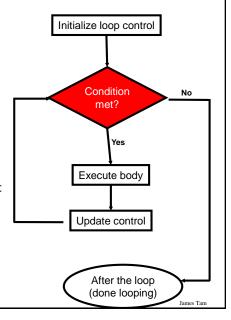
- Initialize the control to the starting value
- Executing the body of the loop (the part to be repeated)
- Update the value of the control
- Somewhere ('top' of the loop): Testing the control against a stopping condition (Boolean expression)
  - Without this test the loop will never end (endless loop)

ames Tam

## **Pre-Test Loops**

#### Pre-test loops

- Check the stopping condition *before* executing the body of the loop.
- The loop executes zero or more times.
- 1. Initialize loop control
- 2. Check if the repeating condition has been met
  - a. If it's been met then go to Step 3
  - b. If it hasn't been met then the loop ends
- 3. Execute the body of the loop (the part to be repeated)
- 4. Update the loop control
- 5. Go to step 2



#### **Loops In Python**

#### •for

- Python: can be used when the program can step through 'iterate' through a sequence.
  - •E.g. 1: count through a numerical sequence (1, 2, 3...)
  - E.g. 2: the sequence of characters in a string
  - E.g. 3: the sequence of lines in a file.
- **Most other languages**: for-loops can only count through a numerical sequence (1, 2, 3...). Often reference to as "counting loops".

#### •While

- The most flexible (powerful) type of loop.
- It can be used almost any time repetition is needed.
  - •Situations when it can't be used won't come up in this class (when recursion is needed).

James Tan

#### The While Loop

- •This type of loop can be used if it's **not known** in advance how many times that the loop will repeat (most powerful type of loop, any other type of loop can be simulated with a while loop).
  - It can repeat so long as some arbitrary condition Boolean condition is true.

#### •Format:

```
(Simple condition)
while (Boolean expression):
    body

(Compound condition)
while ((Boolean expression) Boolean operator (Boolean expression)):
    body
```

James Tan

#### The While Loop (2)

- Program name: 1while1.py
- •Learning objective: a simple counting loop stepping through a sequence (1 3)

```
i = 1
while (i <= 3):
    print("i =", i)
    i = i + 1
print("Done!")</pre>
2) Check condition
3) Execute body
```

James Tam

# The While Loop (2)

- •Program name: 1while1\_counting\_up.py
- •Learning objective: a simple counting loop stepping through a sequence (1 3)

```
i = 1
while (i <= 3):
    print("i =", i)
    i = i + 1
print("Done!")</pre>
```

James Tan

#### **Countdown Loop**

- Program name: 2while2\_counting\_down.py
- •Learning objective: a simple counting loop stepping down through a sequence (3 1)

```
i = 3
while (i >= 1):
    print("i =", i)
    i = i - 1
print("Done!")
```

James Tam

# **Common Mistakes: While Loops**

- Forgetting to include the basic parts of a loop.
  - Updating the control

```
i = 1
while(i <= 4):
    print("i =", i)
# i = i + 1</pre>
```



James Tam

#### **Practice Exercise #1**

- •The following program that prompts for and displays the user's age.
- Modifications:
  - As long as the user enters a negative age the program will continue prompting for age.
  - After a valid age has been entered then stop the prompts and display the age.

```
age = int(input("Age: "))
print(age)

Age: -2
Age: -33
Age: 37
Age: 37
Age entered is 37
```

James Tam

#### The For Loop

- •In Python a for-loop is used to step through a sequence e.g., count through a series of numbers or step through the lines in a file.
- •Syntax:

```
for <name of loop control> in <something that can be iterated>:
    body
```

- •Program name: 3for1\_counting\_up.py
- Learning objective: a simple for counting loop stepping through a sequence

```
(1-3)

1) Initialize control

2) Check condition

4) Update control

print("i=", i)

print("Done!")
```

#### **Counting Down With A For Loop**

- •Program name: 4for2\_counting\_down.py
- •Learning objective: a simple counting loop stepping down through a sequence (3 1)

```
for i in range (3, 0, -1):
    print("i = ", i)
print("Done!")
```

James Tar

#### For Loop: Stepping Through A Sequence Of Characters

- Recall: A for-loop in Python can step through any iteratable sequence (number sequence, characters in a string, lines in a file).
- •Program name: 5for3\_iterating\_string.py
  - Learning objective: a for loop stepping through a sequence in a string

```
We are taking the dog for a 'activity = input("What are you doing with dog now: ")
print("We are taking the dog for a '", end="")
```

b-a-t-h-

```
for ch in activity:
    print(ch + "-", end="")
print("'")
```

James Tar

#### **Erroneous For Loops (If There Is Time)**

- •The logic of the loop is such that the end condition has already been reached with the start condition.
- Program name: 6for\_error.py
  - Learning objective: a loop that never executes

```
for i in range (5, 0, 1):
    print("i = ",i)
print("Done!")
```

```
[csc loops 18 ]> python for_error.py
Done!
```

James Tam

#### **Loop Increments Need Not Be Limited To One**

•While: 7while\_increment\_not\_one.py

```
i = 0
   while (i <= 100):
        print("i =", i)
        i = i + 5
   print("Done!")
                                         = 35
• For: 8 for _increment5.py
                                         = 50
   for i in range (0, 105, 5):
                                         = 55
                                         = 60
        print("i =", i)
                                       i = 65
   print("Done!")
                                       i = 80
                                         = 85
                                         = 90
                                         = 95
                                         = 100
```

negative number?

#### **Sentinel Controlled Loops**

- •The stopping condition for the loop occurs when the 'sentinel' value is reached e.g. sentinel: number less than zero (negative)
- •Program name: 9sentinel\_sum.py
  - Learning objective: loops that execute until the sentinel value has been encountered.

```
total = 0
temp = 0
while(temp >= 0):
     temp = input ("Enter a non-negative integer (negative to end
         sequence): ")
      temp = int(temp)
      if (temp >= 0):
            total = total + temp
print("Sum total of the series:", total)
                                                                            Q: What if the user
 Enter a positive integer (negative to end series):2
Enter a positive integer (negative to end series):3
Enter a positive integer (negative to end series):-1
Sum total of the series: 6
                                                                            just entered a single
```

#### **Sentinel Controlled Loops (2)**

- Sentinel controlled loops are frequently used in conjunction with the error checking of input.
- **Example** (sentinel value is one of the valid menu selections, repeat while selection is not one of these selections):

```
10sentinel_controlled_menu.py
selection = " "
while selection not in ("a", "A", "r", "R", "m", "M", "q", "Q"):
    print("Menu options")
    print("(a)dd a new player to the game")
    print("(r)emove a player from the game")
    print("(m)odify player")
    print("(q)uit game")
    selection = input("Enter your selection: ")
    if selection not in ("a", "A", "r", "R", "m", "M", "q", "Q"):
        print("Please enter one of 'a', 'r', 'm' or 'q' ")
```

Menu options
(a)dd a new player to the game
(r)emove a player from the game
(m)odify player
(q)uit game
Enter your selection: x
Please enter one of 'a', 'r', 'm' or 'q'

Menu options
(a)dd a new player to the game
(r)emove a player from the game
(m)odify player
(q)uit game
Enter your selection: A

Valid option entered, loop ends

James Tam

#### **Post Test Loops**

- Python doesn't happen to implement them but they are common in other languages and they can be useful for certain situations.
  - Recall: this is not a "python programming" course but instead it's a course where you learn basic programming principles (e.g. input, output, variables, constants, branching, loops etc.) without being limited by a particular language.
- •When to use post loops: when you need a loop to always execute at least once (even if the Boolean expression evaluates to false the first time that the loop is encountered).
- •The guaranteed execution of 1+ times occurs because the Boolean expression is checked after the body executes.

James Tam

## **Comparison Of Loop Types**

- Pre-test loops (for, while):
  - -Evaluates the Boolean expression <u>before</u> executing the body.
  - -Executes zero or more times.

```
•E.g.

age = 12

while (age < 0):

-Structure:

while (BE):
```

Body

- Post-test loops (nothing in python C, C++, Java has the do-while loop)
  - -Evaluates the Boolean expression <u>after</u> executing the body.
  - -Guaranteed to execute at least once.
  - -Execute one or more times.
  - -Structure: do: Body while (BE):

James Tan

# Examples Pre Vs. Post Test Loops (Java - For Illustration Only)

#### Pre-test

```
age = 0;
System.out.print("Pre-test");
while (age < 0) {
    System.out.print("Age: ");
    age = userInput.nextInt();
}
System.out.println("You typed in
" + age);
```

Pre-test loop never runs because the BE is false You typed in 0

#### Post-test

```
age = 0;
System.out.print("Post-test");
do {
    System.out.print("Age: ");
    age = userInput.nextInt();
} while (age < 0);
System.out.println("You typed in
" + age);
```

Post-test loop guaranteed to run even when the BE is false Type in your age as a whole number: -1 Type in your age as a whole number: 37 You typed in 37

James Tam

# 'Simulating' A Post-Test Loop Using A While-Loop

- 'Prime' the loop control.
  - Set the variable(s) to a starting value(s) to guarantee execution at the start.
- •Program name: 11guaranteed\_pre\_test\_execution.py
  age = -1
  while (age < 0):
   print("Type in your age as a whole number: ", end = "")
   age = int(input())
  print("You typed in %d" %age);</pre>

James Tar

# Recap: What Looping Constructs Are Available In Python/When To Use Them

Construct	When To Use
Pre-test loops	You want the stopping condition to be checked before the loop body is executed (typically used when you want a loop to execute zero or more times).
• While	• The most powerful looping construct: you can write a 'while' loop to mimic the behavior of any other type of loop. In general it should be used when you want a pre-test loop which can be used for most any arbitrary stopping condition e.g., execute the loop as long as the user doesn't enter a negative number.
• For	In Python it can be used to step through some sequence
Post-test: None in Python	You want to execute the body of the loop before checking the stopping condition (typically used to ensure that the body of the loop will execute at least once). The logic can be simulated with a while loop.

ames Tam

#### **After This Section You Should Now Know**

- •When and why are loops used in computer programs
- What is the difference between pre-test loops and post-test loops
- How to trace the execution of pre-test loops
- How to properly write the code for a loop in a program
- •What is a sentinel controlled loop and when should they be employed

James Tan

# **Copyright Notification**

• "Unless otherwise indicated, all images in this presentation are used with permission from Microsoft."

Slide 28