This Quick Guide provides an easy 8 step review of the registration process. Also included is a *Troubleshooting page* for use when assisting parents with the registration process.

http://passportapp.lausd.net/parentaccess/

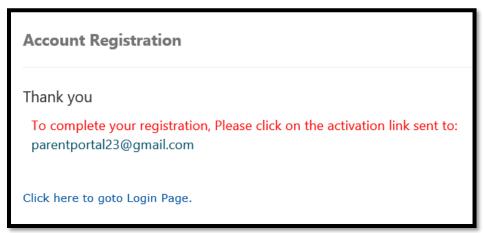
**Step 1** – Register for an LAUSD account. Provide all the required information (\*):

First Name, Last Name, Email Address, Security image/audio.

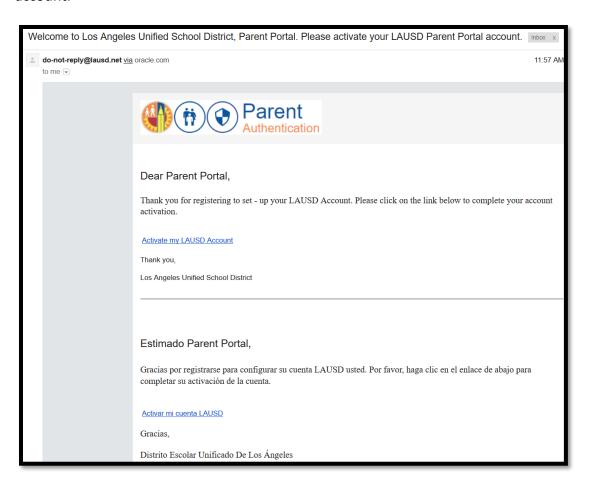
Los Angeles Unified School District Account Registration				
Your email address is your username.	To create a parent account, enter	a valid email address e.g. parent@webmail.com.		
A parent account allows you to:				
<ul> <li>eChoices (Magnet, Pern and Conservatory of Fir</li> <li>Manage your application(s).</li> </ul>	e Arts. nitor student's attendance, final gra	ied. Language), Zones of Choice, Incoming Inter-District Permits, District K-12 Open Enrollment ades, update emergency telephone numbers, track student's progress towards completion o		
	Parent First Name: *	Parent Middle (optional)		
	Parent Last Name: *			
	Email Address:*	Re-enter Email:*		
	Please enter the numbers below for	OR		
Cancel		Register		



Step 2 – You will receive a thank you message.



<u>Step 3</u> – To complete your registration, check email for notification sent to complete account registration process. Activate your account by clicking on the blue link "Activate my LAUSD account."





<u>Step 4</u> – Enter your Email and Password. Read the criteria for creating an acceptable password. For you to Re-enter Password, you need to meet the Password criteria, all of the red Xs must become a green ✓. Passwords must match before you can submit.

Account Registration		
Please update your passwor	rd	Password Criteria:
		★ Must have at least 12 characters.
Email: *		★ Cannot exceed 24 characters
Password: *		<b>X</b> Cannot be commonly used passwords (E.g. "abcd1234" or "password1")
		★ Cannot have repetitive or sequential characters
Re-enter Password: *		★ Cannot contain Email
		<b>X</b> Cannot contain whitespaces
		★ Cannot contain these special characters: "+ %<>'`;=?@
Cancel	Submit	× Password and Re-enter password must match

Account Registration					
Please update your password		Password Criteria:			
		✓ Must have at least 12 characters.			
Email: *	parentportal 23@gmail.com	✓ Cannot exceed 24 characters			
Password: *		✓ Cannot be commonly used passwords (E.g. "abcd1234" or "password1")			
		✓ Cannot have repetitive or sequential characters			
Re-enter Password: *	•••••	✓ Cannot contain Email			
		✓ Cannot contain whitespaces			
		✓ Cannot contain these special characters: "+ %<>'`;=?@			
Cancel	Submit	√ Password and Re-enter password must match			

<u>Step 5</u> – You will receive a notification that your LAUSD Account is Activated. Click on the first logo, Parent Portal, to the right of the screen.

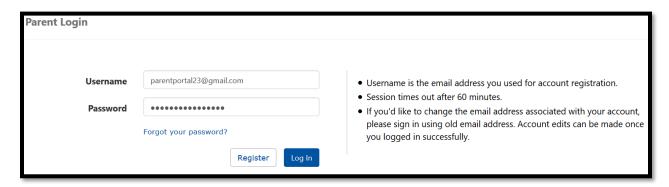




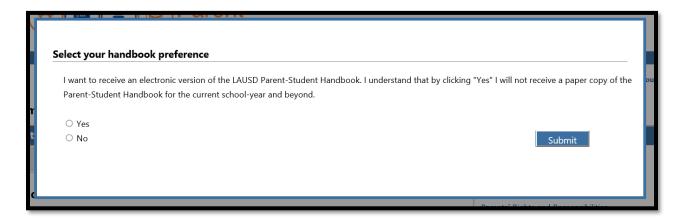
<u>Step 6</u> – Select Parent Login.

# Select an option below 1. Parent Login 2. Student Login 3. Employee Login 4. Register for an account

**Step 7** - You can now log in using your email and password.

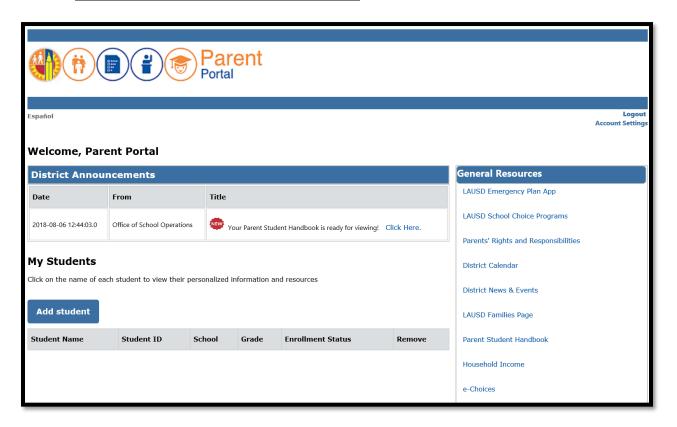


<u>Step 8</u> - You will be asked if you would like to receive the Parent-Student Handbook via email. Select "Yes" or "No" and click submit.





You have successfully created your LAUSD Parent Portal Account. The next step is to Add your student. *Please See Quick Guide for linking students*.





# LAUSD Parent Portal Quick Guide – Registration for Parents/Legal Guardians TROUBLESHOOTING FOR PARENTS/GUARDIANS

Registration for LAUSD Account			
Issue	Resolution		
You have entered all of the information required to register for an LAUSD Account but cannot register	<ol> <li>Make sure you have entered a working email address.</li> <li>Make sure what you entered for the security image/audio is correct.</li> <li>If both are accurate, try using a different browser (Firefox, Internet Explorer, Escape)</li> </ol>		
After entering all information, you received notification that you were sent an email to activate your LAUSD account but did not receive it	Check your "junk email" box and make sure it is not in there.		
You have received the activation email but the "Create password or Reset my password" link is not working	1. Try using a different browser.		
You have entered and re-entered your password but cannot continue with the registration process	<ol> <li>Make sure you have read all of the instructions for creating a password and following accordingly.</li> <li>If you have followed the instructions accordingly but you still cannot continue, try using another browser (Firefox, Internet Explorer, Escape).</li> </ol>		

