

# My Agency's Work

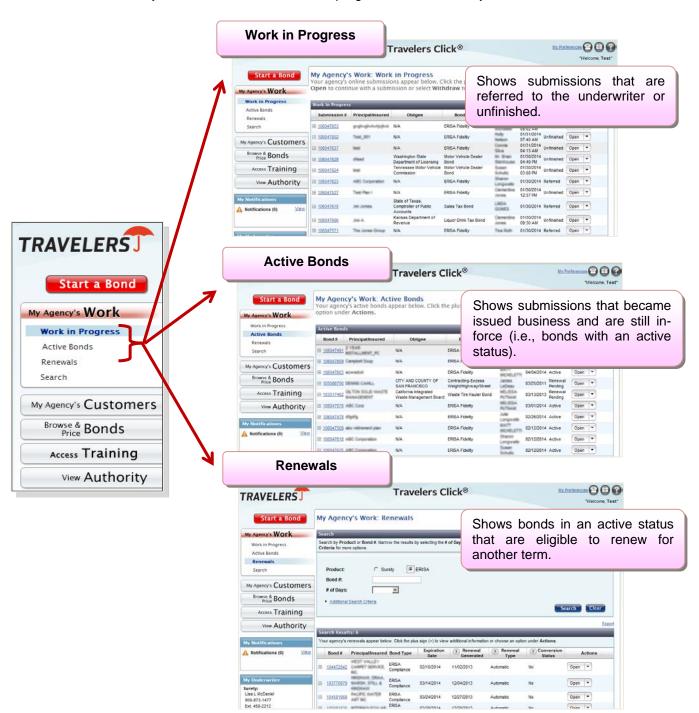
#### HOW TO FIND YOUR SURETY BONDS & ERISA POLICIES IN THE TRAVELERS CLICK® PLATFORM

My Agency's Work is the location in **Travelers Click** where you can find records of bonds that are in progress, issued, or about to renew. From My Agency's Work you can also resume work on unfinished submissions. "Bonds" refers to either surety bonds or ERISA Fidelity policies.

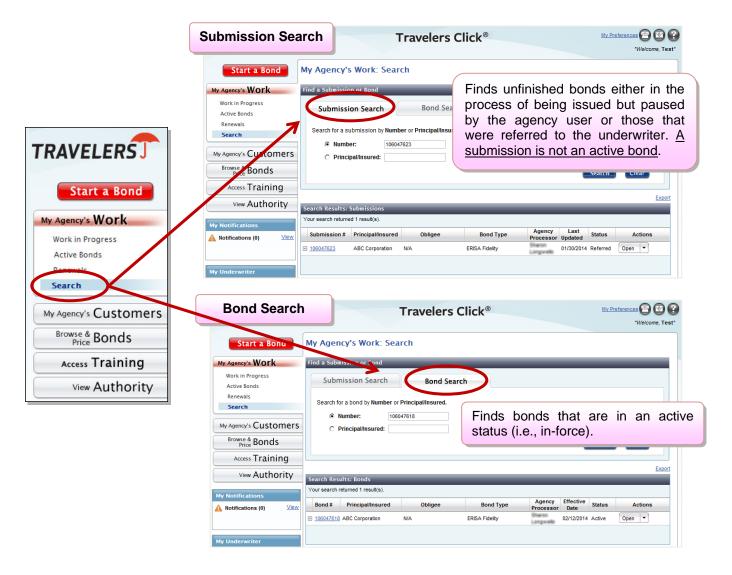
## **Finding Bonds**

My Agency's Work offers intuitive, easy-to-use tools to find bonds, including three ways to look at the records of your bonds and two search options.

Bond Record Views - you can view bonds that are in progress, active, or ready to be renewed:



**Search Options** – you can search for submissions or active bonds:



In both searches, the bond records can be found by:

- Number (submission or bond number);
- Principal/Insured name; or
- Principal/Insured name in combination with additional criteria (e.g., state, city, address).

# **Opening Records**

- Once you've found the bond or submission record you're looking for, it can be opened to reveal additional information.
- Records are opened by clicking on the hyperlinked bond number or the Open button at the end of the row of the submission or bond.
- Essential details of the bond can be quickly accessed by clicking on the "+" icon next to the submission or bond.

# **Opening a Bond Record** will present the Bond Summary screen, which:

- Identifies the bond.
- Lists the transaction history.
- Shows the customer, bond, and billing details.
- Allows you to make a change to a previously issued bond.

The grid at the top lists the transactions that have been processed for the bond.

Highlight the row for the one you want to see and click the View button.

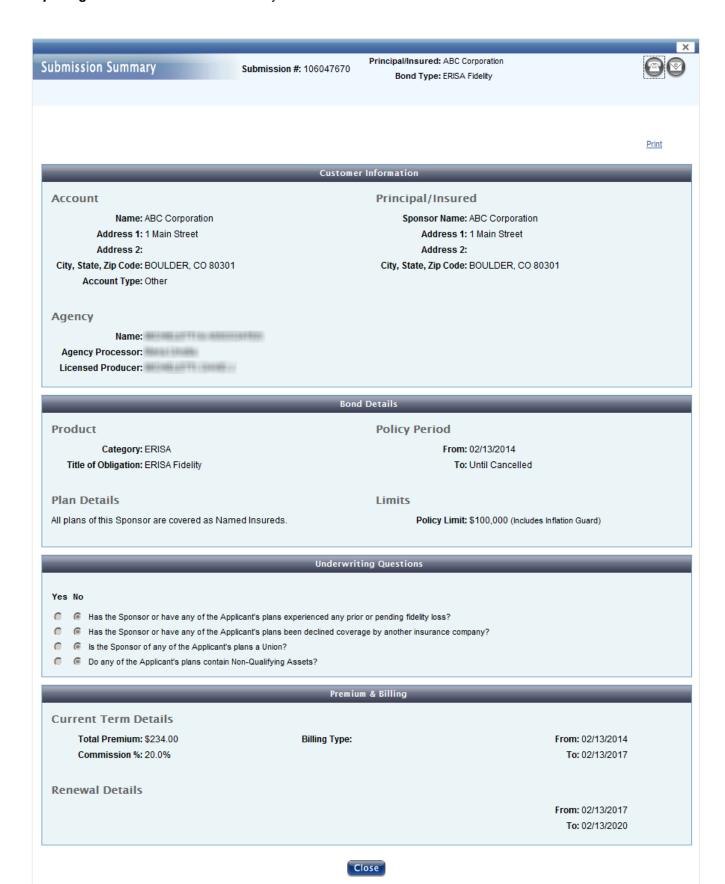
If the bond was issued through **Travelers Click**, the bond summary will also display:

- Underwriting questions and answers
- The bond package that was generated
- Any supplemental documents supplied by the agency

If the bond was not issued through **Travelers Click**, the user will view the bond details.

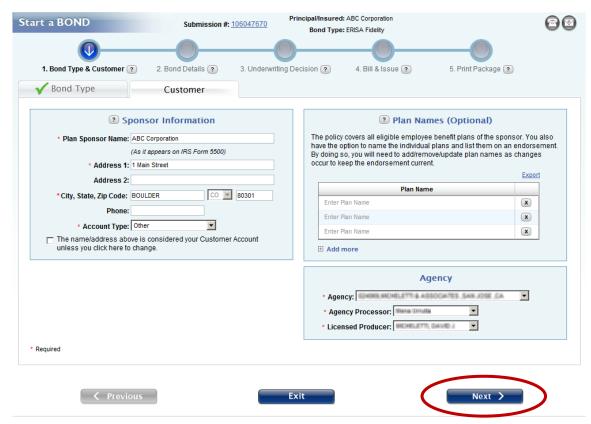


Opening a Submission Record allows you to view submission details and resume an unfinished submission.



### **Resuming an Unfinished Submission**

- From the "Start a Bond" screen, you can continue work on a bond that has yet to be issued.
- From this screen, you will re-start at Step 1. All data that was present when the submission was paused has been retained and is displayed, providing the ability to visually confirm it and change it if necessary. As you progress through the five steps of the submission process, all data is re-validated.



**Note**: Data in unfinished submissions may have been updated by Travelers between the time the submission was paused and when it is resumed. Updates to data occur when customer or product information is changed and Travelers learns of the changes. Updates may also be made when Travelers makes changes such as revising underwriting questions for a product.

#### **Downloading Records**

Records can be exported to Microsoft® Office Excel. Each exported record shows both the basic identifying information and the additional information seen when the record is opened online.



Travelers Casualty and Surety Company of America and its property casualty affiliates.

One Tower Square

Hartford, CT 06183

This material does not amend, or otherwise affect, the provisions or coverages of any insurance policy or bond issued by Travelers. It is not a representation that coverage does or does not exist for any particular claim or loss under any such policy or bond. Coverage depends on the facts and circumstances involved in the claim or loss, all applicable policy or bond provisions, and any applicable law. Availability of coverage referenced in this document can depend on underwriting qualifications and state regulations.

© 2014 The Travelers Indemnity Company. All rights reserved. (06-14)