

Go Fish

Activity 1- Singular or Plural Sort

Sort the picture cards onto the Singular or Plural sorting mat.

Activity 2- Go Fish

Shuffle the picture cards and deal four cards out to each player. The object of the game is to get rid of all of your cards by collecting singular and plural pairs. The first player starts by either placing down a singular/plural pair or asking another player for a matching card. If the other person does not have the card needed, pick up a card from the draw pile. Players continue asking others for cards and drawing from the pile. When you have successfully collected a singular and plural match, place it down on the table. The first player to make singular/plural pairs out of all their cards is the winner.

After game play, complete the worksheet provided.

www.HaveFunTeaching.com

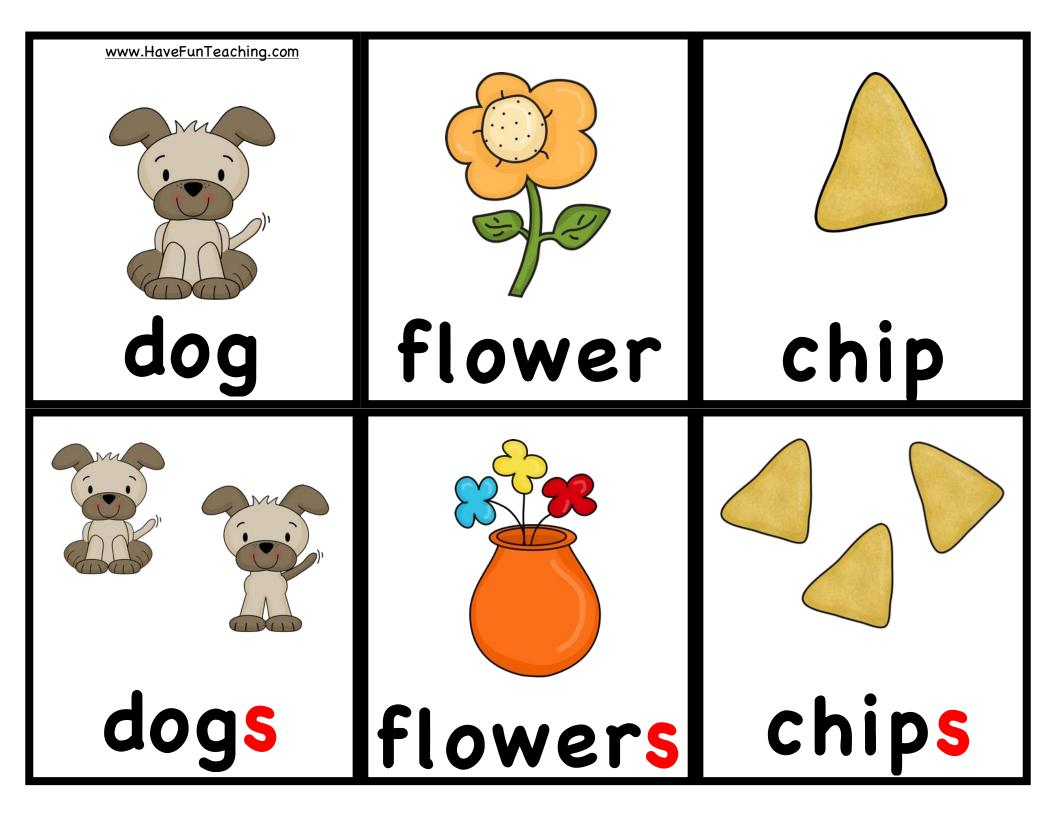
Singular


Plural


www.HaveFunTeaching.com


www.HaveFunTeaching.com apple bird kite birds kites apples

www.HaveFunTeaching.com tree bee cat cats trees bees









www.HaveFunTeaching.com CRAYON block ball crayon **CRAYONS** blocks balls crayons

<u>Directions:</u> Write the singular form of each word next to the picture. Then, write the plural form by adding an 's' to the end.