Clip Art: "Fine Specimens" Wings Aflutter Small Perched Orange Butterfly


from Martha Stewart Living | www.marthastewart.com

How-to:

- 1. Print clip art, and cut out roughly. Using spray adhesive, mount to black heavyweight printer paper. Cut out along butterfly shape.
- 2. Stack both pieces faceup; the larger piece (with the butterfly body) should be on top. Using a hot-glue gun, adhere the 2 together at base of wings, where indicated by dotted line. Let dry.
- 3. Perch butterfly on furniture or other ledges using painters' tape or removable hooks (such as Command hooks).



Clip Art: "Fine Specimens" Wings Aflutter Medium Perched Orange Butterfly (page 1 of 2)





Print out. Using spray adhesive, mount to black heavyweight art paper. Cut along outlines.




Clip Art: "Fine Specimens" Wings Aflutter Small Perched Red Butterfly


from Martha Stewart Living | www.marthastewart.com

How-to:

- 1. Print clip art, and cut out roughly. Using spray adhesive, mount to black heavyweight printer paper. Cut out along butterfly shape.
- 2. Stack both pieces faceup; the larger piece (with the butterfly body) should be on top. Using a hot-glue gun, adhere the 2 together at base of wings, where indicated by dotted line. Let dry.
- 3. Perch butterfly on furniture or other ledges using painters' tape or removable hooks (such as Command hooks).



Clip Art: "Fine Specimens" Wings Aflutter Medium Perched Red Butterfly (page 1 of 2)





Clip Art: "Fine Specimens" Wings Aflutter Medium Perched Yellow Butterfly (page 1 of 2)





Clip Art: "Fine Specimens" Wings Aflutter Small Perched Yellow Butterfly

from Martha Stewart Living | www.marthastewart.com

How-to:

- 1. Print clip art, and cut out roughly. Using spray adhesive, mount to black heavyweight printer paper. Cut out along butterfly shape.
- 2. Stack both pieces faceup; the larger piece (with the butterfly body) should be on top. Using a hot-glue gun, adhere the 2 together at base of wings, where indicated by dotted line. Let dry.
- 3. Perch butterfly on furniture or other ledges using painters' tape or removable hooks (such as Command hooks).

