

Bio Poems Made Easy

By Laura Candler



What are Bio Poems?

A bio poem is a simple poem written about a person, and it follows a predictable pattern. Bio poems generally don't rhyme, and they can be autobiographical or biographical. Begin by having your students write bio poems about themselves, and later they can write about other people or characters. In this packet you'll find two ready-to-use graphic organizers, a sample poem, a planning page, and decorative writing paper.


Bio Poem Topic Ideas

- Back to School Write and share autobiographical poems
- Holiday-Themed Mother's Day, Father's Day, President's Day
- Book or Movie Characters
- Historical Figures Scientists, Inventors, Explorers, Politicians


Suggested Lesson Sequence

- 1. Before the lesson, write your own bio poem following the example on the next page. You'll need this to share with your students when you start the lesson.
- 2. Begin by telling your students that they are going to create simple poems about themselves called "bio poems." Display and read your example to the class.
- 3. Distribute copies of the brainstorming boxes graphic organizer on page 4. As a class, brainstorm a list of positive character traits that could be written in the first box. Then ask your students to record ideas for each topic in the other 7 boxes.
- 4. After students have spent 10 to 15 minutes brainstorming ideas on their own, encourage them to pair up with a partner and discuss their ideas.
- 5. Next display your example again and show students how to use the ideas from the brainstorming boxes graphic organizer to create a bio poem. Younger students may need the planning page template (page 6), but older students can usually do this on lined paper if you display the template in front of the class. Let them arrange the lines in any order they wish.






- 6. After students write a draft on the Bio Poem Planning Page, ask them to confer with a partner and check each other's work for spelling or grammatical errors. Ask them to copy their final poems onto the decorative paper on page 7. Or they could type their poems and print them, or simply copy them onto plain paper.
- 7. Provide time for students to share their poems.
 You might also want to create a class book of their work or display them on a bulletin board.



Wordles Extension Activity

To integrate technology, have students create "Wordles" of their poems. To do this, students type their poems into the "create" page on Wordle.net at www.wordle.net/create. They can manipulate the size of the words by repeating the important words more than once; the more they repeat a word, the larger it will be in the final Wordle. If you have never created a Wordle yourself, experiment with the techniques yourself first.


Note: please be aware that the public Wordle gallery at www.wordle.net may have inappropriate Wordles, so don't allow your students to search the site.





Buddy Bio Poems


If you like this lesson, you'll LOVE **Buddy Bio Poems**, a fun poetry-writing activity for partners. The lesson begins with each student interviewing a partner to gather facts and information about his or her classmate. Next, each student composes a short bio poem using information learned during the partner interview. This activity can be used as a back-to-school icebreaker, as a fun writing activity before a holiday, or as an introductory lesson for a poetry unit. Click the image on the right to find it in my TpT store!

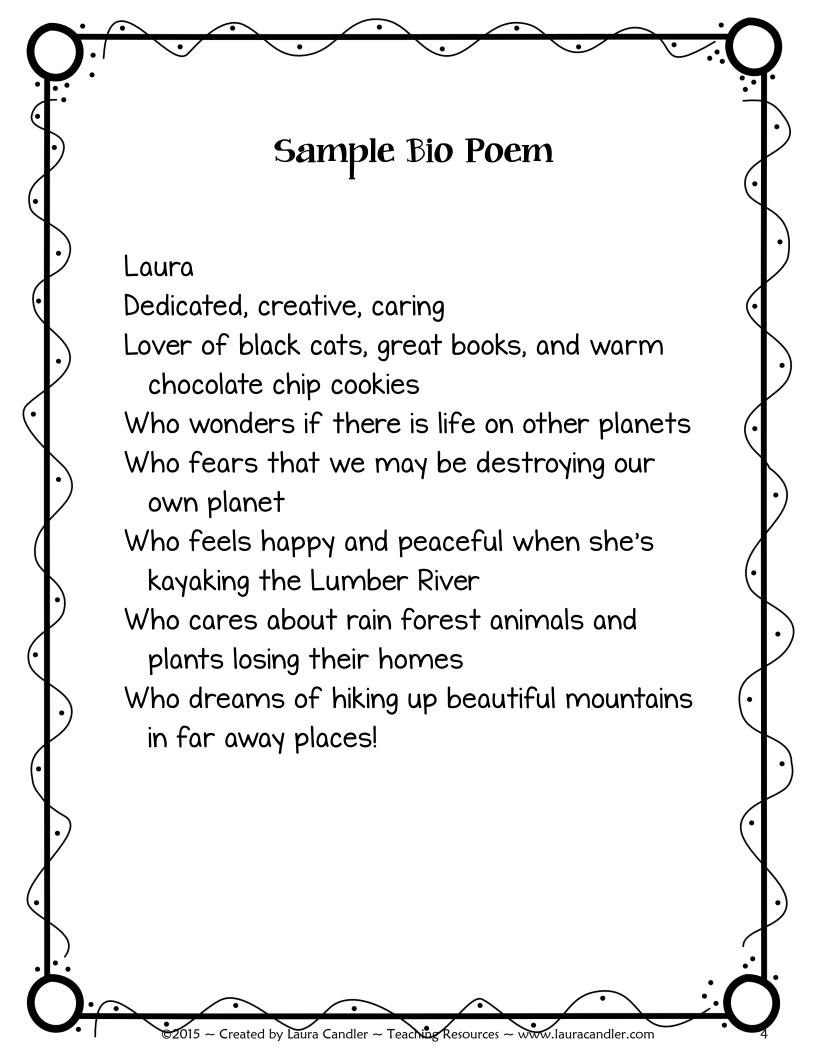




Looking for More Poetry Resources and Freebies?

To find more poetry resources and lessons, visit my **Poetry Teaching Resources page** on **LauraCandler.com**. It's packed with free resources as well as products that will save you time! Click this link to find it. www.lauracandler.com/filecabinet/literacy/poetry.php





Bio Poem Brainstorming Boxes Name _____ Person or Character Adjectives that Describe Person Who enjoys . . . Who feels . . . Who wonders . . . Who fears . . . Who cares about . . . Who is able to . . . Who dreams ...



Bio Poem Planning Page

Zame	•	
First [

3 Words That Describe You

Who enjoys

Who is able to

Who feels

Who wonders

Who fears

Who cares about

Who dreams of





Wordle Poem Example



Created by Francie Kugelman at Wordle.net

Bio Poem Brainstorming Boxes Name _____

Historical Figure _____

Adjectives that Describe Person	Lover of
Who wondered	Who dreamed of
Who learned	Who discovered
Who made a difference by	Who is remembered for

Copyright Info

Bio Poems Made Easy is protected by copyright, but it's a free item so it may be shared with others as long as the packet is kept intact and it's not sold or included in a product. Copyright info and www.lauracandler.com must appear on each page. If you include a reference to this resource online, please link to the document on my website or in my TpT store. Thanks! ~ Laura Candler

Connect with Me!

Website: www.lauracandler.com

Pinterest: www.pinterest.com/lauracandler

Facebook: www.facebook.com/teachingresources

TpT Store: www.teacherspayteachers.com/Store/Laura-Candler Corkboard Connections Blog: www.corkboardconnections.com

Candler's Classroom Connections: www.lauracandler.com/signup.php



Artwork and Font Credits

Educlips www.teacherspayteachers.com/Store/Educlips

Kelly Benefield www.teacherspayteachers.com/Store/Kelly-Benefield

Mad Clips Factory www.teacherspayteachers.com/Store/Mad-Clips-Factory

Whimsy Workshop <u>www.teacherspayteachers.com/Store/Whimsy-Workshop-Teaching</u>

Kimberly Geswein Fonts <u>www.teacherspayteachers.com/Store/Kimberly-Geswein-Fonts</u>

Terrific Teaching Resources from Laura Candler!

Click each cover below to find the item on TeachersPayTeachers.



