
How to access your child's report

The parent portal can be accessed via the school website or the UPS app.

Step One

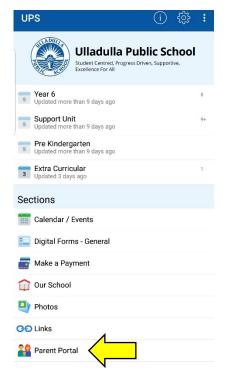
Access via the website:

• Go to <u>Ulladulla-p.schools@det.nsw.edu.au</u> and select Parent Portal from the menu banner





OR access via the UPS app:



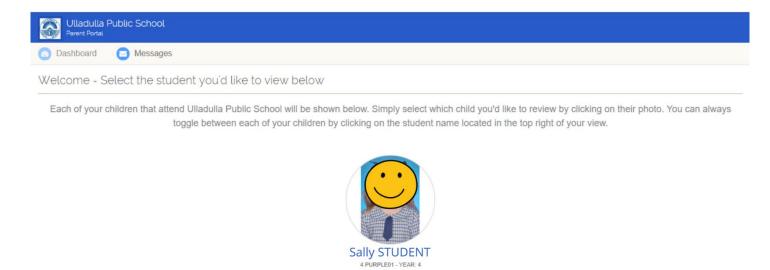
Step Two

 Log in to your parent portal account using the email address and the password you created when setting up your parent account



Step Three

Select the photo of your child from the home page

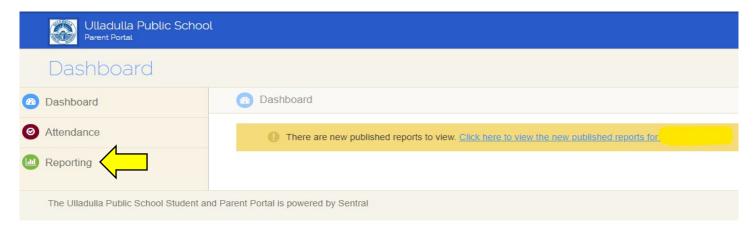


Step Four

• Select <u>Click here to view the new published reports for Your Student</u>

OR

• Select Reporting from the menu on the left hand side of the screen



• Select the report you would like to view from the list of published reports

