All About Me Bag: Instructions

Before the First Day of School:

- 1. Prepare the "All About Me" Bags by printing the labels and stapling them to paper sacks, as shown below.
- Create your own "All About Me" Bag to model to the class the expectations, as well as to help your students get to know you better.

Make your own "All About Me" Bag





On the First Day of School:

- 1. Show students your "All About Me" Bag, and present it to the class.
- 2. Give each student their own bag as their very first homework assignment.

When students return with their bags, have them present them to the class one at a time. Allow students to ask questions about the items in the bag.

All About Me Bag

Choose 3 objects that you would like to use to describe yourself to the class. When you are choosing objects, make sure:

- 1. All 3 objects fit in the bag.
- 2. All 3 objects are school appropriate.
- 3. None of the objects are very valuable.
- 4. The objects reflect what is important to you.

After you have chosen your objects, then decorate your bag. Bring it back tomorrow, with the objects, to share with the class!

All About Me Bag

Choose 3 objects that you would like to use to describe yourself to the class. When you are choosing objects, make sure:


- 1. All 3 objects fit in the bag.
- 2. All 3 objects are school appropriate.
- None of the objects are very valuable.
- 4. The objects reflect what is important to you.

After you have chosen your objects, then decorate your bag. Bring it back tomorrow, with the objects, to share with the class!

THANK YOU!

Thank you for downloading my product! My hope is that it will make your school year a little easier and more enjoyable. To get updates on my new products and discounts, FOLLOW ME!

You might also like my other Back to School Products.

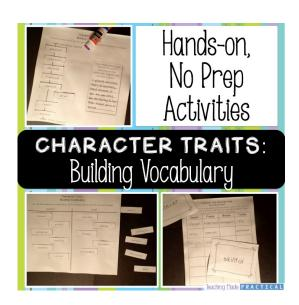


Differentiated Activities

Fractions on a NUMBER LINE

Scaffolded For Student Understanding






For FREE sub plans, sign up for my newsletter on my website:

Teaching Made PRACTICAL

Border by:



© 2015 Kalena Baker: Teaching Made Practical. All rights reserved.

By copyright law, the download of this product entitles one teacher the use of the digital and printed files for a single classroom. Files are not to be shared or published (including being displayed on a website) in any way without direct permission from the author, Kalena Baker: Teaching Made Practical.