









WHAT TO WATCH FOR IN 2013

- Home
- Stock Market Today
 - o Economic Calendar
 - o Earnings Calendar
 - o Dividend Calendar
 - Stock Upgrades
 - FOREX Rates
 - Gold Price Today
 - Silver Price Today
 - Initial Public Offerings
 - Stock Alerts
 - o 2013 Market Holidays
- Business News
 - Latest News
 - o Biotech News
 - Technology News
 - Financial News
 - Mergers & Acquisitions
 - Airline News
 - Automotive News
 - Small Business News
 - o Political News
 - o Opinion
 - o Fiscal Cliff 2013
- How to Invest
 - Financial Dictionary
 - Investing in Bonds
 - Investing in Mutual Funds
 - Investing in ETFs
- Investment Research
 - Top Stocks
 - Top Mutual Funds
 - Top ETFs
 - Stock Screener
 - High-Dividend Stocks
 - Insider Trading Data
 - Where to Invest in 2013

Stock Game Earnings Calendar Dividend Calendar Bank Ratings

- o Mad Money Recap
- Mad Money Stock Screener
- o Stock Upgrades
- o <u>Technical Analysis</u>
- o <u>Dividend Stock Picks</u>
- o Option Trading Strategies
- o Real Money Previews
- o Side Street

Personal Finance

- Retirement (IRAs, 401ks)
- o Real Estate
- o Travel Leisure
- Starting a Business
- o Bank Safety Ratings
- Insurer Safety Ratings
- o Holiday 2012 Guide
- Credit Resource Center

Videos

- Latest Videos
- o Jim Cramer
- o Debra Borchardt
- o Lindsey Bell
- o Gregg Greenberg
- Stephanie Link
- o Nightly Business Report
- CEO Interviews
- Video Archive
- o Videos on Facebook

• PREMIUM SERVICES

- O Action Alerts PLUS
 - **Special-51% OFF**
- Real Money
- o Stocks Under \$10
- o Breakout Stocks
- o Options Profits
- o Top Stocks
- o Daily Swing Trade
- o Portfolio PLUS
- o Real Money Pro
- Chat on The Street
- o Chairman's Club
- o Compare All
- HOT TOPICS:
- Top 50 Tech Stocks for 2013
- Best Ideas Webinar
- Worst Biotech CEO
- Celldex
- Pandora
- \$19.99 Netflix
- Annia Drica Taract

Stock Game Earnings Calendar Dividend Calendar Bank Ratings Mad Money Screener

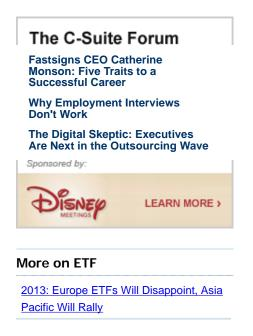
ETF

ETF Arbitrage May Be Driving Market Volatility

By <u>Caitlyn Grudzinski</u> 08/02/12 - 10:47 AM EDT Add Comment



NEW YORK (<u>TheStreet</u>) -- Since their creation in 1993, ETFs have opened up a new channel of arbitrage for market participants and now account for 25-35 percent of daily trading volume.¹



ETFs allow investors to track indices or baskets of assets, allowing for more diversification and access to illiquid assets. Engaging in arbitrage, investors can profit from price deviations between the ETF and the Net Asset Value (NAV) of its underlying assets. While giving investors a low-cost investment tool, researchers argue whether ETFs may have brought some adverse effects to the market from arbitrage.

ETF Arbitrage

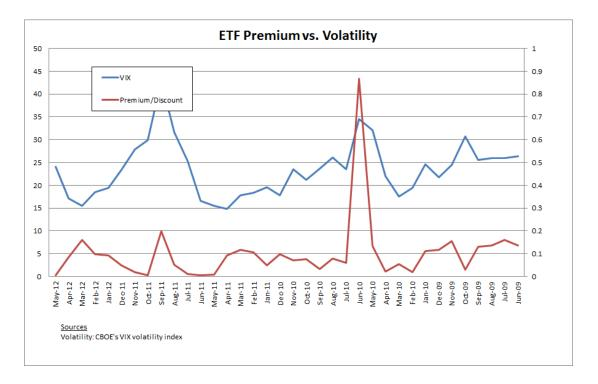
ETF arbitrage occurs when the ETF is selling at a premium or discount to its NAV. In the case of a premium (discount), the authorized participant (AP) of the ETF fund will create (redeem) ETF shares. The AP can create shares by buying a basket of assets, usually 50,000 shares or more, and exchanging them for ETF shares. The redemption process is the reverse, where an AP trades ETF shares for the basket of assets.

Because of the magnitude of the basket of assets, normal retail investors usually cannot participate in the creation/redemption process. With an ETF premium, market participants can instead buy the underlying securities and short the ETF. However, this arbitrage can be limited depending on the liquidity of those assets.

ETF Premiums/Discounts

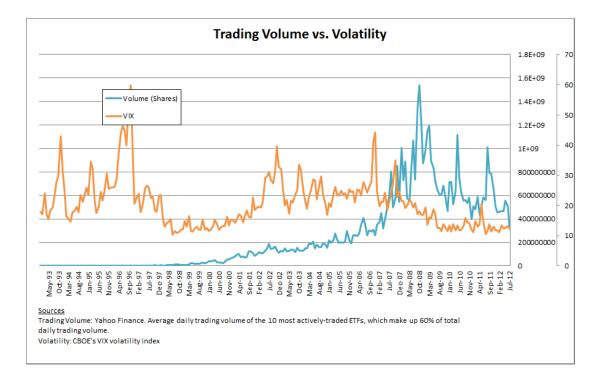
For the most part, ETF premiums/discounts have moved with the VIX since 2009. Only in the last few months has there been a change in how premiums/discounts and the VIX move together. These premiums/discounts represent arbitrage opportunities for investors, and their correlation with the VIX may suggest some relationship between ETF arbitrage and volatility. However, this relationship could simply be due to macro events that affect the whole market.

Stock Game Earnings Calendar Dividend Calendar Bank Ratings Mad Money Screener



Volatility and ETFs

In 2007, market volatility began increasing and experiencing serious spikes, shown by movements in the VIX. Also in 2007, the market saw large jumps in ETF issuance and trading volume. ETF net issuance in 2007 was \$151 billion, versus \$74 billion in 2006, according to the Investment Company Institute. Since 2007, movements in the VIX have been strongly correlated with changes in ETF trading volume. Also, the huge spike in volatility in 2008 was preceded by significant increases in ETF volume.



In Defense of ETF Arbitrage

Jim Rowley, Head of Vanguard ETF Data and Analytics, says volatility has always been in the market and is mainly a function of macroeconomic factors, not ETF trading. "ETFs are merely a reflection of investors looking at volatility in the market," he says. Instead of introducing more market risk, Rowley believes ETFs have been beneficial to market participants because "despite all the market turmoil, ETFs still offer broad diversification at low costs."

Stock Game Earnings Calendar Dividend Calendar Bank Ratings Mad Money Screener

i

"wildly fluctuating volatility is a structural problem," and increasing ETF volume has not necessarily led to increased market volatility. ETF trading has added volume to the market, but that does not mean volatility. Simon says that high frequency trading, such as with ETFs, should actually work to reduce volatility as trading occurs between the theoretical value and the market price of a security.

The Case Against ETF Arbitrage

However, Zahi Ben-David, a professor at the Fisher College of Business at Ohio State University, says "adding a new security to the market is a good thing, giving more options for investors, but it can also lead to unintended consequences." Ben-David, along with Francesco Franzoni and Rabih Moussawi, wrote "ETFs, Arbitrage, and Contagion", a research paper showing how ETF arbitrage can increase volatility and cause contagion in the market.

In the paper, Ben-David, Franzoni, and Rabih show how ETF arbitrage helps transfer liquidity or price shocks from the ETF to its underlying assets, even when the shock does not represent a change in fundamental value. These price shocks to the ETF cause more volatility in the underlying securities, as arbitrageurs cause the NAV to move "significantly in the same direction as the mispricing".

Using Vector-Auto-Regression Analysis, they found that the NAV would quickly adjust to a price shock from the ETF, but would return to its original value after a week. These price shocks cause the NAV to deviate from its true value in a way that might not have occurred without ETFs, Because of these shocks and subsequent NAV movements, they estimated that ETFs cause daily volatility of the underlying stock to increase by 3.4%.

More Research Is Needed

These adverse effects from ETF trading could get worse if ETF and high frequency trading continues to grow. However, Ben-David admits that it is extremely difficult to disentangle the effects of these price shocks in relation to NAV and stock volatility. To fully understand how ETFs may affect the market, he says the effects of ETF arbitrage must be explored further, especially with more complex products involving leverage.

The Financial Stability Board (FSB) has also expressed concerns about these shocks to ETF prices and their consequences on market stability. The FSB wrote "ETFs may nevertheless experience liquidity disruptions" in their 2011 report "Potential financial stability issues arising from recent trends in Exchange-Traded Funds (ETFs)."

The FSB also said how more research needed to be done to determine "the potential impact of heavy ETF trading on the liquidity and the price dynamics of the referenced securities." Liquidity problems could cause investors to demand heavy redemptions or the creation of additional ETF shares, leading to major mispricing and price fluctuations in the ETF and its underlying assets.

As ETFs continue to take over a larger share of the market, it will become increasingly important to explore how volatility and ETF arbitrage relate to each other, or how both are affected by macroeconomic factors.

-- Written by Caitlyn Grudzinski

ETFs Investigated: Introduction | Correlation | The Future

>To order reprints of this article, click here: Reprints

FREE for a limited time only: Get TheStreet Ratings #1 Stock Report NOW!

1. Morgan Stanley Smith Barney, "ETF Quarterly", May 31, 2012

More from TheStreet From Around the Web

Stock Game Earnings Calendar Dividend Calendar Bank Ratings Mad Money Screener

- How Much Should Your Bathroom Remodel Cost?
- Cramer Picks Apple Over Google
- 4 Under-\$10 Stocks Soaring with Room to Grow
- 5 Dividend Stocks Getting Ready To Pay You More

York Times)

- A Novel Idea for Putting Sidelined Cash to Work (Harvard Business Review Blogs)
- The Gmail Add-On You Must Have (The Unofficial Apple Weblog)
- Seeding justice: Monsanto vs. soybean farmer case hits the Supreme Court (Grist Magazine)
- <u>Facebook Co-Founder Renounces US</u>
 <u>Citizenship For Tax Reasons (redOrbit)</u>

[?]

Sponsored Links



1 Must-Own Gold Stock

Ride This Stock to a Precious Metals Investing Fortune. www.StockSpecialists.com



Seasonal Portfolio Picks

These Plays Should be Part of Your Holiday Stock Shopping--Learn More! www.OTCStockPick.com

Billionaire investor buys

49,481,271 shares of this undervalued gold stock chicagofinancialtimes.com/PGLC



Penny Stock Ready to Soar

How You Can Own a \$1 BILLION Company for Pennies of the Dollar. www.PennyStockWizard.com

Select the service that is right for you!

COMPARE ALL SERVICES

Action Alerts PLUS

TRY IT FREE

Holiday Special: 51% off + 14 Days FREE

Jim Cramer and Stephanie Link actively manage a real portfolio and reveal their money management tactics while giving advanced notice before every trade.

Product Features:

- \$2.5+ million portfolio
- Large-cap and dividend focus
- Intraday trade alerts from Cramer
- Weekly roundups

Breakout Stocks

TRY IT FREE

Stock Game Earnings Calendar Dividend Calendar Bank Ratings Mad Money Screener

small and mid-cap stocks.

Product Features:

- Model portfolio
- Small-cap and mid-cap focus
- Intraday trade alerts
- · Weekly roundups

Stocks Under \$10

TRY IT FREE

Jim Cramer's protégé, David Peltier, uncovers low dollar stocks with extraordinary upside potential that are flying under Wall Street's radar.

Product Features:

- Model portfolio
- Stocks trading below \$10
- Intraday trade alerts
- Weekly roundups

Real Money

TRY IT FREE

24/7 market commentary from Jim Cramer and 20+ veteran Wall Street gurus. Get access to the latest trading ideas on stocks, options, and ETFs as well as a real-time forum to see the pros exchanging their investment ideas.

Product Features:

- Jim Cramer + 20 Wall Street pros
- Intraday commentary & news
- Real-time trading forum
- Actionable trade ideas

Real Money Pro

TRY IT FREE

All of Real Money, plus 15 more of Wall Street's sharpest minds delivering actionable trading ideas, a comprehensive look at the market, and fundamental and technical analysis.

Product Features:

- Real Money + Doug Kass + 15 more Wall Street Pros
- Intraday commentary & news
- Ultra-actionable trading ideas

Options Profits

Stock Game Earnings Calendar Dividend Calendar Bank Ratings Mad Money Screener

Our options trading pros provide daily market commentary and over 100 monthly option trading ideas and strategies to help you become a well-seasoned trader.

Product Features:

- 100+ monthly options trading ideas
- Actionable options commentary & news
- Real-time trading community
- Options TV

To begin commenting right away, you can log in below using your Disqus, Facebook, Twitter, OpenID or Yahoo login credentials. Alternatively, you can post a comment as a "guest" just by entering an email address. Your use of the commenting tool is subject to multiple terms of service/use and privacy policies - see here for more details.

blog comments powered by **DISQUS**

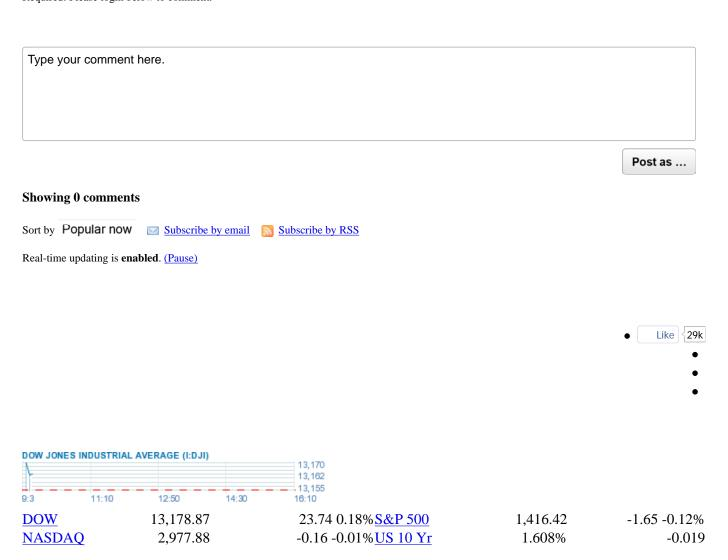
Like

Add New Comment

Stock Game

Earnings Calendar

Required: Please login below to comment.



8 di 11 10.12.2012 16:07


Bank Ratings

Mad Money Screener

i

Dividend Calendar

Brokerage Partners



Most Commented

Stock Game

- Peregrine Shows Desperation in Dusting Off Ancient Brain Tumor Drug
- RIM BlackBerry 10: Initial Impressions Positive

Earnings Calendar

- Sell Intel Now: It's in the Teens
- 10 Worst Cars of All Time
- Microsoft's Biggest Mistake

Bank Ratings

Mad Money Screener

Dividend Calendar

î

Sponsored Links

Seasonal Stock Pick Wins

Find Out Which Plays Make the Perfect Holiday Investment--Free Info!

Penny Stock Ready to Soar

How You Can Own a \$1 BILLION Company for Pennies of the Dollar.

Billionaire investor buys

49,481,271 shares of this undervalued gold stock

1 Must-Own Gold Stock

Ride This Stock to a Precious Metals Investing Fortune.

Articles From Newser



Stores Make Holiday Shopping Awful On Purpose



Consumer Reports Slams Ford Hybrids' Mileage



Butler's Playing Flops as Bond Reclaims No. 1

See more stories

Advertising Partners

Who's watching your credit? Make it freecreditscore.com \$7 Online Trades - Free News, Research, Education & Support Find out how to move or grow your business

Special Features

Business Technology Solutions - Sponsored by Verizon

Credit Resource Center - Sponsored by Experian

Emerging Markets Update - Sponsored by WisdomTree

The C-Suite Forum - Sponsored by Disney

Investing Solutions - Sponsored by Fidelity

Free Newsletters from TheStreet

After	the	Rell
ΔIUI	uic	DUII

- Before the Bell
- Booyah! Newsletter
- Midday Bell
- TheStreet Top 10 Stories
- Winners & Losers

Enter email address

We respect your privacy. Manage Newsletters

Stock Game Earnings Calendar Dividend Calendar Bank Ratings Mad Money Screener

Stock Game

About Us | Investor Relations | Advertise | Reprints | Customer Service | Employment | Privacy Policy | Topic Archive | Video Sitemap | Terms of Use | Made in NYC | Data

© 2012 TheStreet, Inc. All rights reserved.

Mobile | MainStreet | StockPickr | Jim Cramer | Doug Kass | Real Money | The Deal Log In Your Account

Earnings Calendar Dividend Calendar Bank Ratings Mad Money Screener

î