FedEx SameDay[®] Services User Guide

FedEx SameDay Services

Create a user ID

Get Rates

Ship

Track

Manage

Print Invoice Manage Your Address Book Custom Data Download

Customer Service



FEDEX SAMEDAY® SERVICES

FedEx SameDay Services

Create a user ID

Get Rates

Ship

Track

Manage

Print Invoice Manage Your Address Book Custom Data Download

Customer Service

FedEx SameDay Services at a Glance

When you need a shipment delivered today, count on FedEx SameDay services. There's a FedEx SameDay service for cross-country delivery, crosstown delivery and freight shipments.

FedEx SameDay[®] City

Crosstown delivery within several major U.S. metro areas, delivered in just hours, depending on availability, among select ZIP codes around the city's center.

FedEx SameDay

Cross-country delivery in just hours, depending on flight availability. For documents and packages up to 150 lbs.

FedEx SameDay® Freight

Delivery in just hours for shipments of 151 lbs. or more, composed of multiple packages or palletized freight.

Note: Because FedEx SameDay shipments require special attention, they cannot be dropped off at a FedEx location or be added to regularly scheduled pickups without notice. Note: Shipments weighing less than 151 lbs. that contain at least one palletized piece are priced at the 151-lb. FedEx SameDay Freight rate. **CREATE A USER ID**

FedEx SameDay Services

Create a user ID

Get Rates

Ship

Track

Manage

Print Invoice Manage Your Address Book Custom Data Download

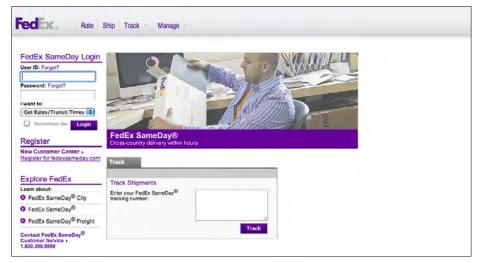
Customer Service

How to create your FedEx SameDay user ID

Before shipping with FedEx SameDay[®] services, you first need to create a user ID that's specific to FedEx SameDay. You may set up the same user ID and password that you use to log in to **fedex.com**. However, without registering for FedEx SameDay services, your current **fedex.com** ID will not automatically work.

Note: To get FedEx SameDay rates, as well as to access the FedEx SameDay ship, track, and manage functions, you'll be required to use your FedEx SameDay user ID, since these functions will not be visible under your **fedex.com** user ID.

1. Go to **fedex.com/sameday**.



2. Click "Register for fedexsameday.com."

Register
New Customer Center <u>Register for fedexsameday.com</u>

ant.

CREATE A USER ID

FedEx SameDay Services

Create a user ID	Register for fedexsameday.com	like to associate with your federsomeday com login
Get Rates	* Denotes required field Enter Your Registration Information	@
Ship	Contact Information	Login Information
Track Manage Print Invoice Manage Your Address Book Custom Data Download Customer Service	Enter the shipping address you want associated with your login. Account First name Last name Company Name Address 1 Address 2 City State AA Tip Code Country United States Phone no. Fax no. Email Re-enter email Default Time Zone Eastern Castern Cas	Create a user ID Use at least 6 characters. Create a password Use at least 6 characters and use at least one letter and one number Re-enter password Terms and Conditions I have read, understood and agree to be bound by the for the second terms of Use. I also understand how FedEx intends to use my information. Privacy Policy

the Terms and Conditions. Click Continue.

4. You will receive an email with a link to the confirmation page. The subject heading is "FedEx SameDay® Online - New User Registration".

Cancel Continue

@ Help

Be sure to log in with your FedEx SameDay user ID and password in order to get a rate, ship, track or manage your FedEx SameDay account.

1012103

GET RATES

FedEx SameDay Services

Create a user ID

Get Rates

Ship

Track

Manage

Print Invoice Manage Your Address Book Custom Data Download

Customer Service

Get Rates

You can receive rate estimates by simply entering the ZIP codes of origin and destination.

1. Click the *Rate* tab.



CONTENTS

2. Enter the required information. *Note: Remember to choose AM or PM.*

Get Rates & Transit Times

Use this simple tool to obtain a rate quote and determine the expected delivery date and time for your shipment.
Customer Account # DOE, JOHN - #123456789

1. Ship From	То		@ Help
From			
Country Pickup ZIP	United States		
То			
Additional In	1	Act Wt : Dim Wt :	
Dim Len :	Dim Wid : Dim Ht : Dim Ht :	Act Wt : Dim Wt : Total Act Weight: Ds. Ibs. Minute: 00 C AM C	
			Get Quick Quote

GET RATES

FedEx SameDay Services

Create a user ID

Get Rates

Ship

Track

Manage

Print Invoice Manage Your Address Book Custom Data Download

Customer Service

3. Click Get Quick Quote.



NAME

CONTENTS

4. Scroll to the bottom of the page for rates and transit times.

Service Type	Service and Transit Time	Your Rate
Fedex SameDay City Priority	Fedex SameDay City Priority 16 Sep 2011 17:00 PM	42.55
FedEx SameDay City Standard	FedEx SameDay City Standard 16 Sep 2011 17:00 PM	28.75

5. Place your cursor over the rate for more details. *Note: Any fuel surcharge will adjust monthly.*

Fedex SameDay			
Transportation charges			
25.00			
3.75			
28.75			

SHIP Contraction of the second second

FedEx SameDay Services

Create a user ID

Get Rates

Ship

Track

Manage

Print Invoice Manage Your Address Book Custom Data Download

Customer Service

Ship

Shipping with FedEx SameDay[®] services is simple. Complete your shipping form online and then print a label.

Create a Shipment

1. Click the Ship tab.



Enter required information in Sections 1 through 5.
 Section 3: Remember to choose AM or PM.
 Section 4: "Your Reference" will be merged with your shipment information; e.g., invoice details.

3. Package & Shipment Details	4. Billing Details
Shipment Ready 09/12/11 (m) Time Hour: 1 + Minute: 4 + A + Packaging Type Your Packaging • No. of Packagee 1 • All Dimensions and Actual Wt are required L: W: H: Act Wt: Rate Wt: Declared value 0.00 USD	Bill transportation to DOE, JOHN - #123456789



FedEx SameDay Services

Create a user ID

Get Rates

Ship

Track

Manage

Print Invoice Manage Your Address Book Custom Data Download

Customer Service

3. Choose optional email notifications.

Email Notification	ns (optio	onal)		
AUTO NOTIFY - SHIP	PER 🗇			
Enter multiple addresses s	eparated b	y a semi colon (;)		
Shipper Email				_
Order received		Pickup	₫	
A/L Drop	ō	QDT Change	₫	
Recover		Exceptions		
Delivered				
AUTO NOTIFY - RECI Enter multiple addresses s Recipient Email				
Order received	đ	Distant	đ	
A/L Drop		Pickup <u>QDT</u> Change	-	
Recover		Exception	-	
Delivered		Exception		
Dentered				

4. Click Ship.



FedEx SameDay Services

Create a user ID

Get Rates

Ship

Track

Manage

Print Invoice Manage Your Address Book Custom Data Download

Customer Service

Track

FedEx enables you to closely track the status of each of your FedEx SameDay[®] shipments. You also have the option to customize your tracking.

Track by Tracking Number

1. Log in with your FedEx SameDay user ID at **fedex.com/sameday** and click "Track by Tracking Number" in the drop-down menu under the *Track* tab.

fedEx.	Rate Ship	Track Manage	
		Track by Tracking Number	վիդ
		Active Shipment	\cup
		Recent Deliveries	-

2. Check the box next to "Save your tracking numbers" to automatically retain entered tracking numbers for the next 48 hours. Check the box again on the next visit to display tracking numbers again for another 48 hours.

Track by Tracking Number		
Enter your tracking number		
Save y	oui	r tracking numbers ⑦
	11	
Track		
Save your tracking numbers Clear your saved tracking numbers		

TRACK

FedEx SameDay Services

Create a user ID

Get Rates

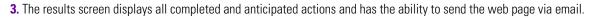
Ship

Track

Manage

Print Invoice Manage Your Address Book Custom Data Download

Customer Service



				(Logout	🕐 Help 🗸
FedEx Sar	neDay® Tra	ickina Res	sults			
STATUS: Order Rece		..				
Tracking #:	111111121711					
Ship Date: Est. Delivery Date	8/30/2011 9:25:00 AN 8/30/2011 12:25:00 P	· /				
Planned Itinerary Times	s displayed in Local 🛟	Time.				
Description	Completed					
Order Received	8/30/2011 9:25:00 AM	(PT)				
Picked up						
Shipment In Transit						
Delivered						
PICKUP AT: OUTBACK STEAKHO 9329 SHERIDAN BLV WESTMINSTER CO 8 Pieces: 1 Weight: 5	́D. 0031	DELIVER TO: RANGER MOTEL 11220 E. COLIFAX SUITE 24A AURORA CO 80010				
Pieces: 1 Weight: 5						
Package Tracking N 111111121711	No. L W H Act Wt 5 5 5 5					
Send a link to this page	e via email to	Send)			
(Note: Separate multip	le email addresses with	semicolons)				

FedEx SameDay Services

Create a user ID

Get Rates

Ship

Track

Manage

Print Invoice Manage Your Address Book Custom Data Download

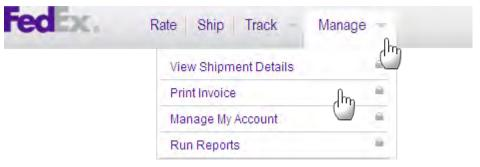
Customer Service

Manage

Manage your FedEx SameDay[®] shipments online with invoice, address book and custom data tools.

Print Your Invoice

1. Click "Print Invoice" in the drop-down menu under the *Manage* tab.



2. Enter your invoice number.

Invoice Reprint	
Invoice Number 123	
Enter your invoice number and email_address, then press the Send button.	
Invoice Number 123	
Email Address	
Reprint Desc REPRINT	
Will print the invoice on a FedEx invoice form. (logo will not be included)	

FedEx SameDay Services

Create a user ID

Get Rates

Ship

Track

Manage

Print Invoice Manage Your Address Book

Custom Data Download

Customer Service

3. Enter your email address and other selection criteria.

Invoice Reprint	
Email Address	
Enter your invoice number and email address, then press the Send button. Invoice Number 123 Email Address Reprint Desc REPRINT Will print the invoice form. (logo will not be included)	
Printlang version of invoice. Send	
4. Click Send.	

The invoice will be emailed as a PDF file attachment to the address you specified. You will need Adobe Acrobat installed on your computer in order to view/print the invoice.

Tip: Don't know the invoice number for reprint? Review the "Customize Data Download" section to determine the appropriate invoice number.

Note: You can reprint only FedEx SameDay invoices. To reprint an invoice from another FedEx® service, please contact FedEx Customer Service at 1.800.GoFedEx 1.800.463.3339.

Manage

Manage Your Address Book

FedEx SameDay Services

Create a user ID

Get Rates

Ship

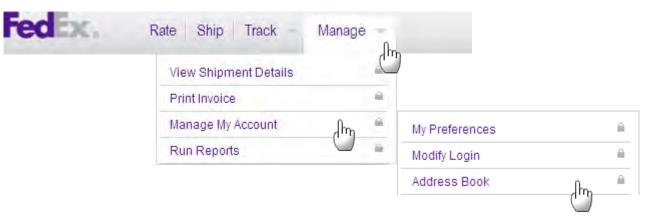
Track

Manage

Print Invoice Manage Your Address Book Custom Data Download

Customer Service

In the drop-down menu under the *Manage* tab, scroll over "Manage My Account" and then click "Address Book." You can choose to create an address on a one-at-a-time basis or import/export multiple addresses.



H

Single entries

FedEx SameDay Services

Create a user ID

Get Rates

Ship

Track

Manage Print Invoice Manage Your Address Book Custom Data Download

Customer Service

Addresses	Import / Export					
Welcome, Joh	in Doe		Search Print	Manage Address		
Sort Order:						
Company 💌	ALL A B C D E F G H I J K	L M N O P Q R S T U V W X Y Z				
Addresses						
Addresses	<u>:</u> ABC Co. 1: 40 Heights Rd	Attention: Bill Smith Instruction:		Create ad	Idress	
Edit Dolcto Address	2: Arlington, VA			Create ad	ldress	

FedEx SameDay Services

Create a user ID

Get Rates

Ship

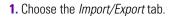
Track

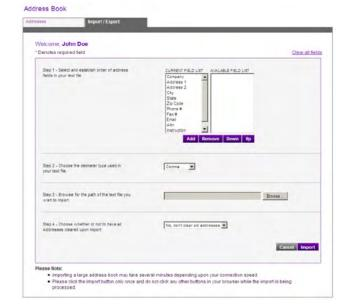
Manage

Print Invoice Manage Your Address Book Custom Data Download

Customer Service







- 2. Follow the on-screen instructions.
 - a. Select and establish the order of address fields in your text file.
 - b. Choose the delimiter type used in your text file.
 - c. Browse for the path of your text file.
 - d. Choose whether or not to have all old addresses cleared upon import.

3. Click Import.



FedEx SameDay Services

Create a user ID

Get Rates

Ship

Track

Manage

Print Invoice Manage Your Address Book **Custom Data Download**

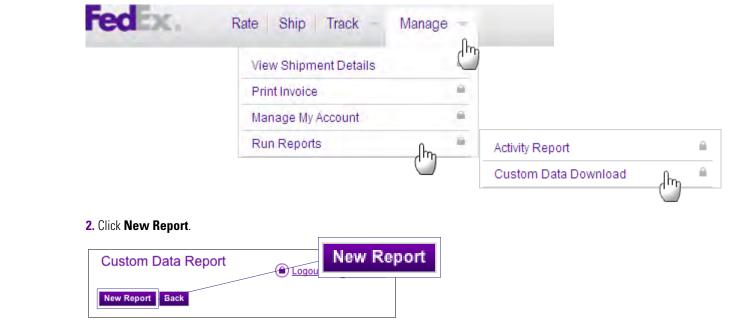
Customer Service

Manage

Custom Data Download

You can generate data reports of your FedEx SameDay® shipments.

1. In the drop-down menu under the *Manage* tab, scroll over "Run Reports" and then click "Custom Data Download."



FedEx SameDay Services

Create a user ID

Get Rates

Ship

Track

Manage

Print Invoice Manage Your Address Book Custom Data Download

Customer Service

3. Name the report.

Custom Data Download		
Generate Back	Report Name Example Report 123	Save as New
Report Name Example Report 123	Save as New	
Show Sum Calculations		
PU Date mm/dd/yyyy	to mm/dd/yyyy 🔟	

4. Select the date range.

Report Name	Example Report 123	Save as New			
	Show Sum Calculations				
PU Date	mm/dd/yyyy	to mm/dd/yyyy			
Account	(123456789) XYZ CO. A	CCOUNT//FEDEX			
	1	PU Date mm/dd/yyyy	🔳 to m	m/dd/yyyy	

FedEx SameDay Services

Create a user ID

Get Rates

Ship

Track

Manage

Print Invoice Manage Your Address Book **Custom Data Download**

Customer Service

Available Fields	Requested Fields	
Account # Caller Charged Weight Customer ID DEL Addr 1 DEL Addr 2 DEL Addr 2 DEL Airport DEL Attempt Count DEL City	Invoice Amount Invoice Date Invoice Number Consignee AWB	
DEL Company DEL Country		

6. Click Generate.



Note: FedEx SameDay data is available for download for 30 days from the invoice date.

5. Add/Remove your preferred fields for customization.

CUSTOMER SERVICE

FedEx SameDay Services

Create a user ID

Get Rates

Ship

Track

Manage

Print Invoice Manage Your Address Book Custom Data Download

Customer Service

Customer Service

You can ship with peace of mind, knowing that FedEx SameDay[®] services are covered by the same reliable customer service you've come to expect from FedEx.

FedEx Money-Back Guarantee*

If your shipment misses its final quoted delivery time by 60 seconds or more, you may request a refund or credit of your shipping charges.

Contact Us

For any questions about fedex.com/sameday, call 1.800.GoFedEx 1.800.463.3339 (say "SameDay").

*For details on the FedEx Money-Back Guarantee, see Our Services at **fedex.com**. For additional information, view **Terms and Conditions**.