



Speed Support Performance



LATITUDE™ **DEALER PRICE BOOK**

A U G U S T 2 0 0 8



902 East 4th Street Ludington, MI 49431 TELEPHONE 888-712-8582 FAX 231-843-6373 www.greatopenings.com

WHAT'S NEW AT GREAT OPENINGS



Great Openings' product line continues to expand and evolve in function and design. It's all about Speed, Support & Performance....



Modular Towers – These new 23 1/2" x 23 1/2" towers feature full-depth lateral file drawers and double door storage modules that can be rotated in the field to add versatility and function. Available in 3 heights, freestanding or mobile. (Page 53)



3/4 Pedestal Desk – This tough, new factory assembled workhorse is built to stand up to the daily classroom and custodial demands of the educational environment. Available with single or double pedestal options. Check out the optional Dry Erase Board, situated at just the right height for our smallest customers! (Page 18)



Full Depth Wardrobe Towers

Double door storage towers are now available with a roomy 23 1/2" depth and side-to-side coat rods that allow plenty of room for hangers and wardrobe storage. Available in three heights, freestanding or mobile. (Page 54)



Pedestal Tower Desks – Clean and modern functionality for your workspace, these desks are available with three different work surface shapes. A single part number makes ordering simple. (Pages 16-17)



Shortened Cupboard
Wardrobe Towers – Our very versatile
Cupboard Wardrobe Tower is now
available as a "3-high"! Perfect for
aligning with lower height panel systems.
Freestanding or mobile. (Page 55)



Bookcase Pedestal Desk – Designed for teachers, this stylish and functional desk allows for under-work surface textbook and file storage. Add a center drawer for even more storage. (Page 17)



Full-Depth Work Surface Supporting Lateral Files – Adding function and economy to our Freestanding Desks, these 23 1/2" deep lateral files are available in three widths. They feature an open top and attach directly under the work surface, eliminating the need for a panel leg. (Pages 36 and 41)



New Work Surfaces – We've added 42 new work surface shapes and sizes. (Pages 16 - 30)

Additional New Products:

- Optional BLACK version of our N: Satin Nickel Pull (page 3)
- Magnetic Tack Boards and Dry Erase Boards (Pages 18, 34, 47, and 56)
- Single Piece Modesty Panels (Pages 21, 22, 28-30)
- Economical Plastic Center Drawer (Page 33)
- Perforated Modesty Panel upgrade for DPD's (Page 22)
- Wall Mounted Brackets for Overheads and Shelves (Page 60)
- Overhead Storage Cabinets with Satin Nickel Pull (Page 61)
- Task Lights for Overhead Storage (PAGE 61)

Desk Components Sold Separately – Ready to design your own desk configuration? Here's everything you need, sold á la carte: Work Surface Supporting Desk Cabinets, Legs (including a new "H" leg), Gussets, Modesty Panels, Splice Plates, and Work Surfaces. Knock yourself out! (Pages 36 - 39)

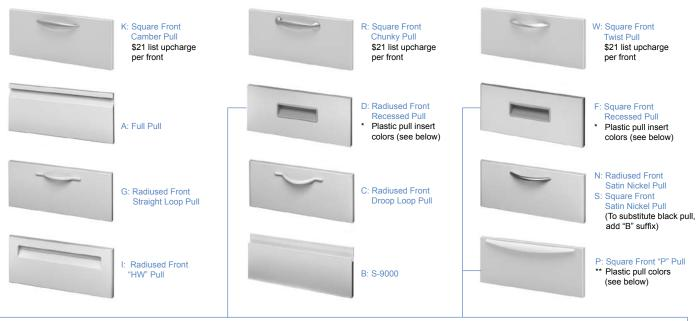
HOW TO SPECIFY CASEGOODS

For information on how to specify desk products, see individual desk product pages.

1 Product Code



All drawer fronts are not available on all products. For restrictions see page 3 and the individual product pages.



Indicates these 7 Herman Miller® colors feature color-coordinated recessed pulls on drawer fronts "D" and "F." Products ordered in any other color will include black recessed pulls, when fronts "D" and "F" are specified.

PAINT FINISHES

WORK SURFACES

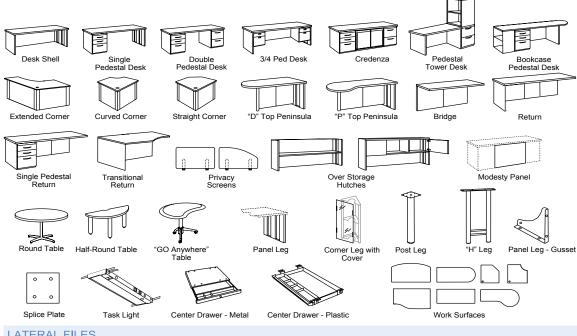
FABRICS

GREAT OPENINGS INDUSTRY	STANDARDS	#	Laminate	3mm PVC Trim	Screens & Tack Boards	Cushion #	Color Name
Herman Miller 256 Black Umber* 112 Putty** 113 Sand** 134 Stone** 131 St	Metallic Colors 829 KN Metallic Beige 828 KN Metallic Light Tan 717 KN Metallic Medium Gray 744 HM Metallic Champagne 705 HM Metallic Platinum 666 HM Metallic Silver Textured Colors 668 GO Black 722 GO Midnight 667 GO Starlight 719 GO Storm 678 GO Whetstone 951 GO Bright White	AW PD FG DG BK TTPT GN SNPD BN FM FMBL WC WCBL MA MABL	Antique White Pepperdust Fashion Gray Dove Gray Black Titanium Gray Nebula Silicon Beige Nebula Fusion Maple Fusion Maple Wild Cherry Wild Cherry Figured Mahogany Figured Mahogany	Antique White Pepperdust Fashion Gray Dove Gray Black Platinum Gray Nebula Pepperdust Beige Nebula Fusion Maple Black Wild Cherry Black Figured Mahogany Black	for complete sp	ecifying and or ce inquiries or 2-8582 373 ings.com greatopenings	to place an order:

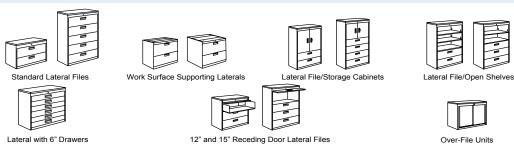
^{**} The plastic Haworth® Premise® like pulls for the "P" fronts will match these 8 Haworth Premise paint colors. If your product is ordered with the "P" front in any other paint color, the pull will be #06 Charcoal.

STATEMENT OF LINE

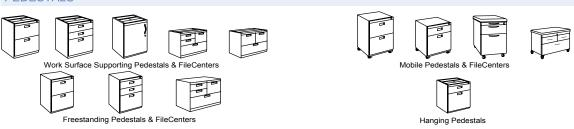
FREESTANDING DESKS



LATERAL FILES



PEDESTALS



TOWERS & STORAGE CABINETS







BOOKCASES AND DOUBLE DOOR STORAGE CABINETS



CASE GOODS - INSIDE DIMENSIONS

	Product Style	Inside Clear Height (in.)	Inside Clear Width (in.)	Inside Clea Depth (in.)
		- noight (iii.)	Tricai (iii.)	(III.)
31	Desk Hutch	14.125**	varies	13.625**
		14.125	varies	10.020
11	Standard Lateral Files			
	30" file drawer"	9.500	26.700	16.000
	36" file drawer"	9.500	32.700	16.000
	42" file drawer"	9.500	38.700	16.000
	12" flipper bin w/ roll-out shelf, 30" wide	9.500	26.700	16.000
	12" flipper bin w/ roll-out shelf, 36" wide	9.500	32.700	16.000
	12" flipper bin w/ roll-out shelf, 42" wide	9.500	38.700	16.000
42	Lateral File / Storage Cabinet or	Open Shelv	'es	
	38" cupboard or open shelf	36.375	26.700	16.000
	27" cupboard or open shelf	24.250	32.700	16.000
	Adjustable shelf thickness	0.750	-	-
40	Consists Lateral Files			
+3	Specialty Lateral Files 15" flipper bin w/ fixed shelf, 30" wide	12.875	26.700	16.000
	15" flipper bin w/ fixed shelf, 36" wide	12.875	32.700	16.000
	15" flipper bin w/ fixed shelf, 42" wide	12.875	38.700	16.000
43	Over-File Unit	.	0.5	
	30" width unit	21.125	26.700	16.000
	36" width unit	21.125	32.700	16.000
	42" width unit	21.125	38.700	16.000
44	Lateral File With 6" drawers			
	30" file bin - 6" drawer	5.500	26.700	16.000
	36" file bin - 6" drawer	5.500	32.700	16.000
	42" file bin - 6" drawer	5.500	38.700	16.000
49	FileCenters (36/36, 6/6/12/30, 12	/12/30. 6/6/	(30)	
	6" drawer bin	5.500	12.125	15.750
	12" drawer bin	9.500	12.125	15.250*
	30" drawer bin	9.500	27.625	16.000
	36" drawer bin	9.500	32.700	16.000
<u> </u>	Pedestal Drawer Bins			
49	17 7/8" deep ped, file drawer	9.500	12.125	15.205*
	21 7/8" deep ped, file drawer	9.500	12.125	18.250
	27 7/8" deep ped, file drawer	9.500	12.125	24.250*
	17 7/8" deep ped, box drawer	4.500	12.125	15.750
	21 7/8" deep ped, box drawer	4.500	12.125	18.810
	27 7/8" deep ped, box drawer	4.500	12.125	24.250*
	21 7/8" deep ped, pencil drawer	1.750	12.125	18.810
	21 770 deep ped, perior drawer			
10				
49	Pedestal Locker	23.000	13.750	17.000
49		23.000 23.000	13.750 13.750	17.000 21.000
	Pedestal Locker 17 7/8" deep ped locker 21 7/8" deep ped locker			
	Pedestal Locker 17 7/8" deep ped locker 21 7/8" deep ped locker Wardrobe Tower w/ Cupboard	23.000	13.750	21.000
	Pedestal Locker 17 7/8" deep ped locker 21 7/8" deep ped locker Wardrobe Tower w/ Cupboard 64" coat closet	23.000	7.250	21.000
	Pedestal Locker 17 7/8" deep ped locker 21 7/8" deep ped locker Wardrobe Tower w/ Cupboard 64" coat closet 52" coat closet	23.000 62.250 50.125	7.250 7.250	21.000 22.750 22.750
	Pedestal Locker 17 7/8" deep ped locker 21 7/8" deep ped locker Wardrobe Tower w/ Cupboard 64" coat closet 52" coat closet 37" cupboard	23.000 62.250 50.125 35.750	7.250 7.250 13.938	21.000 22.750 22.750 22.750
	Pedestal Locker 17 7/8" deep ped locker 21 7/8" deep ped locker Wardrobe Tower w/ Cupboard 64" coat closet 52" coat closet 37" cupboard 25" cupboard	23.000 62.250 50.125 35.750 24.250	7.250 7.250 13.938 13.938	21.000 22.750 22.750 22.750 22.750
	Pedestal Locker 17 7/8" deep ped locker 21 7/8" deep ped locker Wardrobe Tower w/ Cupboard 64" coat closet 52" coat closet 37" cupboard 25" cupboard Box drawer	23.000 62.250 50.125 35.750 24.250 4.500	7.250 7.250 7.250 13.938 13.938 12.125	21.000 22.750 22.750 22.750 22.750 18.810
	Pedestal Locker 17 7/8" deep ped locker 21 7/8" deep ped locker Wardrobe Tower w/ Cupboard 64" coat closet 52" coat closet 37" cupboard 25" cupboard	23.000 62.250 50.125 35.750 24.250	7.250 7.250 13.938 13.938	21.000 22.750 22.750 22.750 22.750
55	Pedestal Locker 17 7/8" deep ped locker 21 7/8" deep ped locker Wardrobe Tower w/ Cupboard 64" coat closet 52" coat closet 37" cupboard 25" cupboard Box drawer File drawer Adjustable shelf thickness	62.250 50.125 35.750 24.250 4.500 9.500 1.000	7.250 7.250 13.938 13.938 12.125 12.125	21.000 22.750 22.750 22.750 22.750 18.810
55	Pedestal Locker 17 7/8" deep ped locker 21 7/8" deep ped locker Wardrobe Tower w/ Cupboard 64" coat closet 52" coat closet 37" cupboard 25" cupboard Box drawer File drawer Adjustable shelf thickness Mobile Wardrobe Tower w/ Cupbo	62.250 50.125 35.750 24.250 4.500 9.500 1.000	7.250 7.250 7.250 13.938 13.938 12.125 12.125	22.750 22.750 22.750 22.750 22.750 18.810 18.250*
55	Pedestal Locker 17 7/8" deep ped locker 21 7/8" deep ped locker Wardrobe Tower w/ Cupboard 64" coat closet 52" coat closet 37" cupboard 25" cupboard Box drawer File drawer Adjustable shelf thickness Mobile Wardrobe Tower w/ Cupbo	62.250 50.125 35.750 24.250 4.500 9.500 1.000	7.250 7.250 7.250 13.938 13.938 12.125 12.125	21.000 22.750 22.750 22.750 22.750 18.810 18.250*
	Pedestal Locker 17 7/8" deep ped locker 21 7/8" deep ped locker Wardrobe Tower w/ Cupboard 64" coat closet 52" coat closet 37" cupboard 25" cupboard Box drawer File drawer Adjustable shelf thickness Mobile Wardrobe Tower w/ Cupbo	62.250 50.125 35.750 24.250 4.500 9.500 1.000	7.250 7.250 7.250 13.938 13.938 12.125 12.125	22.750 22.750 22.750 22.750 22.750 18.810 18.250*

Pg.	Product Style	Inside Clear Height (in.)	Inside Clear Width (in.)	Inside Clear Depth (in.)
56	Wardrobe Tower w/ Side Bookca	ase		
	64" coat closet	62.250	7.250	22.750
	52" coat closet	50.125	7.250	22.750
	37" bookcase	34.375	7.250	22.750
	Box drawer	4.500	12.125	18.810
	File drawer	9.500	12.125	18.250*
	Adjustable shelf thickness	1.000	-	-
57	Pedestal Tower w/ Side Bookcas		04 500	45.000
	37" bookcase	34.325	21.500	15.000
	25" bookcase	22.125	21.500	15.000
	Box drawer	4.500	12.130	18.810
	File drawer	9.500	12.130	18.250*
	Adjustable shelf thickness	1.000	-	
57	Pedestal Tower w/ Slide-By Doo		04.075	44.000
	Cupboard in 64" Tower	25.000	21.375	14.000
	Open shelf Box drawer	7.750	21.375	15.000
	File drawer	4.500	12.125	18.813
	File drawer	9.500	12.125	18.250*
58	Bookcase		07.005	40.000
	2 high x 30" wide	25.500	27.625	13.000
	x 36" wide	25.500	33.625	13.000
	x 42" wide	25.500	39.625	13.000
	3 high x 30" wide	38.500	27.625	13.000
	x 36" wide	38.500	33.625	13.000
	x 42" wide	38.500	39.625	13.000
	4 high x 30" wide	50.875	27.625	13.000
	x 36" wide	50.875	33.625	13.000
	x 42" wide 5 high x 30" wide	50.875 63.875	39.625 27.625	13.000 13.000
	x 36" wide	63.875	33.625	13.000
	x 42" wide	63.875	39.625	13.000
	6 high x 30" wide	76.875	27.625	13.000
	x 36" wide	76.875	33.625	13.000
	x 42" wide	76.875	39.625	13.000
	Adjustable shelf thickness	1.000	-	-
 59	Mobile Bookcase			
	2 high x 32" wide	24.000	27.875	15.000
	Adjustable shelf thickness	0.500	-	-
 59	Double Door Storage Cabinets			
	2 high x 30" wide	24.500	28.500	17.313
	x 36" wide	24.500	34.500	17.313
	x 42" wide	24.500	40.500	17.313
	3 high x 30" wide	36.625	28.500	17.313
	x 36" wide	36.625	34.500	17.313
	x 42" wide	36.625	40.500	17.313
	4 high x 30" wide	48.750	28.500	17.313
	x 36" wide	48.750	34.500	17.313
	x 42" wide	48.750	40.500	17.313
	5 high x 30" wide	60.875	28.500	17.313
	x 36" wide	60.875	34.500	17.313
	x 42" wide	60.875	40.500	17.313
	Adjustable shelf thickness	0.750	-	-
61	Overhead Storage: Inside - Stow	ving Door		
		14.250	varies	14.125
61	Overhead Storage: Over-The-To	p Stowing I	Door	
		12.750	varies	13.250

NOTES

a)**Desk hutch height and depth is for individual LH or RH hinged door compartments.

b)*12" drawer bin depth from back panel to front file bar.

c) When considering compartment clear heights, be sure to deduct the adjustable shelf thickness (height) from the overall compartment height, whether you have one shelf or multiple shelves.



CONTENTS

Specification Guide Drawer and Door Front Matrix Lock Program Paint Finishes Work Surfaces Fabrics	Page 3 4 5 7 9
Freestanding Desk Introduction Statement of Line Typical Workstations Desks Complete Desks Elements Desks Accessories Desks Components Sold Separately	10 11 12 16 19 32 36
Lateral Files Construction Features Standard Lateral Files Work Surface Supporting Lateral Files Specialty Lateral Files Lateral File Accessories	40 41 41 42 45
Pedestals Construction Features Pedestals FileCenters Pedestal Accessories	48 49 49 52
Towers Modular Towers Full Depth Wardrobe Towers Cupboard Wardrobe Towers Bookcase Wardrobe Towers Pedestal Towers	53 54 55 56 57
Storage Cabinets Bookcases Double Door Storage Cabinets	58 59
Overhead Storage Cabinets Wall-Mounted Storage Over-the-Top Stowing Door Inside-Stowing Door Shelves	60 61 61 62



Dealer Price Book April, 2007

Great Openings 902 E. 4th Street Ludington, MI 49431

Customer Service: Phone: 888-712-8582 Fax: 231-843-6373

E-mail: talktous@greatopenings.com

www.greatopenings.com www.goliterature.com

Inside Case Good Dimensions

Inside Back Cover

Warranty:

All Great Openings products are tested to meet ANSI/BIFMA standards for quality and performance, and include a LIFETIME WARRANTY. Great Openings is an ISO-9001 certified manufacturer.

Lead-Time (in working days, after receipt of purchase order):

5 Day All products except...

10-Day Products containing laminate or fabric which includes the entire freestanding desk category, cushion mobile pedestals, cushion mobile FileCenters and tack boards, (standard fabric and/or after receipt of COM fabric).

Color Classification Lead-Times (see specification guide for more details):

Standard Colors See standard lead-times listed above.

Minimum of 10 working days. Select Colors

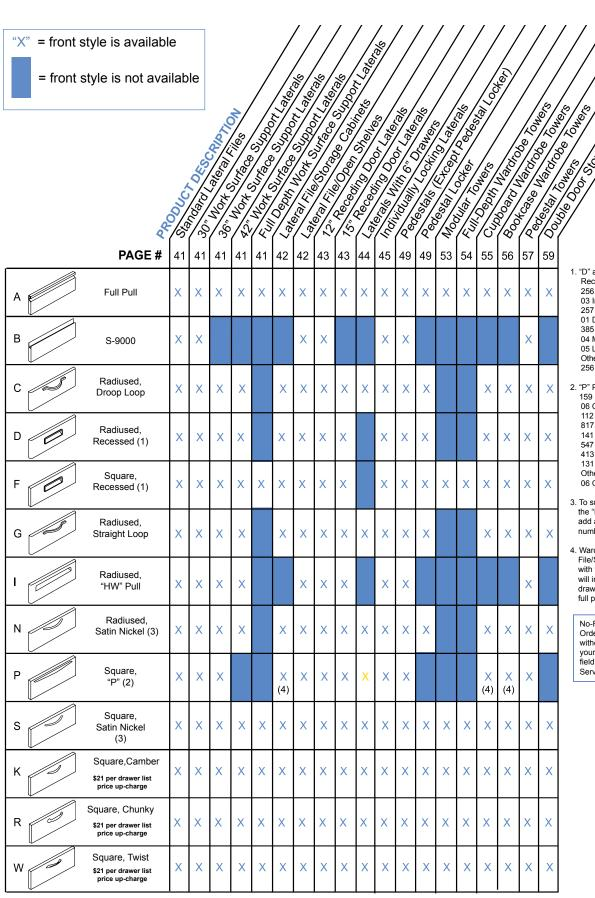
<u>Custom Colors</u> Minimum of 15 working days (all products).

Freight Policy

- All prices are freight-included
- All prices are based on a single shipment to a single location

Specification Software Programs:

For your project design and specification convenience, CAP, GIZA, PROJECT MATRIX, and DESIGN EXPRESS/DATA ONE specification software products support Great Openings product offering.



- "D" and "F" fronts Plastic Recessed Pull colors: 256 Black Umber 03 Innertone 257 Light Gray 01 Dark Tone 385 Just Tan 04 Medium Tone 05 Light Tone Other paint colors will include 256 Black Umber pulls.
- 159 Beige 06 Charcoal 112 Putty 817 Stone 141 Chalk 547 Graphite 413 Sand 131 Smoke Other paint colors will include 06 Charcoal pulls.

2. "P" Pull colors:

- To substitute a black pull for the "N" or "S", satin nickel pull, add a "B" suffix to the part number. No extra charge.
- 4. Wardrobe Towers and Lateral File/Storage Cabinets ordered with the "P" front front style will include "P" pulls on the drawers and a full width full pull on the doors.

No-Front Option: Order our cabinets without fronts and apply your own fronts in the field. Please call Customer Service for details.

UM Series Locks (Our standard series):

All Great Openings filing and storage products are equipped with UM Series master-keyed, core-removable locking systems. We support a key/core range of 226 to 425. UM Series locks are flat faced and matte black in color. All standard Great Openings products are shipped with randomly assigned cores/keys. UM Series cores and keys are interchangeable with **Herman Miller** products using the same lock series and range.

Product Restrictions: Available on all products. Ordering Instructions: No special instructions needed.

SL Series Locks:

Our SL lock cores and keys are interchangeable with the **Haworth** SL lock series. We support the same key/core range as Haworth: SL-001 through SL-300. Great Openings' SL series locks are scalloped faced and matte black in color. When SL series locks are specified, Great Openings products will be shipped with randomly assigned SL cores/keys. Haworth ML Series lock cores will also operate with our SL Lock mechanism. However, Great Openings does not offer ML cores and keys. It is the dealer's responsibility to source and provide the ML cores/keys. When using SL Locks with ML cores, Great Openings' products will be shipped with no core.

Product Restrictions: Not available on the Freestanding Desk Over Storage Hutch.

SL Ordering Instructions: You must clearly specify "Haworth SL Series Locks" on your purchase order.

ML Ordering Instructions: You must clearly specify "Haworth SL Series Locks-No Core"

on your purchase order.

K Series Locks:

Our K Series key will operate the Knoll K Series locks. You cannot interchange K Series cores between Great Openings and Knoll products. We support a key range of K-001 through K-100. Should you require numbers K-101 through K-250, please contact Customer Service. K Series locks are flat faced and matte black in color. When K Series locks are specified, Great Openings products will be shipped with no core. Specified key and core numbers will be shipped separately to be installed in the field, so as to correspond with the appropriate Knoll workstation key plan.

Product Restrictions: Not available on Freestanding Desk Over Storage Hutch.

Ordering Instructions: You must clearly specify "Knoll K Series Locks with key numbers & quantities required"

on your purchase order. (Example: "Knoll K Series qty = 11 key #K019")

Lock Series	MFG Compatibility	Interchangeable With:	Key # Range	Aesthetic	Standard Shipment	Key Alike Service	Special Order Instructions
UM	Herman Miller/ Great Openings	Key & core	226 to 425	Black/flat	Random key & core	Yes	None
SL	Haworth SL & ML	Key & core	1 to 300	Black scalloped	SL - Random key & core ML - No Core	SL - Yes ML - No	Yes, see above
K	Knoll	Key only	1 to 250	Black/flat	No Core only	Yes	Yes, see above

Key-Alike Process and Charges:

- Your key-alike request can be ordered on the original purchase order or under separate cover.
- Key-alike requests for the UM, SL, and K Series locks are processed at no charge as long as the quantity of key/core sets match the quantity of cabinets. Additional sets can be ordered for \$10 net price per set.
- When including the UM and SL Series locks, products will be shipped with randomly assigned cores/keys. Your key-alike requests for all lock series will be shipped separately and labeled to allow for easy change-out in the field, after the product is installed.
- A core-removal key is provided at no charge with each key—alike request. Master Keys and additional core keys can be ordered at \$10 net price per key.

Standard Paint Finishes:

Great Openings is pleased to offer you 55 standard colors, all at standard lead times and price. These colors apply to all products that we manufacture with no minimum order quantity. All standard colors are smooth, with the exception of the "textured colors". Finishes are either an epoxy-polyester, electrostatically applied, or a high-solids baked enamel, both of which provide for excellent consistency and superior chip and fade resistance.

Hern	nan Miller	Steelcase	Haw	orth Kr	oll	Hon/Allsteel
256	Black Umber	44 Black	159	Beige 57	Dark Gray	148 Cloud
01	Dark Tone	459 Cream	141	Chalk 66	1 Light Gray	232 Driftwood
03	Innertone	73 Gray Valu	ue 1 06	Charcoal 4	3 Matte Black	231 Flint
348	Innertone Light	270 Midnight	547	Graphite 18	8 Medium Gray	152 Tan
385	Just Tan	282 Mist	112	Putty 9	8 Pewter	
257	Light Gray	416 Smoke	413	Sand 24	4 Pumice	Great Openings
05	Light Tone	95 Tan Value	e 1 131	Smoke 3	Soft Gray	228 GO Indigo
04	Medium Tone	571 Vanadiun	n 817	Stone 3	4 Taupe	
02	Neutral Light	202 Warm Bro	own 1 306	Taupe		
509	Slate Gray	304 Warm Bro	own 2			
		280 Warm Wi	hite			

Textured Colors

B R - 4 - 1	11.5	O - I	
Metal			Inre
IVICIA		\mathbf{v}	1013

829	KN Metallic Beige	668	GO Black
828	KN Metallic Light Tan	722	GO Midnight
717	KN Metallic Medium Gray	667	GO Starlight
744	HM Metallic Champagne	719	GO Storm
705	HM Metallic Platinum	678	GO Whetstone
666	HM Metallic Silver	951	GO Bright White

Non-Standard Paint Finishes:

Great Openings can match almost any color that you need using our color approval process. We have two classifications for non-standard colors: **SELECT** and **CUSTOM**. If you require a non-standard color, please send us a metal paint sample and we will determine its classification and treatment. We will then inform you of the color classification and send you a metal sample for your written approval.

1. Select Colors:

Definition: Any non-standard color that is currently in our tinting system at the time of order that will allow us to formulate and produce this color in-house. Color classification will be determined individually for each and every non-standard color order.

Select Color Parameters:

- Non-standard color classification and the following parameters will apply each time the color is ordered.
- Minimum order size (of Select product color) is \$2,500 dealer list, or a \$75 net lab fee will apply.
- Minimum lead-time is 10 working days after we receive your written approval.

2. Custom Colors:

Definition: Any non-standard color that is NOT currently in our tinting system at the time of order that will require us to out-source color formulation and production. Color classification will be determined individually for each and every non-standard color order. The possibility exists that the classification could change from order to order.

Custom Color Parameters:

- Non-standard color classification and the following parameters will apply each time the color is ordered.
- Minimum order size is \$30,000 dealer list per color or a \$700 net lab fee will be applied.
- Minimum lead-time is 15 working days after we receive your written color approval.
- Newly sourced paint will require testing to ensure compatibility with Great Opening's paint systems before order approval is given.

Safeguarding Quality Standards, Controlling Costs:

Certain colors fall outside the scope of this program due to production, quality or cost issues.

We reserve the right to apply additional charges for certain colors that are difficult to apply, or to refuse orders for certain colors that will not meet our stringent quality standards. This determination will be made during the color classification stage of the process.

Standard Work Surfaces:

In support of our Freestanding Desk, Lateral File, and FileCenter products, Great Openings offers 15 high-pressure laminate work surfaces with coordinated 3 mm PVC edge trim.

GO Part # Desk Top	GO Part # FileCenter & Laterals	Laminate Name	Cross Reference Wilsonart®	Edge Type
AW	AW	Antique White	1572-60	PVC - Antique White
PD	PD	Pepperdust	327-60	PVC - Pepperdust
FG	FG	Fashion Gray	381-60	PVC - Fashion Gray
DG	DG	Dove Gray	D92-60	PVC - Dove Gray
BK	BK	Black	1595-60	PVC - Black
TTPT	TP	Titanium	4810-60	PVC - Platinum
GN	GN	Gray Nebula	4622-60	PVC - Gray Nebula
SNPD	SP	Silicon	4811-60	PVC - Pepperdust
BN	BN	Beige Nebula	4624-60	PVC - Beige Nebula
FM	FM	Fusion Maple	7909-60	PVC - Fusion Maple
FMBL	FB	Fusion Maple	7909-60	PVC - Black
WC	WC	Wild Cherry	7054-60	PVC - Wild Cherry
WCBL	WB	Wild Cherry	7054-60	PVC - Black
MA	MA	Figured Mahogany	7040A-60	PVC - Figured Mahogany
MABL	MB	Figured Mahogany	7040A-60	PVC - Black

For laminate samples please contact Wilsonart® at 800-433-3222, or see www.wilsonart.com

No-Top Option:

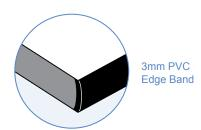
Great Openings welcomes you to source your own work surfaces. We make this easy with our No-Top pricing option, which allows you to combine that special curvilinear shape and/or special edge trim with our quality metal case goods to create the ultimate desking solution for your customer.

Note: Great Openings' standard laminate work surfaces have been specifically designed and tested to meet or exceed ANSI-BIFMA standards for safety and stability. When installing a non-standard work surface (i.e., a Great Openings' "No-Top option"), it is the customer's responsibility to ensure the safety and stability of the freestanding desk.

Construction:	Balanced
Core Material:	1 1/8" thick 45 lb. density particle board
Backer Material:	.038" phenolic
Finished Thickness:	1 1/4"
Drill Locator Holes:	Locator holes strategically placed to align support elements
Laminate Specifications:	
Manufacturer:	Wilsonart
Laminate Material:	High Pressure
Laminate Grade:	.040 Horizontal
Laminate Finish:	#60 Matte

Edge Trim Specifications:

3mm PVC, vinyl square



Grommet Specifications:	
Corner Desk	Standard (one 3" diameter/black grommet placed in back corner)
All Other Components	Field installed option only (see desk assembly instruction for placement details)
Grommet Accessory	2 1/2" diameter round, black color (available in package of ten)

Non-Standard Laminate / Edge Treatment (COM):

- 1. Special laminate orders require a minimum of a 3 week lead-time.
- 2. You must submit laminate and/or edge sample chips, manufacturer names, pattern names, and identification numbers at least two weeks in advance of your purchase order.
- 3. Non-standard laminate/edge orders cannot be changed or cancelled after the order has been confirmed by our Customer Service Department.

Please note that non-standard laminates or edges may require additional charges, lead-time, or minimum order quantities.

Standard Fabric Program:

This fabric offering may be applied to our Cushion Mobile Pedestals, Cushion Mobile FileCenters, Desk Over Storage Hutch Tack Boards, Wall-Mounted Overhead Storage Tack Boards and Privacy Screens. We have selected a pallet of twelve accent colors from the C.F. Stinson - New Hempstead Collection. This fabric is a low texture, solid-color (non-patterned), 100% polyester that will work very well as seating upholstery or for a vertical tack board application. The following is a cross reference list for these fabrics:

Privacy Screens & Tack Boards	Pedestal & FileCenter Cushions	Color Name	C. F. Stinson
BL	7A	Black	NH333
GY	7B	Gray	NH395
NK	7C	Nickel	NH361
JP	7D	Jodhpurs	NH420
GL	7E	Golden	NH415
EG	7F	Ember Glow	NH416
FR	7G	Fire	NH406
NP	7H	Napa	NH422
AB	D1	Aubergine	NH419
ST	7J	Steel	NH366
NV	7K	Navy	NH369
LK	D2	Lake	NH423

For memo samples, please contact C.F. Stinson at 800-841-6279 or see www.cfstinson.com.

Fabric Specifications:

COM (Customer's Own Material) Fabric Program:

Great Openings welcomes COM fabric orders to allow our customers to coordinate the decor of any office environment. The ordering instructions are as follows:

- Order the appropriate product number.
- Ship the required yardage (see product pages) of the desired fabric to Great Openings, 3390 Broadmoor SE, Suite A, Grand Rapids, MI 49512, 888-429-5511. Please be sure to clearly label your fabric package with your Great Openings purchase order number, dealer name, fabric description and yardage quantity.
- Lead-time for COM fabric orders is 10 working days after receipt of fabric.
- Great Openings reserves the right to refuse to apply any COM fabric that we deem insufficient quality for production or user application.
- Our standard warranty does not apply to COM fabric-covered items: cushions, tack boards and privacy screens.

The GO Freestanding Desk consists of multiple workstation elements including desks, credenzas, returns, peninsulas, over storage hutches, corners, bridges, privacy screens, tables, individual components and accessories. The modularity of the elements and work surface shapes allow you to configure an endless array of workstation designs for both the private office and open plan applications.

No-Top Option

All of our desking elements and typical workstations are available with a No-Top pricing option. We welcome you to source your own work surfaces in order to lower your workstation cost or to satisfy special design requirements (custom laminate patterns, edge trims, and shapes). Please contact Customer Service for more information.

General Specifications

- All desk elements attach to each other with simple hardware included with each item.
- Modesty panels (both full-height and half-height) specified with returns, bridges and peninsulas feature a two-piece, telescoping design which will expand and contract to ease the assembly process.
- Single and Double Pedestal Desks, Corner Desks and Extended Corner Desks will include single piece (not two-piece telescoping) full height or half height modesty panels.
- · All modesty panels consist of 22-gauge steel.
- End panel legs are double-walled 20-gauge steel, floor height support, and match pedestal depths (21 7/8" and 27 7/8").
- Leveling glides are a stylized design with 1 5/8" adjustment.
- Desk finished height is 29" nominal and under work surface clearance is 27 3/4" plus leveling glide adjustment.
- Over Storage Hutch ships fully assembled with a removable back panel and tack board as standard.
- Over Storage Hutch includes full width back panel pass through rubber strip, shelf grommet and vertical covered channels for wire management.
- · Corner Desk Leg Covers for wire management are available as an accessory.
- 12" Panel Legs and "H" Legs are sold separately for special workstation configurations.

Application Notes (Do's and Don'ts)

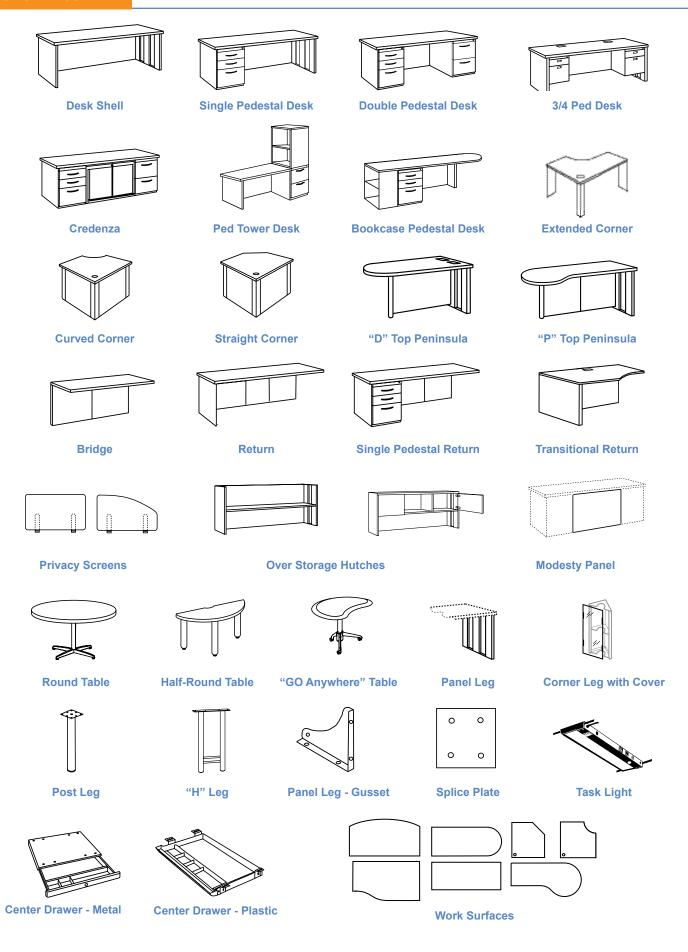
- Corner Desks are standard with clear access legs for knee space and cannot be specified in a freestanding or end-of-worksurface-run application.
- Peninsula Desks cannot be specified in a freestanding application.
- Over Storage Hutch uprights must be placed within 2" of a pedestal, clear access leg or end panel support.
- Remember to verify that Over Storage Hutch width matches desk or required span dimension.
- · Bridges cannot be attached to any Return or Single Pedestal Return components.
- A Single Pedestal Desk should be a minimum of 66" wide when specifying with a Return, or Peninsula (L-Station application) to leave adequate chair, keyboard and knee space.

Desk Elements Shipped Knocked-Down or Assembled

- Over Storage Hutches always ship assembled, for immediate placement on top of work surfaces.
- All other desk elements ship knocked-down. Single Pedestal Desks and Double Pedestal Desks may be assembled prior to shipment. Please contact Customer Service for pricing and lead-time information.

Assembly Notes

- Detailed assembly instructions are included with every order.
- · Desk elements without modesty panels require end panel support gussets. (2 gussets included).
- Modesty panels mount flush to the work surface and floor supports. Full-height modesty panels extend to approximately two inches from floor to accommodate cable management.
- Work surfaces are pre-drilled to align support components and center drawers. Work surfaces overhang 1/2" on the user edge and sides, and 1 1/2" on the back side.
- Please see assembly instructions for field installed grommet placement guidelines.



Price No-Top Price

No-Top Price

Price

These illustrated workstations are functional examples of the potential configurations that may be assembled from Great Openings Freestanding Desk elements. The following is a list of options that must be specified on most desk orders:

1. Pedestal drawer front style - replace the "?" in the product number with the appropriate letter designator.

Included Elements

Included Elements

- 2. Color of metal components.
- 3. Laminate and PVC edge (if ordering without top, add "NT" as a suffix to the product number).
- 4. Fabric for tack board or privacy screen.
- 5. Drawer configuration for pedestals (box/box/file or file/file).
- 6. Inclusion of optional modesty panel, either half-height or full-height.

Typical 1



Single pedestal desk, 27 7/8" deep ped, b/b/f, full modesty	30	66	SPDU ? 33066 F	\$1,579	\$1,170
Over storage hutch – hinged doors, tack board	14 3/4	66	OS2 66	\$1,656	\$1,656
tadk board			Total List Price:	\$3,237	\$2,826

Product #

Product #

Typical 2

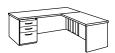


Overall Footprint: 72" x 30"

Double pedestal desk, 27 7/8" deep peds b/b/f, full modesty	, 30	72	DPDU ? 53072 F	\$2,025	\$1,582
Over storage hutch – hinged doors, tack board	14 3/4	72	OS2 72	\$1,705	\$1,705
tack board			Total List Price:	\$3,730	\$3,287

D

Typical 3



Overall Footprint: 66" x 66"

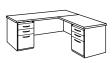
Included Elements	D	W	Product #	Price	No-Top Price
Single pedestal desk, 27 7/8" deep ped, b/b/f, full modesty	30	66	SPDU ? 33066 F	\$1,579	\$1,170
Return, full modesty	24	36	R 2436 F	\$725	\$472
			Total List Price:	\$2 305	\$1 642

Typical 4



Overall Footprint: 66" x 66"

Included Elements	D	W	Product #	Price	No-Top Price
Single pedestal desk, 27 7/8" deep ped, b/b/f, full modesty	30	66	SPDU ? 33066 F	\$1,579	\$1,170
Return full modesty	24	36	R 2436 F	\$725	\$472
Over storage hutch – hinged doors,	14 3/4	66	OS2 66	\$1,656	\$1,656
tack board			Total List Price:	\$3,961	\$3,298



Overall Footprint: 72" x 72"

Included Elements	D	W	Product #	Price	No-Top Price
Single pedestal desk, 27 7/8" deep ped, b/b/f, full modesty	30	72	SPDU ? 33072 F	\$1,632	\$1,170
Single pedestal return, 21 7/8" deep ped, b/b/f, full modesty	24	42	SPRU ? 32442F	\$1,108	\$840
ped, b/b/1, full fillodesty			Total List Price:	\$2,742	\$2,009

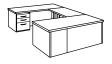
Typical 6



Overall Footprint: 72" x 84"

Included Elements	D	W	Product #	Price	No-Top Price
Extended corner left, full modesty	48	72	ECL 307224 F	\$1,946	\$992
Single pedestal return, full modesty	24	36	SPRU ? 32436 F	\$1,056	\$804
Over storage hutch – hinged doors, tack board	14 3/4	72	OS2 72	\$1,705	\$1,705
			Total List Price:	\$4,707	\$3,501

Typical 7



Overall Footprint: 72" x 96"

Included Elements	D	W	Product #	Price	No-Top Price
Single pedestal desk, 27 7/8" deep ped, b/b/f, full modesty	30	72	SPDU ? 33072 F	\$1,632	\$1,170
Bridge desk, full modesty	24	42	BD 2442 F	\$567	\$265
Single pedestal desk, 21 7/8" deep ped, b/b/f, full modesty	24	72	SPDU ? 32472 F	\$1,448	\$1,051
			Total List Price:	\$3,647	\$2,486

Typical 8



Overall Footprint: 72" x 96"

Included Elements	D	W	Product #	Price	No-Top Price
Single pedestal desk, 27 7/8" deep ped, b/b/f, full modesty	30	72	SPDU ? 33072 F	\$1,632	\$1,170
Bridge desk, full modesty	24	42	BD 2442 F	\$567	\$265
Single pedestal desk, 21 7/8" deep ped, b/b/f, full modesty	24	72	SPDU ? 32472 F	\$1,448	\$1,051
Over storage hutch – hinged doors,	14 3/4	72	OS2 72	\$1,705	\$1,705
tack board			Total List Price:	\$5,352	\$4,191

Typical 9



Overall Footprint: 72" x 72"

Included Elements	D	W	Product #	Price	No-Top Price
"D" Peninsula, full modesty	30	72	P 3072 F	\$1,315	\$848
Single pedestal return, 21 7/8" deep ped, b/b/f, full modesty	24	42	SPRU ? 32442 F	\$1,108	\$840
			Total List Price:	\$2,423	\$1,687



Overall Footprint: 72" x 72"

Included Elements	D	W	Product #	Price	No-Top Price
"D" Peninsula, full modesty	30	72	P 3072 F	\$1,315	\$848
Single pedestal return, 21 7/8" deep ped, b/b/f, full modesty	24	42	SPRU ? 32442 F	\$1,108	\$840
Over storage hutch – hinged doors, tack board	14 3/4	72	OS2 72	\$1,705	\$1,705
taon board			Total List Price:	\$4.128	\$3.392

Typical 11



Overall Footprint: 96" x 72"

Included Elements	D	W	Product #	Price	No-Top Price
"D" Peninsula, full modesty	30	72	P 3072 F	\$1,315	\$848
Single pedestal desk, 21 7/8" deep ped,b/b/f, full modesty	24	72	SPDU ? 32472 F	\$1,448	\$1,051
Bridge desk, full modesty	24	42	BD 2442 F	\$567	\$265
			Total List Price:	\$3,329	\$2,165

Typical 12



Overall Footprint: 96" x 72"

Included Elements	D	W	Product #	Price	No-Top Price
"D" Peninsula, full modesty	30	72	P 3072 F	\$1,315	\$848
Single pedestal desk, 21 7/8" deep ped, b/b/f, full modesty	24	72	SPDU ? 32472 F	\$1,448	\$1,051
Bridge desk, full modesty	24	42	BD 2442 F	\$567	\$265
Over storage hutch – hinged doors, tack board	14 3/4	72	OS2 72	\$1,705	\$1,705
			Total List Price:	\$5,034	\$3,870

Typical 13



Overall Footprint: 72" x 72"

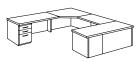
Included Elements	D	w	Product #	Price	No-Top Price
included Elements		**	1 Toduct #	1 1100	NO-TOP TITLE
Corner desk, straight user edge, full modesty	24	36	DC 2436 F	\$1,203	\$835
Single pedestal return, 21 7/8" deep ped, b/b/f, full modesty	24	36	SPRU ? 32436 F	\$1,056	\$804
Single pedestal return, 21 7/8" deep ped, b/b/f, full modesty	24	36	SPRU? 32436 F	\$1,056	\$804
21 770 Goop pout, b/b/1, full filodosty			Total List Price:	\$3,315	\$2,443

Typical 14



Overall Footprint: 72" x 72"

Included Elements	D	W	Product #	Price	No-Top Price
Corner desk, straight user edge, full modesty	24	36	DC 2436 F	\$1,203	\$835
Transitional left return, full modesty	30	36	TRL 302436 F	\$795	\$412
Transitional right return, full modesty	30	36	TRR 243036 F	\$795	\$412
Cushion mobile pedestal	21 7/8	15 1/4	U ? 1503	\$771	\$771
			Total List Price:	\$3,564	\$2,431



Overall Footprint: 96" x 102"

Included Elements	D	W	Product #	Price	No-Top Price
Corner desk, straight user edge, full modesty	24	36	DC 2436 F	\$1,203	\$835
Single pedestal desk, 21 7/8" deep ped, b/b/f, full modesty	30	72	SPDU ? 33072F	\$1,632	\$1,170
Single pedestal return, 21 7/8" deep ped, b/b/f, full modesty	24	60	SPRU ? 32460 F	\$1,204	\$840
Bridge desk, full modesty	24	36	BD 2436 F	\$514	\$265
			Total List Price:	\$4,552	\$3,109

Typical 16



Overall Footprint: 108" x 108"

Included Elements	D W		Product #	Price	No-Top Price	
Extended corner right, full modesty	24	72	ECR 247224 F	\$1,878	\$927	
Single pedestal return, 21 7/8" deep ped, b/b/f, full modesty	24	60	SPRU ? 32460 F	\$1,204	\$840	
"P" Peninsula – left, full modesty	30	72	PL 3072 F	\$1,708	\$848	
Over storage hutch – 2 hinged doors,	14 3/4	60	OS2 60	\$1,626	\$1,626	
tack board			Total List Price:	\$6,416	\$4,239	

Typical 17



Overall Footprint: 72" x 102"

Included Elements	D	W	Product #	Price	No-Top Price
Single pedestal desk, 21 7/8" deep ped, b/b/f, full modesty	24	72	SPDU ? 32472 F	\$1,448	\$1,051
Bridge desk, full modesty	24	42	BD 2442 F	\$514	\$265
"P" Peninsula-left, full modesty	30	72	PL 3072 F	\$1,708	\$848
Over storage hutch – 2 hinged doors, tack board	14 3/4	72	OS2 72	\$1,705	\$1,705
			Total List Price:	\$5,374	\$3,870

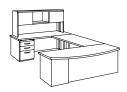
Typical 18



Overall Footprint: 72" x 102"

Included Elements	D W		Product #	Price	No-Top Price	
Bow front double ped desk, 27 7/8" deep ped, b/b/f & f/f, full modesty	36	72	BPDU ? 53672 F	\$2,124	\$1,582	
Full storage credenza, 21 7/8" deep peds, b/b/f & f/f	24	72	CRZ 72 U ? 5	\$3,319	\$2,776	
Over storage hutch – 2 hinged doors, tack board	14 3/4	72	OS2 72	\$1,705	\$1,705	
			Total List Price:	\$7,148	\$6,063	

Typical 19



Overall Footprint: 72" x 102"

Included Elements	D W		Product #	Price	No-Top Price	
Bow front single ped desk, 27 7/8" deep ped, b/b/f, full modesty	36	72	SBDU ? 33672 F	\$1,731	\$1,170	
Single pedestal desk, 21 7/8" deep ped, b/b/f, full modesty	24	72	SPDU ? 32472 F	\$1,448	\$1,051	
Bridge desk, full modesty	24	42	BD 2442 F	\$567	\$265	
Over storage hutch – 2 hinged doors, tack board	14 3/4	72	OS2 72	\$1,705	\$1,705	
as. bould			Total List Price:	\$5,450	\$4,191	



Overall Footprint: 96" x 96"

Included Elements	D	W	Product #	Price	No-Top Price
Corner desk, straight user edge, full modesty	24	36	DC 2436 F	\$1,203	\$835
Transitional return right, full modesty	30	60	TRR 243060 F	\$977	\$429
Transitional return left, full modesty	30	60	TRL 302460 F	\$977	\$429
Over storage hutch – 2 hinged doors, tack board	14 3/4	60	OS2 60	\$1,626	\$1,626
Over storage hutch – 2 hinged doors, tack board	14 3/4	60	OS2 60	\$1,626	\$1,626
Freestanding circular table, black base	N/A	42	FTRB 42	\$1,069	\$519
Cushion mobile pedestal	21 7/8	15 1/4	U ? 1503	\$771	\$771
			Total List Price:	\$8,248	\$6,235

- 1. Product number.
- 2. Pedestal drawer front style replace the "?" in the product number with the appropriate letter indicator.
- 3. Metal desk component color.
- 4. Laminate and edge option, or the suffix "NT" for "No-Top" option.

Pedestal Tower Desk-**Rectangular Top**



With one simple part number, order an entire desk. Includes a 64 1/8" or 52" Pedestal Tower (see specifications on page 57), with Work Surface Support Bracket, laminate work surface, and a Panel Leg. Full-height, two piece telescoping modesty panel is included.

Note that Pedestal Tower must be specified with the bookcase facing either left or right.

Field assembled.

Additional modesty panel options: Half-Height (12") - Replace "F" with "P". No Modesty - Replace "F" with "N".

Ped Tower	Bkcase	Drawer		ork Surf		Total Desk			
Height	Facing	Options	н	W	D	Width	Product #	Price	
64 1/8	left	file/file	29	48	23 1/2	63 1/4	RTLU ? 64 0948 F	\$2,045	
	left	file/file	29	60	23 1/2	75 1/4	RTLU ? 64 0960 F	\$2,089	
	left	box/box/file	29	48	23 1/2	63 1/4	RTLU ? 64 1148 F	\$2,088	
	left	box/box/file	29	60	23 1/2	75 1/4	RTLU ? 64 1160 F	\$2,13	
64 1/8	right	file/file	29	48	23 1/2	63 1/4	RTRU ? 64 0948 F	\$2,04	
	right	file/file	29	60	23 1/2	75 1/4	RTRU ? 64 0960 F	\$2,08	
	right	box/box/file	29	48	23 1/2	63 1/4	RTRU ? 64 1148 F	\$2,08	
	right	box/box/file	29	60	23 1/2	75 1/4	RTRU ? 64 1160 F	\$2,13	
52	left	file/file	29	48	23 1/2	63 1/4	RTLU ? 52 0948 F	\$1,97	
	left	file/file	29	60	23 1/2	75 1/4	RTLU ? 52 0960 F	\$2,01	
	left	box/box/file	29	48	23 1/2	63 1/4	RTLU ? 52 1148 F	\$2,02	
	left	box/box/file	29	60	23 1/2	75 1/4	RTLU ? 52 1160 F	\$2,06	
52	right	file/file	29	48	23 1/2	63 1/4	RTRU ? 52 0948 F	\$1,97	
	right	file/file	29	60	23 1/2	75 1/4	RTRU ? 52 0960 F	\$2,01	
	right	box/box/file	29	48	23 1/2	63 1/4	RTRU ? 52 1148 F	\$2,02	
	right	box/box/file	29	60	23 1/2	75 1/4	RTRU ? 52 1160 F	\$2,06	

Pedestal Tower Desk-"D" Peninsula



Includes a 64 1/8" or 52" Pedestal Tower (see specifications on page 57), with Work Surface Support Bracket and a Post Leg. Full-height, two piece telescoping modesty panel is included.

Note that Pedestal Tower must be specified with the bookcase facing either left or right.

Field assembled.

Additional modesty panel options: Half-Height (12") - Replace "F" with "P". No Modesty - Replace "F" with "N".

Ped Tower	Bkcase	Drawer		Nork Surf Dimensio		Total Desk		
Height	Facing	Options	Н	W	D	Width	Product #	Price
64 1/8	left	file/file	29	48	23 1/2	63 1/4	DTLU ? 64 0948 F	\$2,024
	left	file/file	29	60	23 1/2	75 1/4	DTLU ? 64 0960 F	\$2,067
	left	box/box/file	29	48	23 1/2	63 1/4	DTLU ? 64 1148 F	\$2,079
	left	box/box/file	29	60	23 1/2	75 1/4	DTLU ? 64 1160 F	\$2,123
64 1/8	right	file/file	29	48	23 1/2	63 1/4	DTRU ? 64 0948 F	\$2,024
	right	file/file	29	60	23 1/2	75 1/4	DTRU ? 64 0960 F	\$2,067
	right	box/box/file	29	48	23 1/2	63 1/4	DTRU ? 64 1148 F	\$2,079
	right	box/box/file	29	60	23 1/2	75 1/4	DTRU ? 64 1160 F	\$2,123
52	left	file/file	29	48	23 1/2	63 1/4	DTLU ? 52 0948 F	\$1,957
	left	file/file	29	60	23 1/2	75 1/4	DTLU ? 52 0960 F	\$1,997
	left	box/box/file	29	48	23 1/2	63 1/4	DTLU ? 52 1148 F	\$2,013
	left	box/box/file	29	60	23 1/2	75 1/4	DTLU ? 52 1160 F	\$2,052
52	right	file/file	29	48	23 1/2	63 1/4	DTRU ? 52 0948 F	\$1,957
	right	file/file	29	60	23 1/2	75 1/4	DTRU ? 52 0960 F	\$1,997
	right	box/box/file	29	48	23 1/2	63 1/4	DTRU ? 52 1148 F	\$2,013
	right	box/box/file	29	60	23 1/2	75 1/4	DTRU ? 52 1160 F	\$2,052

- 1. Product number.
- 2. Pedestal drawer front style replace the "?" in the product number with the appropriate letter indicator.
- 3. Metal color.
- 4. Laminate and edge option, or the suffix "NT" for "No-Top" option.

Pedestal Tower Desk-"P" Peninsula



Includes a 64 1/8" or 52" Pedestal Tower (see specifications on page 57), with Work Surface Support Bracket and a Post Leg. Full-height, two piece telescoping modesty panel is included.

Note that Pedestal Tower must be specified with the bookcase facing either left or right.

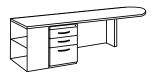
Field assembled.

Additional modesty panel options: Half-Height (12") - Replace "F" with "P". No Modesty - Replace "F" with "N".

Ped Tower	Bkcase	Drawer		ork Surf Dimensio		Total Desk	"Р" Тор		
Height	Facing	Options	Н	W	D	Width	Facing	Product #	Price
64 1/8	left	file/file	29	60	23 1/2	75 1/4	"P" right	PRLU ? 64 0960 F	\$2,471
	left	file/file	29	60	23 1/2	75 1/4	"P" left	PLLU ? 64 0960 F	\$2,471
	left	box/box/file	29	60	23 1/2	75 1/4	"P" right	PRLU ? 64 1160 F	\$2,514
	left	box/box/file	29	60	23 1/2	75 1/4	"P" left	PLLU ? 64 1160 F	\$2,514
64 1/8	right	file/file	29	60	23 1/2	75 1/4	"P" right	PRRU ? 64 0960 F	\$2,471
	right	file/file	29	60	23 1/2	75 1/4	"P" left	PLRU ? 64 0960 F	\$2,471
	right	box/box/file	29	60	23 1/2	75 1/4	"P" right	PRRU ? 64 1160 F	\$2,514
ıt,	right	box/box/file	29	60	23 1/2	75 1/4	"P" left	PLRU ? 64 1160 F	\$2,514
52	left	file/file	29	60	23 1/2	75 1/4	"P" right	PRLU ? 52 0960 F	\$2,404
	left	file/file	29	60	23 1/2	75 1/4	"P" left	PLLU ? 52 0960 F	\$2,404
	left	box/box/file	29	60	23 1/2	75 1/4	"P" right	PRLU ? 52 1160 F	\$2,443
	left	box/box/file	29	60	23 1/2	75 1/4	"P" left	PLLU ? 52 1160 F	\$2,443
52	right	file/file	29	60	23 1/2	75 1/4	"P" right	PRRU ? 52 0960 F	\$2,404
	right	file/file	29	60	23 1/2	75 1/4	"P" left	PLRU ? 52 0960 F	\$2,404
,	right	box/box/file	29	60	23 1/2	75 1/4	"P" right	PRRU ? 52 1160 F	\$2,443
	right	box/box/file	29	60	23 1/2	75 1/4	"P" left	PLRU ? 52 1160 F	\$2,443



Bookcase Pedestal Desk



Н	w	D	Product #	Modesty Panel	Drawer Options	Price
29	72	30	BCPU ? 272 F	full-height	file/file	\$2,178
29	72	30	BCPU ? 372 F	full-height	box/box/file	\$2,236

Designed by teachers, this desk provides maximum conferencing, filing and storage capacity.

Includes a 21 7/8" box/box/file pedestal, a 2h x 30" wide bookcase, a full-height two piece telescoping modesty panel, panel leg and work surface.

- 1. Product number.
- 2. Pedestal drawer front style replace the "?" in the product number with the appropriate letter indicator.
- 3. Metal color.
- 4. Laminate and edge option, or the suffix "NT" for "No-Top" option.

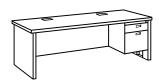
Single 3/4 Pedestal Desk

Factory assembled for easy installation and durable all-welded construction to meet the daily classroom and custodial demands of the educational environment.

Desk features one 3/4 height, 21 7/8" deep box/file pedestal welded to two full height and depth panel legs and connected by a full width, 3/4 height single piece modesty panel, all affixed to HPL laminate top.

Design enables field install grommet placement between pedestal and modesty panel for efficient wire management/concealment.

A "No Top" option is not available on this desk.



Н	w	D	Pedestal Location	Product #	Price
29	60	30	right	ADRU ? 23060 F	\$1,840
29	60	30	left	ADLU ? 23060 F	\$1,840
29	66	30	right	ADRU ? 23066 F	\$1,858
29	66	30	left	ADLU ? 23066 F	\$1,858
29	72	30	right	ADRU ? 23072 F	\$1,903
29	72	30	left	ADLU ? 23072 F	\$1,903

Double 3/4 Pedestal Desk

Factory assembled for easy installation and durable all-welded construction to meet the daily classroom and custodial demands of the educational environment.

Desk features two 3/4 height, 21 7/8" deep box/file pedestals welded to two full-height and depth panel legs and connected by a full width, 3/4 height single piece modesty panel, all affixed to HPL laminate top.

Design enables field installed grommet placement between pedestals and modesty panel for efficient wire management/concealment.

A "No Top" option is not available on this desk.



Н	W	D	Product #	Price
29	60	30	ADPU ? 43060 F	\$2,293
29	66	30	ADPU ? 43066 F	\$2,311
29	72	30	ADPU ? 43072 F	\$2,357

Magnetic Dry Erase Board

Attaches magnetically to front of 3/4 Pedestal Desk creating a teaching tool that is closer to the floor for small children.

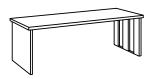
Markers and erasers are included.



Н	W	Usage	Product #	Price
17"	56"	For use on 60" width desks	MMB 5617	\$383
17"	66"	For use on 72" width desks	MMB 6617	\$422

- 1. Product number.
- 2. Color option.
- 3. Laminate and edge option, or the suffix "NT" for the No-Top option.

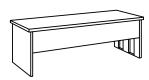
Desk Shell - No Modesty



HPL laminate top is field-assembled to two metal panel legs and reinforced with gussets.

Н	D	w	Product #	Price	No-Top Price
29	24	48	DS 2448 N	\$834	\$564
29	24	60	DS 2460 N	\$895	\$564
29	24	66	DS 2466 N	\$938	\$564
29	24	72	DS 2472 N	\$960	\$564
29	30	48	DS 3048 N	\$914	\$600
29	30	60	DS 3060 N	\$992	\$600
29	30	66	DS 3066 N	\$1,015	\$600
29	30	72	DS 3072 N	\$1,068	\$600

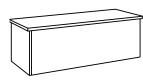
Desk Shell – Half-Height Modesty



HPL laminate top is field-assembled to two metal panel legs. Half-height modesty is 12" tall, two-piece telescoping.

н	D	W	Product #	Price	No-Top Price
29	24	48	DS 2448 P	\$895	\$636
29	24	60	DS 2460 P	\$970	\$636
29	24	66	DS 2466 P	\$1,012	\$636
29	24	72	DS 2472 P	\$1,034	\$636
29	30	48	DS 3048 P	\$970	\$675
29	30	60	DS 3060 P	\$1,067	\$675
29	30	66	DS 3066 P	\$1.090	\$675
29	30	72	DS 3072 P	\$1,143	\$675

Desk Shell – Full Modesty

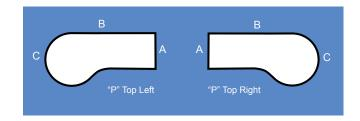


HPL laminate top is field-assembled to two metal panel legs. Full modesty is 26 1/8" tall, two-piece telescoping.

Н	D	W	Product #	Price	Price
29	24	48	DS 2448 F	\$915	\$659
29	24	60	DS 2460 F	\$995	\$659
29	24	66	DS 2466 F	\$1,039	\$659
29	24	72	DS 2472 F	\$1,059	\$659
29	30	48	DS 3048 F	\$1,013	\$704
29	30	60	DS 3060 F	\$1,092	\$704
29	30	66	DS 3066 F	\$1,115	\$704
29	30	72	DS 3072 F	\$1,169	\$704

No-Top

- 1. Product number.
- 2. Metal desk component color.
- 3. Laminate option, or the suffix "NT" for "No-Top" option.
- Select either "D" or "P" style work surface, and if "P" style, then right or left.



"D" & "P" Peninsula - No Modesty



Peninsulas attach to a bridge or return to form an L- or U-shaped configuration. May be used for conferencing or as a primary work surface. Peninsulas may not be used in a freestanding application.

Post leg includes an adjustable leveling glide. HPL laminate top includes two gussets and fasteners to attach the laminate top to a panel leg.

н	Α	В	С	Top Shape	Product #	Price	No-Top Price
29	30	66	30	"D"	P 3066 N	\$1,072	\$665
29	30	72	30	"D"	P 3072 N	\$1,159	\$665
29	30	66	36	"P" left	PL 3066 N	\$1,394	\$665
29	30	72	36	"P" left	PL 3072 N	\$1,506	\$665
29	30	66	36	"P" right	PR 3066 N	\$1,394	\$665
29	30	72	36	"P" right	PR 3072 N	\$1,506	\$665

"D" & "P" Peninsula – Half-Height Modesty



Peninsulas attach to a bridge or return to form an L- or U-shaped configuration. May be used for conferencing or as a primary work surface. Peninsulas may not be used in a freestanding application.

Half-height two-piece telescoping modesty is 12" tall; Post leg includes an adjustable leveling glide. HPL laminate top and fasteners to attach the laminate top to a panel leg.

н	Α	В	С	Shape	Product #	Price	Price
29	30	66	30	"D"	P 3066 P	\$1,186	\$778
29	30	72	30	"D"	P 3072 P	\$1,284	\$818
29	30	66	36	"P" left	PL 3066 P	\$1,541	\$778
29	30	72	36	"P" left	PL 3072 P	\$1,670	\$818
29	30	66	36	"P" right	PR 3066 P	\$1,541	\$778
29	30	72	36	"P" right	PR 3072 P	\$1,670	\$818

"D" & "P" Peninsula - Full-Height Modesty



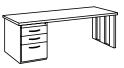
Peninsulas attach to a bridge or return to form an L- or U-shaped configuration. May be used for conferencing or as a primary work surface. Peninsulas may not be used in a freestanding application.

Full-height two-piece telescoping modesty is 26 1/8" tall. Post leg includes an adjustable leveling glide. HPL laminate top includes and fasteners to attach the laminate top to a panel leg.

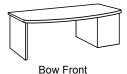
Н	Α	В	С	Shape	Product #	Price	Price
29	30	66	30	"D"	P 3066 F	\$1,212	\$805
29	30	72	30	"D"	P 3072 F	\$1,315	\$848
29	30	66	36	"P" left	PL 3066 F	\$1,575	\$805
29	30	72	36	"P" left	PL 3072 F	\$1,708	\$848
29	30	66	36	"P" right	PR 3066 F	\$1,575	\$805
29	30	72	36	"P" right	PR 3072 F	\$1,708	\$848

- 1. Product number.
- Pedestal drawer front style replace the "?" in the product number with the appropriate letter indicator.
- 3. Metal desk component color.
- 4. Laminate option, or the suffix "NT" for "No-Top" option.
- 5. Pedestal includes box/box/file drawer configuration as standard. If you prefer a file/file pedestal for a 30" depth desk instead, then substitute a "2" for the first "3" in the product number. For example: SPDU ? 22448 N, rather than SPDU ? 32448 N. Note: A file/file pedestal may only be used with 30" work surfaces, due to stability concerns.
- Note: desk pedestals are different from our standard WSS peds; counterweight is included for stability.

Single Pedestal Desk - No Modesty



Rectangular



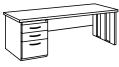
HPL laminate top field-assembled to one all-welded metal panel leg with reinforced gussets, and one box/box/file pedestal.

Pedestal may be assembled on the right or left side. UM Series lock is included.

For 24" deep single pedestal desks, a file/file pedestal may not be substituted (in order to meet ANSI-BIFMA requirements for stability).

н	D	W	Ped Depth	Product #	Price	No-Top Price
29	24	48	22	SPDU ? 32448 N	\$1,204	\$935
29	24	60	22	SPDU ? 32460 N	\$1,266	\$935
29	24	66	22	SPDU ? 32466 N	\$1,307	\$935
29	24	72	22	SPDU ? 32472 N	\$1,330	\$935
29	30	48	28	SPDU ? 33048 N	\$1,361	\$1,051
29	30	60	28	SPDU ? 33060 N	\$1,440	\$1,051
29	30	66	28	SPDU ? 33066 N	\$1,462	\$1,051
29	30	72	28	SPDU ? 33072 N	\$1,516	\$1,051
29	36 (rec)	72	28	SPDU ? 33672 N	\$1,538	\$1,051
29	36 (bow)	72	28	SBDU ? 33672 N	\$1,614	\$1,051

Single Pedestal Desk - Half-Height Modesty



Rectangular



Bow Front

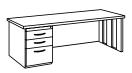
HPL laminate top is field assembled to one all-welded metal panel leg, one box/box/ file pedestal, and single piece modesty panel.

Pedestal may be assembled on the right or left side. Half-height, single-piece modesty panel is 12" tall. UM Series lock is included.

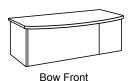
For 24" deep single pedestal desks, a file/file pedestal may not be substituted (in order to meet ANSI-BIFMA requirements for stability).

			B. d			No Ton
			Ped			No-Top
Н	D	W	Depth	Product #	Price	Price
29	24	48	22	SPDU ? 32448 P	\$1,301	\$1,032
29	24	60	22	SPDU ? 32460 P	\$1,362	\$1,032
29	24	66	22	SPDU ? 32466 P	\$1,405	\$1,032
29	24	72	22	SPDU ? 32472 P	\$1,427	\$1,032
29	30	48	28	SPDU ? 33048 P	\$1,457	\$1,149
29	30	60	28	SPDU ? 33060 P	\$1,537	\$1,149
29	30	66	28	SPDU ? 33066 P	\$1,560	\$1,149
29	30	72	28	SPDU ? 33072 P	\$1,612	\$1,149
29	36 (rec)	72	28	SPDU ? 33672 P	\$1,634	\$1,149
29	36 (bow)	72	28	SBDU ? 33672 P	\$1,710	\$1,149

Single Pedestal Desk - Full Modesty



Rectangular



HPL laminate top is field assembled to one all-welded metal panel leg, one box/box/file pedestal, and single piece modesty panel.

Pedestal may be assembled on the right or left side. Includes single-piece full-height modesty panel, which is 26 1/8" tall. UM Series lock is included.

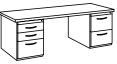
For 24" deep single pedestal desks, a file/file pedestal may not be substituted (in order to meet ANSI-BIFMA requirements for stability).

			Ped			No-Top
Н	D	W	Depth	Product #	Price	Price
29	24	48	22	SPDU ? 32448 F	\$1,321	\$1,051
29	24	60	22	SPDU ? 32460 F	\$1,383	\$1,051
29	24	66	22	SPDU ? 32466 F	\$1,426	\$1,051
29	24	72	22	SPDU ? 32472 F	\$1,448	\$1,051
29	30	48	28	SPDU ? 33048 F	\$1,478	\$1,070
29	30	60	28	SPDU ? 33060 F	\$1,556	\$1,070
29	30	66	28	SPDU ? 33066 F	\$1,579	\$1,070
29	30	72	28	SPDU ? 33072 F	\$1,633	\$1,070
29	36 (rec)	72	28	SPDU ? 33672 F	\$1,657	\$1,070
29	36 (bow)	72	28	SBDU ? 33672 F	\$1,731	\$1,070

- 1. Product number.
- 2. Pedestal drawer front style replace the "?" in the product number with the appropriate letter indicator.
- 3. Metal desk component color.

- 4. Laminate and edge option, or the suffix "NT" for "No-Top" option.
- Note: Desk pedestals are different from our standard WSS peds; counterweight is included for stability.

Double Pedestal Desk - No Modesty



Rectangular

Bow Front

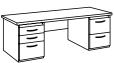
field-assembled with one box/box/file pedestal and one file/file pedestal.

UM Series locks are included in each pedestal.

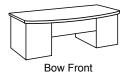
HPL laminate top is

н	D	W	Ped Depth	Product #	Price	No-Top Price
29	24	60	22	DPDU ? 52460 N	\$1,558	\$1,234
29	24	66	22	DPDU ? 52466 N	\$1,600	\$1,234
29	24	72	22	DPDU ? 52472 N	\$1,621	\$1,234
29	30	60	28	DPDU ? 53060 N	\$1,807	\$1,422
29	30	66	28	DPDU ? 53066 N	\$1,830	\$1,422
29	30	72	28	DPDU ? 53072 N	\$1,884	\$1,422
29	36 (rec)	72	28	DPDU ? 53672 N	\$1,905	\$1,422
29	36 (bow)	72	28	BPDU ? 53672 N	\$1,982	\$1,422

Double Pedestal Desk – Half-Height Modesty



Rectangular



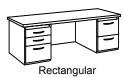
HPL laminate top is field-assembled with one box/box/file pedestal and one file/file pedestal.

Half-height single piece modesty panel is 12" tall.

UM Series locks are included in each pedestal.

Н	D	w	Ped Depth	Product #	Price	No-Top Price
29	24	60	22	DPDU ? 52460 P	\$1,679	\$1,355
29	24	66	22	DPDU ? 52466 P	\$1,722	\$1,355
29	24	72	22	DPDU ? 52472 P	\$1,742	\$1,355
29	30	60	28	DPDU ? 53060 P	\$1,900	\$1,542
29	30	66	28	DPDU ? 53066 P	\$1,950	\$1,542
29	30	72	28	DPDU ? 53072 P	\$2,004	\$1,562
29	36 (rec)	72	28	DPDU ? 53672 P	\$2,025	\$1,562
29	36 (bow)	72	28	BPDU ? 53672 P	\$2,103	\$1,562

Double Pedestal Desk - Full Modesty



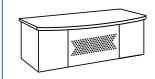
Bow Front

HPL laminate top is field-assembled with one box/box/file pedestal and one file/file pedestal.

Includes single-piece, full-height modesty panel, which is 26 1/8" tall.

UM Series locks are included in each pedestal.

н	D	W	Ped Depth	Product #	Price	No-Top Price
29	24	60	22	DPDU ? 52460 F	\$1,699	\$1,376
29	24	66	22	DPDU ? 52466 F	\$1,741	\$1,376
29	24	72	22	DPDU ? 52472 F	\$1,763	\$1,376
29	30	60	28	DPDU ? 53060 F	\$1,927	\$1,563
29	30	66	28	DPDU ? 53066 F	\$1,972	\$1,563
29	30	72	28	DPDU ? 53072 F	\$2,025	\$1,581
29	36 (rec)	72	28	DPDU ? 53672 F	\$2,046	\$1,581
29	36 (bow)	72	28	BPDU ? 53672 F	\$2.124	\$1.581

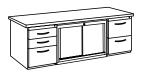


Double Pedestal Desks may be upgraded to include full-height perforated modesty panel:

60" DPD: Add "R" suffix to product #, add \$165 list to full modesty price 66" DPD: Add "R" suffix to product #, add \$220 list to full modesty price 72" DPD: Add "R" suffix to product #, add \$275 list to full modesty price

- 1. Product number.
- 2. Pedestal drawer front style replace the "?" in the product number with the appropriate letter indicator.
- 3. Metal desk component color.
- 4. Laminate option, or the suffix "NT" for "No-Top" option.

Full Storage Credenza

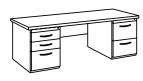


HPL laminate top is field-assembled with two pedestals and one center cabinet. All three cabinets are work surface supporting with open tops and top channels; cabinets fasten together at work surface and at base. The center cabinet features two slide-by doors and includes one adjustable shelf.

Three UM Series locks are included; one in each cabinet.

Н	D	w	Ped Drw Config	Product #	Price	No-Top Price
29	24	60	f/f & f/f	CRZ 60 U ? 4???	\$2,863	\$2,449
			f/f & b/b/f	CRZ 60 U ? 5???	\$2,903	\$2,489
			b/b/f & b/b/f	CRZ 60 U ? 6 ???	\$2,944	\$2,529
29	24	72	f/f & f/f	CRZ 72 U ? 4 ???	\$3,279	\$2,736
			f/f & b/b/f	CRZ 72 U ? 5 ???	\$3,319	\$2,776
			b/b/f & b/b/f	CRZ 72 U ? 6 ???	\$3,359	\$2,817

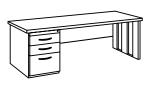
Double Pedestal Credenza



Credenza featuring knee space includes HPL laminate top, two pedestals, and half-height single-piece modesty panel. If prefer no modesty panel or full modesty panel, please see page 22 for double pedestal desks. A UM Series lock is included in each pedestal.

Н	D	W	Config	Product #	Price	Price
29	24	60	f/f & b/b/f	DPDU ? 52460 P	\$1,679	\$1,355
29	24	66	f/f & b/b/f	DPDU ? 52466 P	\$1,722	\$1,355
29	24	72	f/f & b/b/f	DPDU ? 52472 P	\$1,742	\$1,355

Single Pedestal Credenza



HPL laminate top is field-assembled with one box/box/file pedestal. A single-piece half-height modesty is included, which is 26 1/8" tall. The pedestal includes a UM Series lock. If prefer no modesty panel or full modesty panel, please see page 21 for single pedestal desks.

For 24" deep single pedestal credenzas, a file/file pedestal may not be substituted (in order to meet ANSI-BIFMA requirements for stability.)

			Ped Drw			No-Top
Н	D	W	Config	Product #	Price	Price
29	24	60	b/b/f	SPDU ? 32460 P	\$1,362	\$1,032
29	24	66	b/b/f	SPDU ? 32466 P	\$1,405	\$1,032
29	24	72	h/h/f	SPDU 2 32472 P	\$1 427	\$1 032

- 1. Product number.
- 2. Color option.
- 3. Laminate option or "NT" for the No-Top option.

Bridge - No Modesty



Bridges attach to Desk Shells, Single Pedestal Desks, Corner Desks, and Peninsulas to form a U-shaped configuration. Bridges cannot attach to Returns or Single Pedestal Returns.

HPL laminate top includes four splice plates and fasteners.

Н	D	W	Product #	Price	Price
29	24	24	BD 2424 N	\$362	\$132
29	24	30	BD 2430 N	\$373	\$132
29	24	36	BD 2436 N	\$383	\$134
29	24	42	BD 2442 N	\$434	\$134
29	24	48	BD 2448 N	\$443	\$134
29	24	60	BD 2460 N	\$505	\$134

Bridge – Half-Height Modesty



Bridges attach to Desk Shells, Single Pedestal Desks, Corner Desks, and Peninsulas to form a U-shaped configuration. Bridges cannot attach to Returns or Single Pedestal Returns.

HPL laminate top includes four splice plates and fasteners.

Half-Height two-piece telescoping Modesty is 12" tall.

н	D	W	Product #	Price	No-Top Price
29	24	24	BD 2424 P	\$474	\$243
29	24	30	BD 2430 P	\$484	\$243
29	24	36	BD 2436 P	\$494	\$245
29	24	42	BD 2442 P	\$546	\$245
29	24	48	BD 2448 P	\$555	\$245
29	24	60	BD 2460 P	\$631	\$245

Bridge - Full Modesty



Bridges attach to Desk Shells, Single Pedestal Desks, Corner Desks, and Peninsulas to form a U-shaped configuration. Bridges cannot attach to Returns or Single Pedestal Returns.

HPL laminate top includes four bridge plates and fasteners.

Includes full-height two-piece modesty panel, which is 26 1/8" tall.

н	D	W	Product #	Price	Price
29	24	24	BD 2424 F	\$478	\$263
29	24	30	BD 2430 F	\$501	\$263
29	24	36	BD 2436 F	\$514	\$265
29	24	42	BD 2442 F	\$567	\$265
29	24	48	BD 2448 F	\$575	\$265
29	24	60	BD 2460 F	\$656	\$265

No-Top

Required to Specify

- 1. Product number.
- 2. Metal desk component color.
- 3. Laminate option or the suffix "NT" for "No-Top" option.
- 4. Note: A Single Pedestal Desk should be a minimum of 66" wide when specifying with a Return, Bridge, or Peninsula (L-station application) to leave adequate chair, keyboard, and knee space.

Return - No Modesty

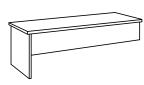


A return attaches to a Desk Shell, Single Pedestal Desk, Peninsula, or Corner Desk to form an L-shaped configuration.

HPL laminate top includes two gussets and fasteners to attach the laminate top to a panel leg and two splice plates to attach to another work surface.

Н	D	W	Product #	Price	Price
29	24	30	R 2430 N	\$569	\$338
29	24	36	R 2436 N	\$595	\$338
29	24	42	R 2442 N	\$647	\$338
29	24	48	R 2448 N	\$657	\$338
29	24	60	R 2460 N	\$718	\$338
29	24	66	R 2466 N	\$740	\$338
29	24	72	R 2472 N	\$763	\$338
29	30	36	R 3036 N	\$623	\$361
29	30	42	R 3042 N	\$662	\$361
29	30	48	R 3048 N	\$725	\$361
29	30	60	R 3060 N	\$796	\$361

Return – Half-Height Modesty



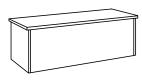
A return attaches to a Desk Shell, Single Pedestal Desk, Peninsula, or Corner Desk to form an L-shaped configuration.

HPL laminate top includes fasteners to attach the laminate top to an all-welded end panel leg, and two splice plates to attach to another work surface.

Half-Height two-piece telescoping Modesty is 12" tall.

н	D	w	Product #	Price	No-Top Price
29	24	30	R 2430 P	\$680	\$463
29	24	36	R 2436 P	\$725	\$463
29	24	42	R 2442 P	\$777	\$498
29	24	48	R 2448 P	\$786	\$498
29	24	60	R 2460 P	\$841	\$498
29	24	66	R 2466 P	\$913	\$506
29	24	72	R 2472 P	\$935	\$506
29	30	36	R 3036 P	\$780	\$485
29	30	42	R 3042 P	\$819	\$520
29	30	48	R 3048 P	\$874	\$520
29	30	60	R 3060 P	\$969	\$520

Return – Full Modesty



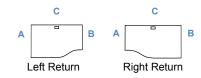
A return attaches to a Desk Shell, Single Pedestal Desk, Peninsula, or Corner Desk to form an L-shaped configuration.

HPL laminate top includes fasteners to attach the laminate top to an all-welded end panel leg, and two splice plates to attach to another work surface.

Includes full-height two-piece telescoping modesty panel, which is 26 1/8" tall.

						No-Top
	Н	D	W	Product #	Price	Price
	29	24	30	R 2430 F	\$698	\$472
	29	24	36	R 2436 F	\$725	\$472
	29	24	42	R 2442 F	\$777	\$512
	29	24	48	R 2448 F	\$804	\$512
	29	24	60	R 2460 F	\$865	\$512
	29	24	66	R 2466 F	\$996	\$518
	29	24	72	R 2472 F	\$1,019	\$518
Ī	29	30	36	R 3036 F	\$863	\$494
	29	30	42	R 3042 F	\$902	\$533
	29	30	48	R 3048 F	\$957	\$533
	29	30	60	R 3060 F	\$1,052	\$533

- 1. Product number.
- 2. Metal desk component color.
- 3. Laminate and pvc edge option or the suffix "NT" for "No-Top" option.
- 4. Note: A Single Pedestal Desk should be a minimum of 66" wide when specifying with a Return, Bridge or Peninsula (L-station application) to leave adequate chair, keyboard and knee space.



Transitional Return - No Modesty



Return attaches to a Corner Desk or Extended Corner Desk to form an L- shaped configuration.

HPL laminate top with 3mm PVC edge includes two gussets and fasteners to attach the laminate top to a panel leg and two splice plates to attach to another work surface.

н	Α	В	С	L/R	Product #	Price	No-Top Price
29	30	24	36	left	TRL 30 24 36 N	\$680	\$298
29	30	24	42	left	TRL 30 24 42 N	\$717	\$298
29	30	24	48	left	TRL 30 24 48 N	\$757	\$298
29	30	24	60	left	TRL 30 24 60 N	\$846	\$298
29	24	30	36	right	TRR 24 30 36 N	\$680	\$298
29	24	30	42	right	TRR 24 30 42 N	\$717	\$298
29	24	30	48	right	TRR 24 30 48 N	\$757	\$298
29	24	30	60	right	TRR 24 30 60 N	\$846	\$298

Transitional Return – Half-Height Modesty



Return attaches to a Corner Desk or Extended Corner Desk to form an L- shaped configuration.

HPL laminate top with 3mm PVC edge includes fasteners to attach the laminate top to an all-welded end panel leg and two splice plates to attach to another work surface.

Half-Height, two-piece, telescoping Modesty is 12" tall.

Н	Α	В	С	L/R	Product #	Price	No-Top Price
29	30	24	36	left	TRL 30 24 36 P	\$749	\$366
29	30	24	42	left	TRL 30 24 42 P	\$786	\$366
29	30	24	48	left	TRL 30 24 48 P	\$872	\$412
29	30	24	60	left	TRL 30 24 60 P	\$977	\$429
29	24	30	36	right	TRR 24 30 36 P	\$749	\$366
29	24	30	42	right	TRR 24 30 42 P	\$786	\$366
29	24	30	48	right	TRR 24 30 48 P	\$872	\$412
29	24	30	60	right	TRR 24 30 60 P	\$977	\$429

Transitional Return – Full Modesty



Return attaches to a Corner Desk or Extended Corner Desk to form an L- shaped configuration.

HPL laminate top with 3mm PVC edge includes fasteners to attach the laminate top to an all-welded end panel leg and two splice plates to attach to another work surface.

Full-Height, two-piece, telescoping Modesty is 26 1/8" tall.

Н	Α	В	С	L/R	Product #	Price	No-Top Price
29	30	24	36	left	TRL 30 24 36 F	\$794	\$412
29	30	24	42	left	TRL 30 24 42 F	\$831	\$412
29	30	24	48	left	TRL 30 24 48 F	\$888	\$429
29	30	24	60	left	TRL 30 24 60 F	\$977	\$429
29	24	30	36	right	TRR 24 30 36 F	\$794	\$412
29	24	30	42	right	TRR 24 30 42 F	\$831	\$412
29	24	30	48	right	TRR 24 30 48 F	\$888	\$429
29	24	30	60	right	TRR 24 30 60 F	\$977	\$429

- 1. Product number.
- 2. Pedestal drawer front style replace the "?" in the product number with the appropriate letter indicator.
- 3. Metal desk component color.
- 4. Laminate option, or the suffix "NT" for "No-Top" option.
- 5. Pedestal includes box/box/file drawer configuration as standard. If you prefer a file/file pedestal, substitute a "2" for the first "3" in the product number. For example: SPRU ? 22430 N, rather than SPRU ? 32430 N.
- 6. Note: A Single Pedestal Desk should be a minimum of 66" wide when specifying with a Return, Bridge, or Peninsula (L-station application) to leave adequate chair, keyboard, and knee space.

Single Ped Return – No Modesty		н	D	w	Ped Depth	Product #	Price	No-Top Price
	A Single Pedestal Return attaches	29	24	30	22	SPRU ? 32430 N	\$913	\$683
	to a Desk Shell, Peninsula, Single	29	24	36	22	SPRU ? 32436 N	\$939	\$683
T=	Pedestal Desk or Corner Desk to form an L-shaped configuration.	29	24	42	22	SPRU ? 32442 N	\$992	\$683
	HPL laminate top includes two splice	29	24	48	22	SPRU ? 32448 N	\$1,002	\$683
	plates to attach to another work	29	24	60	22	SPRU ? 32460 N	\$1,063	\$683
	surface. Pedestal may be assembled on the right or left side. UM Series	29	24	66	22	SPRU ? 32466 N	\$1,125	\$683
	lock is included in each pedestal.	29	24	72	22	SPRU ? 32472 N	\$1,147	\$683
	_	29	30	36	28	SPRU ? 33036 N	\$1,035	\$727
		29	30	42	28	SPRU ? 33042 N	\$1,075	\$727
		29	30	48	28	SPRU ? 33048 N	\$1,132	\$727
		29	30	60	28	SPRU ? 33060 N	\$1,209	\$727
Single Ped Return –	Half-Height Modesty	Н	D	w	Ped Depth	Product #	Price	No-Top Price
	A Single Pedestal Return attaches	29	24	30	22	SPRU ? 32430 P	\$1,011	\$788
	to a Desk Shell, Peninsula, Single Pedestal Desk or Corner	29	24	36	22	SPRU ? 32436 P	\$1,039	\$788
	Desk to form an L-shaped	29	24	42	22	SPRU ? 32442 P	\$1,090	\$822
	configuration.	29	24	48	22	SPRU ? 32448 P	\$1,100	\$822
	HPL laminate top includes two splice plates to attach to another	29	24	60	22	SPRU ? 32460 P	\$1,184	\$822
	work surface. Pedestal may be	29	24	66	22	SPRU ? 32466 P	\$1,297	\$822
	assembled on the right or left side. UM Series lock is included in	29	24	72	28	SPRU ? 32472 P	\$1,318	\$822
	each pedestal.	29	30	36	28	SPRU ? 33036 P	\$1,189	\$855
	Half-Height, two-piece, telescoping	29	30	42	28	SPRU ? 33042 P	\$1,227	\$855
	modesty panel is 12" tall.	29	30	48	28	SPRU ? 33048 P	\$1,285	\$855
		29	30	60	28	SPRU ? 33060 P	\$1,380	\$860
					Ped			No-Top
Single Ped Return –	Full Modesty	Н	D	W	Depth	Product #	Price	Price
	A Single Pedestal Return attaches to a Desk Shell, Peninsula,	29	24	30	22	SPRU ? 32430 F	\$1,029	\$804
_	Single Pedestal Desk or Corner	29	24	36	22	SPRU ? 32436 F	\$1,057	\$804
	Desk to form an L-shaped configuration.	29	24	42	22	SPRU ? 32442 F	\$1,108	\$840
	· ·	29	24	48	22	SPRU ? 32448 F	\$1,119	\$840
	HPL laminate top includes two splice plates to attach to another	29	24	60	22	SPRU ? 32460 F	\$1,204	\$840
	work surface. Pedestal may be assembled on the right or left side.	29	24	66	22	SPRU ? 32466 F	\$1,382	\$840
	UM Series lock is included in each	29	24	72	22	SPRU ? 32472 F	\$1,404	\$840
	pedestal.	29	30	36	28	SPRU ? 33036 F	\$1,275	\$880
	Full-Height, two-piece, telescoping modesty panel, which is 26 1/8" tall.	29	30	42	28	SPRU ? 33042 F	\$1,314	\$880
	modesty parier, writer is 20 1/6 tall.	29	30	48	28	SPRU ? 33048 F	\$1,371	\$880

\$880

\$880

\$1,371

\$1,466

SPRU ? 33048 F

SPRU ? 33060 F

30

60

28

29

No-Top

No-Top

Price

Price

Required to Specify

- 1. Product number.
- 2. Metal desk component color.
- 3. Laminate and edge option, or the suffix "NT" for "No-Top" option.

Corner - No Modesty



Corner Desk with either straight or curved user edge attaches to returns or bridges. Corner legs allow for additional knee space. Black corner grommet is included for wire management.

A Corner Desk cannot be specified in a freestanding or end-of-worksurface-run application.



н	D	VV	VV	Eage	Product #	Price	Price
29	24	36	36	straight	DC 2436 N	\$909	\$528
29	24	42	42	straight	DC 2442 N	\$1,049	\$528
29	24	36	36	curved	DCC 2436 N	\$926	\$528
29	24	42	42	curved	DCC 2442 N	\$1,067	\$528

User

User

Edge

Product #

Corner – Half-Height Modesty



Corner Desk with either straight or curved user edge Corner leg Black corr wire mana

Half-Heigh

A Corner Desk cannot be specified in a freestanding or end-of-worksurface-run application.

esk with either straight or curved	29	24	36	36	straight	DC 2436 P	\$1,113	\$746
e attaches to returns or bridges. egs allow for additional knee space.	29	24	42	42	straight	DC 2442 P	\$1,254	\$746
rner grommet is included for pagement.	29	24	36	36	curved	DCC 2436 P	\$1,139	\$746
ght single piece Modesty is 12" tall.	29	24	42	42	curved	DCC 2442 P	\$1,278	\$746

Н

D

W

Curved Edge

Corner – Full Modesty



Corner Desk attaches with either straight or curved user edge attaches to returns or bridges. Corner legs allow for additional knee space. Black corner grommet is included for wire management.

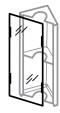
Full-height single piece modesty is included, and is 26 1/8" tall.



A Corner Desk cannot be specified in a freestanding or end-of-worksurface-run application.

				User			No-Top
Н	D	W	W	Edge	Product #	Price	Price
29	24	36	36	straight	DC 2436 F	\$1,202	\$835
29	24	42	42	straight	DC 2442 F	\$1,344	\$835
29	24	36	36	curved	DCC 2436 F	\$1,244	\$835
29	24	42	42	curved	DCC 2442 F	\$1,385	\$835

Corner Leg Cover

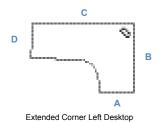


Metal cover closes out the triangular corner legs to safely enclose electrical and data cables. Attaches to corner leg magnetically, so very easy to remove and replace.

Please specify color.

Description	Product #	Price
Package of 3 Corner Leg Covers	GCL 0016-1 ???	\$220

- 1. Product number.
- 2. Metal desk component color.
- 3. Laminate option or the suffix "NT" for "No-Top" option.



Extended Corner Left - No Modesty



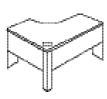
Extended Corner Desk with curved user edge attaches to returns or bridges. Corner legs allow for additional knee space.

Black corner grommet is included for wire management.

A Corner Desk cannot be specified in a freestanding application. For end-of-run applications purchase additional support legs separately.

Н	Α	В	С	D	Product #	Price	No-Top Price
29	24	48	60	24	ECL 24 60 24 N	\$1,394	\$502
29	24	48	72	24	ECL 24 72 24 N	\$1,455	\$502
29	24	48	60	30	ECL 24 60 30 N	\$1,394	\$502
29	24	48	72	30	ECL 24 72 30 N	\$1,455	\$502
29	30	48	60	24	ECL 30 60 24 N	\$1,413	\$521
29	30	48	72	24	ECL 30 72 24 N	\$1,475	\$521

Extended Corner Left – Half-Height Modesty



Extended Corner Desk with curved user edge attaches to returns or bridges. Corner legs allow for additional knee space.

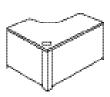
Black corner grommet is included for wire management.

Half-Height single piece modesty is 12" tall.

A Corner Desk cannot be specified in a freestanding application. For end-of-run applications purchase additional support legs separately.

н	Α	В	С	D	Product #	Price	No-Top Price
29	24	48	60	24	ECL 24 60 24 P	\$1,752	\$860
29	24	48	72	24	ECL 24 72 24 P	\$1,825	\$870
29	24	48	60	30	ECL 24 60 30 P	\$1,752	\$860
29	24	48	72	30	ECL 24 72 30 P	\$1,825	\$870
29	30	48	60	24	ECL 30 60 24 P	\$1,818	\$927
29	30	48	72	24	ECL 30 72 24 P	\$1,891	\$937

Extended Corner Left – Full Modesty



Extended Corner Desk with curved user edge attaches to returns or bridges. Corner legs allow for additional knee space.

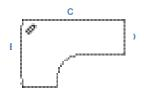
Black corner grommet is included for wire management.

Full-Height single piece modesty is 26 1/8" tall. For end-of-run applications purchase additional support legs separately.

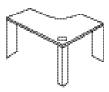
A Corner Desk cannot be specified in a freestanding application.

н	Α	В	С	D	Product #	Price	No-Top Price
29	24	48	60	24	ECL 24 60 24 F	\$1,807	\$915
29	24	48	72	24	ECL 24 72 24 F	\$1,880	\$925
29	24	48	60	30	ECL 24 60 30 F	\$1,807	\$915
29	24	48	72	30	ECL 24 72 30 F	\$1,880	\$925
29	30	48	60	24	ECL 30 60 24 F	\$1,873	\$982
29	30	48	72	24	ECL 30 72 24 F	\$1,946	\$992

- 1. Product number.
- 2. Metal desk component color.
- 3. Laminate option or the suffix "NT" for "No-Top" option.



Extended Corner Right - No Modesty



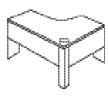
Extended Corner Desk with curved user edge attaches to returns or bridges. Corner legs allow for additional knee space.

Black corner grommet is included for wire management.

A Corner Desk cannot be specified in a freestanding application. For end-of-run applications purchase additional support legs separately.

Н	Α	В	С	D	Product #	Price	No-Top Price
29	24	48	60	24	ECR 24 60 24 N	\$1,394	\$502
29	24	48	72	24	ECR 24 72 24 N	\$1,455	\$502
29	24	48	60	30	ECR 24 60 30 N	\$1,394	\$502
29	24	48	72	30	ECR 24 72 30 N	\$1,455	\$502
29	30	48	60	24	ECR 30 60 24 N	£1 412	\$521
29	30	48	72	24	ECR 30 60 24 N ECR 30 72 24 N	\$1,413 \$1,475	\$521 \$521

Extended Corner Right – Half-Height Modesty



Extended Corner Desk with curved user edge attaches to returns or bridges. Corner legs allow for additional knee space.


Black corner grommet is included for wire management.

Half-Height single piece Modesty is 12" tall.

A Corner Desk cannot be specified in a freestanding application. For end-of-run applications purchase additional support legs separately.

Н	Α	В	С	D	Product #	Price	No-Top Price
29	24	48	60	24	ECR 24 60 24 P	\$1,752	\$860
29	24	48	72	24	ECR 24 72 24 P	\$1,825	\$870
29	24	48	60	30	ECR 24 60 30 P	\$1,752	\$860
29	24	48	72	30	ECR 24 72 30 P	\$1,825	\$870
29	30	48	60	24	ECR 30 60 24 P	\$1,818	\$927
29	30	48	72	24	ECR 30 72 24 P	\$1,891	\$937

Extended Corner Right - Full Modesty



Extended Corner Desk with curved user edge attaches to returns or bridges. Corner legs allow for additional knee space.

Black corner grommet is included for wire management.


Full-Height single piece Modesty is 26 1/8" tall.

A Corner Desk cannot be specified in a freestanding application. For end-of-run applications purchase additional support legs separately.

н	Α	В	С	D	Product #	Price	No-Top Price
29	24	48	60	24	ECR 24 60 24 F	\$1,807	\$915
29	24	48	72	24	ECR 24 72 24 F	\$1,880	\$925
29	24	48	60	30	ECR 24 60 30 F	\$1,807	\$915
29	24	48	72	30	ECR 24 72 30 F	\$1,880	\$925
29	30	48	60	24	ECR 30 60 24 F	\$1,873	\$982
29	30	48	72	24	ECR 30 72 24 F	\$1,946	\$992

- 1. Product number.
- 2. Metal desk component color.
- 3. Tack board fabric.
- 4. Task light is sold separately see page 33.
- 5. Note: Over Storage Hutches are available only with UM Series locks.
- 6. Please remember to verify that the Over Storage Hutch width matches that of the desk(s) beneath it.

Over Storage Hutch - Open Shelf



Hutch sits atop freestanding desk work surface. Includes full back panel with full-width rubber wire management strip, 4 wire management covers, and tack board with fabric of your choice.

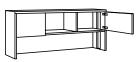
A single grommet for routing cables is located in the center back of the shelf. Bottom of shelf is 21" above the work surface, and shelf back is 8" tall. Inside depth of the shelf is 13 5/8".

Back panel and tack board may be removed at work site for pass-through communication, if desired.

The Over Storage Hutch is assembled prior to shipment, which significantly lowers installation costs.

Н	D	W	Product #	Price
30 3/4	14 1/2	48	OSS 48	\$1,170
30 3/4	14 1/2	60	OSS 60	\$1,208
30 3/4	14 1/2	66	OSS 66	\$1,224
30 3/4	14 1/2	72	OSS 72	\$1.255

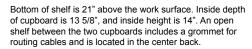
Over Storage Hutch - Hinged Doors



Hutch sits atop freestanding desk work surface. Includes full back panel with full-width rubber wire management strip, 2 wire management covers, and tack board with fabric of your choice.

Two under-the-shelf locks feature UM Series cores and keys. Hinged doors may be ordered with or without acrylic plastic translucent window inserts.

Back panel and tack board may be removed at work site for pass-through communication, if desired.





48" wide hutch - no open shelf

60" wide hutch - 12" open shelf

66" wide hutch - 18" open shelf

72" wide hutch - 24" open shelf

The Over Storage Hutch is assembled prior to shipment, which significantly lowers installation costs.

Н	D	W	# Doors	Product #	Price
Solid	Metal Door	s:			
38	14 3/4	48	2	OS2 48	\$1,558
38	14 3/4	60	2	OS2 60	\$1,626
38	14 3/4	66	2	OS2 66	\$1,657
38	14 3/4	72	2	OS2 72	\$1,705
38	14 3/4	72	3	OS3 72	\$1,761
Trans	lucent Doo	rs:			
38	14 3/4	48	2	OS2 48 W	\$1,772
38	14 3/4	60	2	OS2 60 W	\$1,838
38	14 3/4	66	2	OS2 66 W	\$1,870
38	14 3/4	72	2	OS2 72 W	\$1.918



How to Order Tack Board Fabric:

Please specify fabric choice on your purchase order (see inside cover of this price book for options).

For **COM** simply ship the fabric to Great Openings, 3390 Broadmoor SE, Suite A, Grand Rapids, MI 49512, 888-429-5511. Please be sure to clearly label your fabric package with your Great Openings purchase order number, dealer

your fabric package with your Great Openings purchase order number, dealer name, fabric description and yardage quantity.

Required yardage per tack board, using 54" or 66" fabric width:

- 48" wide tack board requires 54" fabric (1.5 linear yards)
- 60" wide tack board requires 66" fabric (2 linear yards)
- 66" wide tack board requires 72" fabric (2 linear yards)
- 72" wide tack board requires 78" fabric (2.5 linear yards)

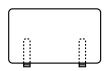


An Installation Note:

Over Storage Hutch end panels must be within 2" of a pedestal, corner leg or panel support.

- 1. Product number.
- 2. Privacy screen fabric.

Rectangular Privacy Screen



Dotted lines indicate hidden mounting brackets Tackable board is covered on both sides with fabric of your choice. Brackets and fasteners are included, which allow the screen to be fastened to the underside of the work surface.

12 gauge metal mounting brackets slide between these back-to-back tackable boards and are hidden from sight. *See cut-away diagram below.

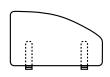
Privacy screen widths may be matched to that of the corresponding work surface size.

Screens measure one inch less than the work surface widths to allow for even spacing between screens, wire management, and cornering applications.

Н	D	W	Product #	Price
20 3/4	1	23	PSR 24	\$473
20 3/4	1	29	PSR 30	\$528
20 3/4	1	35	PSR 36	\$577
20 3/4	1	41	PSR 42	\$627
20 3/4	1	47	PSR 48	\$682
20 3/4	1	59	PSR 60	\$797
20 3/4	1	65	PSR 66	\$852
20 3/4	1	71	PSR 72	\$907

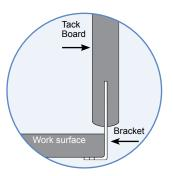
Product #

Scalloped Privacy Screen



Dotted lines indicate hidden mounting brackets

Screen	Н	D	W	Product #	Price
Scalloped-shaped screen provides a "finished"	20 3/4	1	29	SPSR 30	\$567
look for desks positioned at the end of a run.	20 3/4	20 3/4 1 29	35	SPSR 36	\$605



*Side view of how bracket works. Note: Bracket mounts under work surface and inside tack board.

How to Order Privacy Screen Fabric:

Please specify fabric choice on your purchase order (see inside cover of this price book for options).

For COM simply ship the required yardage to:

Attn: Great Openings 3110 Wilson Drive N.W.

Walker, MI 49534 616-662-0200

Please be sure to clearly label your fabric package with your Great Openings purchase order number, dealer name, fabric description and yardage quantity.

Required yardage per screen, using 54" or 66" fabric width:

- 23" wide screen requires 29" fabric (1 linear yard)
 29" wide screen requires 35" fabric (1 linear yard)
 35" wide screen requires 41" fabric (1.5 linear yards)
 41" wide screen requires 47" fabric (1.5 linear yards)
 47" wide screen requires 53" fabric (1.5 linear yards)
- 59" wide screen requires 65" fabric (2 linear yards)
- 65" wide screen requires 71" fabric (2 linear yards)
- 71" wide screen requires 77" fabric (2.5 linear yards)

The scalloped-shaped screens require the same amount of fabric as the rectangular screens. The 20 3/4" screen height dimension will be taken from the width of the cloth.

- 1. Product number.
- 2. Metal finish color, where appropriate.

Task Light



Task light snaps in place beneath the hutch shelf with spring mount clips. A 3 1/2" wide lens opening provides maximum light output.

Features a T8 Tri-phosphor 3500K fluorescent lamp and thermally protected class "P" rapid start NPF magnetic ballast with a class A sound rating included.

9' black SJT cord may be threaded down covered wire management channel on either side of the hutch. Task light is black.

	Н	D	w	Description	Wt	Cube	Product #	Price	
1 1/2 6 7/8 3		36 1/3	For use on 48" wide Desk Hutch	12 lb	6.8 ft	VT 36-B K	\$328		
1 1/2		6 7/8	48 1/3	For use on 60", 66, and 72" Desk Hutch	10 lb	5.2 ft	VT 48-B K	\$377	

Center Drawer - Metal



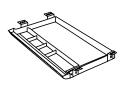
All-metal locking center drawer features full extension steel ball-bearing slides.

Center drawers include UM Series, black-faced, master-keyed, core removable locks.

Available with either radiused or square front vertical edges.

н	D	w	Description	Pkg Wt	Cube	Product #	Price
3	17 3/4	20	Radiused Front	15 lb	1 ft	AGR 7657 ???	\$243
3	17 3/4	20	Square Front	15 lb	1 ft	AGS 7657 ???	\$243

Center Drawer - Plastic



Non-locking injection-molded plastic drawer mounts directly under the work surface using "L" brackets affixed to 3/4 extension ball-bearing slides.

Н	D	W	Description	Pkg Wt	Pkg Cube	Product #	Price
2	16	21 1/2	Plastic Center Drawer	8 lb	1 ft	KD 750 K	\$160

- 1. Product number.
- 2. Tack Board fabric, where appropriate.

Work Surface Grommets



Package of ten 2 1/2" diameter round, black plastic grommets for field installation.

Description	Pkg Wt	Pkg Cube	Product #	Price
(10) grommets	4 lb	.6 ft	GRM 0010	\$86

Wire Management Channels



Black plastic wire organizer channels hide tangled wires and cables. Self-adhesive backing mounts horizontally or vertically on modesty panels, end panel legs, or pedestals.

Kit includes 6 channels that are 1 1/2" wide, each 4' (48") in length. Channels may be cut to desired length.

Description	Pkg Wt	Pkg Cube	Product #	Price
(6) 4ft channels	10 lb	6.5.ft	PWMICK 45	\$288

Desk Hutch Magnetic Dry Erase & Tack Boards



Both Dry Erase Board (eraser and markers included), and Tack Board attach magnetically to the side of the Desk Hutch.

When ordering Tack Boards, specify fabric choice.

Description	Н	W	Product #	Price	
24" Magnetic Dry Erase Board	24"	14 1/2"	MMB 1424	\$169	
36" Magnetic Dry Erase Board	36 1/8"	14 1/2"	MMB 1436	\$205	
24" Magnetic Tack Board	24"	14 1/2"	MTB 1424 ??	\$190	
36" Magnetic Tack Board	36 1/8"	14 1/2"	MTB 1437 ??	\$238	



- 1. Product number.
- 2. Laminate and edge option, or the suffix "NT" for "No-Top" option.

Freestanding Circular Tables



Freestanding table finishing height is 29" (base alone is 27 3/4"), to match standard GO desk height. Column and base tubing is 14-16 gauge, with leveling glides that allow for 1 1/2" additional height.

н	w	Base	Base Color	Product #	Price	No-Top Price	
	VV	Dase	COIOI	Product #	Price	Price	_
29	36	32 x 32	Black	FTRB 36	\$953	\$519	
29	42	32 x 32	Black	FTRB 42	\$1,069	\$519	
29	48	38 x 38	Black	FTRB 48	\$1,108	\$558	
29	36	32 x 32	Silver	FTRS 36	\$953	\$519	
29	42	32 x 32	Silver	FTRS 42	\$1,069	\$519	
29	48	38 x 38	Silver	FTRS 48	\$1,108	\$558	

Mobile Circular Tables



Mobile table finishing height is 29" (base and casters are 27 3/4"), to match standard GO desk height. Column and base tubing is 14-16 gauge, and black, locking casters are 2" in diameter.

			Base			No-Top	
Н	W	Base	Color	Product #	Price	Price	
29	36	32 x 32	Black	MTRB 36	\$1,032	\$599	
29	42	32 x 32	Black	MTRB 42	\$1,149	\$599	
29	48	38 x 38	Black	MTRB 48	\$1,188	\$638	
29	36	32 x 32	Silver	MTRS 36	\$1,032	\$599	
29	42	32 x 32	Silver	MTRS 42	\$1,149	\$599	
29	48	38 x 38	Silver	MTRS 48	\$1,188	\$638	

Freestanding Half-Round Tables



Freestanding half-round table finishing height is 29" (base alone is 27 3/4"), to match standard GO desk height. Depth is 24". Center half-circular hole allows for wire access or panel trim. Leg tubing is 14 gauge, with leveling glides that allow for 1 1/2" additional height.

			Base			No-Top
Н	W	Base	Color	Product #	Price	Price
29	48	3 legs	Black	HRFTB 48	\$860	\$440
29	60	3 legs	Black	HRFTB 60	\$942	\$440
29	48	3 legs	Silver	HRFTS 48	\$860	\$440
29	60	3 legs	Silver	HRFTS 60	\$942	\$440

Mobile Half-Round Tables



Mobile half-round table finishing height is 29" (base and casters are 27 3/4"), to match standard GO desk height. Depth is 24". Center half-circular hole is 3" in diameter and allows for wire access or panel trim. Leg tubing is 14 gauge, and black, locking casters are 2" in diameter.

			Base			ио-тор
Н	W	Base	Color	Product #	Price	Price
29	48	3 legs	Black	HRMTB 48	\$918	\$499
29	60	3 legs	Black	HRMTB 60	\$1,001	\$499
29	48	3 legs	Silver	HRMTS 48	\$918	\$499
29	60	3 legs	Silver	HRMTS 60	\$1,001	\$499

- 1. Product number.
- 2. Metal desk component color.

Full Depth Lateral File -**Work Surface Supporting**



Full-depth file is 23 1/2" deep and includes a 21 1/3" deep drawer bin. Installed at the end of a desk run, it eliminates the need for a panel leg.

Includes lock, full extension slides, and file bar to accommodate letter, A4, and legal files. May be configured to file side-to-side or front-to-back.

Horizontal lines of the cabinet base, drawer fronts, and lock facing match those of all other products on this page as well as GO's Wardrobe Towers.

Maximize filing capacity as follows: 23" unit: 20 1/4" w, 1 row filing, side-to-side 30" unit: 26 3/4" w, 2 rows filing, front-to-back 36" unit: 33 1/4" w, 2 rows filing, front-to-back

н	D	w	Product #	Drawer Options	Pkg Wt	Pkg Cube	Price
27 3/4	23 1/2	23 1/2	COL ? 9501???	2 drawer	106 lb	13.9 ft	\$1,029
27 3/4	23 1/2	30	COL ? 9601???	2 drawer	128 lb	17.8 ft	\$1,458
27 3/4	23 1/2	36	COL ? 9701???	2 drawer	139 lb	19.1 ft	\$1,782

Front not available:

- B: S-9000
- C: Radiused, Droop Loop
- D: Radiused, Recessed
- G: Radiused, Straight Loop
- I: Radiused, "HW"
- N: Radiused, Satin Nickel P: Square "P"

Standard Depth Lateral File -**Work Surface Supporting**



Standard depth file is 18 3/8" deep and includes a 16" deep drawer bin.

Includes lock, full extension slides, and file bar to accommodate letter, A4, and legal files. May be configured to file side-to-side or front-to-back.

Н	D	w	Product #	Options Options		Cube	Price	
27 3/4	18 3/8	30 1/2	WL ? 0101 ???	2 drawer	80 lb	11.8 ft	\$800	
27 3/4	18 3/8	36	WL ? 0201 ???	2 drawer	102 lb	14.0 ft	\$878	
27 3/4	18 3/8	42	WL ? 0301 ???	2 drawer	115 lb	16.2 ft	\$935	

36" Fronts not available:

B: S-9000

42" Fronts not available:

B: S-9000

P: Square "P"

Desk Pedestal – Work Surface Supporting



Locking desk pedestal includes a counterweight as required for freestanding desk stability. Box drawers include 3/4" extension steel ball bearing slides.

This cabinet is available with all GO front styles

Н	D	w	Product #	Drawer Options	Pkg Wt	Pkg Cube	Price
27 3/4	17 7/8	15 1/4	DL ? 2909S ???	file/file	51 lb	7.2 ft	\$557
			DL ? 2911S ???	box/box/file	53 lb	7.2 ft	\$603
27 3/4	21 7/8	15 1/4	DL ? 3009S ???	file/file	56 lb	8.6 ft	\$562
			DL ? 3011S ???	box/box/file	59 lb	8.6 ft	\$614
27 3/4	27 7/8	15 1/4	DL ? 3109S ???	file/file	67 lb	10.6 ft	\$637
			DL ? 3111S ???	box/box/file	70 lb	10.6 ft	\$667

FileCenter - Work Surface Supporting



FileCenter is 18 3/8" deep and combines pedestal and lateral file features in one cabinet. Drawer bins are 16" deep.

This cabinet is available with all GO front styles

Н	D	w	Product #	Options Options	Wt Pkg	Cube	Price
27 3/4	18 3/8	30 1/2	WL ? 0102 ???	12"/12"/30"	95 lb	11.8 ft	\$1,034
27 3/4	18 3/8	30 1/2	WL ? 0103 ???	6"/6"/12"/30"	105 lb	11.8 ft	\$1,081

- 1. Product number.
- 2. Metal desk component color.

Desk Component Note and Warranty Disclaimer:

The individual Desk Components, sold separately on pages 36 through 39, are provided for customer convenience when creating customized desk configurations. It is exclusively the customer's responsibility to select the correct components and component sizes, and to ensure product safety and stability in the application of these components.

Please see the Desk Assembly Guide (supplied with each order) for proper placement, sequence and tools for connecting support legs, modesty panels, and work surfaces. The guide is also posted on our web site: www.greatopenings.com.

Panel Legs (non-handed)



The 21 7/8" and 27 7/8" depth panel legs correspond with 24" and 30" work surfaces and are placed on work surface ends where no pedestal or other storage support exists.

12" depth support legs provide additional support and knee space for special size and shaped workstations. All panel legs include bracket and fasteners for affixing to work surface.

	Product	Qty	Product #	Price
	12" Panel Leg	Pkg. of 1 leg	GSK 1201 ???	\$192
		Pkg. of 2 legs	GSK 1202 ???	\$385
Ī	21 7/8" Panel Leg	Pkg. of 1 leg	GSK 2401 ???	\$220
		Pkg. of 2 legs	GSK 2402 ???	\$440
Ī	27 7/8" Panel Leg	Pkg. of 1 leg	GSK 3001 ???	\$247
		Pka. of 2 leas	GSK 3002 ???	\$495

Gussets



Two Gussets are required to support 12", 21 7/8" and 27 7/8" Panel Legs when no modesty panel is used. Fasteners are included. Gussets measure 6" x 6" x 3/4".

Product	Qty	Product #	Price
Gussets	Pkg. of 2 gussets	GSK 022 ???	\$44

Splice Plates



Splice Plates connect two work surfaces at 90 degree angles to one another. Measures 4" x 4". Black.

Product	Qty	Product #	Price
Splice Plates	Pkg. of 2 plates	GSP 02 K	\$33

Corner Legs



Used in corner desk and other special applications, this 7" x 7" x 7" triangular corner leg provides stability and knee space. Available in packages of 1 or 3 legs. Includes bracket and fasteners.

Corner legs are 27" H and include stylized leveling glides that allow for 1 5/8" adjustment.

Magnetic corner leg covers close out triangular leg wire management channel to safely conceal cables and wires. Magnetic attachment allows for easy removal and replacement.

Product	Qty	Product #	Price
Corner Leg	Pkg. of 1 leg	GCL 01 K ???	\$137
	Pkg. of 3 legs	GCL 01 ???	\$396
Corner Leg Covers	Pkg. of 3 covers	GCL 0016-1 ???	\$220

Post Leg



Post leg diameter is 3" dia x 27 3/4" H with adjustable leveling glide. See desk assembly guide for proper placement and modesty panel interface.

Product	Qty	Product #	1 1100
Post Leg	Pkg. of 1 leg	GSK 00036 ???	\$165

"H" Leg



"H" Leg is 27 3/4" H and includes an adjustable leveling glides. Top plate is 6" x 18", and fasteners are included. Column diameter is 2". Recommended for tops 24" - 30" in depth.

Product	Qty	Product #	Price
"H" Leg	Pkg. of 1 leg	GHL 2214 ???	\$385

Single Piece Modesty Panel

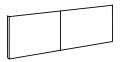


Consist of durable 22 gauge metal "U" form design, pre-drilled for quick installation (fasteners included).

Available in full-height and half-height options and widths that correspond with Great Openings' Single Ped, Double Ped, Corner and Extended Corner

Modesty	Full-Height (26	1/8" tall)	Half-Height (12	2" tall)
Width	Part Number	Price	Part Number	Price
19.95	GMF 1995 ???	\$215	GMP 1995 ???	\$187
25.95	GMF 2595 ???	\$220	GMP 2595 ???	\$192
28.50	GMF 2850 ???	\$223	GMP 2850 ???	\$196
30.69	GMF 3068 ???	\$225	GMP 3068 ???	\$198
34.50	GMF 3450 ???	\$231	GMP 3450 ???	\$203
37.95	GMF 3795 ???	\$236	GMP 3795 ???	\$208
40.50	GMF 4050 ???	\$240	GMP 4050 ???	\$213
42.69	GMF 4268 ???	\$242	GMP 4268 ???	\$217
48.69	GMF 4868 ???	\$246	GMP 4868 ???	\$221
49.95	GMF 4995 ???	\$251	GMP 4995 ???	\$227
54.69	GMF 5468 ???	\$258	GMP 5468 ???	\$237
61.95	GMF 6195 ???	\$264	GMP 6195 ???	\$242

Two-Piece Telescoping Modesty Panel



Consist of durable 22 gauge metal "U" form design, pre-drilled for quick installation (fasteners included). The two-piece telescoping design expands and contracts to different width spans which allows for maximum design flexibility.

Available in full-height and half-height options and widths that correspond to the entire Great Openings Freestanding Desk offering as well allowing for many special workstation configurations and sizes.

Modesty	Full-Height (26 1/8	,	Half-Height (12" tall) Part Number Price				
Width	Part Number	Price	Part Number	Price			
23" to 29"	GMF 2329 ???	\$148	GMP 2329 ???	\$137			
30" to 54"	GMF 3054 ???	\$192	GMP 3054 ???	\$182			
57" to 69"	GMF 5769 ???	\$220	GMP 5769 ???	\$209			

Work Surfaces











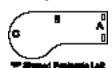


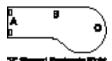














Work Surface Shape	Α	В	С	D	Product #	Price
Rectangular	24.0	24.0			WS 2424 ????	\$306
	24.0	30.0			WS 2430 ????	\$325
	24.0	36.0			WS 2436 ????	\$351
	24.0	42.0			WS 2442 ????	\$404
	24.0	48.0			WS 2448 ????	\$414
	24.0	60.0			WS 2460 ????	\$477
	24.0	66.0			WS 2466 ????	\$519
	24.0	72.0			WS 2472 ????	\$542
	30.0	36.0			WS 3036 ????	\$378
	30.0	42.0			WS 3042 ????	\$417
	30.0	48.0			WS 3048 ????	\$477
	30.0	60.0			WS 3060 ????	\$555
	30.0	66.0			WS 3066 ????	\$581
	30.0	72.0			WS 3072 ????	\$631
	36.0	72.0			WS 3672 ????	\$691
Bow Rectangular	30.0	72.0	36.0		WSB 3672 ????	\$730
Curved Corner	24.0	36.0	36.0		WRCR 3636 ????	\$572
	24.0	42.0	42.0		WRCR 4242 ????	\$728
Straight Corner	24.0	36.0	36.0		WCR 3636 ????	\$558
-	24.0	42.0	420		WCR 4242 ????	\$701
Extended Corner Left	24.0	48.0	60.0	24.0	ECL 246024 ????	\$1,019
	24.0	48.0	72.0	24.0	ECL 247224 ????	\$1,089
	24.0	48.0	60.0	30.0	ECL 246030 ????	\$1,019
	24.0	48.0	72.0	30.0	ECL 247230 ????	\$1,089
	30.0	48.0	60.0	24.0	ECL 306024 ????	\$1,019
	30.0	48.0	72.0	24.0	ECL 307224 ????	\$1,089
Extended Corner Right	24.0	48.0	60.0	24.0	ECR 246024 ????	\$1,019
Extended Corner ragin	24.0	48.0	72.0	24.0	ECR 247224 ????	\$1,089
	24.0	48.0	60.0	30.0	ECR 246030 ????	\$1,019
	24.0	48.0	72.0	30.0	ECR 247230 ????	\$1,089
	30.0	48.0	60.0	24.0	ECR 306024 ????	\$1,019
	30.0	48.0	72.0	24.0	ECR 307224 ????	\$1,089
Transitional Return Desk Left	30.0	24.0	36.0	24.0	TRL 2436 ????	\$421
Iransitional Return Desk Leit	30.0	24.0	42.0		TRL 2442 ????	\$461
	30.0	24.0	48.0		TRL 2448 ????	\$505
	30.0	24.0	60.0		TRL 2460 ????	\$602
ransitional Return Desk Right	24.0	30.0	36.0		TRR 2436 ???	\$421
ransitional Keturn Desk Kignt	24.0	30.0	42.0		TRR 2442 ????	
	24.0	30.0	48.0		TRR 2448 ????	\$461
					TRR 2440 ????	\$505
"D" Chanad Daninaula	24.0	30.0	60.0			\$602
"D" Shaped Peninsula	23.5	48.0			WP 4823 ????	\$457
	23.5	60.0			WP 6023 ????	\$521
	30.0	66.0			WP 3066 ????	\$652
((D)) Object 1 D	30.0	72.0	00.5		WP 3072 ????	\$663
"P" Shaped Peninsula Left	23.5	48.0	36.0		WPL 2348 ????	\$867
	23.5	60.0	36.0		WPL 2360 ????	\$969
	30.0	66.0	36.0		WPL 3066 ????	\$1,062
	30.0	72.0	36.0		WPL 3072 ????	\$1,070
"P" Shaped Peninsula Right	23.5	48.0			WPR 2348 ????	\$867
	23.5	60.0			WPR 2360 ????	\$969
	30.0	66.0			WPR 3066 ????	\$1,062
	30.0	72.0	I		WPR 3072 ????	\$1,070

All of Great Openings' Lateral Files feature Grade A construction, meeting or exceeding all applicable ANSI-BIFMA standards for durability and safety. A LIFETIME WARRANTY ensures outstanding long-lasting performance and after-sale support.

Steel Construction

- All-welded steel frame construction, formed in key areas for strength.
- •18 gauge inner frame, 20-22 gauge outer panels, cold rolled steel.

Locks

- Lateral Files include UM Series (#226-425), black-faced, master-keyed, core removable locks.
 Key-alike service is available.
- Cabinets are shipped with randomly-assigned keys and cores.
- Other lock and key series are available, including Haworth™ SL and Knoll™ K Series.
- Additional lock options and key-alike information is available in the Introduction.

Finish

 Great Openings' metal finishes are either an epoxy-polyester powder, electrostatically applied, or a high-solids baked enamel finish.

Counterweights

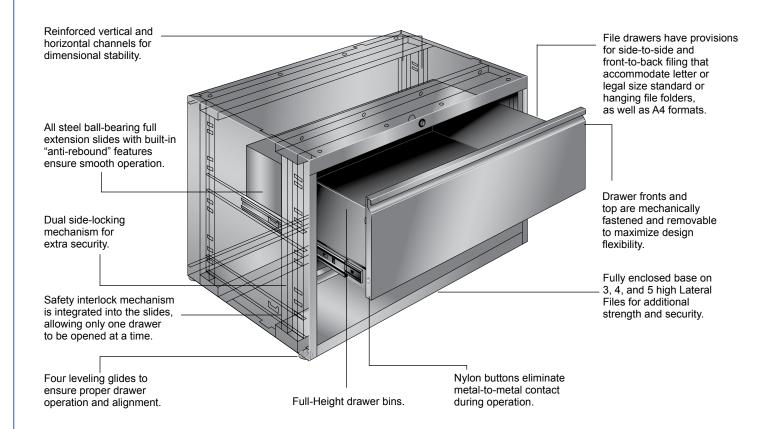
• Counterweights are required for 2, 3, 4 and 5 drawer files if not anchored or ganged to another file, and are sold separately.

Lateral File Drill Locators

• 2 small circles on side of each lateral, making it easy to drill and gang laterals together so that counterweights are not necessary.

Drawer Bin Specifications

- Standard lateral drawer bins are 16" deep, 9 1/2" high, and 26 5/8", 32 5/8", or 38 5/8" wide.
- Lateral File drawers are inset, and the vertical edge detail, (i.e., radiused vs. squared) applies to the cabinet itself.



Standard Lateral File

Locking freestanding lateral file accommodates letter, A4, and legal files.

Full extension steel ball-bearing slides, with safety interlock system that allows for only one drawer to open at a time.

Note that fronts are recessed inside the cabinet, while other WSS laterals on this page feature out-set, full-width fronts.

Counterweight is required for all lateral files if not anchored or ganged to another file, and must be purchased separately.

On five-high lateral files, the top opening is a door that flips-up to recede into the cabinet, with a roll-out shelf.

Lateral files include UM Series locks. Leveling glides allow for 7/8" height adjustment.

Lateral drawer load capacity:

30" drawer 70 lbs

36" drawer 85 lbs

42" drawer 100 lbs

				Drawer	Pkg	Pkg	
Н	D	W	Product #	Options	Wt	Cube	Price
27 3/4	17 3/8	30	RG ? 0101 ???	2 drawer	93 lb	11.8 ft	\$858
27 3/4	17 3/8	36	RG ? 0201 ???	2 drawer	108 lb	14.0 ft	\$953
27 3/4	17 3/8	42	RG ? 0301 ???	2 drawer	123 lb	16.2 ft	\$1,042
39 7/8	17 3/8	30	RG ? 0402 ???	3 drawer	129 lb	16.5 ft	\$1,126
39 7/8	17 3/8	36	RG ? 0502 ???	3 drawer	150 lb	19.6 ft	\$1,245
39 7/8	17 3/8	42	RG ? 0602 ???	3 drawer	171 lb	22.7 ft	\$1,359
52	17 3/8	30	RG ? 0703 ???	4 drawer	166 lb	21.3 ft	\$1,391
52	17 3/8	36	RG ? 0803 ???	4 drawer	192 lb	25.2 ft	\$1,534
52	17 3/8	42	RG ? 0903 ???	4 drawer	218 lb	29.1 ft	\$1,672
64 1/8	17 3/8	30	RG ? 1004 ???	5 drawer	202 lb	26.0 ft	\$1,819
64 1/8	17 3/8	36	RG ? 1104 ???	5 drawer	235 lb	31.0 ft	\$2,014
64 1/8	17 3/8	42	RG ? 1204 ???	5 drawer	268 lb	35.6 ft	\$2,208



27 3/4"





52"



Work Surface Supporting Lateral File

A cost effective workstation solution that eliminates the need for a lateral file top, counterweight and safety interlock while horizontally aligning with Great Openings pedestals and wardrobe towers.

A locking, work surface supporting unit featuring an open top with channels designed to mount underneath a work surface. Drawers include full extension, steel ball-bearing suspension and accommodate letter, A4 and legal files.

Horizontal lines of the cabinet base, drawer fronts, and lock facing match those of all other WSS products as well as GO's Wardrobe and Pedestal Towers.

Н	D	W	Product #	Drawer Options	Pkg Wt	Pkg Cube	Price
27 3/4	18 3/8	30 1/2	WL ? 0101 ???	2 drawer	80 lb	11.8 ft	\$800
27 3/4	18 3/8	36	WL ? 0201 ???	2 drawer	102 lb	14.0 ft	\$878
27 3/4	18 3/8	42	WL ? 0301 ???	2 drawer	115 lb	16.2 ft	\$935



36" Fronts not available:

B: S-9000

42" Fronts not available:

B: S-9000

P: Square "P"

Work Surface Supporting Full-Depth Lateral File

Full-depth file is 23 1/5" deep and includes a 21 1/3" deep drawer bin. Installed at the end of a desk run, it eliminates the need for a

Includes lock, full extension slides, and file bar to accommodate letter, A4, and legal files. May be configured to file side-to-side or front-to-back.

Horizontal lines of the cabinet base, drawer fronts. and lock facing match those of all other WSS products as well as GO's Wardrobe and Pedestal Towers.

Maximize filing capacity as follows: 23" unit: 20 1/4" w, 1 row filing, side-to-side 30" unit: 26 1/4" w, 2 rows filing, front-to-back 36" unit: 33 1/5" w, 2 rows filing, front-to-back

н	D	w	Product #	Drawer Options	Pkg Wt	Pkg Cube	Price
27 3/4	23 1/2	23 1/2	COL ? 9501 ???	2 drawer	106 lb	13.9	\$1,028
27 3/4	23 1/2	30	COL ? 9601 ???	2 drawer	128 lb	17.8	\$1,457
27 3/4	23 1/2	36	COL ? 9701 ???	2 drawer	139 lb	19.1	\$1,782

888-712-8582



Fronts not available:

B: S-9000

C: Radiused, Droop Loop

D: Radiused, Recessed

G: Radiused, Straight Loop

I: Radiused, "HW" N: Radiused, Satin Nickel

P: Square "P"

Lateral File/Storage Cabinet

Lateral file with file drawers and integrated double door storage cupboard includes two UM Series locks, keyed-alike.

For units that include 2-high cupboards, binder-height storage is available on one adjustable shelf. 3-high cupboard includes two adjustable shelves, which allow for binder-height storage on two shelves.

Full extension steel ball-bearing slides and safety interlock system allows for only one drawer to open at a time. No counterweight is necessary. Leveling glides allow for 7/8" height adjustment.

Please note: The inside clear height of the top lateral drawer is 1/2" shorter than that of a standard drawer.

Fronts not available: B: S-9000 I: Radiused, "HW"

When ordered with P: Square "P", the "P" pull will be used on drawers, and full width full pulls

2 drawer, 38" cupboard, 64 1/8"			3 drawer, 27" cupboard, 64 1/8"		3 drawer, 38			rawer, 27" pard, 76 1/4"
cupboan	u, 04 1/0		сирьоаги, 04-1/6	# 12"	pboard, 76 1 Cpbd	Pkg	Pkg	Jaiu, 70 1/4
Н	D	W	Product #	Drws	Ht	Wt	Cube	Price
52	17 3/8	30	RG ? 87 A8 ???	2 drawer	2-high	166 lb	22.0 ft	\$1,599
52	17 3/8	36	RG ? 88 A8 ???	2 drawer	2-high	181 lb	25.8 ft	\$1,902
52	17 3/8	42	RG ? 89 A8 ???	2 drawer	2-high	206 lb	28.6 ft	\$2,069
64 1/8	17 3/8	30	RG ? 5190 ???	2 drawer	3-high	188 lb	26.0 ft	\$1,911
64 1/8	17 3/8	36	RG ? 5290 ???	2 drawer	3-high	203 lb	30.8 ft	\$2,125
64 1/8	17 3/8	42	RG ? 5390 ???	2 drawer	3-high	234 lb	35.6 ft	\$2,342
64 1/8	17 3/8	30	RG ? 4889 ???	3 drawer	2-high	183 lb	26.0 ft	\$1,969
64 1/8	17 3/8	36	RG ? 4989 ???	3 drawer	2-high	212 lb	30.8 ft	\$2,187
64 1/8	17 3/8	42	RG ? 5089 ???	3 drawer	2-high	231 lb	35.6 ft	\$2,437
76 1/4	17 3/8	30	RG ? 5797 ???	3 drawer	3-high	206 lb	30.7 ft	\$2,279
76 1/4	17 3/8	36	RG ? 5897 ???	3 drawer	3-high	234 lb	36.4 ft	\$2,533
76 1/4	17 3/8	42	RG ? 5997 ???	3 drawer	3-high	260 lb	42.1 ft	\$2,821
76 1/4	17 3/8	30	RG ? 5498 ???	4 drawer	2-high	210 lb	30.7 ft	\$2,336
76 1/4	17 3/8	36	RG ? 5598 ???	4 drawer	2-high	230 lb	36.4 ft	\$2,598
76 1/4	17 3/8	42	RG ? 5698 ???	4 drawer	2-high	254 lb	42.1 ft	\$2,893

Lateral File/Open Shelves

Non-locking lateral file features file drawers and integrated open shelves.

For units that include 2-high open shelves, binder-height storage is available on one adjustable shelf. 3-high cupboard includes two 3/4" tall adjustable shelves, which allow for binder-height storage on two shelves.

Full extension steel ball-bearing slides and safety interlock system allows for only one drawer to open at a time. No counterweight is necessary.

Please note: The inside clear height of the top lateral drawer is 1/2" shorter than that of a standard drawer.

This unit is available with all of Great Openings' drawer front styles.

Shelf load capacities: 30" shelf: 90 lbs 36" shelf: 105 lbs 42" shelf: 125 lbs

Drawer load capacities: 30" drawer: 70 lbs 36" drawer: 85 lbs 42" drawer: 100 lbs

2 draw 38" shel 64 1/8	ves		3 drawer 27" shelves 64 1/8"		3 drawer " shelves 76 1/4"			4 drawer 38" shelves 76 1/4"
Н	D	w	Product #	# 12" Drws	Shelf Ht	Pkg Wt	Pkg Cube	Price
52	17 3/8	30	RG ? A4 B9 ???	2 drawer	2-high	159 lb	22.0 ft	\$1,497
52	17 3/8	36	RG ? A5 B9 ???	2 drawer	2-high	188 lb	25.8 ft	\$1,644
52	17 3/8	42	RG ? A6 B9 ???	2 drawer	2-high	199 lb	28.6 ft	\$1,812
64 1/8	17 3/8	30	RG ? 74 B2 ???	2 drawer	3-high	174 lb	26.0 ft	\$1,720
64 1/8	17 3/8	36	RG ? 75 B2 ???	2 drawer	3-high	200 lb	30.8 ft	\$1,933
64 1/8	17 3/8	42	RG ? 76 B2 ???	2 drawer	3-high	216 lb	35.6 ft	\$2,150
64 1/8	17 3/8	30	RG ? 77 B3 ???	3 drawer	2-high	168 lb	26.0 ft	\$1,810
64 1/8	17 3/8	36	RG ? 78 B3 ???	3 drawer	2-high	194 lb	30.8 ft	\$2,028
64 1/8	17 3/8	42	RG ? 79 B3 ???	3 drawer	2-high	212 lb	36.6 ft	\$2,277
76 1/4	17 3/8	30	RG ? 71 B1 ???	3 drawer	3-high	183 lb	30.7 ft	\$2,088
76 1/4	17 3/8	36	RG ? 72 B1 ???	3 drawer	3-high	206 lb	36.4 ft	\$2,342
76 1/4	17 3/8	42	RG ? 73 B1 ???	3 drawer	3-high	229 lb	42.1 ft	\$2,629
76 1/4	17 3/8	30	RG ? 63 B4 ???	4 drawer	2-high	179 lb	30.7 ft	\$2,177
76 1/4	17 3/8	36	RG ? 64 B4 ???	4 drawer	2-high	202 lb	36.4 ft	\$2,438
76 1/4	17 3/8	42	RG ? 65 B4 ???	4 drawer	2-high	224 lb	42.1 ft	\$2,733

12" Receding Door Lateral File With Roll-Out Shelves

Locking freestanding file that accommodates letter, A4, and legal files.

All doors flip-up and recede into the cabinet, revealing roll-out shelves on full extension steel ball-bearing slides.

Counterweights are required for all lateral files if not anchored or ganged to another file, and are sold separately.

12" Receding Door Lateral Files offer 10" inside usable shelf height.

Roll-out shelf load capacities:

30" shelf: 70 lbs 36" shelf: 85 lbs 42" shelf: 100 lbs



27 3/4'



39 7/8'





5-high 64 1/8"

н	D	14/	Draduct #	Cabinet	Pkg	Pkg	Drice
	U	W	Product #	Style	Wt	Cube	Price
27 3/4	17 3/8	30	RG ? 0142 ???	2 drawer	82 lb	11.8 ft	\$1,175
27 3/4	17 3/8	36	RG ? 0242 ???	2 drawer	104 lb	13.98 ft	\$1,368
27 3/4	17 3/8	42	RG ? 0342 ???	2 drawer	118 lb	16.2 ft	\$1,534
39 7/8	17 3/8	30	RG ? 0443 ???	3 drawer	96 lb	16.5 ft	\$1,653
39 7/8	17 3/8	36	RG ? 0543 ???	3 drawer	127 lb	19.6 ft	\$1,866
39 7/8	17 3/8	42	RG ? 0643 ???	3 drawer	158 lb	22.7 ft	\$2,086
52	17 3/8	30	RG ? 0744 ???	4 drawer	147 lb	21.3 ft	\$2,086
52	17 3/8	36	RG ? 0844 ???	4 drawer	171 lb	25.2 ft	\$2,370
52	17 3/8	42	RG ? 0944 ???	4 drawer	204 lb	29.1 ft	\$2,643
64 1/8	17 3/8	30	RG ? 1045 ???	5 drawer	181 lb	26.0 ft	\$2,550
64 1/8	17 3/8	36	RG ? 1145 ???	5 drawer	216 lb	30.8 ft	\$2,862
64 1/8	17 3/8	42	RG ? 1245 ???	5 drawer	238 lb	35.6 ft	\$3,193

15" Receding Door Lateral File With Fixed Shelves

Locking lateral files feature 15" opening heights, with 13" inside usable height for large binder storage.

All doors flip-up and recede into the cabinet, revealing fixed shelves with an inside depth of 15 3/4" that accommodates letter, A4, and legal files.

No counterweight is necessary, as all shelves are fixed.

Fixed shelf load capacities:

30" shelf: 90 lbs 36" shelf: 105 lbs 42" shelf: 125 lbs

Fronts not available:

B: S-9000

The 5-high 15" Receding Door Lateral is not available with any radiused door front style.



4-high 5-high 64 1/8" 79 3/8"

	Б.	10/	Donalis of #	Cabinet	Pkg	Pkg	Dates	
Н	D	W	Product #	Style	Wt	Cube	Price	
64 1/8	17 3/8	30	RG ? 1049 ???	4 drawer	178 lb	26.0 ft	\$1,594	
64 1/8	17 3/8	36	RG ? 1149 ???	4 drawer	213 lb	30.8 ft	\$1,773	
64 1/8	17 3/8	42	RG ? 1249 ???	4 drawer	228 lb	35.6 ft	\$1,952	
79 3/8	17 3/8	30	RG ? 1650 ???	5 drawer	186 lb	26.0 ft	\$1,959	
79 3/8	17 3/8	36	RG ? 1750 ???	5 drawer	220 lb	37.7 ft	\$2,179	
79 3/8	17 3/8	42	RG ? 1850 ???	5 drawer	238 lb	43.6 ft	\$2,397	

Over-File Unit

The Over-File Unit may be field-installed on top of any Great Openings lateral file to create additional overhead storage. It is not compatible with other manufacturers' lateral files.

Locking cabinet includes UM Series locks, and features two sliding doors.

Available with either radiused or square front vertical edges, to match with lateral file drawer front style.

The inside clear height of the OFU is 21", with one 3/4" tall adjustable shelf. This allows for binder height storage on one shelf. The inside clear depth is 15 5/8".



	Н	D	W	Product #	Style	Wt	Cube	Price	
	24 7/8	17 3/8	30	RGR 0132 ???	Radiused	98 lb	10.3 ft	\$910	
	24 7/8	17 3/8	36	RGR 0232 ???	Radiused	106 lb	12.2 ft	\$936	
	24 7/8	17 3/8	42	RGR 0332 ???	Radiused	114 lb	14.1 ft	\$962	
í	24 7/8	17 3/8	30	RGS 0132 ???	Square	98 lb	10.3 ft	\$910	ì
	24 7/8	17 3/8	36	RGS 0232 ???	Square	106 lb	12.2 ft	\$936	
	24 7/8	17 3/8	42	RGS 0332 ???	Square	114 lb	14.1 ft	\$962	

Cabinet

Pka

Pka

Lateral Files With 6" Drawers

Locking freestanding lateral file features 6" high drawers with an inside clearance of 5 5/8", which can accommodate compact disks stored spine-up.

Metal wire CD holders specially designed to fit into these 6" lateral drawers are sold separately (see below).

Full extension steel ball-bearing slides, with safety interlock system that allows for only one drawer to open at a time.

Counterweight is required for 2, 3, and 4-drawer files if not anchored or ganged to another file, and must be purchased separately.

Lateral files include UM Series locks. Leveling glides allow for 7/8" height adjustment.

Fronts not available:

- B: S-9000
- D: Radiused, Recessed
- F: Square, Recessed
- Radiused, "HW"
- P: Square, "P"



27 3/4" (4) 6" drawers



52' (8) 6" drawers



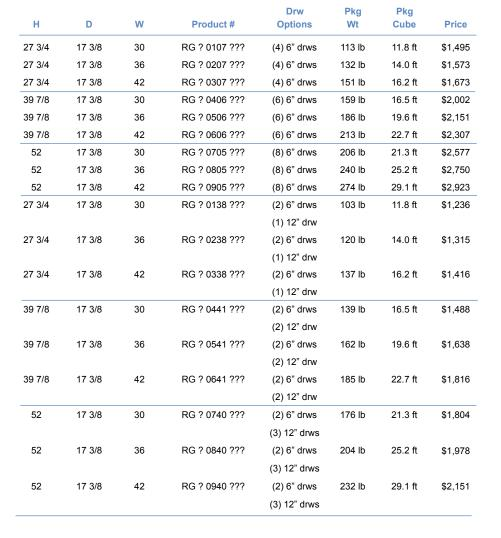
(2) 6" drawers (1) 12" drawer



39 7/8" (2) 6" drawers (2) 12" drawers



(2) 6" drawers (3) 12" drawers



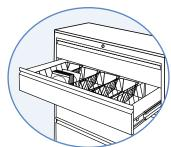


Product #

LCD 430

LCD 636

LCD 742



Pkg

Wt

4 lb

5 lb

5 lb

Pkg

Cube

1.6 ft

1.6 ft

1.6 ft

Price

\$93

\$145

\$163

Drw

Options

4 CD Racks

6 CD Racks

7 CD Racks

CD Racks



Designed to fit into our 6" tall lateral drawers, these black plastic-coated wire racks each hold 30 standard CD cases. Sold in sets of 4, 6 and 7 CD racks.

42" wide

Lateral Drw. Width:	#CD Racks
30" wide	4
36" wide	6

August, 2008

D

15 5/8

н

W

5 5/8

Security Bar-Lock



Any standard 2, 3, 4, and 5-high lateral file with 6" or 12" drawers may be upgraded to include full-height piano hinges on each front vertical edge, with one set of hinged horizontal security bars that will accommodate a keyed or combination pad lock.

Piano hinges and horizontal bars are 11 gauge metal, and welded in place. Pad lock is not included.

Bar-Lock lateral files require a 3-week lead time.

Product

Price

Add a "BL" as a suffix to the lateral product number Add \$418 to the list price of the lateral file.

\$460





Individual-Locking Drawer Lateral File



Any standard 2, 3, and 4-high lateral file with all 12" drawers may be upgraded to include individual security locks on each drawer.

Available on any Great Openings drawer front style.

Product

Price Per Drawer

Add an "RY" as a suffix to the lateral product number Add \$110 to the list price per drawer of the standard lateral file \$121

36" Lateral File Dome Top



Any 36" lateral file may be specified to include a metal dome top. Factory installed, it adds 5" to the height of the lateral file.

This accessory price will be added to the standard lateral file price.

Product

Price

Add a "DT" as a suffix to the lateral product number

\$432

Because the dome top carries a square front vertical edge, it is not recommended for use on cabinets that include radiused door and drawer fronts.

Lateral File Laminate Top



Any 30", 36", 42" Great Openings lateral file may be specified to include a laminate top with PVC edge band instead of the standard metal top.

Specify the standard GO laminate and edge; the top will be assembled prior to shipment.

This accessory price will be added to the standard lateral file price.

Product

Price

Add laminate color number as a suffix to the lateral product number

\$368

Because the laminate top carries a square front vertical edge, is not recommended for use on cabinets that include radiused door and drawer fronts.

Counterweight - Factory Installed

You may choose to have counterweights installed in the factory prior to shipment.

Product #	Package	Price
Add a "W"	2 drawer c-wt	\$247
suffix to the lateral file product number	3 drawer c-wt	\$178
, , , , , , , , , , , , , , , , , , , ,	4 drawer c-wt	\$127
	5 drawer c-wt	\$47

Counterweight - Sold Separately

In order to satisfy ANSI-BIFMA standards for stability, counterweights are required for all lateral files that include roll-out drawers or shelves

Fixed shelf lateral files do not require counterweights, nor do lateral files that are anchored to a wall or ganged together. See specific lateral file descriptions to determine counterweight requirements.

These counterweights are shipped separately to be installed at the worksite.

Product #	Package	Pkg Wt	Pkg Cube	Price
LFM 2200 19	2 drawer c-wt	45 lb	.7 ft	\$247
SME 2300 19	3 drawer c-wt	35 lb	.6 ft	\$178
SME 2400 19	4 drawer c-wt	25 lb	.6 ft	\$127
SME 2500 19	5 drawer c-wt	10 lb	.6 ft	\$47

File Conversion Bar

Lateral file conversion bars make it possible to file documents from front-to-back in the drawer.

Product #	Package	Pkg Wt	Pkg Cube	Price	
LME 4500 19	(package of 4)	2 lb	.8 ft	\$25	

"How many lateral file conversion bars do I need?"

30" wide lateral

- 2 conversion bars per drawer for letter size filing
- not recommended for legal size filing

36" wide lateral

- 2 conversion bars per drawer for letter size filing
- 2 conversion bars per drawer for legal size filing

42" wide lateral

- 4 conversion bars per drawer for letter size filing
- 2 conversion bars per drawer for legal size filing

(Please note that you will have significant unoccupied space when filing legal size documents.)

Double Wall Drawer Front Upgrade



Lateral files may be upgraded to include a metal close-out plate fastened behind the drawer front, with sound-absorbing corrugated material inserted between. Provides a quieter, heavier feel when opening and closing the drawer.

Not available on 15" flipper doors, nor on the following standard lateral fronts:

- A: Full Pull
- B: S-9000 Pull
- D: Radiused, Recessed Pull
- F: Square, Recessed Pull

Product # **Price** Add "U" suffix to the \$55 Price per drawer product number.

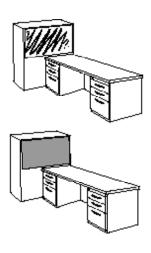
Lateral File Magnetic Dry Erase & Tack Boards

Both Dry Erase Board (eraser and markers included) and Tack Board attaches magnetically to the back of any lateral file.

Boards are designed to span from the top of an adjacent work surface to the top of the lateral file.

When ordering Tack Boards, specify fabric choice.

Product	Product Use	Н	W	Product #	Price
Dry Erase Board	On back of 4-high, 36" wide lat	22"	35 3/4"	MMB 3622	\$299
	On back of 4-high, 42" wide lat	22	41 3/4"	MMB 4222	\$330
Tack Board	On back of 4-high, 36" wide lat	22"	35 3/4"	MTB 4 3622 ??	\$290
	On back of 4-high, 42" wide lat	22	41 3/4"	MTB 4 4222 ??	\$317
	On back of 5-high, 36" wide lat	35 1/4"	35 3/4"	MTB 5 3635 ??	\$407
	On back of 5-high, 42" wide lat	41 1/4"	41 3/4"	MTB 5 4241 ??	\$455



Magnetic Dividers



Black magnetic dividers are 7.5" tall and 8" wide, with a 4" base. Magnet is 7 7/8" x 3".

Appropriate for use on any lateral file drawer or shelf, bookcase, overstorage hutch, double door storage cabinet, overhead storage cabinet or overhead shelf.

Product #	Package	Pkg Wt	Pkg Cube	Price
LFM 300 30	(package of 3)	4.0 lb	2 ft	\$59

Magnetic Labels



Magnetic labels adhere to any metal surface to identify drawer contents. Labels consist of 3" x 1" clear plastic sleeve, with card stock insert.

Product #	Package	Pkg Wt	Pkg Cube	Price
TGOX 000 11	(package of 10)	N/A	N/A	\$20

All of Great Openings' pedestals feature Grade A construction, meeting or exceeding all applicable ANSI-BIFMA standards for durability and safety. A LIFETIME WARRANTY ensures outstanding long-lasting performance and after-sale support.

Steel Construction

- All-welded steel frame construction, formed in key areas for strength.
- Inner top and side panels consist of 18 21 gauge cold-rolled steel.
- Outer wrapper and drawer bin are 22 gauge, drawer fronts are 20 gauge steel.

Locks

- Pedestals include UM Series (#226-425), black-faced, master-keyed, core removable locks.
- Cabinets are shipped with randomly-assigned keys and cores.
- For key-alike requests, we will ship specific core numbers to you separately.
- Other lock and key series are available, including Haworth™ SL and Knoll™ K series.
- Additional lock option and key-alike information is available in the Introduction.

Finish

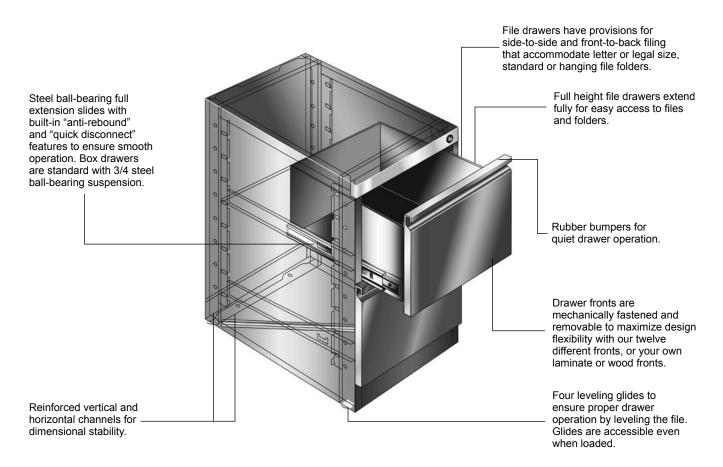
 Great Openings' metal finishes are either an epoxy polyester powder, electrostatically applied, or a high-solids baked enamel paint finish.

Counterweights

- Freestanding, mobile and cushion peds are shipped with a counterweight installed.
- Counterweights are not necessary for work surface supporting and hanging pedestals.
- Freestanding desking pedestals include a counterweight installed to ensure desk stability.

Accessories

6" drawer dividers, 12" drawer dividers that allow for side-to-side filing, and pencil trays are sold separately.



Work Surface Supporting Pedestal



box/box/file

Locking metal pedestal supports work surfaces. UM Series locks included.

Box drawers include 3/4" extension steel ball-bearing slides, file drawers include full extension slides

Herman Miller AO™ and Q System™ pedestal brackets are available. Call Customer Service for details.

> Special 27" height pedestals accommodate low profile work surfaces. Leveling glides allow for 1 5/8" adjustment.

н	D	W	Product #	Drawer Options	Pkg Wt	Pkg Cube	Price
27 3/4	17 7/8	15 1/4	EL ? 2909 ???	file/file	51 lb	7.2 ft	\$539
			EL ? 2911 ???	box/box/file	53 lb	7.2 ft	\$585
27 3/4	21 7/8	15 1/4	EL ? 3009 ???	file/file	56 lb	8.6 ft	\$545
			EL ? 3011 ???	box/box/file	59 lb	8.6 ft	\$597
27 3/4	27 7/8	15 1/4	EL ? 3109 ???	file/file	67 lb	10.6 ft	\$620
			EL ? 3111 ???	box/box/file	70 lb	10.6 ft	\$649
27	21 7/8	15 1/4	EL ? 3309 ???	file/file	55 lb	8.4 ft	\$568
			EL ? 3311 ???	box/box/file	58 lb	8.4 ft	\$627

Work Surface Supporting FileCenter



A locking, work surface supporting unit that combines pedestal and lateral file features in one

Includes 3/4 extension steel ball-bearing slides on box drawers, full extension slides on file drawers.

Н	D	W	Product #	Style	Wt	Cube	Price
27 3/4	18 3/8	30 1/2	WL ? 0102 ???	12"/12"/30"	95 lb	11.8 ft	\$1,034
27 3/4	18 3/8	30 1/2	WL ? 0103 ???	6"/6"/12"/30"	105 lb	11.8 ft	\$1,082

6-6-12-30

Pedestal Locker



hinge on left

Work Surface Supporting pedestal includes hinged cupboard door, which may hinge on the right or left.

One adjustable shelf is included, which allows for binder height storage on either the top or bottom, but not both at once.

Internal Pedestal Locker dimensions: inside usable height is 23" inside usable depth is 17" or 21".

н	D	w	Product #	Hinge Orientation	Pkg Wt	Pkg Cube	Price
27 3/4	17 7/8	15 1/4	CPRU ? 2717 ???	right	48 lb	7.2 ft	\$611
27 3/4	21 7/8	15 1/4	CPRU ? 2721 ???	right	52 lb	8.6 ft	\$624
27 3/4	17 7/8	15 1/4	CPLU ? 2717 ???	left	48 lb	7.2 ft	\$611
27 3/4	21 7/8	15 1/4	CPLU ? 2721 ???	left	52 lb	8.6 ft	\$624

Fronts not available:

B: S-9000 I: Radiused, "HW"

P: Square, "P"

Hanging Pedestal



Locking metal pedestal hangs from work surface

Box drawers include 3/4 extension steel ball-bearing slides, file drawers include full extension slides. A UM Series lock is included.

The Hanging Pedestal includes a quick-mount system with fasteners for easy installation.

Н	D	W	Product #	Options	Wt	Cube	Price	
19 3/8	17 7/8	15 1/4	EL ? 0503 ???	box/file	40 lb	5.3 ft	\$395	
19 3/8	21 7/8	15 1/4	EL ? 0603 ???	box/file	43 lb	5.3 ft	\$406	
25	21 7/8	15 1/4	EL ? 1211 ???	box/box/file	52 lb	8.6 ft	\$590	
25	21 7/8	15 1/4	EL ? 1209 ???	file/file	52 lb	8.6 ft	\$540	

Pkg

Drawer

Pkg

Dka

Pka

Dka

Pka

Mobile Pedestal



Mobile locking pedestal with counterweight. A UM Series lock included.

Box drawers include 3/4" extension steel ball-bearing slides, file drawers include full extension slides.

Four black plastic casters, two locking and two non-locking, are included.

Special 21 3/8" height mobile pedestals will store underneath work surfaces for out-of-the way, easily accessible storage.

Н	D	W	Product #	Options	Wt	Cube	Price
27 1/8	18 7/8	15 1/4	EL ? 2009 ???	file/file	60 lb	7.0 ft	\$593
			EL ? 2011 ???	box/box/file	64 lb	7.0 ft	\$655
27 1/8	21 7/8	15 1/4	EL ? 2109 ???	file/file	68 lb	8.0 ft	\$601
			EL ? 2111 ???	box/box/file	73 lb	8.0 ft	\$661
27 1/8	27 7/8	15 1/4	EL ? 2209 ???	file/file	79 lb	10.0 ft	\$671
			EI ? 2211 ???	box/box/file	85 lb	10.0 ft	\$707
21 3/8	18 7/8	15 1/4	El ? 1403 ???	box/file	54 lb	5.6 ft	\$544
21 3/8	21 7/8	15 1/4	El ? 1503 ???	box/file	63 lb	6.3 ft	\$556
21 3/8	27 7/8	15 1/4	El ? 1603 ???	box/file	73 lb	7.8 ft	\$604



box/file

box/box/file

Pencil/Box/File Mobile Pedestal



Identical in structure to our mobile pedestal (shown above), with a 3" pencil drawer on top.

Pencil and box drawers include 3/4" extension steel ball-bearing slides. Inside height of the 3" drawer is 1 3/4"

н	D	W	Product #	Drawer Options	Pkg Wt	Pkg Cube	Price
24 1/8	18 7/8	15 1/4	EL ? 1719 ???	pencil/box/file	63 lb	6.1 ft	\$649
24 1/8	21 7/8	15 1/4	EL ? 1819 ???	pencil/box/file	71 lb	6.1 ft	\$673

Fronts not available:

- B: S-9000 Pull
- C: Radiused, Droop Loop
- D: Radiused, Recessed Pull
- F: Square, Recessed Pull
- I: Radiused, "HW" Pull
- P: Square, "P" Pull

Cushion Mobile Pedestal



Mobile locking metal pedestal with counterweight features a 1 1/2" cushion attached via dual-lock.

Includes a satin nickel "pull handle"

Available with either black or translucent casters.

Н	D	W	Product #	Style	Wt	Cube	Price	
23	18 7/8	15 1/4	U ? 1403 ??? N	black	60 lb	5.9 ft	\$758	
23	21 7/8	15 1/4	U ? 1503 ??? N	black	70 lb	6.6 ft	\$771	
23	18 7/8	15 1/4	T ? 1403 ??? N	translucent	60 lb	5.9 ft	\$869	
23	21 7/8	15 1/4	T ? 1503 ??? N	translucent	70 lb	6.6 ft	\$881	



Translucent Caster

Cushion Mobile FileCenter



Mobile locking metal FileCenter with counterweight features translucent casters, two box drawers combined with lateral file drawer and 1 1/2" cushion attached via dual-lock.

Н	D	W	Product #	Style	Wt	Cube	Price
24 3/4	18 3/8	30 1/2	FL ? 0111 ???	translucent	120 lb	12.2 ft	\$1,863

Caster

How to Order Cushion Fabric:

Please specify fabric choice on your purchase order (see inside front cover for options). Label your COM fabric with the purchase order number, fabric name, and yardage amount. Lead-time is ten days upon receipt of fabric. Ship COM fabric to: Great Openings, 3390 Broadmoor SE, Suite A, Grand Rapids, MI 49512, 888-429-5511. Call Great Openings Customer Service for additional information.

For Cushion Pedestal, COM: When ordering fewer than 10 units, plan on 1 linear yard of 54" fabric per unit is required. When ordering more than 10 units, 1 linear yard of 54" fabric per 2 units is required. Fabric grain will run front-to-back.

For Cushion FileCenter, COM: When ordering fewer than 10 units, 1 linear yard of 54" fabric per unit is required. When ordering more than 10 units, .75 linear yard of 54" fabric per 1 unit is required. Fabric grain will run front-to-back.

Freestanding Pedestal



file/file

box/box/file

Stationary locking metal pedestal with counterweight. A UM Series lock is included.

Box drawers include 3/4 extension steel ball-bearing slides, file drawers include full extension slides.

Leveling glides allow for 1 5/8" adjustment.

н	D	W	Product #	Options Options	Pkg Wt	Cube	Price	
27 3/4	18 7/8	15 1/4	EL ? 6109 ???	file/file	68 lb	7.6 ft	\$551	
			EL ? 6111 ???	box/box/file	70 lb	7.6 ft	\$599	
27 3/4	21 7/8	15 1/4	EL ? 5109 ???	file/file	74 lb	8.6 ft	\$566	
			EL ? 5111 ???	box/box/file	76 lb	8.6 ft	\$617	
27 3/4	27 7/8	15 1/4	EL ? 5309 ???	file/file	83 lb	10.6 ft	\$637	
			El ? 5311 ???	box/box/file	86 lb	10.6 ft	\$691	

Freestanding FileCenter With Metal Top



12-12-30



Freestanding FileCenter features a metal top. Safety interlock and counterweight ensures

Horizontal lines match up with those of all work surface supporting pedestals and lateral files.

Box drawers include 3/4" extension steel ball-bearing slides, file drawers include full extension slides.

Leveling glides allow for 1 5/8" adjustment.

Н	D	W	Product #	Cabinet Style	Pkg Wt	Pkg Cube	Price	
28 3/8	18 3/8	30 1/2	WL ? 0102 ??? T	12"/12"/30"	109 lb	11.8 ft	\$1,334	
			WL ? 0103 ??? T	6"/6"/12"/30"	119 lb	11.8 ft	\$1.414	

Freestanding FileCenter With Laminate Top



12-12-30



Freestanding FileCenter features a laminate top of your choice.

Safety interlock and counterweight ensures

Please specify laminate choice by inserting laminate designators as the final two digits in the product number (after the cabinet color designators).

See the inside cover of this price book for laminate options and details.

Н	D	W	Product #	Style	Wt	Cube	Price
29	18 3/8	30 1/2	WL ? 0102 ??? ??	12"/12"/30"	109 lb	11.8 ft	\$1,764
			WL 2 0103 222 22	6"/6"/12"/30"	119 lh	11 8 ft	\$1.833

Cahinet

Dka

Dka

Because the laminate top carries a square front vertical edge, is not recommended for use on cabinets that include radiused door and drawer fronts.

Pedestal Accessory Package Installed Prior to Shipment



Black plastic pencil tray includes 4 compartments and sits on top of drawer bin sides.



Black plastic drawer dividers snap in place. The 12" drawer divider may also be used as a file conversion bar for side-to-side filing.



Accessory package prices will be added to the standard pedestal prices.

Description	Product #	Options	Price	
File/file pedestals will include two 12" drawer dividers.	Add "A" as a suffix to the product number.	file/file	\$25	
Box/box/file will include two 6" drawer dividers, one 12" drawer divider, and one pencil tray.	Add "A" as a suffix to the product number.	box/box/file	\$43	
Box/file will include one 6" divider, one 12" divider and one pencil tray.	Add "A" as a suffix to the product number.	box/file	\$35	

Pedestal Accessories - Sold Separately

Individual pedestal accessories, described above, are packaged and sold separately.

Description	Product #	Options	Price
Pencil Tray	VMEX 000 29-1	Single pencil tray	\$13
6" Drawer Divider	ECOX 1070-1	Single box drawer divider	\$10
12" Drawer Divider	ECOX 1071-1	Single file drawer divider	\$13

Security Pedestal Upgrade



Any Great Openings pedestal may be converted to a security unit by adding a lock to each drawer and a security shelf between each drawer.

This (non-UM) specially-designed double-bit security lock is conical in shape and chrome plated. Please call our Customer Service for lead-time information.

Security pedestal upgrade prices will be added to the standard pedestal price.

Not available in the following front styles:

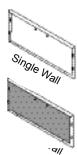
I: Radiused, "HW" Pull

B: S-9000

P: Square, "P" Pull

Description	Product #	Options	Price	
Security Pedestal Upgrade	Add "EY" as a suffix to the product number.	file/file	\$215	
	Add "EY" as a suffix to the product number.	box/box/file	\$429	

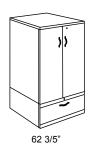
Double Wall Drawer Front Upgrade



Any drawer front may be upgraded from single to double wall construction for increased closure sound dampening.

Double Wall front upgrade prices will be added to the standard drawer price.

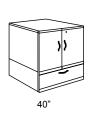
Description	Product #	Options	Price
Double Wall Front Upgrade	Add "U" as a suffix to the product number.	Price per drawer	\$13











Modular Towers

Manufactured as two separate cabinets, these units may be rotated 180 degrees in the field.

The bottom module features either one or two full-width, full-depth lateral file drawers. The top module features double door storage with adjustable shelves. Both cabinets lock independently.

Drawers are 20 1/2" wide x 21 1/3" deep, and will accommodate one row of letter, A4 or legal filing, either side-to-side or front-to-back

Available both as freestanding (with 1 5/8" leveling glides) and mobile (with 75mm black casters).

Horizontal lines of the cabinet base, drawer fronts and lock facing match those of all other WSS products as well as GO's Wardrobe and Pedestal Towers.

Fronts not available:

- B: S-9000
- C: Radiused, Droop Loop
- D: Radiused, Recessed
- G: Radiused, Straight Loop
- N: Radiused, Satin Nickel
- I: Radiused, "HW" Pull P: Square, "P" Pull

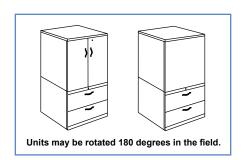
Н	D	w	Freestanding or Mobile	Drawer(s) on Bottom	Cupboard on Top	Product #	Price
62 3/5	23 1/2	23 1/2	Freestanding Freestanding	1 file drawer 2 file drawers	4-high d-door storage 3-high d-door storage	COL ? 94 C9 ??? COL ? 94 90 ???	\$2,602 \$2,684
51 1/4	23 1/2	23 1/2	Freestanding Freestanding	1 file drawer 2 file drawers	3-high d-door storage 2-high d-door storage	COL ? 93 C8 ??? COL ? 93 C7 ???	\$2,354 \$2,437
40	23 1/2	23 1/2	Freestanding	1 file drawer	2-high d-door storage	COL ? 92 C6 ???	\$2,107







Н	D	W	Freestanding or Mobile	Drawer(s) on Bottom	Cupboard on Top	Product #	Price
55 1/4	23 1/2	23 1/2	Mobile Mobile	1 file drawer 2 file drawers	3-high d-door storage 2-high d-door storage	COM ? 93 C8 ??? COM ? 93 C7 ???	\$2,519 \$2,602
44	23 1/2	23 1/2	Mobile	1 file drawer	2-high d-door storage	COM ? 92 C6 ???	\$2,272









Full Depth Wardrobe Towers

Cabinets are 23 1/5" deep to accommodate coat hangers on side-to-side coat rod. Available both as freestanding (with 1 5/8" leveling glides) and mobile (with 75mm black casters).

Inside cabinet features a side-to-side coat rod located 4" from the top.

Horizontal lines of the cabinet base, doors and top match those of all other WSS products as well as GO's Wardrobe and Pedestal Towers.

Fronts not available:

B: S-9000

C: Radiused, Droop Loop

D: Radiused, Recessed

G: Radiused, Straight Loop

N: Radiused, Satin Nickel

I: Radiused, "HW" Pull

P: Square, "P" Pull

Н	D	W	or Mobile	Product #	Price
62 3/5	23 1/2	23 1/2	Freestanding	COL ? 94 73 ???	\$1,710
51 1/4	23 1/2	23 1/2	Freestanding	COL ? 93 73 ???	\$1,490
40	23 1/2	23 1/2	Freestanding	COL ? 92 73 ???	\$1,298





н	H D W		Freestanding or Mobile	Product #	oduct # Price		
55 1/4	23 1/2	23 1/2	Mobile	COM ? 93 73 ???	\$1,655		
44	23 1/2	23 1/2	Mobile	COM ? 92 73 ???	\$1,463		

Wardrobe Dome Top



Metal dome top fits on any 23 1/2" x 23 1/2" wardrobe storage tower. Factory installed, it adds 5" to the height of the tower.



Available with either a solid metal top ("DT") or an insert of 1/16" translucent non-glare acrylic ("TL").

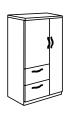
This accessory price will be added to the standard wardrobe price.

Product #	Options	Price
Add a "DT" as a suffix to the product number.	Metal	\$361
Add a "TL" as a suffix to the product number.	Translucent	\$443

Because the dome top carries a square front vertical edge, it is not recommended for use on cabinets that include radiused door and drawer fronts.

The dome top is not available for Pedestal Towers.

Cupboard Wardrobe Tower



Locking wardrobe includes a full height coat closet and cupboard with adjustable shelves. Coat closet includes a side-to-side coat rod.

Safety interlock feature allows only one drawer to open at a time. A single UM Series lock captures all doors and drawers.

All drawers include full extension steel ball-bearing slides.

Inner dimensions of coat closet: 7 1/2" wide x 22 3/4" deep. Inner dimensions of the cupboard: 14" wide x 22 3/4" deep.

Fronts not available: B: S-9000 front I: Radiused Front "HW"

When ordered with P: Square "P", the "P" pull will be used on drawers and full width "classic" pulls on doors.





Coat Door Left

D

23 1/2

w

23 1/2



Product #



Coat Door Right

Caster

black

Mobile Cupboard Wardrobe Tower

Н

56

44

Locking wardrobe includes a full height coat closet and cupboard with adjustable shelves. Coat closet includes a side-to-side coat rod

Safety interlock feature allows only one drawer to open at a time. A single UM Series lock captures all doors and drawers.

All drawers include full extension steel ball-bearing slides.

Includes black plastic casters, two locking and two non-locking. or four non-locking transluscent casters, and a single UM Series lock that captures all drawers and doors.

7 1/2" wide x 22 3/4" deep. Inner dimensions of coat closet: Inner dimensions of the cupboard: 14" wide x 22 3/4" deep.

Fronts not available: B: S-9000 front I: Radiused Front "HW"

When ordered with P: Square "P", the "P" pull will be used on drawers and full width "classic" pulls on doors.



Coat

Door

left

Drawer

Options





Coat Door Right

Coat Door Right

Pkg

Cube

Price

\$2,184

\$2,184

\$2 482

\$2.482

\$2.005

\$2,005

\$2,108

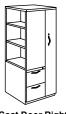
\$2,108

Pka

Wt

170 lb

Bookcase Wardrobe Towers



Coat Door Right

641/8" tower includes a full height coat closet and sideaccess bookcase with two adjustable shelves.

52" tower includes a full height coat closet and side-access bookcase with one adjustable shelf. Bookcase shelf load capacity is 60 lbs.

Two key-alike locks are included: one for the coat door, and one for the pedestal drawers. Coat closet includes a two-pronged coat hook.

Box drawers include full extension and file drawers include full extension steel ball-bearing slides. Inner dimensions of the coat closet: 7 1/2" wide x 22 3/4" deep.

Inner dimensions of the bookcase: 21 1/2" wide x 15" deep.

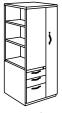
Fronts not available:

B: S-9000 front

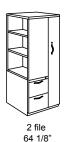
I: Radiused Front "HW"

When ordered with the P: Square Front, the "P" Pull will be used on drawers, and full width "classic" pull on the doors.

Н	D	W	Product #	Coat Door	Drawer Options	Pkg Wt	Pkg Cube	Price
64 1/8	23 1/2	23 1/2	LG ? 1909 ???	left	file/file	166 lb	25.7 ft	\$2,214
			LG ? 1911???	left	box/box/file	169 lb	25.7 ft	\$2,285
64 1/8	23 1/2	23 1/2	MG ? 1909 ???	right	file/file	166 lb	25.7 ft	\$2,214
			MG ? 1911???	right	box/box/file	169 lb	25.7 ft	\$2,285
52	23 1/2	23 1/2	LG ? 2009 ???	left	file/file	159 lb	21.0 ft	\$2,036
			LG ? 2011 ???	left	box/box/file	162 lb	21.0 ft	\$2,108
52	23 1/2	23 1/2	MG ? 2009 ???	right	file/file	159 lb	21.0 ft	\$2,036
			MG ? 2011 ???	right	box/box/file	162 lb	21.0 ft	\$2,108



2 box 1 file 64 1/8"







\$202



Magnetic Tack Board

Order Magnetic Tack Boards and Dry Erase Boards (eraser and markers included) for Bookcase Towers and Pedestal Towers: For 64" High Towers: 14.5 X 36 Tack Board (specify fabric) MTB 1436 ?? \$189

For 52" High Towers:

14.5 X 36 Dry Erase Board

14.5 X 24 Tack Board (specify fabric) MTB 1424 ?? \$152 14.5 X 24 Dry Erase Board MMB 1424 \$173

MMB 1436

Work Surface Supporting Bracket



Bracket extends from the bookcase side of any Wardrobe Storage Tower with Side Bookcase or any Pedestal Tower to support a work surface at 27 3/4" height.

Black metal bracket is 17" wide and extends 3" out from the side of the tower. Three mounting holes are included for work surface

Work Surface Support Brackets are factory installed.

Product #	Price
Add an "R" as a suffix to the wardrobe or pedestal tower product number.	\$59

Wardrobe Dome Top



Metal dome top fits on any 23 1/2" x 23 1/2" wardrobe storage tower. Factory installed, it adds 5" to the height of the tower.



Available with either a solid metal top ("DT") or an insert of 1/16" translucent non-glare acrylic ("TL").

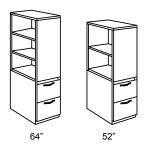
This accessory price will be added to the standard wardrobe price.

Product #	Options	Price
Add a "DT" as a suffix to the product number.	Metal	\$361
Add a "TL" as a suffix to the product number.	Translucent	\$443

Because the dome top carries a square front vertical edge, it is not recommended for use on cabinets that include radiused door and drawer fronts.

The dome top is not available for Pedestal Towers.

Pedestal Tower with Side Bookcase



Stationary locking metal pedestal with side-access bookcase on top. Bookcase module features 2 adjustable shelves in the 64 1/8" unit, and one adjustable shelf in the 52" unit

All drawers include full extension steel ball-bearing slides.

Inner dimensions of the bookcase: 21 1/5" wide x 15" deep.
The 64 1/8" unit includes 34 3/8" bookcase clear height. The 52" unit includes 22 3/8" bookcase clear height.

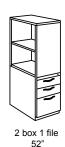
The front vertical edge of the bookcase will be either radiused or squared, depending on which drawer front is ordered.

н	D	w	Product #	Bookcase Facing	Drawer Options	Pkg Wt	Pkg Cube	Price
64 1/8	23 1/2	15 1/4	BL ? 6409 ???	left	2 file drawers	90 lb	17.3 ft	\$1,142
			BL ? 6411 ???	left	2 box/1 file drawer	95 lb	17.3 ft	\$1,190
64 1/8	23 1/2	15 1/4	BR ? 6409 ???	right	2 file drawers	90 lb	17.3 ft	\$1,142
			BR ? 6411 ???	right	2 box/1 file drawer	95 lb	17.3 ft	\$1,190
52	23 1/2	15 1/4	BL ? 5209 ???	left	2 file drawers	85 lb	14.2 ft	\$1,119
			BL ? 5211 ???	left	2 box/1 file drawer	90 lb	14.2 ft	\$1,154
52	23 1/2	15 1/4	BR ? 5209 ???	right	2 file drawers	85 lb	14.2 ft	\$1,119
			BR ? 5211 ???	right	2 box/1 file drawer	90 lb	14.2 ft	\$1,154







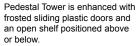


Bookcase Facing Left

Pedestal Tower with Slide-By Doors







Translucent plastic doors are 1/4" thick and glide side-to-side on aluminum sliding tracks.

Cupboard module features two adjustable shelves in the 64 1/8" unit. and one adjustable shelf in the 52" unit.

Open shelf is 7 5/8" tall, 15" deep and 21 1/2" wide. When positioned on top of the tower, shelf is open on top with full-height sides.

Adjustable shelf load capacity is 60 lbs.

ı	н	D	w	Product #	Bookcase Facing	Open Shelf On	Drawer Options	Pkg Wt	Pkg Cube	Price
	64 1/8	23 1/2	15 1/4	LSD PST 64 ? 09	left	top	2 file drawers	90 lb	17.3 ft	\$1,575
				LSD PST 64 ? 11	left	top	2 box/1 file drawer	95 lb	17.3 ft	\$1,620
	64 1/8	23 1/2	15 1/4	LSD PSB 64 ? 09	left	bottom	2 file drawers	90 lb	17.3 ft	\$1,575
				LSD PSB 64 ? 11	left	bottom	2 box/1 file drawer	95 lb	17.3 ft	\$1,620
	64 1/8	23 1/2	15 1/4	RSD PST 64 ? 09	right	top	2 file drawers	90 lb	17.3 ft	\$1,575
l				RSD PST 64 ? 11	right	top	2 box/1 file drawer	95 lb	17.3 ft	\$1,620
	64 1/8	23 1/2	15 1/4	RSD PSB 64 ? 09	right	bottom	2 file drawers	90 lb	17.3 ft	\$1,575
				RSD PSB 64 ? 11	right	bottom	2 box/1 file drawer	95 lb	17.3 ft	\$1,620
	52	23 1/2	15 1/4	LSD PST 52 ? 09	left	top	2 file drawers	85 lb	14.2 ft	\$1,492
				LSD PST 52 ? 11	left	top	2 box/1 file drawer	90 lb	14.2 ft	\$1,527
	52	23 1/2	15 1/4	LSD PSB 52 ? 09	left	bottom	2 file drawers	85 lb	14.2 ft	\$1,492
				LSD PSB 52 ? 11	left	bottom	2 box/1 file drawer	90 lb	14.2 ft	\$1,527
	52	23 1/2	15 1/4	RSD PST 52 ? 09	right	top	2 file drawers	85 lb	14.2 ft	\$1,492
t.				RSD PST 52 ? 11	right	top	2 box/1 file drawer	90 lb	14.2 ft	\$1,527
٠.	52	23 1/2	15 1/4	RSD PSB 52 ? 09	right	bottom	2 file drawers	85 lb	14.2 ft	\$1,492
				RSD PSB 52 ? 11	right	bottom	2 box/1 file drawer	90 lb	14.2 ft	\$1,527





Pkg

Pkg

Radiused Front Bookcase



Radiused

Edge

Metal, double-walled bookcase will accommodate binder-height storage in each compartment.

Bookcase is available with either a radiused or square outside front vertical edge, and shelves are adjustable on 1/2" increments. Leveling glides allow for 5/8" height adjustment.

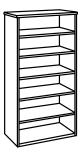
The bookcase top is mechanically fastened to the cabinet, rather than welded, so that the user may substitute a wood or laminate top at the worksite.

Shelf load capacities: 30" shelf: 70 lbs 36" shelf: 85 lbs 42" shelf: 100 lbs

н	D	W	Decided the				
		**	Product #	Description	Wt	Cube	Price
28	13 3/8	30	BGR 3027 ???	2-high bookcase	55 lb	10.0 ft	\$583
28	13 3/8	36	BGR 3627 ???	1 adjustable shelf	67 lb	11.3 ft	\$608
28	13 3/8	42	BGR 4227 ???		79 lb	13.0 ft	\$640
41	13 3/8	30	BGR 3039 ???	3-high bookcase	70 lb	13.6 ft	\$672
41	13 3/8	36	BGR 3639 ???	2 adjustable shelves	82 lb	16.1 ft	\$696
41	13 3/8	42	BGR 4239 ???		94 lb	18.6 ft	\$730
53 3/8	13 3/8	30	BGR 3052 ???	4-high bookcase	90 lb	17.3 ft	\$731
53 3/8	13 3/8	36	BGR 3652 ???	3 adjustable shelves	102 lb	20.5 ft	\$760
53 3/8	13 3/8	42	BGR 4252 ???		114 lb	23.7 ft	\$791
66 3/8	13 3/8	30	BGR 3064 ???	5-high bookcase	106 lb	21.3 ft	\$817
66 3/8	13 3/8	36	BGR 3664 ???	4 adjustable shelves	118 lb	25.3 ft	\$843
66 3/8	13 3/8	42	BGR 4264 ???		130 lb	29.2 ft	\$877
79 3/8	13 3/8	30	BGR 3076 ???	6-high bookcase	122 lb	25.4 ft	\$887
79 3/8	13 3/8	36	BGR 3676 ???	5 adjustable shelves	134 lb	30.1 ft	\$912
79 3/8	13 3/8	42	BGR 4276???		146 lb	34.7 ft	\$945
	ditonal She		BK 0700	Additional 30" shelf	9.0 lb	1.5 ft	\$57
note. ea	ach shelf is	ı läll.	BK 0800	Additional 36" shelf	9.0 lb	1.5 ft	\$57
			BK 0900	Additional 42" shelf	9.0 lb	1.5 ft	\$57

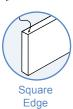


Square Front Bookcase



Same bookcase as described above, but with square outside front vertical edges.

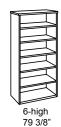
Shelf load capacities: 30" shelf: 70 lbs 36" shelf: 85 lbs 42" shelf: 100 lbs











Н	D	w	Product #	Description	Pkg Wt	Pkg Cube	Price
28	13 3/8	30	BGS 3027 ???	2-high bookcase	55 lb	10.0 ft	\$583
28	13 3/8	36	BGS 3627 ???	1 adjustable shelf	67 lb	11.3 ft	\$608
28	13 3/8	42	BGS 4227 ???		79 lb	13.0 ft	\$640
41	13 3/8	30	BGS 3039 ???	3-high bookcase	70 lb	13.6 ft	\$672
41	13 3/8	36	BGS 3639 ???	2 adjustable shelves	82 lb	16.1 ft	\$696
41	13 3/8	42	BGS 4239 ???		94 lb	18.6 ft	\$730
53 3/8	13 3/8	30	BGS 3052 ???	4-high bookcase	85 lb	14.2 ft	\$731
53 3/8	13 3/8	36	BGS 3652 ???	3 adjustable shelves	90 lb	14.2 ft	\$760
53 3/8	13 3/8	42	BGS 4252 ???		114 lb	23.7 ft	\$791
66 3/8	13 3/8	30	BGS 3064 ???	5-high bookcase	106 lb	21.3 ft	\$817
66 3/8	13 3/8	36	BGS 3664 ???	4 adjustable shelves	118 lb	25.3 ft	\$843
66 3/8	13 3/8	42	BGS 4264 ???		130 lb	29.2 ft	\$877
79 3/8	13 3/8	30	BGS 3076 ???	6-high bookcase	122 lb	25.4 ft	\$887
79 3/8	13 3/8	36	BGS 3676 ???	5 adjustable shelves	134 lb	30.1 ft	\$912
79 3/8	13 3/8	42	BGS 4276???		146 lb	34.7 ft	\$945
Add	litonal She	lves	BK 0700	Additional 30" shelf		1.5 ft	\$57
			BK 0800	Additional 36" shelf		1.5 ft	\$57
Note: each shelf is 1" tall.		1" tall.	BK 0900	Additional 42" shelf		1.5 ft	\$57

Mobile Bookcase



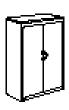
Mobile bookcase features black, 37 mm, plastic casters (two locking and two non-locking), and N: Satin Nickel Pull attached to each side of the bookcase for convenient mobility.

Bookcase itself is 30" wide, and two side pulls each add 1 1/4", so that total width is 32 1/2". Inside clear height is 24", and 1/2" shelf is adjustable, allowing for binder height storage on one shelf only.

Inside depth is 15", inside width is 27 7/8"

Н	D	W	Product #	Description	Wt	Cube	Price	
27 3/8	15 1/4	32 1/2	MBC 2000	1 adjustable shelf	57 lb	10.5 ft	\$747	

Double Door Storage Cabinet



Locking metal cabinet includes shelves adjustable in 2" increments. Nickel-plated, concealed hinges are self-closing and allow for 110° opening.

Double doors feature masterkeyed, core removable UM Series locks. Leveling glides allow for 7/8" adjustment.

Shelf load capacities: 30" shelf: 90 lbs 36" shelf: 105 lbs 42" shelf: 125 lbs

Cabinet construction includes 18 gauge top and side channels and shelves, with 20-22 gauge side and back panels and doors.

Note: The Double Door Cabinet height and depth are identical to standard lateral file.

Fronts not available: B: S-9000 I: Radiused, "HW" Pull P: Square, "P" Pull.

Н	D	W	Product #	Description	Wt	Cube	Price
27 3/4	17 3/8	36	CG ? 0230 ???	2-high w/ 1 shelf	101 lb	14.0 ft	\$861
39 7/8	17 3/8	36	CG ? 0530 ???	3-high w/ 2 shelves	124 lb	20.0 ft	\$1,172
52	17 3/8	36	CG ? 0830 ???	4-high w/ 3 shelves	148 lb	25.2 ft	\$1,331
64 1/8	17 3/8	36	CG ? 1130 ???	5-high w/ 4 shelves	172 lb	31.0 ft	\$1,521
64 1/8	17 3/8	36	CG ? 1173 ???	5-high w/ coat rod	170 lb	31.0 ft	\$1,267
			DMEX 0069 ???	Additional 36" shelf			\$62

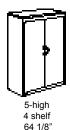
Note: Each shelf is 3/4" tall.







52"



Dka

Pkg

Pkg

Dka

Magnetic Shelf Divider



Black metal divider includes a 7 7/8" x 3" magnetic base.

Appropriate for use on any wardrobe tower, bookcase, lateral file drawer or shelf, overstorage hutch, double door storage cabinet, overhead storage cabinet or overhead shelf.

Н	D	W	Product #	Description	Pkg Wt	Cube	Price
8	3	7 1/2	LFM 300 30	(package of 3)	4.0 lb	2 ft	\$59

Wall-Mounted Bracket Kit



Order any single overhead cabinet or shelf to be shipped with two 60" double-slotted wall-mount strips. Each wall-mount strip features an aluminum shell and heavy-duty steel hanger insert. Twenty toggle anchors and fasteners for securing wall strips to drywall are included.

When fully assembled and hung, overhead cabinets or shelves rest approximately 11/2" away from the wall. The vertical brackets are mounted 1/2" to each side of the overheads to allow for positioning units side-to-side, if desired. Wall mount kit and cabinet assembly instructions are included.

11/4 Backstop is included

Description

Product

Price

One pair vertical wall-mount brackets, with toggle anchors and fasteners.

Add the suffix "T" to any overhead cabinet or shelf that includes an "M – HM Action Office" Bracket. Add \$357 list to the price of the overhead or shelf.

NOTICE:

It is exclusively the responsibility of the installer to ensure that wall-mounted brackets are properly and safely anchored to the wall. Weight restrictions do apply. Great Openings holds no responsibility or liability for improper or unsafe installation of wall-mounted brackets.

Wall-Mounted Tack Board



The tack board includes fabric of your choice and brackets for hanging on wall-mounted strips (above).

These tack boards are not interchangeable with desk hutch tack boards (found on page 31), as size and attachment methods vary.

Н	W	Product #	Price
18	36	TB 3618 K	\$307
18	42	TB 4218 K	\$320
18	48	TB 4818 K	\$341
18	60	TB 6018 K	\$355

How to Order Tack Board Fabric:

Please specify fabric choice on your purchase order (see inside cover of this price book for options).

For COM simply ship the fabric to Great Openings, 3390 Broadmoor SE, Suite A, Grand Rapids, MI 49512, 888-429-5511. Please be sure to clearly label your fabric package with your Great Openings purchase order number, dealer name, fabric description and yardage quantity.

Required yardage per tack board, using 54" or 66" fabric width:

- 36" wide tack board requires 42" fabric (1 linear yard)
- 42" wide tack board requires 48" fabric (1.5 linear yards)
- 48" wide tack board requires 54" fabric (1.5 linear yards)
- 60" wide tack board requires 66" fabric (2 linear yards)

/ERHEAD

Panel-Supported Over-The-Top Stowing Door



Locking, all-metal storage bin, over-the-top door storage.

All cabinets feature a radiused front vertical edge.

Overhead cabinets include UM Series, black-faced, master keyed, core removable locks.

Shipped "KD", knocked-down for easy assembly at the worksite.

Add an "N": Satin Nickel Loop pull to the overhead cabinet door by adding the suffix "L" to the part number. Also add \$10 to the list price for each cabinet.

For wall mount option, see page 60.

				Pkg	Pkg	
Н	D	W	Product #	Wt	Cube	Price
15	13 1/4	24	OGO 2430 ???	27 lb	2.1 ft	\$428
15	13 1/4	30	OGO 3030 ???	31 lb	2.1 ft	\$443
15	13 1/4	35	OGO 3530 ???	32 lb	2.1 ft	\$453
15	13 1/4	36	OGO 3630 ???	34 lb	2.1 ft	\$464
15	13 1/4	42	OGO 4230 ???	39 lb	2.6 ft	\$487
15	13 1/4	45	OGO 4530 ???	41 lb	2.6 ft	\$494
15	13 1/4	48	OGO 4830 ???	43 lb	2.6 ft	\$502
15	13 1/4	54	OGO 5430 ???	48 lb	3.2 ft	\$607
15	13 1/4	60	OGO 6030 ???	54 lb	3.2 ft	\$644

Specify bracket type as a suffix to the product number:

M - HM Action Office™
S - SC S9000™
H - HW Unigroup™

E - HM Ethospace™ A - SC Avenir™ H - HW Places™ 24" overhead: 60 lbs 30" overhead: 75 lbs 35" overhead: 80 lbs

Overhead shelf load capacities:

36" overhead: 90 lbs 42" overhead: 105 lbs 45" overhead: 110 lbs 48" overhead: 120 lbs 54" overhead: 130 lbs 60" overhead: 150 lbs

Panel-Supported Inside Stowing Door



Locking, all-metal storage bin, with an inside-stowing door.

All cabinets feature a radiused front vertical edge.

Overhead cabinets include UM Series, black-faced, master-keyed, core removable locks.

Shipped "KD", knocked-down for easy assembly at the worksite.

Add an "N": Satin Nickel Loop pull to the overhead cabinet door by adding the suffix "L" to the part number. Also add \$10 to the list price for each cabinet.

For wall mount option, see page 60.

н	D	w	Product #	Pkg Wt	Pkg Cube	Price
16 1/2	14 1/8	24	IGO 2430 ???	31 lb	2.9 ft	\$505
16 1/2	14 1/8	30	IGO 3030 ???	35 lb	2.9 ft	\$522
16 1/2	14 1/8	35	IGO 3530 ???	36 lb	2.9 ft	\$535
16 1/2	14 1/8	36	IGO 3630 ???	39 lb	2.9 ft	\$547
16 1/2	14 1/8	42	IGO 4230 ???	44 lb	3.9 ft	\$574
16 1/2	14 1/8	45	IGO 4530 ???	45 lb	3.8 ft	\$584
16 1/2	14 1/8	48	IGO 4830 ???	49 lb	3.8 ft	\$593
16 1/2	14 1/8	54	IGO 5430 ???	52 lb	4.7 ft	\$716
16 1/2	14 1/8	60	IGO 6030 ???	61 lb	4.7 ft	\$759

Specify bracket type as a suffix to the product number:

 $\begin{array}{lll} \text{M - HM Action Office}^{\intercal M} & \text{E - HM Ethospace}^{\intercal M} \\ \text{S - SC S9000}^{\intercal M} & \text{A - SC Avenir}^{\intercal M} \\ \text{H - HW Unigroup}^{\intercal M} & \text{H - HW Places}^{\intercal M} \end{array}$

Task Light

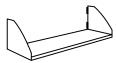


Task light snaps in place beneath the overhead shelf with spring mount clips. A 3.5" wide lens opening provides maximum light output.

Features a T8 Tri-phosphor 3500K fluorescent lamp and thermally protected class "P" rapid start NPF magnetic ballast with a class A sound rating included.

Н	D	W	Product #	Wt	Cube	Price	
1 1/2	6 7/8	18 1/3	VT 18-B K	6 lb	3.1 ft	\$192	
1 1/2	6 7/8	36 1/3	VT 36-B K	10 lb	5.2 ft	\$328	
1 1/2	6 7/8	48 1/3	VT 48-B K	12 lb	6.8 ft	\$377	

Panel-Supported Overhead Storage Full-Height Shelf



Metal shelves are shipped "KD" for easy assembly at the worksite.

Overhead shelf load capacities: 24" overhead: 60 lbs 30" overhead: 75 lbs 35" overhead: 80 lbs 36" overhead: 90 lbs 42" overhead: 105 lbs 45" overhead: 110 lbs 48" overhead: 120 lbs 54" overhead: 130 lbs 60" overhead: 150 lbs

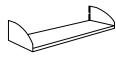
For wall mount option, see page 60.

н	D	W	Product #	Pkg Wt	Pkg Cube	Price	
п	U	VV	Product #	VVI	Cube	Price	_
15	12 3/4	24	OGO 2420 ???	26 lb	2.1 ft	\$215	
15	12 3/4	30	OGO 3020 ???	30 lb	2.1 ft	\$222	
15	12 3/4	35	OGO 3520 ???	31 lb	2.1 ft	\$227	
15	12 3/4	36	OGO 3620 ???	32 lb	2.1 ft	\$231	
15	12 3/4	42	OGO 4220 ???	34 lb	2.6 ft	\$239	
15	12 3/4	45	OGO 4520 ???	36 lb	2.6 ft	\$246	
15	12 3/4	48	OGO 4820 ???	38 lb	2.6 ft	\$251	
15	12 3/4	54	OGO 5420 ???	42 lb	3.2 ft	\$281	
15	12 3/4	60	OGO 6020 ???	44 lb	3.2 ft	\$291	

Specify bracket type as a suffix to the product number:

M - HM Action Office™ E - HM Ethospace™ S - SC S9000™ A - SC Avenir™ H - HW Unigroup™ H - HW Places™

Panel-Supported Overhead Storage Half-Height Shelf



Overhead shelf load capacities:

24" overhead: 60 lbs 30" overhead: 75 lbs 35" overhead: 80 lbs 36" overhead: 90 lbs 42" overhead: 105 lbs 45" overhead: 110 lbs 48" overhead: 120 lbs 54" overhead: 130 lbs 60" overhead: 150 lbs

Н	D	W	Product #	Wt	Cube	Price
7	12 3/4	24	OGO 2410 ???	24 lb	2.1 ft	\$194
7	12 3/4	30	OGO 3010 ???	27 lb	2.1 ft	\$200
7	12 3/4	35	OGO 3510 ???	28 lb	2.1 ft	\$205
7	12 3/4	36	OGO 3610 ???	29 lb	2.1 ft	\$208
7	12 3/4	42	OGO 4210 ???	32 lb	2.6 ft	\$215
7	12 3/4	45	OGO 4510 ???	34 lb	2.6 ft	\$221
7	12 3/4	48	OGO 4810 ???	35 lb	2.6 ft	\$226
7	12 3/4	54	OGO 5410 ???	39 lb	3.2 ft	\$253
7	12 3/4	60	OGO 6010 ???	41 lb	3.2 ft	\$260

Pkg

For wall mount option, see page 60.

Specify bracket type as a suffix to the product number:

M - HM Action Office™ E - HM Ethospace™ S - SC S9000™ A - SC Avenir™ H - HW Unigroup™ H - HW Places™

Overhead Back Stop (For any Overhead Cabinet or Shelf)



(shaded area denotes back stop) The Over-The-Top Stowing Overhead Cabinet, Inside-Stowing Overhead Cabinet, and any shelf may be specified to include a monochromatic 1 1/4" tall back stop.

Order as specified at right for any size or type of Overhead Cabinet. The backstop price will be added to the standard overhead price.

Product #	Price
Add a "B" as a suffix to the product number for any size or type overhead.	\$62