2019 Enclave Premium shown in Satin Steel Metallic



LEASE-END GUIDE

DISCOVER YOUR NEXT STEPS



2019 Regal Avenir shown in Smoked Pearl Metallic



CHOOSE YOUR PATH

As you roll into the last few months of your lease, explore your options and choose the path that's right for you with this handy guide.

Get answers to your questions, discover your options and learn about the pre-return inspection and wear and use.

CONTENTS

- 2 DISCOVER YOUR OPTIONS
- 3 PRE-RETURN INSPECTION
- 5 VEHICLE RETURN CHECKLIST
- 6-9 WEAR AND USE

BACK CONTACT US



COMMON QUESTIONS

WHERE DO I RETURN MY VEHICLE?

The Buick dealership where you leased your vehicle is best qualified to help you with the return process. If you have moved a significant distance from your originating dealership, you can turn it in to another Buick dealership. If you need assistance with the return process, you can message us in **MyAccount** or the **GM Financial Mobile app**. You can also call us at **1-866-631-0132**.

WHEN DO I RECEIVE MY SECURITY DEPOSIT?

If your lease agreement includes a security deposit, it will be returned to you, less any remaining amounts owed under your lease agreement, within 60 days of turning in your leased vehicle.

WHAT CHARGES CAN I EXPECT ON MY FINAL INVOICE?

Any excess wear charges, remaining payments, excess mileage charges, fee, taxes and/or citations can apply at lease end. See your lease agreement for details, so you know what to expect.

HOW CAN I OBTAIN A PURCHASE OPTION PRICE?

Contact your originating Buick dealership to assist with obtaining a purchase option price, or call GM Financial at **1-866-631-0132**. Please have your account number, Social Security number or vehicle identification number (VIN) available to help us quickly locate your account.

CAN I TURN MY VEHICLE IN EARLY?

Yes. You can turn in your vehicle early. However, you are still responsible for applicable charges under your lease agreement.

12 MONTHS

GET STARTED

Around 12 months from your maturity date, begin the lease-end process by reviewing your three options:

OPTION

FIND A NEW RIDE

1

Ready to continue your journey by leasing or buying a new Buick? Return your leased vehicle and start driving a new one.

- Not sure if you want to lease again or buy? Visit gmfinancial.com/leaseorbuy to explore which financing option is right for you.
- O Schedule an appointment with your Buick dealership.

OPTION

BUY YOUR LEASED VEHICLE

2

Love your ride so much you don't want to say goodbye? Purchase your vehicle at any point during your lease.

- Call GM Financial at 1-866-631-0132 for your lease purchase option price.
- O Visit your Buick dealership for the next steps.

OPTION

RETURN YOUR VEHICLE

3

At the end of your lease, if you're not ready to lease or buy a new Buick or purchase your leased vehicle, you can return it to your Buick dealership.

- Make sure you're aware of any excess wear and use by scheduling a complimentary pre-return inspection.
- Schedule an appointment with your Buick dealership to arrange a return date.

4 MONTHS

GET INSPECTED

Schedule a pre-return inspection within 120 days of lease end for a report on wear and use and how that can affect lease-end fees. See pages 6-9 for more details on wear and use.



SELF-INSPECTION

Know what to expect by using the Wear-and-Use Card that's inserted in the back of this guide. Worried about overages on mileage? Explore tips to stay on track by visiting **gmfinancial.com/LeaseEnd**.

Self-inspection is not considered an official measurement of wear and use, but you can get an idea of what you need to discuss with your Buick dealer during your vehicle pre-return inspection.

COMPLIMENTARY PRE-RETURN INSPECTION

Visit **AutoVINLive.com** or call **1-800-556-2811** to schedule your pre-return inspection. The dealership you leased from is the best place for this inspection, but you can schedule it at home or work if that's more convenient.

Although a pre-return inspection can help you identify what repairs might need to be made before you turn your vehicle in to avoid potential extra fees; some lease-end fees might still apply. Refer to your contract for more information.

REPAIRS AND MAINTENANCE

Depending on your pre-return inspection results, you may need to make some repairs to avoid leaseend fees. Scheduling the inspection and your repairs at your Buick dealership is an excellent option.

SEND REPAIR RECEIPTS TO:

Email

leaseendexperience@gmfinancial.com

Fax

1-877-470-9870

2 MONTHS

GET GOING

It's time to get moving. Head to your Buick dealership and find the perfect vehicle for your next journey.

If you haven't completed your complimentary pre-return inspection and you think you have might have excess wear and use on your vehicle, now is the time to schedule it, so you can be prepared.



ENJOY THAT NEW CAR SMELL AGAIN

The joy of driving a new vehicle is like nothing else.

Find the Buick that's right for you by visiting Buick.com and learning more about the latest models. You can even build your next ride online! And don't forget to ask your Buick dealer about current offers and incentives.

Visit Buick.com to find your next vehicle.





YOUR CHECKLIST

Follow these tips when returning your vehicle or preparing for your

pre-return inspection. Clean your vehicle inside and out Clear navigation of all saved addresses, erase programmable garage door codes, and delete all saved phone numbers Make sure all equipment is present, Don't forget your personal items: including: ☐ All keys and key fobs Sunglasses Owner's manual Tollway tags and parking passes ☐ Entertainment system headphones ☐ Phone chargers (if applicable) ☐ Garage door openers Other accessories included in the Aftermarket wheels lease package Original manufacturer wheels at the time of the lease Power charging cables for electric vehicles

WEAR AND USE

Every vehicle experiences a few bumps along the way, and some wear and use is considered normal. Knowing what constitutes "excess" over "normal" can help your lease end go smoother.

EXTERIOR

Normal



Fewer than 4 dings (less than 2") per panel

Excess



Hail damage or punctures on any panel



1 dent or 2 scratches (less than 4") per panel



1 dent or 2 scratches (more than 4") per panel



Cracked glass less than 1/2" in diameter



Cracked glass greater than 1/2" in diameter or spidered cracks



This guide and the **Wear-and-Use Card** – along with a pre-return inspection – help identify what repairs may be needed to avoid excess wear and use.

INTERIOR

Normal



Removable stains and minor carpet wear

Excess




Permanent stains




Upholstery holes smaller than 1/8"



Upholstery holes larger than 1/8"



Tears smaller than 1/2"



Tears larger than 1/2"

WHEELS & TIRES

Normal



- Original manufacturer wheels
- Undamaged tires with minimum 4/32" tread
- O Wheels with scratches or gouges less than 3"
- Manufacturer recommended tire size and speed rating, regardless of tire brand

Excess



- O Mismatched tire size and speed rating
- Wheels with scratches or gouges greater than 3"
- O Tire tread under 4/32"

MISCELLANEOUS

Normal



- O No missing equipment or broken parts
- No instrument panel warning lights or messages illuminated

Excess



- O Cracked headlights
- Mechanical defects
- Missing equipment
- Instrument panel warning lights or messages illuminated



GM FINANCIAL LEASING

gmfinancial.com/EndofLease

For questions or more information visit

Normal wear conditions include:

EXPECT

WEAR-AND-USE CARD

Hold this card against your vehicle to measure any dings, dents, scratches or tears. It can also be inserted into your tire tread to measure depth.

WEAR-AND-USE CARD

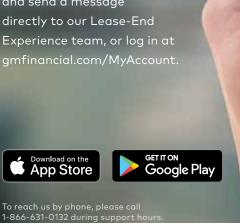
- Fewer than 4 dings per panel less than 2'
- 1 dent or 2 scratches per panel less than 4
- Interior cuts and tears smaller than 1/2" Wheel scratches and gouges less than 3
- Interior stains smaller than 1"
- Tire tread depth at least 4/32" from the indicator should not be visible edge of card into tire tread, the blue color lowest point. When inserting bottom



WHEREVER YOUR JOURNEY TAKES YOU, WE'RE HERE TO HELP.

Questions? Download **GM Financial Mobile** and send a message directly to our Lease-End Experience team, or log in at gmfinancial.com/MyAccount.

Download on the App Store







GM FINANCIAL

Explore more at gmfinancial.com/LeaseEnd