

Foreigners can open safe world as well

Emergency Ready App



Index

I. Emergency Ready App Service

II. How to install 'App' (Android, iPhone)
III. How to use 'App'

- **♦** 119 Emergency Call Service
- Search for Shelter Service
- Distribute five Safety Guides with videos

I. Emergency Ready App Service





- 119 Emergency Call
 - Call 119 quickly
- 2 Search for Shelter Service
 - Search for shelters nationwide
- 3 Distribute five Safety Guides with videos
 - CPR(adults/infants), First Aid, How to use fire extinguishers, how to use indoor hydrants with videos



11. 'How to install 'App' (Android)

1 Run Google Store



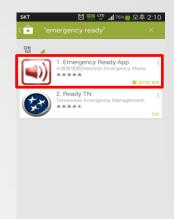
2 Select the Search icon in the upper right



3 Search for Emergency Ready App



4 Select Emergency Ready App



(5) Select Install button



6 Select Agree



7 App installation of the screen 8 Run 'Emergency Ready App'








11. 'How to install 'App' (iPhone)


① Run App Store



Select free button



2 Select the Search icon in the lower right



Select install button



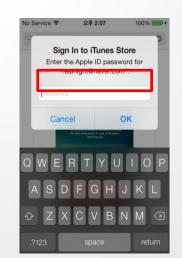
3 search for emergency ready app



(4) select from the results



7 Enter iTunes account password 8 Run 'emergency ready app

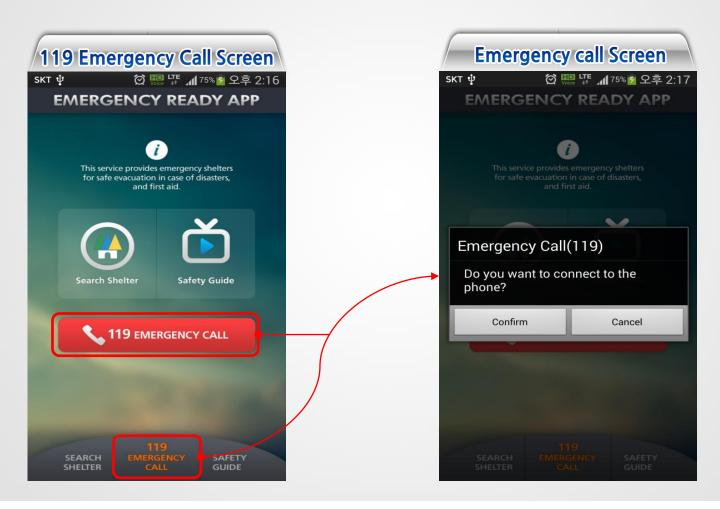






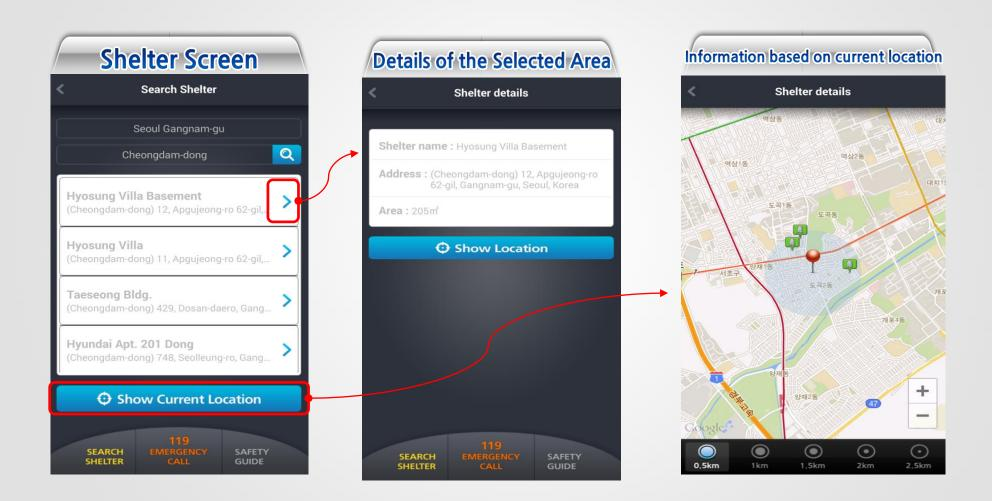
III. How to use 'App' [1 Call 119 (Emergency Call)]

You can call 119 without delay in emergency



III. How to use 'App' [② Search for shelters]

Search for shelters based on current location or selecting the area



111. How to use 'App' [3 Five Safety Guides with vides]

CPR(Adults/infants), First-aid(burns), How to use fire extinguishers, How to use fire indoor hydrants with videos





Download 'Emergency Ready App'





When you scan the QR code, you can download emergency ready app

- Publish: NEMA Information Management Team (1208, 42 Jong-ro 1-gil, Jongno-gu, Seoul, Rep. of Korea)
- Contact: TEL. 02-2100-5183, FAX. 02-2100-5179, www.nema.go.kr