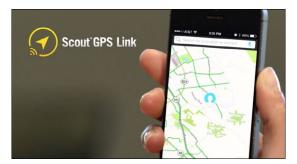


With the new Scout[®] GPS Link¹ app, you can get cell phone-driven navigation, voice-activated search and more delivered right to your vehicle's multimedia display. Available exclusively on model year 2016 Toyota vehicles equipped with Entune[™] Audio Plus, Scout[®] GPS Link provides you with directions, traffic-based commute information and hands-free voice command capabilities. It keeps track of where you've driven and lets you save your favorite destinations. Easy-to-read with automatic day and night modes, Scout[®] GPS Link connects your car to your smartphone and to the cloud.



HOW TO GET THE APP

Customers who purchase a **2016 Toyota with** Entune[™] Audio Plus can download the Scout[®] GPS Link app from the Apple App Store or Google Play.²

After the app is installed on your phone, connect it via Bluetooth[®] to your vehicle's multimedia system. Entune[™] will prompt you to install Scout[®] GPS Link on the radio.

Please note that Scout[®] GPS Link utilizes your cell phone data plan.³ See the next page for detailed instructions on how to get the Scout[®] GPS Link app and how to set it up on your Entune[™] Audio Plus system.

PRODUCT FEATURES



Turn-by-Turn Directions

With Scout[®] GPS Link, you can save your favorite destinations and get voice-prompted turn-by-turn directions.⁴



Voice-Activated Convenience

Search, directions and other important on-road functions are easy to access with Entune's[™] steering wheel-activated voice recognition.



Quickest Route to Home & Work

Want to get directions for the quickest way to home or work based on current traffic conditions? With Scout[®] GPS Link, all it takes is the push of a button.



Gas Prices Near You

Need gas, fast? Search for the closest gas stations in Scout's[®] search screen and, where available, view gas prices before you arrive.



No Subscription until 2024

No subscription for Scout[®] GPS Link will be required until after December 31, 2023.

HOW TO SET UP SCOUT[®] GPS LINK IN YOUR VEHICLE

To access Scout[®] GPS Link¹ on your Entune[™] system, you will need a compatible iPhone^{®5} or Android[™] smartphone that is connected to the Entune[™] system via Bluetooth[®]. The Scout[®] GPS Link app must be running on your smartphone. This app utilizes your smartphone's data plan.³

To use Scout[®] GPS Link on your Entune[™] system, the app needs to be loaded on both your smartphone and the Entune[™] system. Please park your vehicle and follow the directions below to set up Scout® GPS Link in your vehicle.

2

1

3

Connect your smartphone to |your vehicle's Entune[™] system via Bluetooth[®].



If you need help in pairing your smartphone via Bluetooth, follow the instructions on this link.



On your smartphone, touch "Let's get started!" to begin.

(If you are already a registered Scout[®] user, select "I am already a member" to sign in and initialize the app.)



Create a Scout® account (optional) or touch "Skip" to initialize the app.

4





One of these screens or the map screen will appear on your smartphone when the app has been successfully initialized.

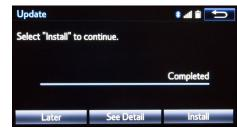
(To use Scout[®] GPS Link on your smartphone or in the vehicle, you must allow the app to access your location.)

* ...l 🛍 + A mandatory Connected Navigation update is required. Would you like to start updating now or later? Connected Navigation may be unavaila until the mandatory update has been completed. Now Later Update Reorder

After initializing the app on your 6 smartphone, the vehicle touchscreen display will prompt you to update your Entune[™] system. Touch "Now"

to begin. (Once the update begins, you can select "Download in Background" to use other


Entune[™] functions)



After the update finishes downloading, you will need to install it. Select "Install" to complete the installation onto your Entune™ system.



After the installation is complete, the Scout® GPS button will appear on the Apps screen. You're ready to start getting turn-by-turn directions⁴ from Scout[®] GPS Link.



Download the Scout[®] GPS Link app from the Apple App Store (iPhone) or Google Play² (Android) to your smartphone.



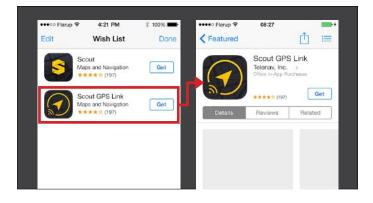
Open the Scout® GPS Link app on your smartphone.

BRINGING DIRECTION TO MORE DRIVERS, WITH ENTUNE[™] AND SCOUT®



With the introduction of Scout[®] GPS Link¹, navigation guidance will soon be available on most trim levels of all eighteen 2016 Toyota models—as part of an Entune[™] Premium Audio system or linked to the Entune[™] Audio Plus system on model year 2016 vehicles via your smartphone.

MODEL	ENTUNE [™] AUDIO PLUS WITH SCOUT®	ENTUNE [™] PREMIUM	MODEL	ENTUNE [™] AUDIO PLUS WITH SCOUT®	ENTUNE [™] PREMIUM
4Runner	YES	YES	Tundra	YES	YES
Camry	YES	YES	Prius v	NO	YES
Corolla	YES	YES	Sequoia	YES	YES
Tacoma	YES	YES			



SELECTING THE RIGHT APP

There are two Scout[®] apps—Scout[®] and Scout[®] GPS Link.

Only **Scout® GPS Link** provides turn-by-turn directions⁴ when synced up with Entune[™] Audio Plus on model year 2016 vehicles.

Please note that Scout[®] GPS Link utilizes your cell phone data plan.³

1. Scout[®] and Telenav[®] are registered trademarks of Telenav, Inc. 2. Google Play is a registered trademark of Google Inc. 3. Be sure to obey traffic regulations and maintain awareness of road and traffic conditions at all times. Apps/services vary by phone/carrier; functionality depends on many factors. Select apps use large amounts of data; you are responsible for charges. Apps and services subject to change. See toyota.com/entune for details. 4. Availability & accuracy of the information provided by Scout[®] GPS Link is dependent upon many factors. Use common sense when relying on information provided. Services & programming subject to change. Services not available in every city or roadway. 5. iPhone[®] is a registered trademark of Apple, Inc. All rights reserved.