# **American Funds® Washington Mutual Investors FundSM - Class R-6**

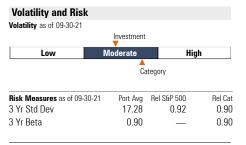
Category Large Blend

## **Investment Objective & Strategy**

#### From the investment's prospectus

The investment seeks to produce income and to provide an opportunity for growth of principal consistent with sound common stock investing.

The fund invests primarily in common stocks of established companies that are listed on, or meet the financial listing requirements of, the New York Stock Exchange and have a strong record of earnings and dividends. Its advisor strives to maintain a fully invested, diversified portfolio, consisting primarily of high-quality common stocks.



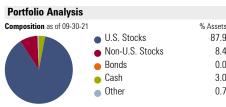
## **Principal Risks**

Long-Term Outlook and Projections, Loss of Money, Not FDIC Insured, Growth Investing, Active Management, Income, Issuer, Market/Market Volatility, Equity Securities

### Important Information

## Morningstar Investment Profiles must be accompanied by Morningstar Disclosure and Glossary.

Funds or their affiliates may pay compensation to Voya® affiliates offering a fund. Such compensation may be paid out of distribution, service and/or 12b-1 fees that are deducted from the fund's assets, and/or may be paid directly by the fund's affiliates. Any fees deducted from fund assets are discussed in the fund's prospectus and disclosed in the fund fact sheet. Because these fees are paid on an on-going basis, over time these fees will increase the cost of your investment and may cost you more than paying other types of sales charges. If offered through a retirement program, additional fees and expenses may be charged under that program. NOT A DEPOSIT. NOT FDIC INSURED. NOT INSURED BY ANY FEDERAL GOVERNMENT AGENCY. NOT GUARANTEED BY THE INSTITUTION. MAY GO DOWN IN VALUE.



87.9

8.4

0.0

3.0

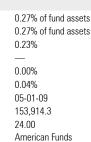
0.7

Top 10 Holdings as of 09-30-21	% Assets
Microsoft Corp	5.85
Broadcom Inc	5.02
Comcast Corp Class A	4.26
UnitedHealth Group Inc	3.35
BlackRock Inc	2.25
JPMorgan Chase & Co	2.21
Marsh & McLennan Companies Inc	2.09
The Home Depot Inc	1.97
CVS Health Corp	1.87
Pfizer Inc	1.76

## Operations

Notes

Gross Prosp Exp Ratio Net Prosp Exp Ratio Management Fee 12b-1 Fee Other Fee Miscellaneous Fee(s) Fund Inception Date Total Fund Assets (\$mil) Annual Turnover Ratio % Fund Family Name



#### Morningstar Style Box™ as of 09-30-21 % Mkt Cap 48.17 Giant Large Large 38.38 Mid Medium 13.21 Small 0.24 Smal Micro 0.00 Value Blend Growth

Morningstar Equity Sectors as of 09-30-21				% Fund
Դ	Cyclical			32.10
æ.	Basic Materials			3.75
A	Consumer Cyclic	al		5.77
ц.	Financial Service	S		20.33
ŵ	Real Estate			2.25
~	Sensitive			41.86
	Communication S	Services		8.41
	Energy			5.35
Ф	Industrials			10.37
	Technology			17.73
	Defensive			26.04
E	Consumer Defen	sive		5.77
٠	Healthcare			16.84
P	Utilities			3.43
Waiv	ver Data	Туре	Exp. Date	%

#### Portfolio Manager(s)

Alan Berro, CFA, Since 1997. Jeffrey Lager, CFA. Since 2004.

Subadvisor

Advisor

Capital Research and Management Company

©2021 Morningstar, Inc., Morningstar Investment Profiles 🐃 312-696-6000. All rights reserved. The information contained herein: (1) is proprietary to Morningstar and/or its content providers; (2) may not be copied or distributed and (3) is not warranted to be accurate, complete or timely. Neither Morningstar nor its content providers are responsible for any damages or losses arising from any use of information. Past performance is no guarantee of future performance. Visit our investment website at www.morningstar.com.



Release Date 09-30-21