State Transportation Improvement Program





Wyoming Department of Transportation



"Providing a safe, high quality, and efficient transportation system"
5300 Bishop Boulevard
Cheyenne, Wyoming 82009-3340

STATEWIDE TRANSPORTATION IMPROVEMENT PROGRAM (STIP) STATEWIDE TRANSPORTATION PLANNING PROCESS CERTIFICATION

In accordance with 23 CFR 450.218, the Wyoming Department of Transportation hereby certifies that its statewide transportation planning process is addressing major issues facing the State and its non-urbanized areas, and is being carried out in accordance with the following requirements:

- 1. 23 U.S.C. 134 and 135; 49 U.S.C. 5303 and 5304; and 23 CFR Part 450;
- Title VI of the Civil Rights Act of 1964, as amended (42 U.S.C. 2000d-1) and 49 CFR part 21;
- 49 U.S.C. 5332, prohibiting discrimination on the basis of race, color, creed, national origin, sex or age in employment or business opportunity;
- 4. Section 1101(b) of the FAST-Act (Pub. L. 112-141) and 49 CFR part 26 regarding the involvement of disadvantaged business enterprises in USDOT funded projects;
- 5. 23 CFR part 230, regarding implementation of an equal employment opportunity program on Federal and Federal-aid highway construction contracts;
- 6. The provisions of the Americans with Disabilities Act of 1990 (42 USC 12101 et seq.) and USDOT regulations "Transportation for Individuals with Disabilities" (49 CFR Part 27 (Nondiscrimination on the Basis of Disability in Programs or Activities Receiving Federal Financial Assistance); 49 CFR Part 37 (Transportation Services for Individuals with Disabilities (ADA)); and 49 CFR Part 38 (Americans with Disabilities Act (ADA) Accessibility Specifications for Transportation Vehicles);
- 7. Sections 174 and 176 (c) and (d) of the Clean Air Act, as amended (42 U.S. C. 7504, 7506 (c) and (d)) and 40 CFR part 93;
- The Older Americans Act, as amended (42 U.S.C. 6101), prohibiting discrimination on the basis of age in programs or activities receiving Federal financial assistance;
- 9. Section 324 of title 23 U.S.C., regarding the prohibition of discrimination based on gender; and
- 10. Section 504 of the Rehabilitation Act of 1973 (29 U.S.C. 794) and 49 CFR part 27 regarding discrimination against individuals with disabilities.

Signatura	100	
Signature		
Director	>	
Title		
9-14-17		
Date		

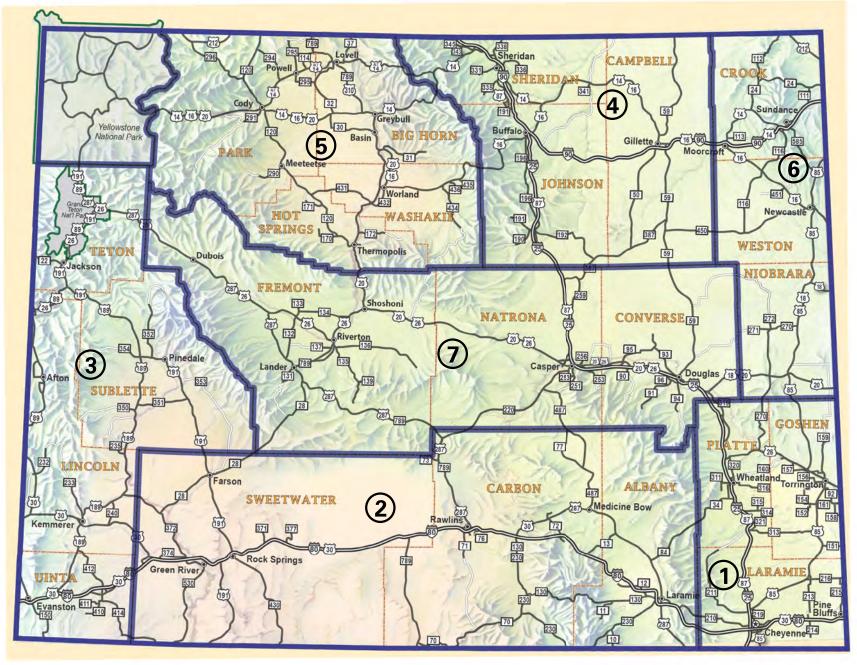
"The preparation of this report has been financed in part through grant[s] from the Federal Highway Administration and Federal Transit Administration, U.S. Department of Transportation, under the State Planning and Research Program, Section 505 [or Metropolitan Planning Program, Section 104(f)] of Title 23, U.S. Code. The contents of this report do not necessarily reflect the official views or policy of the U.S. Department of Transportation."

TABLE OF CONTENTS

Transportation Commission Districts	
Transportation Introduction	3
Financial Plan	9
Transit Introduction	10
Aeronautics Commission Districts	19
Aeronautics Introduction	21
Highway Districts	23
Albany County	25
Big Horn County	31
Campbell County	36
Carbon County	41
Converse County	46
Crook County	50
Fremont County	53
Goshen County	61
Hot Springs County	65
Johnson County	69
Laramie County	73
Lincoln County	80
Natrona County	87
Niobrara County	94
Park County	97
Platte County	103
Sheridan County	107
Sublette County	114

Sweetwater County	118
Teton County	123
Jinta County	130
Vashakie County	134
Veston County	138
Various Counties	142
llustrative Project List	

TRANSPORTATION COMMISSION DISTRICTS



TRANSPORTATION COMMISSION



1BOB RUWART - WHEATLAND
VICE CHAIRMAN



5LOUIE PFRANGLE - WORLAND



2JIM ESPY - SAVERY



6MIKE LARSON - LUSK



TODD SEETON - JACKSON CHAIRMAN



7
PHIL SCHMIDT - CASPER



4RICK NEWTON - BUFFALO

TRANSPORTATION INTRODUCTION

The Wyoming Department of Transportation utilizes a continuing and comprehensive process of Long Range Transportation Planning, Asset Management, and Performance Management, that encourages input from various sources to assist in determining capital improvement projects that will maintain and enhance Wyoming's Transportation system (see attached flowchart). Input from engineering studies, the collective judgment of the Transportation Commission, and the Department of Transportation, capital improvement projects are culminated into the Statewide Transportation Improvement Program, commonly known as the STIP. The STIP is not meant to serve solely as an accounting document. Rather, it is a snapshot of expected projects and their schedules, which is continually being updated.

The Wyoming STIP is a six-year approved program. The STIP is fiscally constrained for the years 2018-2023. The financial budget is constrained based on projected federal and state funding. The actual funding level that will be available depends upon Congressional appropriations as well as State appropriations. This STIP presents the planned construction and preliminary engineering programs for fiscal year 2018. Preliminary engineering is also programmed for some projects having an anticipated construction date beyond fiscal year 2023. This is due to a need to indicate planned continuity of construction or because of an anticipated lengthy preliminary engineering process. The Wyoming Department of Transportation fiscal year is October through September.

Since both the nature of the projects and the funding is dynamic, and subject to many sources of change, the STIP is inherently fluid. Scheduling projects for improvement is a very complex undertaking in that there are a very large number of challenges that must be addressed prior to a project being ready for letting. Many of these challenges are outside of the Department's ability to predict or control at the time the project is initially programmed or scheduled. Some of the challenges faced can be funding source changes, increases in construction costs, right-of-way acquisition delay, and environmental issues. Wyoming continues to be faced with cost volatility for some construction materials, such as oil, steel, cement and some sources of aggregate. WYDOT is also taking advantage of new technology to help identify the roads that have the highest return on investment and is using this data to create a system preservation focus for the Wyoming Transportation network. Changes to the STIP, whether from public input, funding issues, etc., are handled on a quarterly basis, and are approved by the Transportation Commission. The quarterly addendums are posted on the WYDOT website at the link shown in the paragraph below.

WYDOT pledges to do its best to adhere to this program and to serve the public interest through these projects. WYDOT values your input, advice, and support. Any significant changes in either revenues and/or expenses will result in adjusting the schedule of projects.

This document is divided by county alphabetically along with a various section, which includes projects in more than one county. Maps of the seven Transportation Commission Districts, five Aeronautics Commission Districts as well as the Transportation Department's five Construction and Maintenance Districts are included. The map for each county indicates projects scheduled for construction in Fiscal Year 2018 and future years. The county maps contain the primary location of the project. Aeronautics and transit projects are shown at the locations for the FY 2018 projects.

For an inter-active view of the projects in the STIP go to: https://apps.wyoroad.info/itsm/map.html. For an online view of the STIP follow the link: https://www.dot.state.wy.us/home/engineering technical programs/stip project listing.html

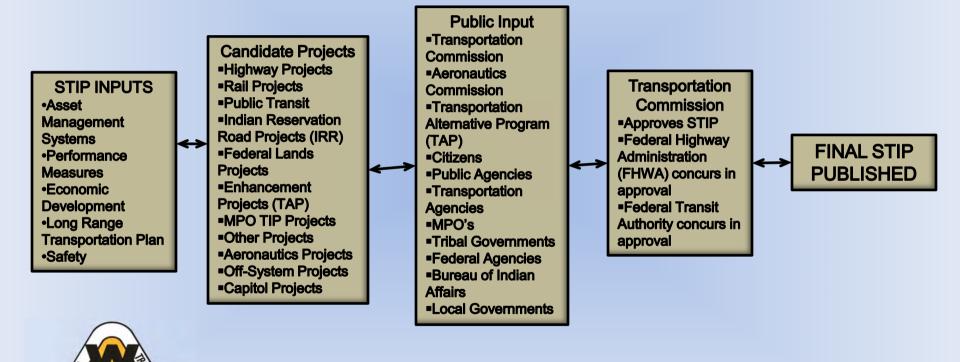
WYDOT utilizes an extensive public involvement process for development and implementation of the STIP. Once projects have been identified in the planning process and proposed for the STIP, the document is released for public review and comment. WYDOT reviews the proposed STIP with the public in the spring at a number of meetings throughout the state, often using open house style forums in individual counties. After the initial input is received, a draft STIP is then available for public comment for at least 30 days, beginning in August. The STIP is then presented to the Transportation Commission, with the comments received, at its September meeting.

More information on WYDOT's public involvement process can be found in the Public Involvement Handbook at: http://www.dot.state.wy.us/files/live/sites/wydot/files/shared/Public%20Affairs/District%20Info/2011%20Public%20Involvement%20Handbook.pdf

Public involvement activities inform the public and gather information about concerns and impacts a project may have on communities. WYDOT evaluates many impacts at each step of the transportation life cycle, including the long range plan, selection of projects for the STIP, impacts of project alternatives, construction, maintenance, and performance monitoring. Of special concern is ensuring minority and low-income populations are not disproportionately impacted by transportation projects, also known as Environmental Justice. The WYDOT Planning Program evaluates the state for areas of minority and low-income populations, ensures additional measures are taken to ensure the full and fair participation by all potentially affected communities during the long range planning process and the project selection process. WYDOT also evaluates the performance of the transportation system within those areas to ensure that transportation disadvantaged populations are not being underserved. In addition, special care is taken after the project is selected to ensure smaller communities are not disproportionately impacted.

NOTE: Project cost estimates contained in the publication, as always, represent the planning estimates of the project. These include: construction and construction engineering costs. They do not represent the final estimated construction cost of any project which goes to letting for bid by contractors.

ELEMENTS COMPRISING THE WYOMING STATE TRANSPORTATION IMPROVEMENT PROGRAM (STIP)



OTHER PROGRAM FUNDS

INDIAN RESERVATION ROADS:

The Indian Reservation Roads projects are included if their submittal was received prior to the printing of this document.

METROPOLITAN TRANSPORTATION IMPROVEMENT PROGRAMS:

The Casper Metropolitan Transportation Improvement Program (MTIP) and the Cheyenne MTIP for Fiscal Years 2018-2021, and as amended, are included in the STIP by reference, and are available at:

Casper MTIP:

http://www.casperwy.gov/UserFiles/Servers/Server_62983/File/Government/Departments/Community%20Development/MPO/FY18-21%20MTIP.pdf

Cheyenne MTIP:

http://www.plancheyenne.org/wp-content/uploads/2012/10/The-18 21 TIPwith-sign.pdf

The transit dollar amounts shown in both the narrative and on the county pages do not reflect the entire amount for each MPO. These amounts shown in this STIP represent the State local share. For total Program amounts refer to the Community MTIP's.

FEDERAL LANDS HIGHWAYS PROGRAMS:

Central and Western Federal Lands Transportation Improvement Program projects are included in the STIP by reference, and are available at:

Central Federal Lands:

https://flh.fhwa.dot.gov/programs/flpp/tip/cfl.htm

Western Federal Lands:

https://flh.fhwa.dot.gov/programs/flpp/tip/wfl.htm

Character of Work	Description	Examples				
ADA IMPROVEMENTS	Work to address pedestrian access and mobility	wheel chair ramps, curb ramps, correcting uneven surfaces, installation of truncated domes				
ADDITIONAL LANES	Projects to improve capacity and/or mobility	passing lanes, additional through lanes, truck lanes, climbing lanes, multi-lanes				
BRIDGE REPLACEMENT	Replacement of existing bridge	new bridge, large culvert, or reinforced box culvert				
COMMUNITY DEVELOPMENT	Enhancements projects (non-highway related work)	pedestrian and bicycle facilities, recreational trails, pathways, safe routes to school projects, community improvements, environmental mitigation related to transportation, entry signs, decorative railing or lighting				
DRAINAGE REPAIR	Work to address erosion, flood, or other water related damage	flood repairs to slopes, riprap repair or replacement, pipe inlet or outlet repairs, cleaning out culverts and ditches, replacing damaged culverts, debris removal				
ENVIRONMENTAL	Projects to address environmental issues	wetland mitigation or monitoring, dust suppression, wildlife crossing, fish passage				
FENCING	Projects to address fencing needs	add, replace or repair fence, deer/wildlife fence, right-of-way fence				
GENERAL MAINTENANCE	Work to address maintenance or preservation needs	aggregate, salt/sand supply				
GRADING	Dirt work only, no paving	adding dirt shoulders, safety grading for guardrail, flattening slopes				
GUARDRAIL	Work to provide protection of obstructions within the highway clear zone	add, replace or repair guardrail, w-beam or box beam guardrail, concrete barrier (permanent or temporary), end treatments, crash cushions, cable rail				
ITS	Intelligent Transportation System work	dynamic message signs, variable speed limit signs, RWIS stations, web cameras, ice detection, special software				
LIGHTING	Work to install lights to improve safety at interchanges, intersections, roads, etc.	high mast tower lights, interchange and intersection lighting, decorative lights				
MODIFY INTERCHANGE	Highway interchange modifications	ramp modifications, adding ramps, removing ramps, modify geometrics				
MODIFY INTERSECTION	Highway and street intersection modifications	modify intersection geometrics, signal additions or upgrades, turn lanes				
NEW CONSTRUCTION	Work to build a new roadway or bridge on a new alignment	new roadway or bridge in a location that did not previously have one				
PARKING	Projects to address need for vehicle parking	truck parking areas, tourist pull out areas, parking lots				
PAVEMENT MAINTENANCE	Preserve existing pavement surface	crack seal, pothole patching, machine placed patching, joint seal, slab replacements, grinding, dowel bar retrofit				
PAVEMENT REHABILITATION	Correct functional and structural pavement deficiencies	mill and/or leveling followed by overlay (greater than 2"), crack & seat, isolated reconstruction				
PAVEMENT RESURFACE	Correct functional pavement deficiencies (IRI/rutting/thermal cracking)	thin overlay (2" or less), microsurface, chip seal				
PORT OF ENTRY	Projects to address needs at Ports of Entry	work in and around a port of entry including buildings, parking lot, scales, lighting, signing				
RAILROAD	Projects dealing with at-grade railroad crossings	at grade railroad crossing modifications, electrical, signs, quiet zones, circuitry				
RECONSTRUCTION	Work to rebuild or expand current roadway or bridges	removing and rebuilding roads and structures				

Character of Work	Description	Examples
REST AREA	Projects to address needs at Rest Areas	work in and around rest areas including building, parking lot, water, electrical, lighting, and septic systems, signing
SAFETY IMPROVEMENTS Projects to address vehicle crashes and safety and/or mobility of the highway system		curve warning signs, roadway striping, no passing signs, high friction wearing surface, turn lanes, accel and decel lanes, pedestrian crossings, shoulder widenings
SLIDE REPAIR	Work to address geotechnical issues dealing with landslides, rock fall, and slope movements	toe berms, mechanical slide fixes (shear keys, mechanical anchors, shear piles), rock fall mesh, rock fall mitigation, scaling
SNOW FENCE	Addition, removal or rehabilitation of snow fence	install, rehabilitate, recycle snow fence
STRUCTURE REPAIR	Work to address structure conditions or preservation	deck overlay; deck replacement; expansion joint modification; painting; concrete repairs; riprap repairs; slope repairs; bearing device repair or replacement; damage repairs; rehabilitation to large culverts, overhead sign structures, and retaining walls
STUDIES	Projects that may or may not lead to construction	bridge inspection, bridge and pavement management systems, liaisons, studies, planning documents
TRAFFIC SYSTEMS	Projects to improve traffic movements	new or replacement signal poles and devices, signing, signal heads, overhead signs and structures, pedestrian crossing devices, detection
UTILITY	Work to add, replace, relocate, and upgrade utilities within the roadway right of way	adding or relocation power, cable, phone, gas, pipelines, relocating towers or poles, storm drain systems

State of Wyoming Financial Plan State Transportation Improvement Program

Anticipated Revenue Aniticipated Obligations FY 2018 FY 2018 STIP Projects Other 2018 Projects Federal 2017 Carryover * \$35,879,372 Federal 2018 \$230,529,906 Federal 2018 \$45,698,966 Federal 2018 \$260,988,505 State 2018 \$81,094,962 State 2018 \$7,416,188 State 2017 Carryover \$12,674,268 Total \$311,624,868 Total \$53,115,154 State 2018 \$100,824,896 Total Obligations 2018** \$364,740,022 Total Federal and State Revenue Authority \$410,367,042 Remaining Balance 2018*** \$45,627,020 FY 2019 FY 2019 STIP Projects Other 2019 Projects Federal 2018 Carryover \$446,421 Federal 2019 \$204,045,995 Federal 2019 \$56,553,262 Federal 2019 \$267,743,578 State 2019 \$112,302,149 State 2019 \$13,409,953 State 2018 Carryover \$10,033,475 Total \$316,348,144 Total \$69,963,215 State 2019 \$128,590,361 Total Obligations 2019** \$386,311,359 Total Federal and State Revenue Authority \$406,813,836 Remaining Balance 2019*** \$20,502,477 FY 2020 FY 2020 STIP Projects Other 2020 Projects Federal 2020 Federal 2019 Carryover \$471,421 \$212,334,616 Federal 2020 \$61,908,738 Federal 2020 \$273,905,509 State 2020 \$46,847,902 State 2020 \$15,409,953 State 2019 Carryover \$5,546,822 Total \$259,182,518 Total \$77,318,691 Total Obligations 2020** State 2020 \$93,058,979 \$336,501,209 \$372,982,732 Remaining Balance 2020*** \$36,481,523 Total Federal and State Revenue Authority FY 2021 FY 2021 STIP Projects Other 2021 Projects Federal 2020 Carryover \$496,421 Federal 2021 \$193,149,161 Federal 2021 \$56,553,262 \$273,905,509 Federal 2021 State 2021 \$46,816,323 State 2021 \$15,409,953 State 2020 Carryover \$27,813,735 \$239.965.484 Total \$71,963,215 Total \$93.209.901 Total Obligations 2021** State 2021 \$311,928,699 \$395.425.567 Remaining Balance 2020*** \$83.496.868 Total Federal and State Revenue Authority

^{*} Includes 2017 obligations on 2018 projects.

^{**} Includes contract lettings and other federal and state mandated programs.

^{***}Funds are accounted for projects that will be programmed for these years. They include: Urban, Rail Highway Crossings, Dust Mitigation, Transportation Commission Projects, Community Development, Maintenance Chip Seals/Patching, Bridge Rehabilitation, etc.

TRANSIT INTRODUCTION

GENERAL

Congress establishes the legal authority to commence and continue Federal Transit Administration (FTA) programs through authorizing legislation covering several years. On December 4, 2015, President Obama signed the Fixing America's Surface Transportation Act (FAST) Act, reauthorizing surface transportation programs through fiscal year 2020. Each reauthorization amends the Federal Transit Laws codified in 49 USC Chapter 53.

The Wyoming Department of Transportation (WYDOT) acts as a facilitator of public transportation services. WYDOT does not directly provide public transportation services, but contracts for services with local, sub-grantee public transportation providers. WYDOT Transit Staff disseminates information about U.S. Department of Transportation programs and provides technical support to applicants in preparation of funding proposals. The WYDOT Transit Application Guidelines can be http://www.dot.state.wy.us/home/planning_projects/transportation_programs/transit-in-wyoming.html. Local governments and non-profit entities are responsible for the development and operation of their local transit systems.

Private enterprise is encouraged to participate to the maximum extent feasible in providing public transportation. Eligible grantees may contract for services from, or lease vehicles to private operators.

FEDERAL TRANSIT ACT

SECTIONS 5305(d) and 5305(e) PROGRAMS (Formerly 5303 and 5304)

These programs are for planning funds for Metropolitan and Statewide Rural areas to foster the development of coordinated community and regional transit planning. Metropolitan planning funds (Section 5305(d)) are provided to Casper and Cheyenne and are annually combined with FHWA Planning Funds to create the Consolidated Planning Grant (CPG). Statewide planning (Section 5305(e)) is generally placed in a consolidated planning grant and is added to state planning funds and made available to both municipalities and small rural areas for their transit planning needs.

<u>SECTION 5307 – URBANIZED AREA FORMULA GRANTS</u>

This program provides grants to Urbanized Areas (UZA) for public transportation, capital, planning, job access reverse commute projects, administration, preventive maintenance, as well as operating expenses. These funds constitute a core investment in the enhancement and revitalization of public transportation systems in the nation's urbanized areas, which depend on public transportation to improve mobility and reduce congestion. This funding is obligated to Wyoming's urbanized areas (Casper and Cheyenne) for public transportation services. All projects must benefit residents in urbanized areas (over 50,000 population) of Wyoming. Section 5307 provides 80% for capital and administrative costs, and 50% of the operating needs of transportation providers.

The Casper Metropolitan Transportation Improvement Program (MTIP) and the City of Cheyenne MTIP for Fiscal Years 2018-2021, and as amended, are included in the STIP by reference and are available at:

Casper MTIP:

http://www.casperwy.gov/UserFiles/Servers/Server_62983/File/Government/Departments/Community%20Development/MPO/FY18-21%20MTIP.pdf

Cheyenne MTIP:

http://www.plancheyenne.org/wp-content/uploads/2012/10/The-18 21 TIPwith-sign.pdf

SECTION 5310 - ENHANCED MOBILITY OF SENIORS AND INDIVIDUALS WITH DISABILITIES

This program is intended to enhance mobility for seniors and persons with disabilities by providing funds for programs to serve the special needs of transit-dependent populations beyond traditional public transportation services and Americans with Disabilities Act (ADA) complementary paratransit services.

This program provides formula funding to increase the mobility of seniors and persons with disabilities. The former New Freedom program (Section 5317) is folded into this program. The New Freedom program provided grants for services for individuals with disabilities that went above and beyond the requirements of the Americans with Disabilities Act (ADA). Activities eligible under New Freedom are now eligible under the Enhanced Mobility of Seniors and Individuals with Disabilities program. Using these funds for operating expenses requires a 50% local match while using these funds for capital expenses (including acquisition of public transportation services) requires a 20% local match.

<u>SECTION 5311 – FORMULA GRANTS FOR RURAL AREAS</u>

This program provides capital, administrative and operating assistance to State agencies, local governments, Indian tribes and non-profit organizations providing public transportation services in rural areas, defined as areas with fewer than 50,000 residents. The program remains largely unchanged under the FAST Act. Activities eligible under the former Job Access and Reverse Commute (JARC) program (Section 5316), which provided services to low-income individuals to access jobs, are now eligible under the Rural Area Formula program. Projects must benefit residents in non-urbanized areas of Wyoming. Section 5311 provides up to 80% for preventive maintenance, capital and administrative costs and 56.56% of the operating needs of transportation providers.

SECTION 5311(f) – INTERCITY BUS PROGRAM

This section requires each state to spend 15% of its annual Section 5311 apportionment to develop and support a program of projects for intercity bus transportation. The goal of the program is to connect isolated rural areas throughout the country to larger communities. Wyoming has identified six potential routes that support this goal and serve the people of Wyoming. In Wyoming, intercity bus service is a vital link between otherwise isolated rural communities to other areas of the state and the rest of the nation.

SECTION 5339 – BUS AND BUS FACILITIES

This capital program provides funding to replace, rehabilitate and purchase buses and related equipment and to construct bus-related facilities. Eligible capital projects include the acquisition of buses for fleet and service expansion, bus maintenance and administrative facilities, transfer facilities, bus malls, transportation centers, intermodal terminals, park-and-ride stations, acquisition of replacement vehicles, bus rebuilds, passenger amenities such as passenger shelters and bus stop signs, accessory and miscellaneous equipment such as mobile radio units, supervisory vehicles, fare boxes, computers, and shop and garage equipment. This is an apportionment program divided between the Rural and Urban areas of Wyoming. The urban areas of Wyoming are Casper and Cheyenne. This program requires a 20% local match.

BUS CATEGORIES PER FTA C 5010

- Heavy-duty large bus buses with a minimum service life of 12 years or 500,000 miles, approximately 35-40 feet in length as well as articulated buses
- Heavy-duty small bus buses with a minimum service life of 10 years or 350,000 miles, approximately 30 feet in length
- Medium-duty mid-size bus buses with a minimum service life of 7 years or 200,000 miles, approximately 25-35 feet in length
- Light-duty mid-size bus buses with a minimum service life of 5 years or 150,000 miles, approximately 25-35 feet in length
- Light-duty small bus buses with a minimum service life of 4 years or 100,000 miles. Cutaways and modified vans, approximately 16-28 feet in length

The following is a list of all eligible applicants for FTA programs 5310, 5311, 5339 and 5305(e). Other non-profit groups that provide public transportation service and would meet the requirements of the individual program will be evaluated on a case by case situation. Funding has been awarded for FY2018 for numerous projects and will be solicited on an annual basis for subsequent years.

ACTA	High Country Senior Citizens - Dubois	Southern Teton Area Rapid Transit - START
Alltrans, Inc.	Hot Springs County Sr. Citizens Center -	START
, and ario, mo.	Thermopolis	Star Valley Chamber of Commerce
Baggs Assisted Care Facility	Jefferson Lines	Star Valley Senior Citizens - Afton
Black Hills Stage Lines	Kemmerer Senior Citizens Assoc.	SW. Sublette Co. Pioneers - Big Piney
Buffalo Senior Center	Lander Senior Citizens Center	Sweetwater Co. Transit Authority Resources - STAR
Campbell County Senior Citizens - Gillette	Meeteetse Recreation District	Ten Sleep Senior Center
Carbon County Senior Services - Rawlins	N. Big Horn Senior Center - Lovell	Thayne Senior Center
Casper Area Transportation Coalition	Niobrara Senior Center - Lusk	Town of Mills
Cheyenne Transit Program	Panther International	Uinta Senior Citizens - Evanston
Child Development Services of Fremont Co Riverton	Pine Bluffs Seniors	University of Wyoming - Laramie
Children's Learning Center - Jackson	Powell Senior Citizens Ago-Go	Warm Valley Senior Center
City of Casper	Rehabilitation Ent. Of North Eastern Wy - Renew - Sheridan	Washakie County Senior Services - Worland
City of Cheyenne	Rendezvous Pointe - Pinedale	Weston County Senior Services - Newcas- tle
Cody Council on Aging	Riverton Senior Citizens Center	Wyoming Independent Living
Converse County Aging Services - Douglas	S. Big Horn Senior Citizens - Greybull	Wyoming Services for Independent Living
Crook County Senior Services - Sundance	Senior Center of Jackson Hole	
Diversified Services	Senior Citizens Council - Sheridan	
Eppson Center for Seniors - Laramie	Services for Seniors - Wheatland	
Fremont Co. Association of Gov'ts - Wind River Transit	Shoshone & Arapahoe Tribes	
Goshen Co Senior Friendship Center - Tor- rington	Shoshoni Senior Citizens Center	

WYOMING PROGRAM OF PROJECTS FTA VEHICLES – SECTION 5310

FY 2018 - FY 2021

Mobility Management (MM) is currently a statewide project designed to assist with the coordination of transportation services on the local level. The project lead to the development and continued maintenance of the website www.WyomingTransportationProviders.org that includes a comprehensive listing of available public and private transportation providers throughout Wyoming. The next phase of MM will be to assist WYDOT and local entities with the creation of Coordinated Transportation Plans and work to find solutions to mobility issues that impact the people of Wyoming.

Wyoming Independent Living and Wyoming Services for Independent Living administer the Voucher and Mobility Management Projects through annual project agreements with WYDOT.

	FY 2018	FY2019	FY 2020	FY 2021
Section 5310 Estimated Apportionment	\$ 426,300	\$ 426,300	\$ 426,300	\$ 426,300
Urban Funding – Carryover Previous Year	106,580	Unknown	Unknown	Unknown
Statewide Funding – Carryover Previous Year	<u>82,137</u>	<u>Unknown</u>	<u>Unknown</u>	<u>Unknown</u>
Total Available	\$ 615,017	\$ 426,300	\$ 426,300	\$ 426,300
Urban Funding	323,201	216,621	216,621	216,621
Statewide Funding	291,816	209,679	209,679	209,679
Mobility Management				
Urban Funding	-58,455	-58,455	-58,455	-58,455
Statewide Funding	-60,000	-60,000	-60,000	-60,000
Voucher Program				
Urban Funding	-87,000	-87,000	-87,000	-87,000
Statewide Funding	-77,920	-77,920	-77,920	-77,920
Capital & Operating Available				
Urban Funding	\$177,746	\$71,166	\$71,166	\$71,166
Statewide Funding	\$153,896	\$71,759	\$71,759	\$71,759

FTA RURAL PUBLIC TRANSIT - SECTION 5311

FY 2018 - FY 2021

WYDOT funds approximately fourteen rural public transit providers under Section 5311. These rural transit agencies provide services in twelve of Wyoming's twenty-three counties, with the state's rural transit funding increasing the reach of the program into every one of Wyoming's counties.

Agencies to be Federally funded for FY 2018

- -Wind River Transportation Authority
 - (Wind River Indian Reservation and Fremont County)
- -Sweetwater Transit Authority (Rock Springs & Green River)
- -Campbell County Seniors (Gillette & Campbell County)
- -Riverton Senior Center (Riverton and Fremont County)
- -Buffalo Senior Center (Buffalo and Johnson County)
- -Wyoming Independent Living & Rehabilitation

- -University of Wyoming TransPark Wyoming)
- -Southern Teton Area Rapid Transit START (Jackson)
- -Sheridan Mini-Bus (Sheridan and Sheridan County)
- -Converse County Aging Services (Douglas, Glenrock & Converse County)
- -Torrington Friendship Senior Center (Torrington & Goshen County)
- -Lander Senior Center (Lander and Fremont County)
- -Wyoming Services for Independent Living

Estimated Section 5311 Allocations

	FY 2018	FY 2019	FY 2020	FY 2021
Estimated Section 5311 Apportionment	\$6,326,124	\$6,326,124	\$6,326,124	\$6,326,124
Estimated RTAP Apportionment	99,306	99,306	99,306	99,306
Less State Administration*	- 632,612	-632,612	-632,612	-632,612
Less Intercity Bus**	-948,919	-948,919	-948,919	-948,919
Less RTAP Apportionment***	-99,306	-99,306	-99,306	-99,306
Federal Funds Available for Rural Transit Program	\$4,744,593	\$4,744,593	\$4,744,593	\$4,744,593
State Public Transit Funds****	1,500,000	1,500,000	1,500,000	1,500,000
Federal Funds – Estimated Carryover	325,000	Unknown	Unknown	Unknown
Federal State Administration – Estimated Carryover	0	Unknown	Unknown	Unknown
Federal Intercity Bus – Estimated Carryover	105,662	Unknown	Unknown	Unknown
State Public Transit Funds – Estimated Carryover	200,000	Unknown	Unknown	Unknown
Total Rural Transit Program	\$6,875,255	\$6,244,593	\$6,244,593	\$6,244,593

^{*}Calculated at 10% of the estimated 5311 apportionment.

^{**}Calculated at 15% of the estimated 5311 apportionment.

^{***}RTAP (Rural Transportation Assistance Program) – provides funding to assist in the design and implementation of training and technical assistance projects, Research and other support services to meet the needs of transit operators. This funding is used by WYDOT and WYTRANS.

^{****}As per Wyoming S.S. 24-15-101, 1999 Session.

FTA PUBLIC TRANSIT - SECTION 5339

FY 2018 – FY 2021

A new formula grant program is established under Section 5339, replacing the previous Section 5309 discretionary Bus and Bus Facilities program. Projects have been solicited for FY2018 utilizing funds from the 2017 apportionment. Projects will be solicited for future fiscal years depending on the publishing of the guidance for the program and the apportionment available.

	2018	2019	2020	2021
Section 5339 Estimated Apportionment Urban Estimated Funding Statewide Estimated Funding	\$ 206,645 1,750,000	\$ 206,645 1,750,000	\$ 206,645 1,750,000	\$ 206,645 1,750,000
Urban Estimated Carryover Statewide Estimated Carryover	79,868 1,425,051	Unknown Unknown	Unknown Unknown	Unknown Unknown
Total Urban	\$ 286,513	\$ 206,645	\$ 206,645	\$ 206,645
Total Statewide	3,175,051	1,750,000	1,750,000	1,750,000
Total	\$ 3,461,564	\$ 1,956,645	\$ 1,956,645	\$ 1,956,645

FTA RURAL PUBLIC TRANSIT - SECTION 5311(f) Intercity Bus

FY 2018 – FY 2021

The Intercity Bus program in Wyoming is primarily used to connect rural areas with larger regional intercity bus carriers. Consistent with this goal, the current high priority projects in Wyoming are:

- I-90 South Dakota state line to Montana state line;
- Wyoming 191,89, 30, 189 & I-80 Jackson to Utah state line;
- I-25 Colorado state line to Casper and Casper to Buffalo, and
- Wyoming 20/26, 20/16/14, US alt 14 and US 310/WYO789 Big Horn Basin

.

Estimated 5311(f) Allocations

	FY 2018	FY 2019	FY 2020	FY 2021
Intercity Bus Apportionment	\$948,919	\$948,919	\$948,919	\$948,919
Estimated Carryover	105,662	Unknown	Unknown	Unknown
Total Available for Intercity Bus Projects	\$1,054,581	\$948,919	\$948,919	\$948,919

FTA RURAL PUBLIC TRANSIT – SECTIONS 5305(d) and 5305(e) Metropolitan Planning/State Planning and Research Programs

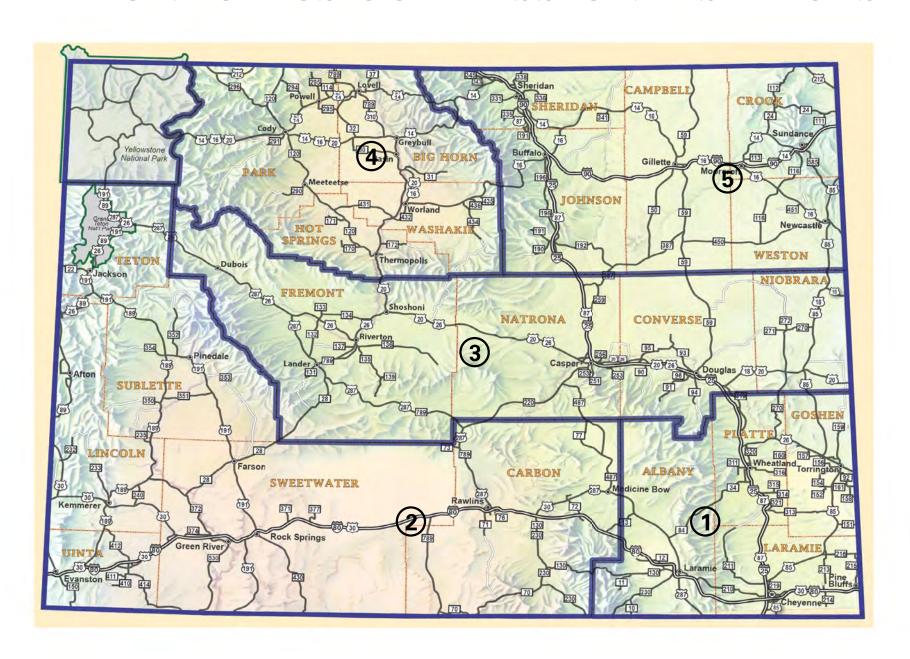
FY 2018 – FY 2021

These programs are for planning funds for Metropolitan and Statewide Rural areas to foster the development of coordinated community and regional transit planning.

Estimated 5305(e) and 5305(d) Allocations

	FY 2018	FY 2019	FY 2020	FY 2021
Section 5305(d) – Metropolitan Planning	\$430,404	\$430,404	\$430,404	\$430,404
Section 5305(e) – Statewide Planning	112,388	112,388	112,388	112,388
Section 5305(e) – Statewide Carryover	174,257	Unknown	Unknown	Unknown
Total Available for Planning Projects	\$717,049	\$542,792	\$542,792	\$542,792

AERONAUTICS COMMISSION DISTRICTS



AERONAUTICS COMMISSION DISTRICTS



JOHN NEWTON - AT LARGE CODY



SIGSBEE DUCK -AT LARGE ROCK SPRINGS



CHUCK BROWN III WHEATLAND



BRUCE MCCORMACK
CODY



2DOYLE VAUGHAN
JACKSON



PETE SCHOONMAKER
SHERIDAN
CHAIRMAN



WILLIAM DEVORE
CASPER
VICE CHAIRMAN

AERONAUTICS INTRODUCTION

In accordance with Wyoming Statutes §§ 10-3-401 and 10-3-402, the State of Wyoming invests in a system of approximately forty publicuse, locally-owned airports located throughout the state. The Aeronautics Division maintains a statewide system of airport capital improvement projects, known as the Wyoming Aviation Capital Improvement Plan (WACIP), which is included as part of the Wyoming Department of Transportation's State Transportation Improvement Program (STIP). The WACIP is a five year plan that is a collaborative process involving citizens, airport users, airport sponsors, the Division and the Federal Aviation Administration (FAA). Creation of the WACIP is a year-long process which begins at the local level and results in a group of projects being submitted by each sponsor to the Division during the annual planning update. This is followed by an extensive review and prioritization by Division staff, as well as coordination with the FAA. The proposed WACIP is then sent back to the sponsor for comment before final consideration by the Wyoming Aeronautics Commission (WAC). It is important to note that the WACIP is a dynamic document with modifications submitted to the WAC for consideration each month. A two-year "snapshot" of the WACIP is taken in approximately June of each year and included in the STIP.

In administering the grants program, WS §10-3-401(d) requires that the WAC "establish, amend and have available" a five year capital improvement plan for airports in the state. The inclusion of the WACIP in the STIP is intended to satisfy this requirement. As mentioned above, the WACIP is regulated by a seven-member Aeronautics Commission made up of representatives from five districts and two members that serve at-large who are appointed by the governor and confirmed by the senate. The Director of WYDOT is an ex-officio member of the commission.

Wyoming is a channeling act state as referenced in WS §10-3-201(b). This means that in most cases when federal funds are used to finance airport development in Wyoming, the airport sponsor submits requests for reimbursement to the Division with the state making payment directly to the airport. The FAA is then billed by the state for the federal portion of the grant payment.

Federal funds are provided to the airports in varying percentages based on the airport category. Normally primary commercial service airports receive 93.75% and general aviation airports receive 90%. These funds are awarded directly to the airport by the FAA. In many states, the local airport pays the remaining balance. In Wyoming, however, the state invests in airport construction and improvement as well as air service enhancement. State and local shares of the remaining balance are based on the type of project and are defined in commission Policy and Procedures.

Development of a statewide capital improvement plan such as the WACIP is a complex process involving many different entities representing different constituencies. WYDOT is committed to achieving a safe, integrated aviation system that accommodates the wide variety of uses that occur at airports within the state. The WACIP is a collaboration of these different interests and commitment by each stakeholder to develop the state aviation system in the public interest.

For additional information on the Aeronautics Program contact Amy Surdam, Administrator at (307) 777-3952, 200 East 8th Avenue, Cheyenne, Wyoming 82001.

ELEMENTS COMPRISING THE WYOMING AVIATION CAPITAL IMPROVEMENT PLAN (WACIP)

STAKEHOLDERS

- Airports
- Airport Sponsors
- Professional
- Consultants
- •Wyoming Aeronautics
- Commission (WAC)
- •Aeronautics Division
- •Federal Aviation
- Administration (FAA)
- •Airport users and communities

PROJECT SOURCES

- Airport Layout Plans
- Master Plans
- Environmental
- Assessments
- •Aeronautics Division Inputs
- •Priority Rating Model (PRM)
- •Wyoming State Aviation System Plan
- (WYSASP)
- •Pavement
- Management Plans

PROCESS

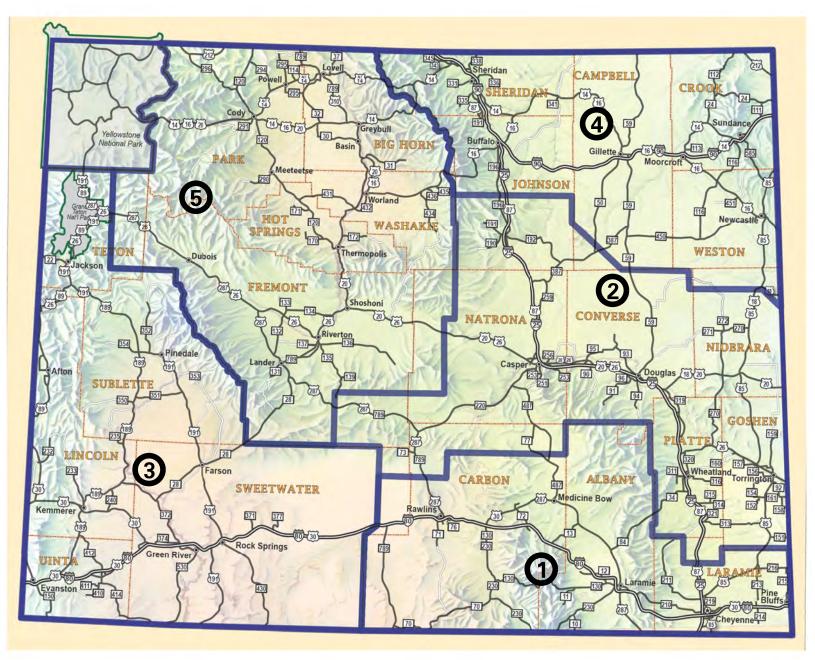
- •Sponsors submit 5year plan of Airport Capital Improvements annually
- •Each project is reviewed, prioritized (using the PRM), evaluated for funding, and programmed •incorporated into a statewide fiscally balanced plan (WACIP)
- •Final written comments from airport sponsors are reviewed by Division and presented to the WAC

WYOMING
AERONAUTICS
COMMISSION
•Evaluates airport
sponsor comments
and seeks public
input
•Approves WACIP

WAC Approved
WACIP
published with
Wyoming State
Transportation
Improvement
Program (STIP)



HIGHWAY DISTRICTS

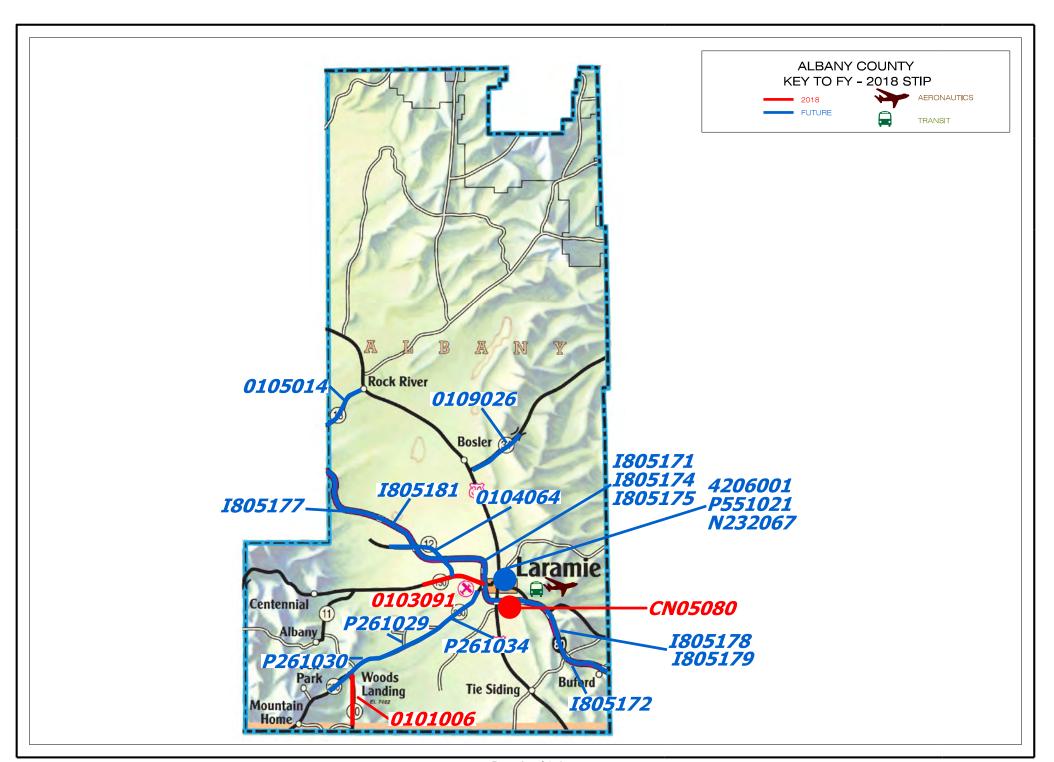


ENGINEERING CONTACTS

Wyoming Department of Transportation
William T. Panos, Director
Gregg C. Fredrick, Chief Engineer
Keith R. Fulton, Assistant Chief Engineer, Engineering and Planning
Mark J. Gillett, Assistant Chief Engineer, Operations
5300 Bishop Boulevard
Cheyenne, Wyoming 82009
Phone (307) 777-4484

- District 1
 Tom DeHoff, District Engineer
 3411 South Third Street
 Laramie, Wyoming 82070
 Phone (307) 745-2100
- District 2
 Lowell Fleenor, District Engineer
 900 Bryan Stock Trail
 Casper, Wyoming 82601
 Phone: (307) 473-3200
- District 3
 Keith Compton, District Engineer
 3200 Elk Street
 Rock Springs, Wyoming 82902
 Phone (307) 352-3000

- District 4
 Scott Taylor, District Engineer
 10 East Brundage Lane
 Sheridan, Wyoming 82801
 Phone (307) 674-2300
- District 5
 Pete Hallsten, District Engineer
 218 West C Street
 Basin, Wyoming 82410
 Phone (307) 568-3400





STATE TRANSPORTATION IMPROVEMENT PROJECTS CONSTRUCTION

Albany County Fiscal Year 2018

Transportation Projects

Trans Comm						Begin	End			Cost \$1000			
Dist	Project		General Location	Detail Location	LRS ID	RM	RM	Length	Character of Work	Federal	State	Other	Total
2	SCP-TC 0.09	0101006	WOODS LANDING TO COLORADO	WOODS LANDING SOUTH/WY 10	101	0.09	9.12	9.03	PAVEMENT REHABILITATION	0	2,084	0	2,084
2	SCP-TC 0.00	0103091	LARAMIE TO CENTENNIAL	LARAMIE WEST/WY 130	103	0.00	10.00	10.00	PAVEMENT REHABILITATION	0	2,494	0	2,494
2	RHC 2.48	CN05080	ALBANY COUNTY	UPRR 810427N	5012	2.48	2.48	0.00	RAILROAD	93	0	93	186

FY TOTAL: 19.03 93 4,578 93 4,764

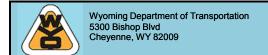
Transit Projects

Trans Comm				Funding			Cost	\$1000	
Dist	Location	Eligible Provider		Source	Character of Work	Federal	State	Other	Total
2	LARAMIE	EPPSON CENTER FOR SENIORS		STATE	CAPITAL/OPERATING/ADMIN/PM	0	68	37	105
2	LARAMIE	UNIVERSITY OF WYOMING		5311	CAPITAL/OPERATING/ADMIN/PM	1,247	0	771	2,018
					PURCHASE TWO LIGHT-DUTY				
2	LARAMIE	UNIVERSITY OF WYOMING		5339	SMALL BUSES	35	0	35	70
					PURCHASE MEDIUM-DUTY MID-				
2	LARAMIE	UNIVERSITY OF WYOMING		5339	SIZE BUS	329	0	82	411
2	LARAMIE	UNIVERSITY OF WYOMING		5305e	PLANNING PROJECT	136	0	14	150
			FY	TOTAL:		1,746	68	939	2,754

Aeronautics Projects

Aero Comm							Cost	\$1000	
Dist	Location				Character of Work	Federal	State	Other	Total
1	LARAMIE				REHABILITATE R/W 3/21	5,505	220	147	5,872
1	LARAMIE				SEAL COAT AND MARK AIRSIDE PAVEMENTS	0	544	136	680

FY TOTAL: 5,505 764 283 6,552



STATE TRANSPORTATION IMPROVEMENT PROJECTS **ENGINEERING**

Albany County

Transportation Projects

Fiscal Year 2019

Trans Comm						Begin	End				Cost	\$1000	
Dist	Project		General Location	Detail Location	LRS ID	RM	RM	Length	Character of Work	Federal	State	Other	Total
2	NHPPI 330.24	1805172	LARAMIE TO CHEYENNE	COUNTY LINE WEST	80	330.24	336.60	6.36	PAVEMENT REHABILITATION	5,023	392	0	5,415
2	NHPPI 291.46	1805174	RAWLINS TO LARAMIE	HERRICK LANE TO QUEALY DOME EAST		291.46	299.50	8.04	PAVEMENT REHABILITATION	6,349	496	0	6,845
2	SCP-TC 22.16	P261030	LARAMIE TO COLORADO	HARMONY-MOUNTAIN HOME/WY 230	26	22.16	33.04	10.88	PAVEMENT REHABILITATION	0	4,422	0	4,422
2	STP 328.52	P551021	LARAMIE	GRAND AVENUE/3RD STREET TO 15TH STREET	55	328.52	329.32	0.81	PAVEMENT REHABILITATION	2,705	284	0	2,989

FY TOTAL: 26.09 14,077 5,594 0 19,671

Aeronautics Projects

Fiscal Year 2019

Aero Comm							Cost	\$1000	
Dist	Location				Character of Work	Federal	State	Other	Total
					REHABILITATE COMMERCIAL				
1	LARAMIE				APRON, PH III DESIGN	200	8	5	213
			EV 1	OTAL:		200			212

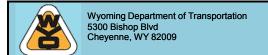
FY TOTAL:

Transportation Projects

Fiscal Year 2020

Trans Comm						Begin	End				Cost	\$1000	
Dist	Project		General Location	Detail Location	LRS ID	RM	RM	Length	Character of Work	Federal	State	Other	Total
2	SCP-TC 0.10	0104064	LARAMIE	HERRICK LANE/WY 12	104	0.10	12.18	12.08	PAVEMENT REHABILITATION	0	1,876	0	1,876
				TELEPHONE CANYON									
2	NHPPI 319.00	1805178	LARAMIE TO CHEYENNE	STRUCTURE NO. BLJ	80	319.00	324.00	5.00	STRUCTURE REPAIR	2,281	178	0	2,459
2	HSIP 280.90	1805181	TRANSPORTATION DISTRICT 1	* I-80/SIGN UPGRADE	80	280.90	336.60	55.70	SAFETY IMPROVEMENTS	835	65	0	900
2	SCP-TC 11.50	P261029	LARAMIE TO WOODS LANDING	HARMONY/WY 230	26	11.50	22.16	10.66	PAVEMENT REHABILITATION	0	4,811	0	4,811
•	•		•	•		EV 7	TOTAL.	02.44		2 440	C 020	^	40.040

FY TOTAL: 10,046



STATE TRANSPORTATION IMPROVEMENT PROJECTS ENGINEERING

Albany County

Aeronautics Projects Fiscal Year 2020

Aero Comm							Cost	\$1000	
Dist	Location				Character of Work	Federal	State	Other	Total
					EXPAND COMMERCIAL				
1	LARAMIE				TERMINAL, PH II	0	960	640	1,600
					REHABILITATE COMMERCIAL				
1	LARAMIE				APRON, PH III	1,800	72	48	1,920
1	LARAMIE				ACQUIRE SRE	0	630	70	700
			EVI	OTAL.		4 000	4.000	750	4 000

FY TOTAL: 1,800 1,662 758 4,220

Transportation Projects

Fiscal Year 2021

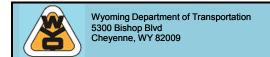
Trans Comm						Begin	End				Cost	\$1000	
Dist	Project		General Location	Detail Location	LRS ID	RM	RM	Length	Character of Work	Federal	State	Other	Total
2	STP 0.00	0105014	MCFADDEN TO ROCK RIVER	ALBANY COUNTY SECTION/WY 13	105	0.00	8.04	8.04	PAVEMENT REHABILITATION	3,091	325	0	3,416
2	SCP-TC 0.00	0109026	BOSLER TO WHEATLAND	WY 34	109	0.00	9.70	9.70	PAVEMENT REHABILITATION	0	4,231	0	4,231
2	NHPPI 282.65	1805177	RAWLINS TO LARAMIE	QUEALY DOME WEST	80	282.65	291.46	8.81	PAVEMENT REHABILITATION	7,525	587	0	8,112
				3RD STREET/CURTIS STREET-									
2	STP 327.37	N232067	LARAMIE	BOSWELL DRIVE	23	327.37	400.80	73.43	PAVEMENT REHABILITATION	4,355	458	0	4,813
						EV 1	TOTAL .	00 08		1/ 071	5 601	0	20 572

Aeronautics Projects

Fiscal Year 2021

Aero Comm							Cost	\$1000	
Dist	Location				Character of Work	Federal	State	Other	Total
					CONDUCT PLANNING STUDY,				
1	LARAMIE				MASTER PLAN	440	18	12	469
1	LARAMIE				REPLACE SRE	0	270	30	300
1	LARAMIE				EXPAND ARFF BUILDING	560	22	15	597
			FY TO	TAL:		1,000	310	57	1,367

Page 28 of 149



STATE TRANSPORTATION IMPROVEMENT PROJECTS ENGINEERING

Albany County

Transportation Projects

Fiscal Year 2022

Trans Comm						Begin	End				Cost	\$1000	
Dist	Project		General Location	Detail Location	LRS ID	RM	RM	Length	Character of Work	Federal	State	Other	Total
2	NHPPI-PM 310.00	1805175	LARAMIE	CURTIS STREET-THIRD STREET	80	310.00	313.80	3.80	PAVEMENT REHABILITATION	1,875	146	0	2,021
2	NHPPI 324.01	1805179	LARAMIE TO CHEYENNE	* VEDAUWOO WEST	80	324.01	330.24	6.23	PAVEMENT REHABILITATION	5,243	409	0	5,652
2	SCP-TC 3.45	P261034	LARAMIE TO WOODS LANDING	LAKE HATTIE SEC/WY 230	26	3.45	11.50	8.05	PAVEMENT REHABILITATION	0	3,956	0	3,956
						FY 1	ΓΩΤΔΙ ·	18.08		7 118	4 511	0	11 629

Aeronautics Projects

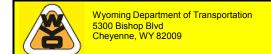
Fiscal Year 2022

Aero Comm							Cost	\$1000	
Dist	Location				Character of Work	Federal	State	Other	Total
					EXTEND TAXIWAY D TO RW 3,				
1	LARAMIE				DESIGN AND EA	300	12	8	320
					SEAL COAT AND MARK AIRSIDE				
1	LARAMIE				PAVEMENTS	0	700	78	778
1	LARAMIE				ACQUIRE ARFF VEHICLE	700	28	19	747
			FY 1	OTAL:		1,000	740	104	1,844

Transportation Projects

Fiscal Year 2023

Trans Comn	ı					Begin	End				Cost	\$1000	
Dist	Project		General Location	Detail Location	LRS ID	RM	RM	Length	Character of Work	Federal	State	Other	Total
				CURTIS STREET INTERCHANGE/I-								i	
2	NHPPI-BR 310.45	1805171	LARAMIE	80	80	310.45	310.45	0.00	BRIDGE REPLACEMENT	6,775	529	0	7,304
						FY T	ΓΟΤΔΙ ·	0.00		6 775	529	0	7 304



STATE TRANSPORTATION IMPROVEMENT PROJECTS PRELIMINARY ENGINEERING

Albany County

Transportation Projects

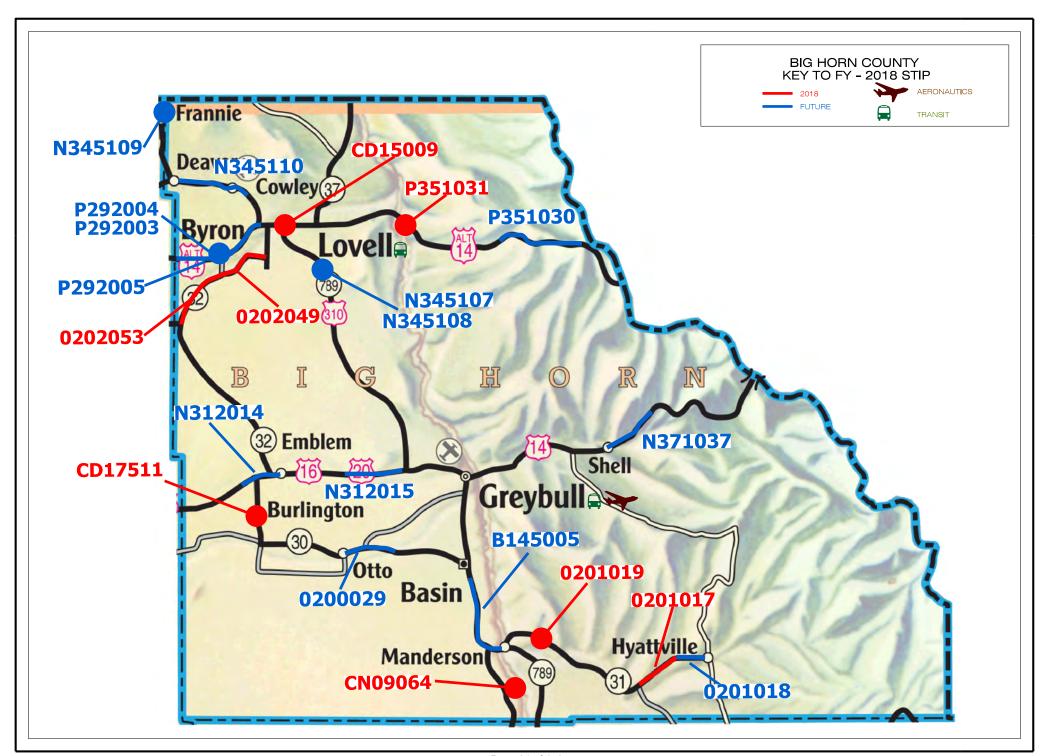
Fiscal	١ ١	/	20	10
risca		ı eai	ZU	, 10

Trans Con	m					Begin	End				Cost \$1000		
Dist	Project		General Location	Detail Location	LRS ID	RM	RM	Length	Character of Work	Federal	State	Other	Total
				* SUMMIT INTERCHANGE TO I-25									
2	SCP 323.00	1805182	INTERSTATE 80 TO CHEYENNE	CHEYENNE	80	323.00	359.60	36.60	STUDIES	0	30	0	30
FY TOTAL: 36.60									0	30	0	30	

Transportation Projects

Fiscal Year 2022

Trans Comm						Begin	End				Cost \$1000		
Dist	Project		General Location	Detail Location	LRS ID	RM	RM	Length	Character of Work	Federal	State	Other	Total
				BILL NYE/BOULDER AVE TO 15TH CORTHELL AVE/WHITMAN TO BILL									
2	STPU-LA 0.00	4206001	LARAMIE	NYE AVE	4206	0.00	0.00	0.00	NEW CONSTRUCTION	20	0	2	22
	FY TOTAL: 0.00								20	0	2	22	





Big Horn County Fiscal Year 2018

Transportation Projects

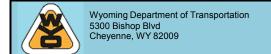
Trans Comm						Begin	End				Cost	\$1000	
Dist	Project		General Location	Detail Location	LRS ID	RM	RM	Length	Character of Work	Federal	State	Other	Total
				SHOSHONE AVE FROM MAIN ST TO 10TH ST SIDEWALK									
5	CD 0.00	CD15009	LOVELL	LPA-TOWN OF LOVELL	10509	98.94	99.17	0.23	COMMUNITY DEVELOPMENT	185	0	46	231
5	CD 0.00	CD17511	BURLINGTON	VARIOUS LOCATIONS LPA - TOWN OF BURLINGTON	10424	100.11	100.30	0.19	COMMUNITY DEVELOPMENT	72	0	18	90
5	RHC-P 0.00	CN09064	BIG HORN COUNTY	* COUNTY ROAD 249/RAIRDEN LANE 090851S	5191	1.97	1.97	0.00	RAILROAD	226	0	25	251
5	SCP-TC 14.80	0201017	MANDERSON TO HYATTVILLE	HYATTVILLE WEST	201	14.80	19.20	4.40	PAVEMENT REHABILITATION	0	2,226	0	2,226
5	SCP 0.00	0201019	MANDERSON TO HYATTVILLE	MANDERSON-HYATTVILLE/WY 31 STRUCTURE EAST OF MANDERSON	201	5.49	5.49	0.00	DRAINAGE REPAIR	0	105	0	105
5	SCP-TC 100.06	0202049	LOVELL TO EMBLEM	LOVELL SOUTHWEST PHASE 2	202	100.06	105.26	5.20	PAVEMENT REHABILITATION	0	3,103	0	3,103
5	STP-RF 100.00	0202053	LOVELL TO EMBLEM	LOVELL CANAL SECTION	202	100.00	112.72	12.72	FENCING	348	37	0	385
5	RHC 55.5825	P351031	BIG HORN COUNTY	* US 14A 091517A	35	55.53	55.53	0.00	RAILROAD	41	0	41	82
						FY 1	OTAL:	22.74		872	5,471	130	6,473

Transit Projects

	. 0,000									
Trans Comm					Funding			Cost	\$1000	
Dist	Location	Eligible Provider			Source	Character of Work	Federal	State	Other	Total
5	LOVELL	NORTH BIG HORN SENIORS			STATE	CAPITAL/OPERATING/ADMIN/PM	0	51	28	80
5	GREYBULL	SOUTH BIG HORN SENIORS			STATE	CAPITAL/OPERATING/ADMIN/PM	0	56	34	90
				FY 1	OTAL:		0	107	63	170

Aeronautics Projects

Aero Comm							Cost	\$1000	
Dist	Location				Character of Work	Federal	State	Other	Total
4	GREYBULL				EXPAND SRE BUILDING	225	15	10	250
			FY 1	OTAL:		225	15	10	250



Big Horn County

Transportation Projects

Fiscal Year 2019

Trans Comm						Begin	End				Cost	\$1000	
Dist	Project		General Location	Detail Location	LRS ID	RM	RM	Length	Character of Work	Federal	State	Other	Total
5	STP 107.02	0200029	BASIN TO BURLINGTON	OTTO EAST	200	107.02	112.00	4.98	PAVEMENT REHABILITATION	1,375	144	0	1,519
5	NHPP 230.00	N345108	GREYBULL TO LOVELL	LOVELL SOUTH	34	230.00	235.42	5.42	PAVEMENT REHABILITATION	2,342	246	0	2,588
5	SCP-TC 15.08	N371037	SHELL TO BURGESS JUNCTION	SHELL EAST	37	15.08	19.63	4.55	PAVEMENT REHABILITATION	0	2,245	0	2,245

FY TOTAL: 14.95 3,717 2,635 0 6,352

Aeronautics Projects

Fiscal Year 2019

Aero Comm							Cost	\$1000	
Dist	Location				Character of Work	Federal	State	Other	Total
					SEAL COAT AND MARK AIRSIDE				
4	COWLEY				PAVEMENTS	0	167	19	186
					SEAL COAT AND MARK AIRSIDE				
4	GREYBULL				PAVEMENTS	0	410	46	455
			EVI	COTAL.		•	577	6.4	644

FY TOTAL: 0 577 64 641

Transportation Projects

Fiscal Year 2020

	Trans Comm						Begin	End				Cost	\$1000	
	Dist	Project		General Location	Detail Location	LRS ID	RM	RM	Length	Character of Work	Federal	State	Other	Total
Ī	5	STP 19.20	0201018	MANDERSON TO HYATTVILLE	ALKALI CREEK SECTION	201	19.20	22.09	2.89	PAVEMENT REHABILITATION	1,208	127	0	1,335
					US 16 & 20 BETWEEN									
	5	NHPP-GM 185.62	B145005	MANDERSON TO BASIN	MANDERSON AND BASIN	34	185.62	194.79	9.17	GRADING	1,357	143	0	1,500

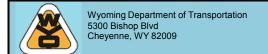
FY TOTAL: 12.06 2,565 270 0 2,835

Aeronautics Projects

Fiscal Year 2020

Ī	Aero Comm								Cost	\$1000	
	Dist	Location					Character of Work	Federal	State	Other	Total
Į	4	COWLEY					CONSTRUCT WILDLIFE FENCE	750	50	33	833
			•	<u> </u>		OTAL.		750	ΕO	22	022

FY TOTAL:



Big Horn County

Transportation Projects

Fiscal Year 2021

Trans Comm						Begin	End				Cost	\$1000	
Dist	Project		General Location	Detail Location	LRS ID	RM	RM	Length	Character of Work	Federal	State	Other	Total
5	NHPP 83.33	N312014	CODY TO GREYBULL	EMBLEM SECTION	31	83.33	93.35	10.02	PAVEMENT REHABILITATION	3,235	340	0	3,575
5	NHPP 242.94	N345110	COWLEY TO DEAVER	* WEST COWLEY	34	242.94	249.42	6.48	PAVEMENT REHABILITATION	2,986	314	0	3,300
5	STP 38.00	P292003	BYRON	EAST MAIN STREET	29	38.00	39.40	1.40	PAVEMENT REHABILITATION	1,870	197	0	2,067
5	STP-E 38.00	P292004	BYRON	NORTH CLOUD PEAK STREET	29	38.00	39.40	1.40	COMMUNITY DEVELOPMENT	400	0	99	499
	•		•	•		EV 7	TA1.	40.20	•	0.404	051	00	0.444

FY TOTAL: 19.30

Aeronautics Projects

Fiscal Year 2021

Aero Comm							Cost	\$1000	
Dist	Location				Character of Work	Federal	State	Other	Total
					REHABILITATE R/W 7/25 AND T/W				
4	GREYBULL				B, DESIGN	0	96	24	120
4	GREYBULL				RELOCATE HANGAR TAXILANE	450	30	20	500
	•		FY T	OTAL:		450	126	44	620

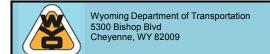
Transportation Projects

Fiscal Year 2022

Trans Comm						Begin	End				Cost	\$1000	
Dist	Project		General Location	Detail Location	LRS ID	RM	RM	Length	Character of Work	Federal	State	Other	Total
5	NHPP 93.35	N312015	EMBLEM TO GREYBULL	* DRY CREEK	31	93.35	100.75	7.40	PAVEMENT REHABILITATION	4,216	443	0	4,659
5	NHPP 230.00	N345107	GREYBULL TO LOVELL	US 310/WY 789	34	230.00	233.00	3.00	GRADING	1,017	107	0	1,124
5	STP 70.72	P351030	LOVELL TO BURGESS JUNCTION	MEDICINE WHEEL	35	70.72	80.45	9.73	PAVEMENT REHABILITATION	3,603	379	0	3,982
<u> </u>	•					FY 1	OTAL:	20 13		8 836	929	0	9 765

Aeronautics Projects

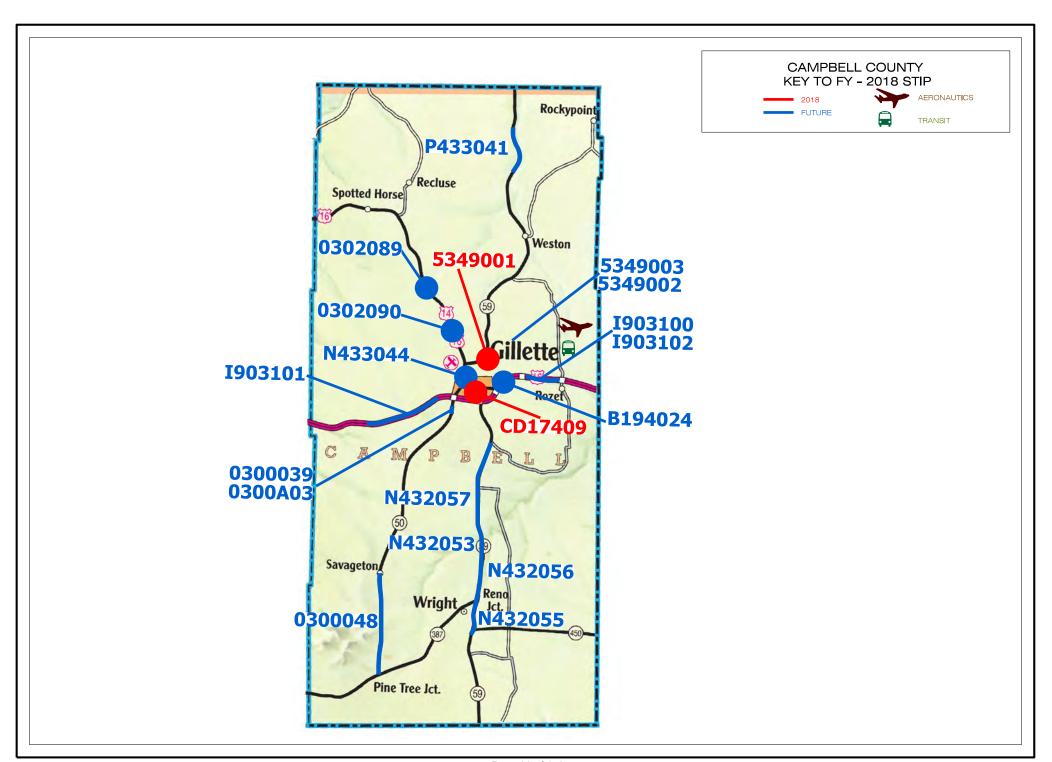
Aero Comm							Cost	\$1000	
Dist	Location				Character of Work	Federal	State	Other	Total
4	GREYBULL				REHABILITATE R/W 7/25 & T/W B	0	1,061	265	1,326
			FY 1	TOTAL:		0	1,061	265	1,326



Big Horn County

Transportation Projects

Trans (Comm						Begin	End				Cost	\$1000	
Dis	st	Project		General Location	Detail Location	LRS ID	RM	RM	Length	Character of Work	Federal	State	Other	Total
5	;	NHPP 249.42	N345109	DEAVER TO MONTANA	* MONTANA STATE LINE/FRANNIE	34	249.42	257.03	7.61	PAVEMENT REHABILITATION	3,620	380	0	4,000
5	;	STP 34.28	P292005	GARLAND TO BYRON	* SIDON CANAL	29	34.28	38.28	4.00	PAVEMENT REHABILITATION	2,262	238	0	2,500
•		•	•	•	•		FY 1	OTAL:	11 61		5 882	618	0	6 500





Fiscal Year 2018 Campbell

Transportation Projects

Trans Comm						Begin	End				Cost	\$1000	
Dist	Project		General Location	Detail Location	LRS ID	RM	RM	Length	Character of Work	Federal	State	Other	Total
4	STP 5.50	5349001		GILLETTE-MONTANA STATE LINE; COUNTY ROAD 38N NORTHERN EXTENSION; PHASE I	4622	5.50	9.80	4.30	NEW CONSTRUCTION	14,875	0	1,563	16,438
4	CD 111.28	CD17409		GILLETTE; S DALBEY PARK PATHWAY; WY 59 LPA - CITY OF GILLETTE	43	111.28	111.28	0.00	COMMUNITY DEVELOPMENT	275	0	69	344

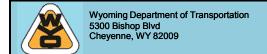
FY TOTAL: 4.30 15,150 0 1,632 16,782

Transit Projects

Trans Comm					Funding			Cost	\$1000	
Dist	Location	Eligible Provider			Source	Character of Work	Federal	State	Other	Total
4	GILLETTE	CAMPBELL COUNTY SENIORS			5311	CAPITAL/OPERATING/ADMIN/PM	174	0	109	283
						PURCHASE LIGHT-DUTY SMALL				
4	GILLETTE	CAMPBELL COUNTY SENIORS			5310	BUS	6	0	52	58
				FY 1	OTAL:		179	0	161	341

Aeronautics Projects

Aero Comm							Cost	\$1000	
Dist	Location				Character of Work	Federal	State	Other	Total
					RELOCATE TAXIWAYS "D" & "B" AND CONNECT PARALLEL				
5	GILLETTE				TAXIWAY "A" TO "E", DESIGN	500	20	13	533
			FY 7	OTAL:		500	20	13	533



Campbell

Transportation Projects

Fiscal Year 2019

Trans Comm	1					Begin	End				Cost	\$1000	
Dist	Project		General Location	Detail Location	LRS ID	RM	RM	Length	Character of Work	Federal	State	Other	Total
4	STP 3.01	0300039	GILLETTE	LAKEWAY ROAD SOUTH SECTION	300	3.01	5.08	2.07	RECONSTRUCTION	10,204	1,072	0	11,276
4	ARSCT 3.01	0300A03	GILLETTE	* WY 50-LAKEWAY SOUTH SECTION CAMPBELL COUNTY ARS	300	3.01	4.97	1.96	COMMUNITY DEVELOPMENT	0	0	319	319
4	STP 0.00	5349002	GILLETTE TO MONTANA	GILLETTE-MONTANA STATE LINE; COUNTY ROAD 38N SOUTHERN EXTENSION; PHASE II	4622	0.00	5.50	5.50	RECONSTRUCTION	9,325	0	7,772	17,097
4	STPU-GI 2.85	5349003	GILLETTE	INTERSECTION GARNER LAKE ROAD AND BOXELDER	5349	2.85	2.85	0.00	TRAFFIC SYSTEMS	498	0	52	550
4	STP-BR 4.13	B194024	TRANSPORTATION DISTRICT 4	STRUCTURE NO. FIT	5349	4.13	4.13	0.00	STRUCTURE REPAIR	905	95	0	1,000
4	HSIP 0.00	N433044	GILLETTE	INTERSECTIONS OF WARLOW DRIVE AND US 14/16, US 14/16 AND NORTH 4TH; 2ND AND BROOKS	43	115.28	115.28	0.00	TRAFFIC SYSTEMS	995	105	0	1,100

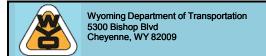
FY TOTAL: 9.53 21,927 1,272 8,143 31,342

Aeronautics Projects

Fiscal Year 2019

Aero Comm							Cost	\$1000	
Dist	Location				Character of Work	Federal	State	Other	Total
					RELOCATE TAXIWAYS "D" & "B" AND CONNECT PARALLEL				
5	GILLETTE				TAXIWAY "A" TO "E"	5,000	200	133	5,333

FY TOTAL: 5,000 200 133 5,333



Campbell

Transportation Projects

Fiscal Year 2020

Trans Comm						Begin	End				Cost	\$1000	
Dist	Project		General Location	Detail Location	LRS ID	RM	RM	Length	Character of Work	Federal	State	Other	Total
				WILDCAT CREEK, STRUCTURE NO.									
4	STP-BR 88.02	0302089	BUFFALO TO GILLETTE	CLF	302	88.02	88.02	0.00	BRIDGE REPLACEMENT	1,658	174	0	1,832
				RAWHIDE CREEK, STRUCTURE NO.									
4	STP-BR 96.14	0302090	BUFFALO TO GILLETTE	CLH	302	96.14	96.14	0.00	BRIDGE REPLACEMENT	2,764	290	0	3,054
4	NHPP 70.99	N432055	DOUGLAS TO GILLETTE	WRIGHT SECTION	43	70.99	77.08	6.09	ADDITIONAL LANES	14,666	1,541	0	16,207
4	NHPP-RF 77.08	N432056	WRIGHT TO GILLETTE	WY 59	43	77.08	85.65	8.57	FENCING	289	30	0	319
4	STP 155.20	P433041	GILLETTE TO MONTANA	WHITETAIL CREEK SECTION	43	155.20	163.50	8.30	RECONSTRUCTION	10,916	1,147	0	12,063
•	•	='	•	•	•								

FY TOTAL: 22.96 30,293 3,182 0 33,475

Aeronautics Projects

Fiscal Year 2020

Aero Comm							Cost	\$1000	
Dist	Location				Character of Work	Federal	State	Other	Total
5	GILLETTE				MARK AIRSIDE PAVEMENTS	0	144	16	160
5	GILLETTE				ACQUIRE SRE	1,000	40	27	1,067
			EV -	TOTAL :		1 000	101	12	1 227

FY TOTAL: 1,000 184 43 1,227

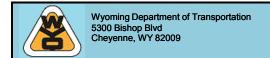
Transportation Projects

Fiscal Year 2021

Trans Comm						Begin	End				Cost	\$1000	
Dist	Project		General Location	Detail Location	LRS ID	RM	RM	Length	Character of Work	Federal	State	Other	Total
4	NHPP 77.97	N432053	RENO JUNCTION TO GILLETTE	GILLETTE SOUTH	43	77.97	101.38	23.41	ADDITIONAL LANES	4,367	459	0	4,826
•	•		•	•		FY T	OTAL:	23.41		4,367	459	0	4.826

Aeronautics Projects

Aero Comm							Cost	\$1000	
Dist	Location				Character of Work	Federal	State	Other	Total
5	GILLETTE				REPLACE ARFF EQUIPMENT	700	28	19	747
•	•		FY 1	OTAL:	•	700	28	19	747



Campbell

Transportation Projects

Fiscal Year 2022

Trans Comm						Begin	End				Cost	\$1000	
Dist	Project		General Location	Detail Location	LRS ID	RM	RM	Length	Character of Work	Federal	State	Other	Total
				ROZET SECTION EAST AND									
4	NHPPI 135.43	1903102	GILLETTE TO MOORCROFT	WEST/WESTBOUND LANE	90	135.43	145.20	9.77	PAVEMENT REHABILITATION	9,934	775	0	10,709
		•		_		FY 1	OTAL:	9.77	_	9.934	775	0	10.709

Transportation Projects

Fiscal Year 2023

Б	Trans Comm						Begin	End				Cost	\$1000	
	Dist	Project		General Location	Detail Location	LRS ID	RM	RM	Length	Character of Work	Federal	State	Other	Total
	4	STP 36.00	0300048	GILLETTE TO PINE TREE JUNCTION	*	300	36.00	52.67	16.67	ADDITIONAL LANES	6,523	685	0	7,208
					ROZET EAST AND									
	4	NHPPI 135.43	1903100	GILLETTE TO MOORCROFT	WEST/EASTBOUND LANE	90	135.43	145.20	9.77	PAVEMENT REHABILITATION	9,447	737	0	10,184
	4	NHPPI 112.50	1903101	BUFFALO TO GILLETTE	WILDHORSE CREEK SECTION	90	112.50	118.30	5.80	PAVEMENT REHABILITATION	5,894	460	0	6,354

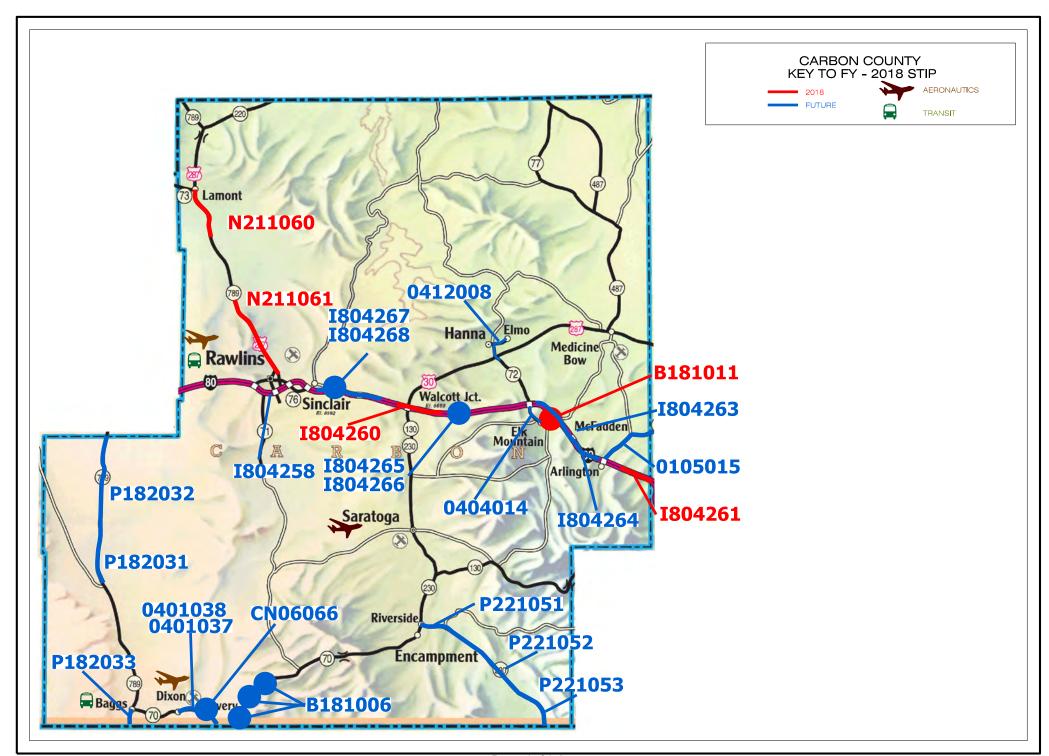
FY TOTAL: 32.24 21,864 1,882 0 23,746

Transportation Projects

Fiscal Year Future Year

Trans Co	nm						Begin	End				Cost	\$1000	
Dist	Dist Project		General Location		Detail Location	LRS ID	RM	RM	Length	Character of Work	Federal	State	Other	Total
4	NHPP 87.00	N432057	WRIGHT TO GILLETTE	WY 59		43	87.00	101.50	14.50	ADDITIONAL LANES	17,430	1,832	0	19,262

FY TOTAL: 14.50 17,430 1,832 0 19,262





Carbon Fiscal Year 2018

Transportation Projects

Trans Comm						Begin	End				Cost	\$1000	
Dist	Project		General Location	Detail Location	LRS ID	RM	RM	Length	Character of Work	Federal	State	Other	Total
				STRUCTURE NO. AVC, AVD, AVE,									
2	NHPPI-BR 0.00	B181011	TRANSPORTATION DISTRICT 1	AVF, AVG, AVH, AVI, AVJ, AVK, AVL	80	258.95	258.95	0.00	STRUCTURE REPAIR	2,249	176	0	2,425
2	NHPPI 227.50	1804260	RAWLINS TO WALCOTT JUNCTION	FORT STEELE SECTION	80	227.50	233.76	6.26	PAVEMENT REHABILITATION	9,319	727	0	10,046
2	NHPPI 275.60	1804261	ELK MOUNTAIN TO LARAMIE	COOPER COVE SECTION	80	275.60	282.65	7.05	PAVEMENT REHABILITATION	7,567	591	0	8,158
2	SCP-TC 22.97	N211060	RAWLINS TO MUDDY GAP	LAMONT SECTION	21	22.97	32.99	10.02	ADDITIONAL LANES	0	6,507	0	6,507
2	SCP-TC 2.17	N211061	RAWLINS TO MUDDY GAP	RAWLINS NORTH	21	2.17	12.55	10.38	PAVEMENT REHABILITATION	0	4,451	0	4,451

FY TOTAL: 33.71 19,135 12,452 0 31,587

Transit Projects

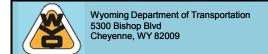
Trans Comm				Funding			Cost	\$1000	
Dist	Location	Eligible Provider		Source	Character of Work	Federal	State	Other	Total
2	RAWLINS	CARBON COUNTY SENIOR CENTER		STATE	CAPITAL/OPERATING/ADMIN/PM	0	40	21	61
2	BAGGS	ASSISTED CARE FACILITY		STATE	CAPITAL/OPERATING/ADMIN/PM	0	12	6	18

FY TOTAL: 0 52 27 78

Aeronautics Projects

Aero Comm						Cost	\$1000	
Dist	Location			Character of Work	Federal	State	Other	Total
1	DIXON			SEAL COAT AND MARK AIRSIDE PAVEMENTS	0	165	41	206
1	SARATOGA			SEAL COAT AND MARK AIRSIDE PAVEMENTS	0	266	66	332
2	RAWLINS			SEAL COAT AND MARK AIRSIDE PAVEMENTS	0	242	61	303
2	RAWLINS			CONDUCT PLANNING STUDY, MASTER PLAN	300	0	33	333

FY TOTAL: 300 673 202 1,174



Carbon

Transportation Projects

Fiscal Year 2019

Trans Comm						Begin	End				Cost	\$1000	
Dist	Project		General Location	Detail Location	LRS ID	RM	RM	Length	Character of Work	Federal	State	Other	Total
				COUNTY RD/SAVERY CREEK RD									
2	STP-BROS 0.40	CN06066	CARBON COUNTY	STRUCTURE FRR CN6-561S	5498	0.40	0.40	0.00	BRIDGE REPLACEMENT	946	0	99	1,045
2	STP-GM 17.90	B181006	TRANSPORTATION DISTRICT 1	VARIOUS LOCATIONS	401	19.00	19.00	0.00	FENCING	378	40	0	418
2	NHPPI 210.98	1804258	RAWLINS TO LARAMIE	RAWLINS MARGINAL	80	210.98	216.22	5.24	PAVEMENT REHABILITATION	4,145	323	0	4,468
2	SCP-TC 20.00	P182031	CRESTON JUNCTION TO BAGGS	MUDDY CREEK SOUTH/WY 789	18	20.00	30.00	10.00	PAVEMENT REHABILITATION	0	4,041	0	4,041

FY TOTAL: 15.24 5,469 4,404 99 9,972

Aeronautics Projects

Fiscal Year 2019

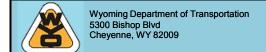
Aero Comm								Cost	\$1000	
Dist	Location					Character of Work	Federal	State	Other	Total
1	DIXON					CONDUCT MASTER PLAN	300	20	13	333
1	SARATOGA					ACQUIRE LAND, R/W 23 RPZ	150	10	7	167
1	SARATOGA					ACQUIRE LAND, R/W 5 RPZ	0	9	6	15
-	•	•	•	FY 1	OTAL:		450	39	26	515

Transportation Projects

Fiscal Year 2020

Trans Comm	i					Begin	End				Cost	\$1000	
Dist	Project		General Location	Detail Location	LRS ID	RM	RM	Length	Character of Work	Federal	State	Other	Total
2	STP 6.00	0401037	DIXON TO ENCAMPMENT	SAVERY/WY 70 WEST SECTION	401	6.00	10.98	4.98	PAVEMENT REHABILITATION	1,995	210	0	2,205
2	STP 10.98	0401038	DIXON TO ENCAMPMENT	SAVERY/WY 70 EAST SECTION	401	10.98	16.90	5.92	PAVEMENT REHABILITATION	1,997	210	0	2,207
2	SCP-TC 10.00	P182032	CRESTON JUNCTION TO BAGGS	MUDDY CREEK NORTH	18	10.00	20.00	10.00	PAVEMENT REHABILITATION	0	4,194	0	4,194
·						FY T	OTAL:	20.90		3,992	4,614	0	8,606

Page 43 of 149



Carbon

Transportation Projects

Fiscal Year 2021

Trans Comm						Begin	End				Cost	\$1000	
Dist	Project		General Location	Detail Location	LRS ID	RM	RM	Length	Character of Work	Federal	State	Other	Total
2	STP 12.29	0404014	HANNA TO ELK MOUNTAIN	WY 72 SOUTH	404	12.29	15.98	3.69	PAVEMENT REHABILITATION	1,133	119	0	1,252
2	STP 0.00	0412008	HANNA	ELMO/WY 72 NORTH	412	0.00	3.02	3.02	PAVEMENT REHABILITATION	1,115	117	0	1,232
				* HALLECK RIDGE WEST									
2	NHPPI 245.90	1804265	RAWLINS TO LARAMIE	EASTBOUND LANE	80	245.90	245.90	0.00	PAVEMENT REHABILITATION	2,819	220	0	3,039
2	NHPPI 252.50	1804266	RAWLINS TO LARAMIE	* ELK MOUNTAIN SECTION	80	252.50	258.90	6.40	PAVEMENT REHABILITATION	2,733	213	0	2,946
2	STP 50.30	P182033	COLORADO TO BAGGS	LITTLE SNAKE RIVER NORTH	18	50.30	53.20	2.90	PAVEMENT REHABILITATION	2,544	267	0	2,811

FY TOTAL: 16.01 10,344 936 0 11,280

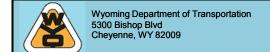
Aeronautics Projects

Fiscal Year 2021

Aero Comm							Cost	\$1000	
Dist	Location				Character of Work	Federal	State	Other	Total
1	DIXON				RELOCATE FENCE	450	30	20	500
					CONSTRUCT GA TERMINAL				
2	RAWLINS				BUILDING	750	50	33	833
			FY 1	OTAL:		1,200	80	53	1,333

Transportation Projects

Trans Comm						Begin	End				Cost	\$1000	
Dist	Project		General Location	Detail Location	LRS ID	RM	RM	Length	Character of Work	Federal	State	Other	Total
2	STP 8.04	0105015	MCFADDEN TO ROCK RIVER	CARBON COUNTY SECTION/WY 13	105	8.04	17.30	9.26	PAVEMENT REHABILITATION	2,957	311	0	3,268
2	NHPPI 258.90	1804263	RAWLINS TO LARAMIE	WAGONHOUND WEST	80	258.90	267.00	8.10	PAVEMENT REHABILITATION	7,196	562	0	7,758
2	NHPPI 221.20	1804267	SINCLAIR TO WALCOTT JUNCTION	* EASTBOUND LANE	80	221.20	227.50	6.30	PAVEMENT REHABILITATION	3,167	247	0	3,414
2	NHPPI 221.20	1804268	SINCLAIR TO WALCOTT JUNCTION	* WESTBOUND LANE	80	221.20	227.50	6.30	PAVEMENT REHABILITATION	3,167	247	0	3,414
2	STP 100.00	P221051	RIVERSIDE TO COLORADO	* BEAVER CREEK SECTION	22	100.00	110.13	10.13	PAVEMENT REHABILITATION	4,158	437	0	4,595
						FY 1	OTAL:	40.09		20.645	1.804	0	22.449



Carbon

Aeronautics Projects

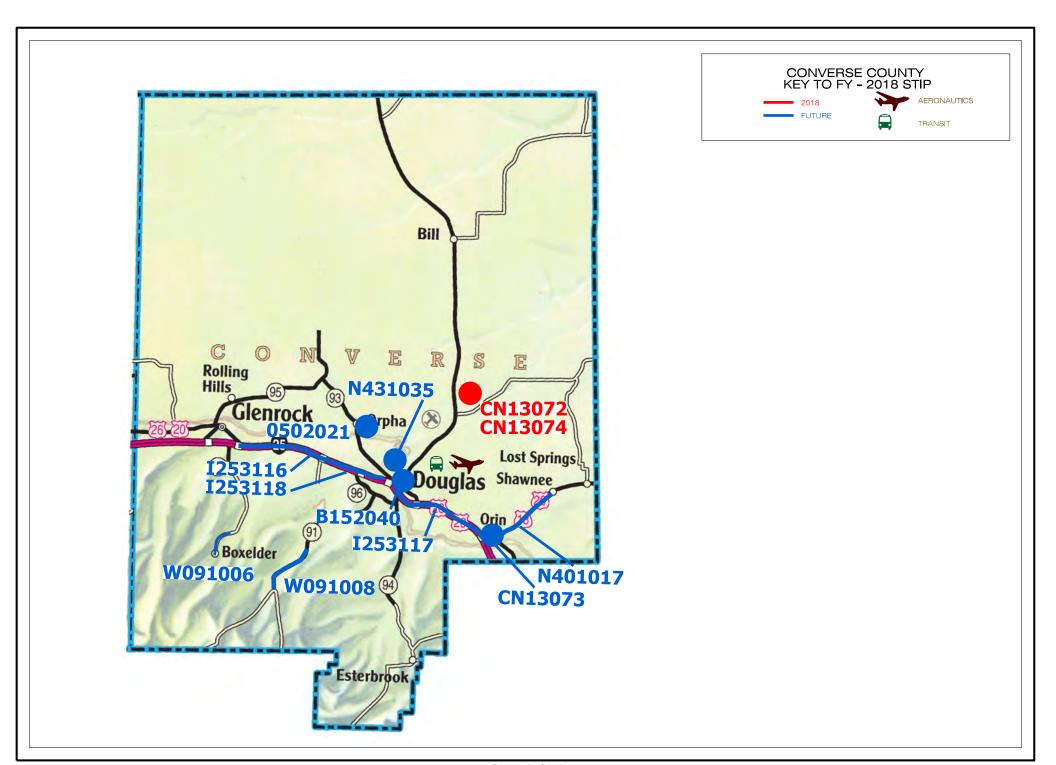
Fiscal Year 2022

Aero Comm							Cost	\$1000	
Dist	Location				Character of Work	Federal	State	Other	Total
					SEAL COAT AND MARK AIRSIDE				
1	DIXON				PAVEMENTS	0	222	25	247
1	SARATOGA				EXPAND GA APRON, PH I	750	50	33	833
					SEAL COAT AND MARK AIRSIDE				
1	SARATOGA				PAVEMENT	0	299	33	332
					SEAL COAT AND MARK AIRSIDE				
2	RAWLINS				PAVEMENTS	0	279	31	310

FY TOTAL: 750 850 122 1,722

Transportation Projects

Trans Comm						Begin	End				Cost	\$1000	
Dist	Project		General Location	Detail Location	LRS ID	RM	RM	Length	Character of Work	Federal	State	Other	Total
2	NHPPI 267.00	1804264	RAWLINS TO LARAMIE	ARLINGTON SECTION	80	267.00	275.60	8.60	PAVEMENT REHABILITATION	7,869	614	0	8,483
2	STP 110.13	P221052	SARATOGA TO COLORADO	* SKYLINE SECTION	22	110.13	116.90	6.77	PAVEMENT REHABILITATION	3,693	388	0	4,081
2	STP 116.90	P221053	SARATOGA TO COLORADO	* BIG CREEK SECTION	22	116.90	127.06	10.16	PAVEMENT RESURFACE	2,276	239	0	2,515
						FY 1	OTAL:	25.53		13,838	1,241	0	15,079



Converse Fiscal Year 2018

Transportation Projects

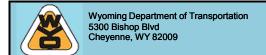
Trans Comm						Begin	End				Cost	\$1000	
Dist	Project		General Location	Detail Location	LRS ID	RM	RM	Length	Character of Work	Federal	State	Other	Total
7	RHC-P 0.00	CN13072	CONVERSE COUNTY	* COUNTY ROAD 55 094754W	5588	1.20	1.20	0.00	RAILROAD	181	0	20	201
7	RHC 0.00	CN13074	CONVERSE COUNTY	* COUNTY ROAD 55 094754W	5588	1.20	1.20	0.00	RAILROAD	51	51	0	102
						FY 1	OTAL:	0.00		232	51	20	303

Transit Projects

Trans Comm					Funding			Cost	\$1000	
Dist	Location	Eligible Provider			Source	Character of Work	Federal	State	Other	Total
7	DOUGLAS	CONVERSE COUNTY AGING SERVICES			5311	CAPITAL/OPERATING/ADMIN/PM	108	0	54	162
				108	0	54	162			

Aeronautics Projects

Aero Comm										Cost	\$1000	
Dist	Location							Character of Work	Federal	State	Other	Total
								SEAL COAT AND MARK AIRSIDE				
3	DOUGLAS							PAVEMENTS	0	304	76	380
FY TOTAL:								0	304	76	380	



Converse

Transportation Projects

Fiscal Year 2019

Trans Comm						Begin	End				Cost	\$1000	
Dist	Project		General Location	Detail Location	LRS ID	RM	RM	Length	Character of Work	Federal	State	Other	Total
7	RHC-P 8.72	0502021	CONVERSE COUNTY	* WY 93; OPAL 089301U	502	8.72	8.72	0.00	RAILROAD	226	0	25	251
				* COUNTY ROAD 1/IRVINE RD									1
7	RHC-P 0.00	CN13073	CONVERSE COUNTY	089281K	5531	13.09	13.09	0.00	RAILROAD	226	0	25	251
7	SCP-TC 0.00	N401017	ORIN TO LOST SPRINGS	US 18/20	40	0.00	5.25	5.25	PAVEMENT REHABILITATION	0	2,818	0	2,818
7	SCP-TC 8.00	W091008	DOUGLAS	COLD SPRINGS ROAD	91	8.00	13.20	5.20	PAVEMENT REHABILITATION	0	1,389	0	1,389

FY TOTAL: 10.45 452 4,207 50 4,709

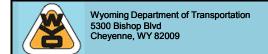
Aeronautics Projects

Fiscal Year 2019

Aero Comm							Cost	\$1000	
Dist	Location				Character of Work	Federal	State	Other	Total
3	DOUGLAS				CONSTRUCT HELIPADS	600	40	27	667
			FY T	TOTAL:		600	40	27	667

Transportation Projects

Įτ	rans Comm						Begin	End				Cost	\$1000	
L	Dist	Project		General Location	Detail Location	LRS ID	RM	RM	Length	Character of Work	Federal	State	Other	Total
	7	STPU 0.00	B152040	CONVERSE COUNTY	BROWNFIELD ROAD/ROBIN LANE	5592	0.77	1.34	0.57	RECONSTRUCTION	1,657	0	174	1,831
					DOUGLAS NORTH/WY 59 BYPASS									
	7	NHPP 0.00	N431035	DOUGLAS TO GILLETTE	STRUCTURE NO. FDB	43	0.00	2.79	2.79	ADDITIONAL LANES	5,084	534	0	5,618
	FY TOTAL:						3.36		6.741	534	174	7.449		



Converse

Transportation Projects

Fiscal Year 2022

Trans Comm						Begin	End				Cost	\$1000	
Dist	Project		General Location	Detail Location	LRS ID	RM	RM	Length	Character of Work	Federal	State	Other	Total
				DOUGLAS SOUTH NORTHBOUND									
7	NHPPI 126.70	1253117	GLENDO TO DOUGLAS	LANE	25	126.70	134.90	8.20	PAVEMENT REHABILITATION	3,642	284	0	3,926
						FY 1	OTAL:	8.20		3.642	284	0	3.926

Aeronautics Projects

Fiscal Year 2022

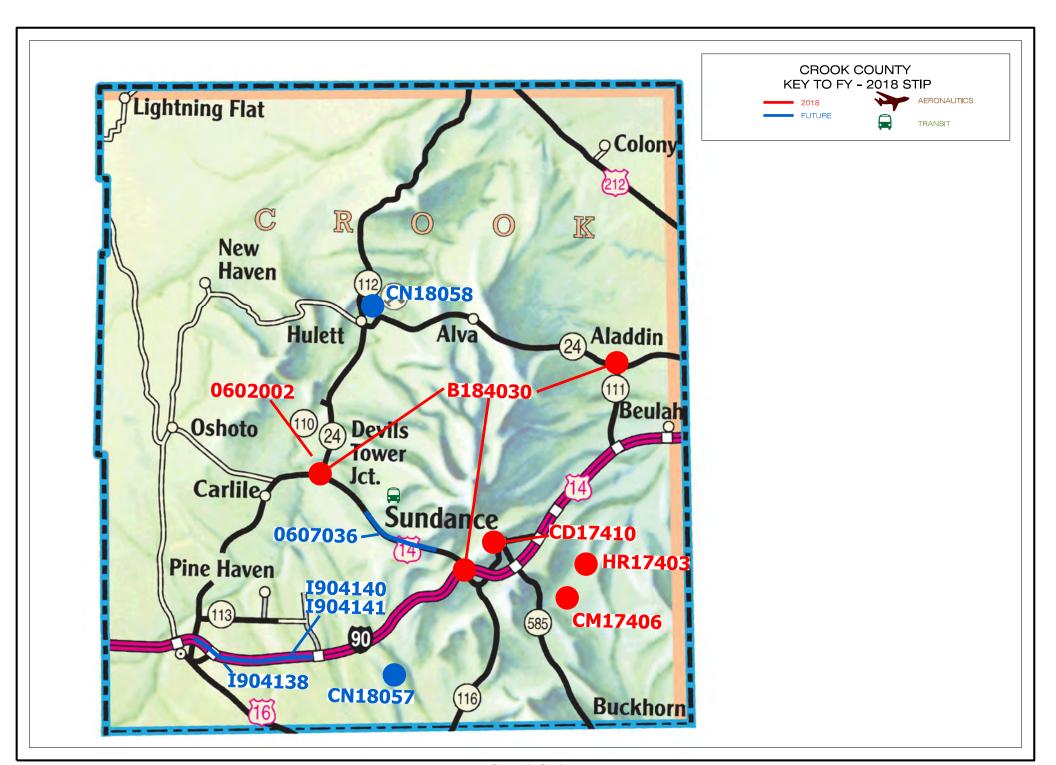
Aero Comm							Cost	\$1000	
Dist	Location				Character of Work	Federal	State	Other	Total
3	DOUGLAS				REHABILITATE ACCESS ROAD	0	352	88	440
·			FY 1	OTAL:		0	352	88	440

Transportation Projects

Fiscal Year 2023

Trans Comm						Begin	End				Cost	\$1000	
Dist	Project		General Location	Detail Location	LRS ID	RM	RM	Length	Character of Work	Federal	State	Other	Total
				GLENROCK MARGINAL & GLENROCK									
7	NHPPI 160.01	1253116	CASPER TO DOUGLAS	NORTH; NORTHBOUND LANE	25	160.01	175.10	15.09	PAVEMENT REHABILITATION	6,971	544	0	7,515
7	NHPPI 150.00	1253118	DOUGLAS TO GLENROCK	* GLENROCK SOUTH	25	150.00	160.00	10.00	PAVEMENT RESURFACE	1,796	140	0	1,936
7	SCP-TC 13.30	W091006	DOUGLAS	COLD SPRINGS ROAD/SOUTH SECTION	91	13.30	23.10	9.80	PAVEMENT REHABILITATION	0	4,033	0	4,033
				OTAL .	24 00		0.767	4 747	0	12 101			

FY TOTAL: 34.89 8,767 4,717 0 13,484





Fiscal Year 2018 Crook

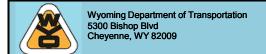
Transportation Projects

Trans Comm						Begin	End				Cost	\$1000	
Dist	Project		General Location	Detail Location	LRS ID	RM	RM	Length	Character of Work	Federal	State	Other	Total
6	CD 99.26	CD17410	SUNDANCE	LPA - CITY OF SUNDANCE	19429	99.93	100.00	0.07	COMMUNITY DEVELOPMENT	62	0	16	78
6	CM 0.00	CM17406	CROOK COUNTY	VARIOUS COUNTY ROADS LPA - CROOK COUNTY	5600	0.00	2.00	2.00	ENVIRONMENTAL	160	0	40	200
6	HRRR 0.00	HR17403	CROOK COUNTY	VARIOUS LOCATIONS; MOSKEE RD, WARREN PEAK, PINE RIDGE, OLD SUNDANCE, MCKERN LPA - CROOK COUNTY	5681	0.00	8.00	8.00	SAFETY IMPROVEMENTS	90	0	10	100
6	HSIP 0.00	B184030	TRANSPORTATION DISTRICT 4	INTERSECTIONS: US 14 & WY 24; WY 24 & WY 110; WY 24 & WY 111 STURGIS SIGNALS	607	181.19	181.19	0.00	TRAFFIC SYSTEMS	233	24	0	257
6	STP 0.00	0602002	DEVILS TOWER	WY 110/WY 24 & DEVIL'S TOWER MONUMENT	602		0.59		RECONSTRUCTION	950 1.495	100	0	1,050

FY TOTAL: 10.66

Transit Projects

Trans Comm						Funding			Cost	\$1000	
Dist	Location	Eligible Provider				Source	Character of Work	Federal	State	Other	Total
6	SUNDANCE	CROOK COUNTY SENIORS				STATE	CAPITAL/OPERATING/ADMIN/PM	0	46	21	67
6	VARIOUS	JEFFERSON LINES				5311f	INTERCITY BUS OPERATING	143	0	110	253
		FY TOTAL:								131	320



Crook

Transportation Projects

Fiscal Year 2019

Trans Comn	1					Begin	End				Cost	\$1000	
Dist	Project		General Location	Detail Location	LRS ID	RM	RM	Length	Character of Work	Federal	State	Other	Total
				COUNTY ROAD 18-179									1
6	STP-BROS 4.20	CN18057	CROOK COUNTY	SOUTHEAST OF MOORCROFT	5668	4.20	4.20	0.00	BRIDGE REPLACEMENT	619	65	0	684
6	NHPPI 155.10	1904138	MOORCROFT TO SUNDANCE	MOORCROFT EAST	90	155.10	160.30	5.20	PAVEMENT REHABILITATION	4,048	316	0	4,364
<u> </u>	•	·	•			FY I	ΓΩΤΔΙ ·	5 20		4 667	381	0	5 048

Transportation Projects

Fiscal Year 2020

Trans Comm						Begin	End				Cost	\$1000	
Dist	Project		General Location	Detail Location	LRS ID	RM	RM	Length	Character of Work	Federal	State	Other	Total
				COUNTY ROAD 18-33A;									
6	STP-BROS 0.60	CN18058	CROOK COUNTY	NORTHEAST OF HULETT	9229	0.60	0.60	0.00	BRIDGE REPLACEMENT	771	0	81	852
						FY 1	OTAL:	0.00		771	0	81	852

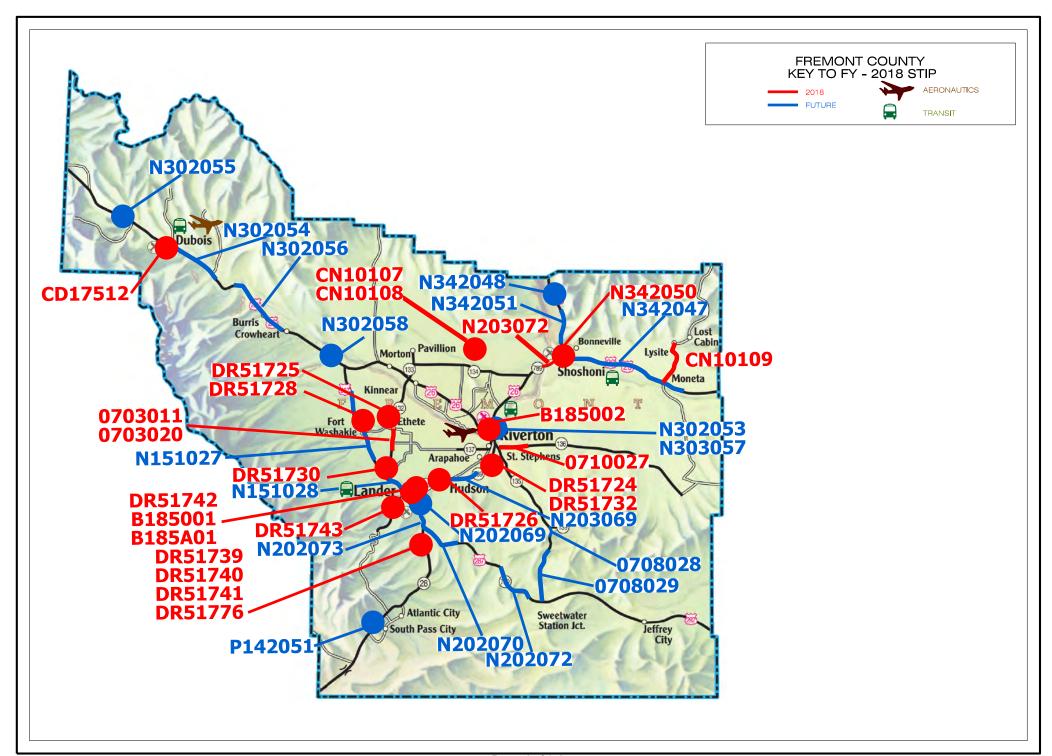
Transportation Projects

Fiscal Year 2021

Trans Comm						Begin	End				Cost	\$1000	
Dist	Project		General Location	Detail Location	LRS ID	RM	RM	Length	Character of Work	Federal	State	Other	Total
6	SCP-TC 186.10	0607036	DEVILS TOWER TO SUNDANCE	US 14	607	186.10	194.50	8.40	PAVEMENT REHABILITATION	0	2,703	0	2,703
				WIND CREEK SECTION									
6	NHPPI 160.30	1904140	MOORCROFT TO SUNDANCE	WESTBOUND LANE	90	160.30	168.50	8.20	PAVEMENT REHABILITATION	3,548	277	0	3,825
						FY 1	TOTAL:	16.60		3,548	2,980	0	6,528

Transportation Projects

Trans Comm						Begin	End				Cost	\$1000	
Dist	Project		General Location	Detail Location	LRS ID	RM	RM	Length	Character of Work	Federal	State	Other	Total
				WIND CREEK									
6	NHPPI 160.30	1904141	MOORCROFT TO SUNDANCE	SECTION/EASTBOUND LANE	90	160.30	168.50	8.20	PAVEMENT REHABILITATION	3,953	309	0	4,262
						FY 1	TOTAL:	8.20		3,953	309	0	4,262



Fremont Fiscal Year 2018

Transportation Projects

Trans Comm						Begin	End					\$1000	
Dist	Project		General Location	Detail Location	LRS ID	RM	RM	Length	Character of Work	Federal	State	Other	Total
				LPA - EASTERN SHOSHONE TRIBE & NORTHERN ARAPAHO TRIBE OF THE WIND RIVER INDIAN RESERVATION IRR 5, 8, 12, 16, 19, 21, 25, 27, 33,									
7	HRRR 0.00	CN10107	WIND RIVER INDIAN RESERVATION	38, 40, 46, 49, 4004, 8005, 9003	NA	0.00	0.00	0.00	SAFETY IMPROVEMENTS	100	0	11	111
				LPA - EASTERN SHOSHONE TRIBE & NORTHERN ARAPAHO TRIBE OF THE WIND RIVER INDIAN RESERVATION									
	HRRR 0.00			IRR 0046	NA				GUARDRAIL	13	0	1	14
7	IRP 0.00	CN10109	MONETA TO LYSITE	MONETA AT US 20/26 TO LYSITE	5754		8.51		RECONSTRUCTION	0	901	901	1,802
	STP 0.01	0703011	ETHETE	ETHETE SOUTH	703		6.56		RECONSTRUCTION	15,685	1,648	0	17,333
	STP-E 3.38	0703020	ETHETE	ETHETE SOUTH	703		6.56		COMMUNITY DEVELOPMENT	347	0	206	553
7	STP 1.04	0710027	RIVERTON	GAS HILLS ROAD	710	1.04	6.71	5.67	PAVEMENT REHABILITATION	884	93	0	977
	STP 7.65		ETHETE TO KINNEAR	NORTH OF ETHETE WY 132; RM 7.65	703		7.65		DRAINAGE REPAIR	375	39	0	414
7	STP 0.30	DR51730	LANDER TO ETHETE	WY 132; RM 0.30	703	0.30	0.30	0.00	DRAINAGE REPAIR	212	22	0	234
7	STP 62.18	DR51739	FARSON TO LANDER	SOUTH OF LANDER; JOHNNY LEE CORNER US 14; RM 62.18	14	62.18	62.18	0.00	SLIDE REPAIR	392	41	0	433
7	STP 53.75	DR51740	FARSON TO LANDER	SOUTH OF LANDER; BACKSLOPES SLIDE US 14; RM 53.7	14	53.75	53.85	0.10	SLIDE REPAIR	366	38	0	404
7	STP 58.60	DR51741	FARSON TO LANDER	WY 28; RM 58.60 WOODEN BIN WALL	14	58.60	58.60	0.00	DRAINAGE REPAIR	149	16	0	165
	STP 2.04		SINKS CANYON	SOUTH OF LANDER; CONCRETE VAULT SLIDE; WY 131; RM 2.04	701				SLIDE REPAIR	138	15	0	153
	STP 55.45		FARSON TO LANDER		14				SLIDE REPAIR	315	33	0	348
	NHPP 121.18	N203072	RIVERTON TO SHOSHONI	US 26/287 & WY 789		121.18			PAVEMENT REHABILITATION	543	57	0	600
7	NHPP-GM 0.00	B185002	RIVERTON	RIVERTON MAIN STREET/US 26	30	131.20	133.25	2.05	ADA IMPROVEMENTS	905	95	0	1,000
_	00.50.40	0047540	DUDGIG.	STREET LIGHTING WITHIN TOWN LIMITS OF DUBOIS		50.40	50.70	0.05		450		07	407
	CD 53.42	CD17512		LPA - TOWN OF DUBOIS	30				COMMUNITY DEVELOPMENT	150	0	37	187
7	NHPP 103.16	DR51724	HUDSON TO RIVERTON		20	103.16	103.16	0.00	DRAINAGE REPAIR	21	2	0	23



Fremont Fiscal Year 2018

Transportation Projects

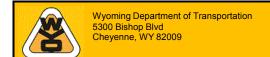
Trans Comm						Begin	End				Cost	\$1000	
Dist	Project		General Location	Detail Location	LRS ID	RM	RM	Length	Character of Work	Federal	State	Other	Total
				TOWN OF HUDSON									
7	NHPP 90.83	DR51726	HUDSON	WY 789; RM 90.83	20	90.83	90.83	0.00	DRAINAGE REPAIR	169	18	0	187
			FORT WASHAKIE TO DIVERSION	NORTH OF FORT WASHAKIE									
7	NHPP 16.17	DR51728	DAM	US 287; RM 16.17	15	16.17	16.17	0.00	DRAINAGE REPAIR	125	13	0	138
				NORTH OF RIVERTON									
7	NHPP 104.36	DR51732	HUDSON TO RIVERTON	WY 789; RM 104.36	20	104.36	104.36	0.00	DRAINAGE REPAIR	362	38	0	400
				NORTH OF LANDER; RIFLE RANGE									
				SLIDE									ı
7	NHPP 84.58	DR51742	LANDER TO RIVERTON	WY 789; RM 84.58	20	84.58	84.58	0.00	SLIDE REPAIR	202	21	0	223
7	NHPP 99.04	N342050	SHOSHONI	TOWN OF SHOSHONI/US 20	34	99.04	100.47	1.43	PAVEMENT REHABILITATION	181	19	0	200
				JEFFERSON STREET AND EAST									
7	STPU-LN 0.00	B185001	LANDER	MAIN STREET	20	80.21	80.51	0.30	RECONSTRUCTION	1,200	0	126	1,326
7	ARSCT 80.21	B185A01	LANDER	JEFFERSON STREET	20	80.21	80.51	0.30	UTILITY	0	0	492	492

FY TOTAL: 37.56 22,834 3,109 1,774 27,717

Transit Projects

Trans Comm				Funding			Cost	\$1000	
Dist	Location	Eligible Provider		Source	Character of Work	Federal	State	Other	Total
7	LANDER	CHILD DEVELOPMENT		STATE	CAPITAL/OPERATING/ADMIN/PM	0	60	30	90
7	RIVERTON	RIVERTON SENIOR CENTER		5311	CAPITAL/OPERATING/ADMIN/PM	100	0	58	157
7	DUBOIS	HIGH COUNTRY SENIORS		STATE	CAPITAL/OPERATING/ADMIN/PM	0	25	13	38
7	LANDER	LANDER SENIOR CENTER		5311	CAPITAL/OPERATING/ADMIN/PM	101	0	58	160
7	RIVERTON	WIND RIVER TRANSIT AUTHORITY - WRTA		5311	CAPITAL/OPERATING/ADMIN/PM	600	0	307	907
7	SHOSHONI	SHOSHONI SENIOR CENTER		STATE	CAPITAL/OPERATING/ADMIN/PM	0	4	2	6
7	VARIOUS	BLACK HILLS STAGE LINES		5311f	INTERCITY BUS OPERATING	511	0	392	903

FY TOTAL: 1,312 89 862 2,262

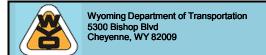


Fremont Fiscal Year 2018

Aeronautics Projects

Aero Comm								Cost	\$1000	
Dist	Location					Character of Work	Federal	State	Other	Total
3	RIVERTON					REHABILITATE S GA APRON PH I	780	52	35	867
3	DUBOIS					CONSTRUCT SRE BUILDING	0	135	15	150
		·	·	•	 •	•				

FY TOTAL: 780 187 50 1,017



Fremont

Transportation Projects

Fiscal Year 2019

Trans Comm						Begin	End				Cost	\$1000	
Dist	Project		General Location	Detail Location	LRS ID	RM	RM	Length	Character of Work	Federal	State	Other	Total
7	STP 17.25	0708028	RIVERTON TO SAND DRAW	BEAVER RIM	708	17.25	24.15	6.90	PAVEMENT REHABILITATION	4,999	525	0	5,524
7	NHPP 79.11	N202069	MUDDY GAP TO LANDER	LANDER SOUTH	20	79.11	80.16	1.05	SAFETY IMPROVEMENTS	917	96	0	1,013
7	NHPP 90.60	N203069	HUDSON TO RIVERTON	HUDSON NORTH	20	90.60	97.75	7.15	ADDITIONAL LANES	5,721	601	0	6,322
7	STP-GM 41.00	P142051	FARSON TO LANDER	US 287/WY 789, WY 28	14	41.00	41.00	0.00	ITS	529	56	0	585

FY TOTAL: 15.10 12,166 1,278 0 13,444

Aeronautics Projects

Fiscal Year 2019

Aero Comm							Cost	\$1000	
Dist	Location				Character of Work	Federal	State	Other	Total
					SEAL COAT AND MARK AIRSIDE				
3	LANDER				PAVEMENTS	0	90	10	100
					SEAL COAT AND MARK AIRSIDE			i I	
3	RIVERTON				PAVEMENT	0	774	86	860
								1	
3	RIVERTON				REHABILITATE S GA APRON, PH II	1,000	40	27	1,067

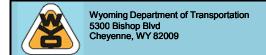
FY TOTAL: 1,000 904 123 2,027

Transportation Projects

Fiscal Year 2020

Trans Comm						Begin	End				Cost	\$1000	
Dist	Project		General Location	Detail Location	LRS ID	RM	RM	Length	Character of Work	Federal	State	Other	Total
5	NHPP 47.22	N202072	MUDDY GAP TO LANDER	* BEAVER RIM	20	47.22	54.43	7.21	PAVEMENT REHABILITATION	4,692	493	0	5,185
7	NHPP 56.40	N302054	DUBOIS TO DIVERSION DAM	US 26/287	30	56.40	67.25	10.85	PAVEMENT REHABILITATION	6,108	642	0	6,750
7	NHPP 132.20	N303057	RIVERTON	MAJOR STREET AND MAIN STREET	30	132 20	132.20	0.00	MODIFY INTERSECTION	860	90	0	950
	14111 102.20	11000007		0111221	- 00	102.20	102.20	0.00			00	Ů	000

FY TOTAL: 18.06 11,660 1,225 0 12,885



Fremont

Aeronautics Projects

Fiscal Year 2020

Aero Comm							Cost	\$1000	
Dist	Location				Character of Work	Federal	State	Other	Total
3	DUBOIS				EXPAND GA APRON	300	0	33	333
					REHABILITATE TAXIWAY A,				
3	RIVERTON				DESIGN	167	7	4	178
			EV	OTAL.		407		20	F44

FY TOTAL:

511

Transportation Projects

Fiscal Year 2021

Trans Comm						Begin	End				Cost	\$1000	
Dist	Project		General Location	Detail Location	LRS ID	RM	RM	Length	Character of Work	Federal	State	Other	Total
				LANDER STREETS AND									
7	NHPP 0.00	N151027	LANDER TO FORT WASHAKIE	LANDER-FT WASHAKIE	15	10.00	24.17	14.17	PAVEMENT REHABILITATION	8,891	934	0	9,825
7	NHPP 64.27	N202070	MUDDY GAP TO LANDER	US 287/WY 789	20	64.27	74.21	9.94	PAVEMENT REHABILITATION	4,166	438	0	4,604
7	STP 133.19	N302053	RIVERTON	MAIN STREET	30	133.19	133.71	0.52	PAVEMENT REHABILITATION	439	46	0	485
7	NHPP 40.68	N302055	MORAN JUNCTION TO DUBOIS	MABEL'S HILL	30	40.68	45.66	4.98	PAVEMENT REHABILITATION	2,740	288	0	3,028

FY TOTAL: 29.61

16,236 1,706 0 17,942

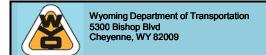
Aeronautics Projects

Fiscal Year 2021

Aero Comm							Cost	\$1000	
Dist	Location				Character of Work	Federal	State	Other	Total
					CONDUCT PLANNING STUDY,				
3	DUBOIS				MASTER PLAN	150	10	7	167
					RELOCATE TAXIWAY A (RUNWAY				
3	LANDER				3 END), DESIGN	300	20	13	333
3	RIVERTON				REHABILITATE TAXIWAY A	1,840	74	49	1,963

FY TOTAL:

2,290 2,463



Fremont

Transportation Projects

Fiscal Year 2022

Trans Comm						Begin	End				Cost	\$1000	
Dist	Project		General Location	Detail Location	LRS ID	RM	RM	Length	Character of Work	Federal	State	Other	Total
7	STP 24.15	0708029	RIVERTON TO SAND DRAW	BEAVER RIM SOUTH	708	24.15	34.59	10.44	PAVEMENT REHABILITATION	2,180	229	0	2,409
7	NHPP 2.00	N151028	LANDER TO FORT WASHAKIE	US 287	15	2.00	6.00	4.00	GRADING	1,220	128	0	1,348
7	NHPP 72.07	N302056	DUBOIS TO DIVERSION DAM	CROWHEART SECTION	30	72.07	85.03	12.96	PAVEMENT REHABILITATION	4,366	459	0	4,825
7	NHPP 75.00	N342047	WALTMAN TO SHOSHONI	WALTMAN-SHOSHONI	34	75.00	99.53	24.53	ADDITIONAL LANES	4,068	427	0	4,495
5	NHPP 100.47	N342051	SHOSHONI TO THERMOPOLIS	* BADWATER SECTION	34	100.47	108.80	8.33	PAVEMENT REHABILITATION	5,520	580	0	6,100

FY TOTAL: 60.26 17,354 1,823 0 19,177

Aeronautics Projects

Fiscal Year 2022

Aero Comm							Cost	\$1000	
Dist	Location				Character of Work	Federal	State	Other	Total
					CONDUCT PLANNING STUDY,				
3	RIVERTON				MASTER PLAN	400	16	11	427
					RELOCATE TAXIWAY A (RUNWAY				
3	LANDER				3 END), PH I	2,800	187	124	3,111
3	RIVERTON				ACQUIRE SRE	0	495	55	550
				- O T A I		0.000	200	400	4 000

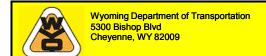
FY TOTAL:

3,200 698 190 4,088

Transportation Projects

Fiscal Year 2023

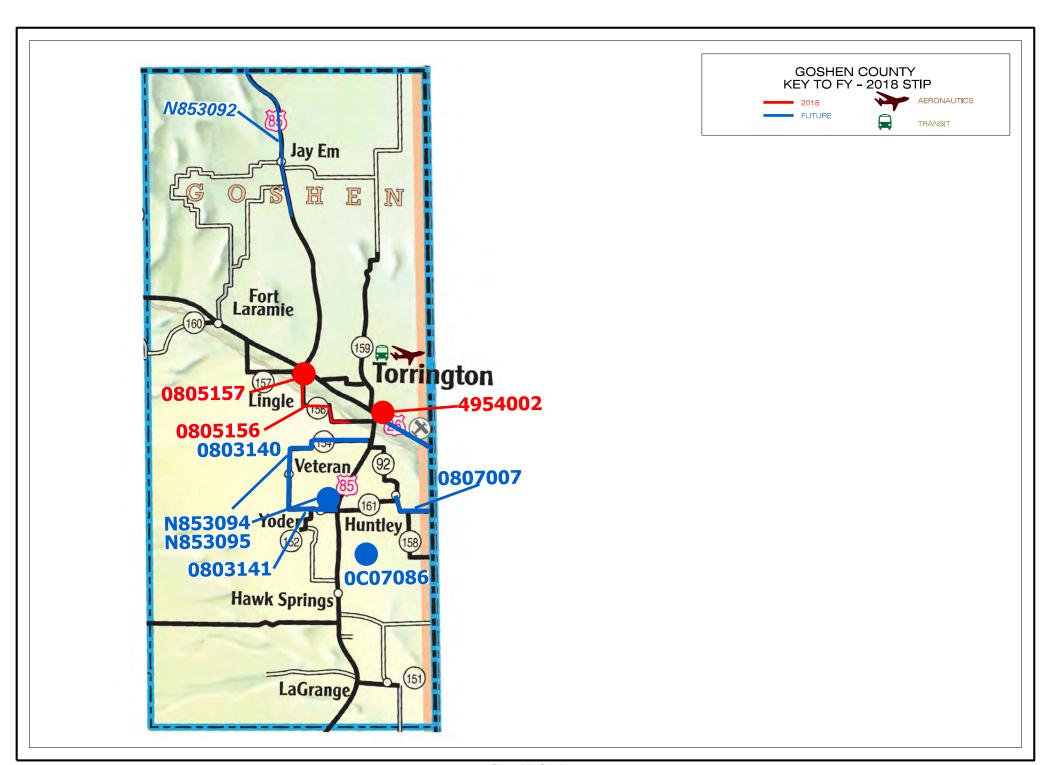
Trans Comm						Begin	End				Cost	\$1000	
Dist	Project		General Location	Detail Location	LRS ID	RM	RM	Length	Character of Work	Federal	State	Other	Total
7	NHPP 74.21	N202073	MUDDY GAP TO LANDER	* LYONS VALLEY	20	74.21	79.10	4.89	PAVEMENT REHABILITATION	2,742	288	0	3,030
7	NHPP 92.41	N303058	DUBOIS TO DIVERSION DAM	* BULL LAKE	30	92.41	96.94	4.53	PAVEMENT REHABILITATION	2,262	238	0	2,500
7	NHPP 109.00	N342048	SHOSHONI TO THERMOPOLIS	US 20/WY 789	34	109.00	112.00	3.00	ADDITIONAL LANES	3,418	359	0	3,777
•						FY T	TOTAL:	12.42		8,422	885	0	9,307



Fremont

Transportation Projects

Trans Comm						Begin	End				Cost	\$1000	
Dist	Project		General Location	Detail Location	LRS ID	RM	RM	Length	Character of Work	Federal	State	Other	Total
				MAIN STREET; PLANNING									
7	CD 0.00	CD16516	LANDER	LPA - CITY OF LANDER	NA	0.00	0.00	0.00	COMMUNITY DEVELOPMENT	20	0	5	25
						FY T	OTAL:	0.00		20	0	5	25





Goshen Fiscal Year 2018

Transportation Projects

Trans Comm						Begin	End				Cost	\$1000	
Dist	Project		General Location	Detail Location	LRS ID	RM	RM	Length	Character of Work	Federal	State	Other	Total
			TORRINGTON TO SUGAR FACTORY										
1	SCP-TC 7.00	0805156	ROAD	WEST SECTION/WY 156	805	7.00	14.28	7.28	PAVEMENT REHABILITATION	0	4,840	0	4,840
				* WY 156/MAIN STREET									
1	RHC 14.74	0805157	GOSHEN COUNTY	089227S	805	14.74	14.74	0.00	RAILROAD	73	0	8	81
				TORRINGTON; INDUSTRIAL PARK									
1	STPU-TO 0.00	4954002	TORRINGTON	AVE PHASE II	4954	0.02	0.55	0.54	PAVEMENT RESURFACE	297	0	31	328

FY TOTAL: 7.82 370 4,840 39 5,249

Transit Projects

Trans Comm	i			Funding			Cost	\$1000	
Dist	Location	Eligible Provider		Source	Character of Work	Federal	State	Other	Total
1	TORRINGTON	GOSHEN COUNTY SENIOR FRIENDSHIP CENTE	R	5311	CAPITAL/OPERATING/ADMIN/PM	152	0	75	227
1	TORRINGTON	DIVERSIFIED SERVICES		STATE	CAPITAL/OPERATING/ADMIN/PM	0	31	15	46

FY TOTAL: 152 31 90 273

Aeronautics Projects

Aero Comm	1						Cost	\$1000	
Dist	Location				Character of Work	Federal	State	Other	Total
1	TORRINGTON				RELOCATE TAXIWAY A/B, DESIGN	0	150	17	167

FY TOTAL: 0 150 17 167

Goshen

Transportation Projects

Fiscal Year 2019

Trans Comm						Begin	End				Cost	\$1000	
Dist	Project		General Location	Detail Location	LRS ID	RM	RM	Length	Character of Work	Federal	State	Other	Total
1	STP 7.00	0803140	VETERAN	VETERAN NORTH	803	7.00	14.10	7.10	PAVEMENT REHABILITATION	3,271	344	0	3,615
				HORSE CREEK STRUCTURE NO.									1
1	STP-BROS 8.20	0C07086	GOSHEN COUNTY	EYB	9343	8.20	8.20	0.00	BRIDGE REPLACEMENT	713	0	75	788
1	RHC-P 82.23	N853094	GOSHEN COUNTY	* SILVER TIP 816334P	85	82.23	82.23	0.00	RAILROAD	226	0	25	251
1	RHC 82.23	N853095	GOSHEN COUNTY	* SILVER TIP 816334P	85	82.23	82.23	0.00	RAILROAD	51	0	51	102

FY TOTAL: 7.10 4,261 344 151 4,756

Aeronautics Projects

Fiscal Year 2019

Aero Comm							Cost	\$1000	
Dist	Location				Character of Work	Federal	State	Other	Total
1	TORRINGTON				RELOCATE TAXIWAY A/B, PH I	1,950	130	87	2,167
			FY 1	OTAL:		1 950	130	87	2 167

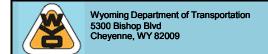
Transportation Projects

Fiscal Year 2020

Trans Comm						Begin	End				Cost	\$1000	
Dist	Project		General Location	Detail Location	LRS ID	RM	RM	Length	Character of Work	Federal	State	Other	Total
1	NHPP 115.64	N853092	LINGLE TO LUSK	RAWHIDE SECTION	85	115.64	130.11	14.47	PAVEMENT REHABILITATION	5,593	588	0	6,181
•	•	•	•	•		FY T	OTAL:	14.47		5,593	588	0	6,181

Transportation Projects

Trans Comm						Begin	End				Cost	\$1000	
Dist	Project		General Location	Detail Location	LRS ID	RM	RM	Length	Character of Work	Federal	State	Other	Total
1	STP 7.55	0807007	TORRINGTON	HUNT RD/EAST SECTION/WY 92	807	7.55	14.07	6.52	PAVEMENT REHABILITATION	2,034	214	0	2,248
•	•		•	•		FY T	OTAL:	6.52	•	2.034	214	0	2.248



Goshen

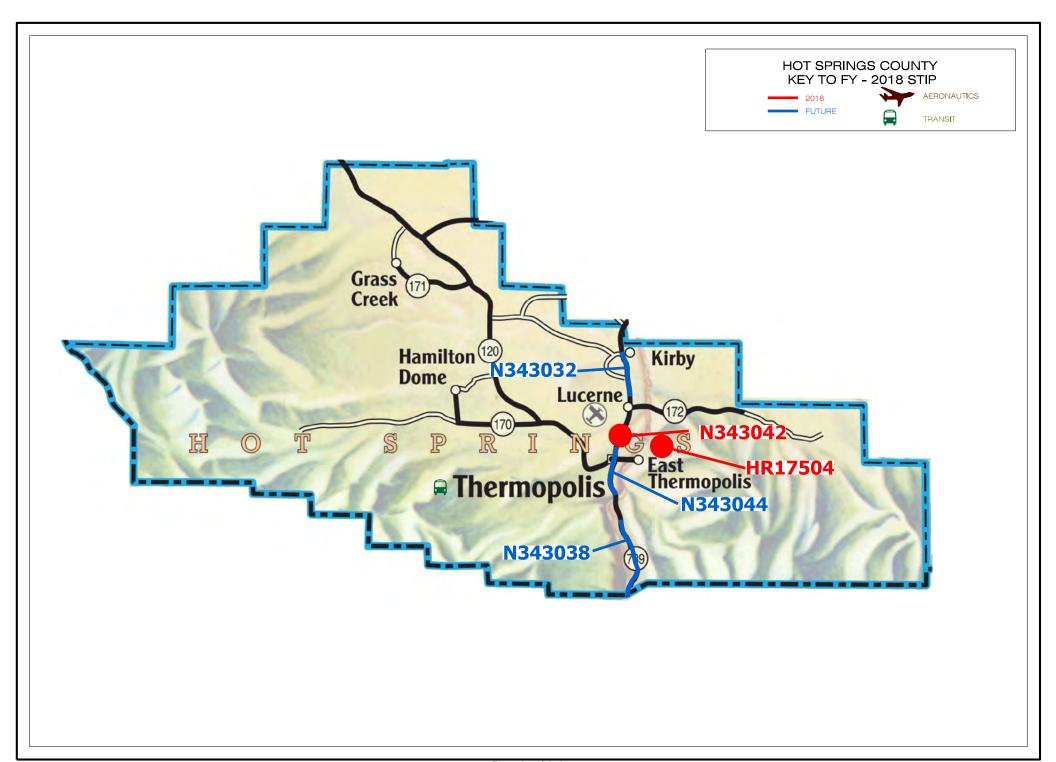
Aeronautics Projects

Fiscal Year 2022

Aero Comm							Cost	\$1000	
Dist	Location				Character of Work	Federal	State	Other	Total
1	TORRINGTON				RELOCATE TAXIWAY A/B, PH II	1,450	97	64	1,611
1	TORRINGTON				SEAL COAT AND MARK PAVEMENTS	0	135	15	150
			FY	TOTAL:		1,450	232	79	1,761

Transportation Projects

Trans Comm	n				Begin End		End				Cost	\$1000	
Dist	Project		General Location	Detail Location	LRS ID	RM	RM	Length	Character of Work	Federal	State	Other	Total
1	STP 14.10	0803141	VETERAN TO YODER	* VETERAN ROAD	803	14.10	23.12	9.02	PAVEMENT REHABILITATION	3,635	382	0	4,017
						FY T	OTAL:	9.02		3,635	382	0	4,017





Fiscal Year 2018 **Hot Springs**

Transportation Projects

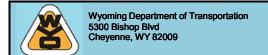
Trans Comm	n					Begin	End			Cost \$1000			
Dist	Project		General Location	Detail Location	LRS ID	RM	RM	Length	Character of Work	Federal	State	Other	Total
				COUNTY ROAD 8, EAST RIVER RD									
5	HRRR 0.00	HR17504	HOT SPRINGS COUNTY	LPA - HOT SPRINGS COUNTY	6219	2.50	4.30	1.80	GUARDRAIL	100	0	11	111
5	NHPP 137.18	N343042	THERMOPOLIS TO WORLAND	US 20/789	34	137.18	137.62	0.44	SAFETY IMPROVEMENTS	597	63	0	660
	<u> </u>		·	·	•	EVI	OTAL.	2.24	<u> </u>	607	63	44	774

FY TOTAL: 2.24

Transit Projects

Tra	Trans Comm					Funding			Cost \$1000		
	Dist	Location	Eligible Provider			Source	Character of Work	Federal	State	Other	Total
	5	THERMOPOLIS	HOT SPRINGS SENIOR CENTER			STATE	CAPITAL/OPERATING/ADMIN/PM	0	40	20	60
_					= -	OTAL	•		40		

FY TOTAL:



Hot Springs

Transportation Projects

Fiscal Year 2019

Trans Comm	nm					Begin	End				Cost	\$1000	
Dist	Project		General Location	Detail Location	LRS ID	RM	RM	Length	Character of Work	Federal	State	Other	Total
5	SCP-TC 139.80	N343032	THERMOPOLIS TO WORLAND	LUCERNE NORTH	34	139.80	146.60	6.80	PAVEMENT REHABILITATION	0	2,154	0	2,154
•	FY TOTAL: 6.80							•	0	2 154	0	2 154	

Aeronautics Projects

Fiscal Year 2019

Aero Comm						Cost \$1000			
Dist	Location				Character of Work	Federal	State	Other	Total
					SEAL COAT AND MARK AIRSIDE				
4	THERMOPOLIS				PAVMENTS	0	215	24	239
					SEAL COAT AND MARK			Ī	
4	THERMOPOLIS				LANDSIDE PAVEMENTS	0	40	4	44
			EV	COTAL.		•	255	20	202

FY TOTAL:

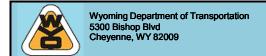
Transportation Projects

Fiscal Year 2020

Trans Comm	n					Begin	End			Cost \$1000			
Dist	Project		General Location	Detail Location	LRS ID	RM	RM	Length	Character of Work	Federal	State	Other	Total
5	NHPP-GM 113.00	N343038	SHOSHONI TO THERMOPOLIS	WIND RIVER CANYON	34	113.00	128.00	15.00	SLIDE REPAIR	3,059	322	0	3,381
5	NHPP 128.32	N343044	THERMOPOLIS	US 20/WY 789	34	128.32	133.40	5.08	PAVEMENT REHABILITATION	2,217	233	0	2,450
						EV T	OTAL:	20.00		5 276	555	0	E 021

Aeronautics Projects

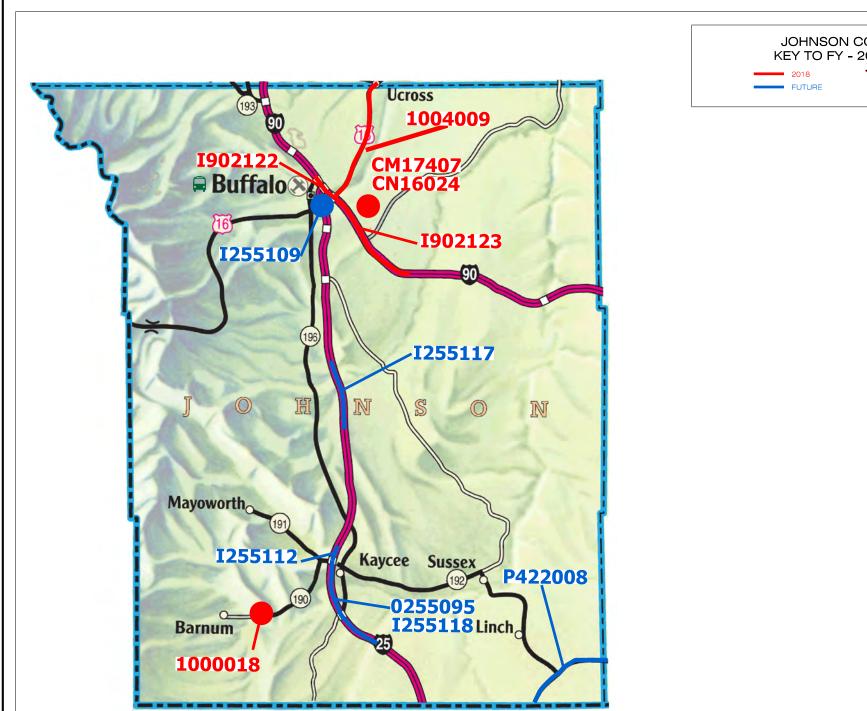
Aero Comm						Cost \$1000			
Dist	Location				Character of Work	Federal	State	Other	Total
4	THERMOPOLIS				ACQUIRE SRE	450	30	20	500
			FY 1	TOTAL:		450	30	20	500



Hot Springs

Aeronautics Projects

Aero Comm							Cost	\$1000	
Dist	Location				Character of Work	Federal	State	Other	Total
					CONDUCT PLANNING STUDY,				
4	THERMOPOLIS				MASTER PLAN	300	20	13	333
4	THERMOPOLIS				ACQUIRE MOWING EQUIPMENT	0	173	19	192
			FY 1	OTAL:		300	193	33	525





Johnson Fiscal Year 2018

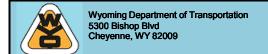
Transportation Projects

Trans Comm						Begin	End				Cost	\$1000	
Dist	Project		General Location	Detail Location	LRS ID	RM	RM	Length	Character of Work	Federal	State	Other	Total
4	NHPPI 56.21	1902122	INTERSTATE 25 TO INTERSTATE 90	INTERCHANGE	90	56.21	59.17	2.96	PAVEMENT REHABILITATION	3,146	246	0	3,392
4	NHPPI 58.70	1902123	BUFFALO TO GILLETTE	BUFFALO-GILLETTE	90	58.70	69.80	11.10	PAVEMENT REHABILITATION	10,677	833	0	11,510
				VARIOUS COUNTY ROADS									
4	CM 0.00	CM17407	JOHNSON COUNTY	LPA - JOHNSON COUNTY	6290	0.00	12.00	12.00	ENVIRONMENTAL	200	0	50	250
4	STP-GM 109.00	1000018	KAYCEE TO BARNUM	WY 190	1000	109.00	109.00	0.00	DRAINAGE REPAIR	448	47	0	495
4	STP 7.42	1004009	BUFFALO TO UCROSS	US 16	1004	7.42	17.74	10.32	PAVEMENT REHABILITATION	2,045	215	0	2,260
4	IRP 0.00	CN16024	JOHNSON COUNTY	COUNTY ROAD 204; T W ROAD	6290	0.00	3.40	3.40	RECONSTRUCTION	0	2,040	3,533	5,573

FY TOTAL: 39.78 16,516 3,381 3,583 23,480

Transit Projects

Trans Comm					Funding			Cost	\$1000	
Dist	Location	Eligible Provider			Source	Character of Work	Federal	State	Other	Total
4	BUFFALO	BUFFALO SENIOR CENTER			5311	CAPITAL/OPERATING/ADMIN/PM	74	21	48	143
				FY T	OTAL:		74	21	48	143



Johnson

Transportation Projects

Fiscal Year 2019

Trans Comm						Begin	End				Cost	\$1000	
Dist	Project		General Location	Detail Location	LRS ID	RM	RM	Length	Character of Work	Federal	State	Other	Total
			JOHNSON COUNTY TO CAMPBELL										
4	STP 114.85	P422008	COUNTY	DISTRICT BOUNDARY/WY 387	42	114.85	131.85	17.00	PAVEMENT REHABILITATION	7,153	752	0	7,905
				·	FY TOTAL: 17.00					7.153	752	0	7.905

Aeronautics Projects

Fiscal Year 2019

Aero Comm							Cost	\$1000	
Dist	Location				Character of Work	Federal	State	Other	Total
5	BUFFALO				ACQUIRE SRE 2019	300	20	13	333
			FY 7	OTAL:		300	20	13	333

Aeronautics Projects

Fiscal Year 2020

Aero Comm							Cost	\$1000	
Dist	Location				Character of Work	Federal	State	Other	Total
					SEAL COAT AND MARK AIRSIDE				
5	BUFFALO				PAVEMENTS	0	180	20	200
			FY 1	OTAL:		0	180	20	200

Transportation Projects

Trans Comm	i					Begin	End				Cost	\$1000	
Dist	Project		General Location	Detail Location	LRS ID	RM	RM	Length	Character of Work	Federal	State	Other	Total
				TTT SECTION/NORTH BOUND									
4	NHPPI 244.00	0255095	CASPER TO KAYCEE	LANE STRUCTURE NO. AKA, AJV	25	244.00	253.07	9.07	PAVEMENT REHABILITATION	9,241	721	0	9,962
						EVI	OTAL:	9.07		0.241	721	0	0.062



Johnson

Transportation Projects

Fiscal Year 2022

Trans Comm						Begin	End				Cost	\$1000	
Dist	Project		General Location	Detail Location	LRS ID	RM	RM	Length	Character of Work	Federal	State	Other	Total
4	NHF 254.00	1255112	KAYCEE TO BUFFALO	KAYCEE NORTH	25	254.00	257.00	3.00	ITS	1,533	120	0	1,653
•	•	•	•	•	•	FY T	OTAL:	3.00	•	1,533	120	0	1,653

Aeronautics Projects

Fiscal Year 2022

Aero Comm							Cost	\$1000	
Dist	Location				Character of Work	Federal	State	Other	Total
					CONSTRUCT R/W 13 TEACUP				
5	BUFFALO				AND GRADE SAFETY AREA	450	30	20	500
	•		FY 7	OTAL:		450	30	20	500

Transportation Projects

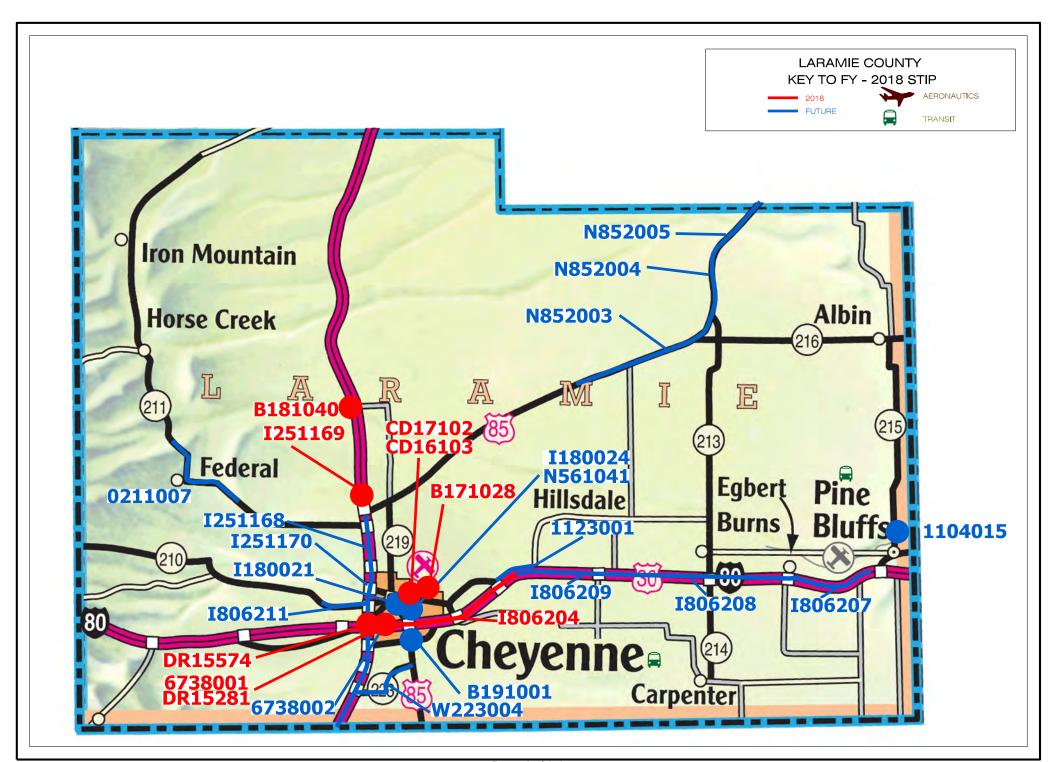
Fiscal Year 2023

Trans Comm						Begin	End				Cost	\$1000	
Dist	Project		General Location	Detail Location	LRS ID	RM	RM	Length	Character of Work	Federal	State	Other	Total
4	NHPPI 272.11	1255117	KAYCEE TO BUFFALO	DISTRICT BOUNDARY NORTH	25	272.11	279.79	7.68	PAVEMENT RESURFACE	4,475	349	0	4,824
				TTT SECTION SOUTHBOUND LANE									
4	NHPPI 244.00	1255118	CASPER TO KAYCEE	STRUCTURE NO. AJW, AKB	25	244.00	253.07	9.07	PAVEMENT REHABILITATION	9,994	780	0	10,774
•	•	•	•	•	-	FY 7	OTAL:	16.75		14,469	1,129	0	15,598

Transportation Projects

Fiscal Year Future Year

Trans Comm						Begin	End				Cost	\$1000	
Dist	Project		General Location	Detail Location	LRS ID	RM	RM	Length	Character of Work	Federal	State	Other	Total
4	STP-GM 299.17	1255109		CLEAR CREEK STRUCTURE UNDER I-90	25	299 17	299.17	0.00	STRUCTURE REPAIR	543	57	0	600
				1.5			ΌΤΔΙ ·	0.00		543	57	0	600





Laramie Fiscal Year 2018

Transportation Projects

Trans Comm						Begin	End				Cost	\$1000	
Dist	Project		General Location	Detail Location	LRS ID		RM	Length	Character of Work	Federal	State	Other	Total
1	CD 101.97	CD17102	CHEYENNE	BETWEEN EVANS AVENUE AND AIRPORT PARKWAY NORTH TO CHEYENNE REGIONAL AIRPORT TERMINAL ILPA - CITY OF CHEYENNE	4026	101.97	101 97	0.00	COMMUNITY DEVELOPMENT	226	0	57	283
1	SSP-TO 18.98	1251169	INTERSTATE 25	NORTH CHEYENNE; CLOSURE GATE SIGNS/FLASHERS	25				SAFETY IMPROVEMENTS	0	196	0	196
1	STPU-CH 0.00	B171028	CHEYENNE	INTERSECTION PRAIRIE AVE AND FRONTIER MALL DRIVE LPA-CITY OF CHEYENNE	4059	101.52	101.52	0.00	MODIFY INTERSECTION	1,629	0	171	1,800
1	SPR 0.00	B181040	LARAMIE COUNTY	* I-25 @ LITTLE BEAR INTERCHANGE; COUNTY ROAD 120; STATE PARK PROJECT	NA	0.00	0.00	0.00	RECONSTRUCTION	0	500	0	500
1	DR 8.84	DR15574	INTERSTATE 25 TO INTERSTATE 80	CHEYENNE/I-25 & I-80 INTERCHANGE STRUCTURE AAS & M-AYY-O OVERHEAD SIGN	25	8.84	8.84	0.00	TRAFFIC SYSTEMS	0	0	90	90
1	NHPPI 362.00	1806204	CHEYENNE TO PINE BLUFFS	CENTRAL AVENUE-ARCHER INTERCHANGE/WESTBOUND LANE	80	362.00	372.40	10.40	PAVEMENT REHABILITATION	6,369	497	0	6,866
1	CD 0.00	CD16103	CHEYENNE	PATH CHICAGO BURLINGTON & QUINCY RAIL TRAIL LPA - CITY OF CHEYENNE	20178	103.98	103.98	0.00	COMMUNITY DEVELOPMENT	200	0	50	250
1	STP-BR 0.94	6738001	CHEYENNE	PARSLEY BLVD/BRIDGE OVER I-80 STRUCTURE NO. AZD	6738	0.94	0.94	0.00	STRUCTURE REPAIR	154	16	0	170
1	DR 0.94	DR15281	CHEYENNE	PARSLEY BLVD/BRIDGE OVER I-80 STRUCTURE AZD	6738	0.94	0.94	0.00	STRUCTURE REPAIR	0	0	90	90

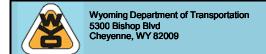
FY TOTAL: 10.40 8,578 1,209 458 10,245



Laramie Fiscal Year 2018

Transit Projects

Trans Comm				Funding			Cost	\$1000	
Dist	Location	Eligible Provider		Source	Character of Work	Federal	State	Other	Total
1	CHEYENNE	CHEYENNE CITY TRANSIT		STATE	OPERATING	0	112	86	199
1	CHEYENNE	CITY OF CHEYENNE		5305d	OPERATING/ADMIN	232	0	24	257
1	PINE BLUFFS	PINE BLUFFS SENIOR CENTER		STATE	CAPITAL/OPERATING/ADMIN/PM	0	13	8	21
1	CHEYENNE	WYOMING INDEPENDENT LIVING		5310	MOBILITY MANAGEMENT-URBAN	31	8	0	39
1	WYDOT	RTAP FUNDING		5311	RTAP FUNDING	34	0	0	34
1	WYDOT	STATE ADMINISTRATION		5311	ADMINISTRATION	360	0	0	360
1	WYDOT	STATEWIDE PLANNING		5305e	PLANNING PROJECTS	106	0	11	117
1	WYDOT	5310 STATEWIDE BALANCE-UNOBLIGATED		5310	VEHICLES/MOBILITY MGMT/OPER	136	0	34	170
1	WYDOT	5310 URBAN BALANCE-UNOBLIGATED		5310	VEHICLES/MOBILITY MGMT/OPER	178	0	44	222
1	WYDOT	5339 STATEWIDE BALANCE - UNOBLIGATED		5339	CAPITAL/BUS FACILITIES	2,199	0	524	2,723
1	WYDOT	5339 URBAN BALANCE-UNOBLIGATED		5339	CAPITAL/BUS FACILITIES	131	0	32	163
1	WYDOT	WYDOT STATE FUNDING		STATE	CAPITAL/OPERATING/ADMIN/PM	0	50	0	50
	·	·	F	FY TOTAL:	·	3,406	183	764	4,353



Laramie

Transportation Projects

Fiscal Year 2019

Trans Comm						Begin	End				Cost	\$1000	
Dist	Project		General Location	Detail Location	LRS ID	RM	RM	Length	Character of Work	Federal	State	Other	Total
1	STP 8.32	0211007	CHEYENNE	HORSE CREEK ROAD/SOUTH LODGEPOLE CREEK SECTION	211	8.32	17.03	8.71	PAVEMENT REHABILITATION	2,074	218	0	2,292
1	STP-BR 0.00	1104015		NORTH SECTION/WY 215 STRUCTURE NO. CRO & CRN	1104	0.00	0.00	0.00	BRIDGE REPLACEMENT	1,519	160	0	1,679
				DIVISION AVE BETWEEN COLLEGE AND WALLICK; WALLICK BETWEEN DIVISION									
1	STPU-CH 0.00	B191001	LARAMIE COUNTY	& US 85	13910	99.56	99.81	0.25	NEW CONSTRUCTION	3,829	0	402	4,231
1	SCP-TC 35.30	N852003	CHEYENNE TO TORRINGTON	GUN BARREL SOUTH	85	35.30	47.00	11.70	PAVEMENT REHABILITATION	0	4,470	0	4,470

FY TOTAL: 20.66 7,422 4,848 402 12,672

Aeronautics Projects

Fiscal Year 2019

Aero Comm							Cost	\$1000	
Dist	Location				Character of Work	Federal	State	Other	Total
					RECONSTRUCT R/W 9/27,				
1	CHEYENNE				DESIGN	550	22	15	587
			FY 1	OTAL:		550	22	15	587

Transportation Projects

Trans Comm						Begin	End				Cost	\$1000	
Dist	Project		General Location	Detail Location	LRS ID	RM	RM	Length	Character of Work	Federal	State	Other	Total
1	HSIP 0.00	1251170	CHEYENNE	* CHEYENNE MARGINAL	25	0.00	14.27	14.27	SAFETY IMPROVEMENTS	1,503	117	0	1,620
1	NHPPI 372.40	1806209	CHEYENNE TO PINE BLUFFS	HILLSDALE SECTION	80	372.40	382.30	9.90	PAVEMENT REHABILITATION	15,802	1,233	0	17,035
1	SCP-TC 47.00	N852004	CHEYENNE TO TORRINGTON	GUN BARREL NORTH	85	47.00	52.00	5.00	PAVEMENT REHABILITATION	0	2,386	0	2,386
1	SCP-TC 52.00	N852005	CHEYENNE TO TORRINGTON	MERIDEN	85	52.00	56.64	4.64	PAVEMENT REHABILITATION	0	2,234	0	2,234
	FY TOTAL: 33.81									17,305	5,970	0	23,275



Laramie

Aeronautics Projects

Fisca	ı	Yea	r	2	n	2	r
1 1300		100		_	u	_	L

Aero Comm							Cost	\$1000	
Dist	Location				Character of Work	Federal	State	Other	Total
1	CHEYENNE				RECONSTRUCT R/W 9/27	15,000	600	400	16,000
			FY 1	OTAL:		15,000	600	400	16,000

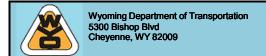
Transportation Projects

Fiscal Year 2021

Trans Comm						Begin	End				Cost	\$1000	
Dist	Project		General Location	Detail Location	LRS ID	RM	RM	Length	Character of Work	Federal	State	Other	Total
				WARREN AVE/LINCOLNWAY-24TH									
1	NHPP 9.74	I180021	CHEYENNE	STREET	180	9.74	10.27	0.53	PAVEMENT REHABILITATION	1,255	132	0	1,387
				RANDALL AVENUE-HORSE CREEK									
1	NHPPI-PM 11.50	1251168	CHEYENNE TO CHUGWATER	INTERCHANGE	25	11.50	17.00	5.50	PAVEMENT REHABILITATION	2,546	268	0	2,814
				ROUNDTOP - CENTRAL AVENUE									
1	NHPPI 357.70	1806211	LARAMIE TO CHEYENNE	INTERCHANGE	80	357.70	362.00	4.30	PAVEMENT REHABILITATION	2,041	159	0	2,200
1	SCP-TC 0.00	W223004	CHEYENNE	TERRY RANCH RD/WY 223	223	0.00	5.69	5.69	PAVEMENT REHABILITATION	0	2,309	0	2,309
						FY 1	OTAL:	16.02		5,842	2,868	0	8,710

Aeronautics Projects

Aero Comm							Cost	\$1000	
Dist	Location				Character of Work	Federal	State	Other	Total
1	CHEYENNE				ACQUIRE SRE (BLOWER)	1,000	40	27	1,067
			FY 1	TOTAL:		1 000	40	27	1 067



Laramie

Transportation Projects

Fiscal Year 2022

Trans Comm						Begin	End				Cost	\$1000	
Dist	Project		General Location	Detail Location	LRS ID	RM	RM	Length	Character of Work	Federal	State	Other	Total
				* CENTRAL AVENUE/PERSHING									
1	NHPP 10.10	1180024	CHEYENNE	BOULEVARD-22ND STREET	180	10.10	10.70	0.60	PAVEMENT REHABILITATION	442	47	0	489
				BURNS INTERCHANGE									
1	NHPPI 382.30	1806208	CHEYENNE TO PINE BLUFFS	STRUCTURE NO. BAA, AZZ	80	382.30	393.40	11.10	PAVEMENT REHABILITATION	8,799	687	0	9,486

FY TOTAL: 11.70 9,241 734 0 9,975

Aeronautics Projects

Fiscal Year 2022

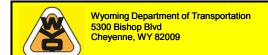
Aero Comm								<u> </u>	Cost	\$1000	
Dist	Location						Character of Work	Federal	State	Other	Total
1	CHEYENNE						CONSTRUCT SRE BUILDING	1,000	40	27	1,067
1	PINE BLUFFS						REHABILITATE WEST HANGAR APRON	600	40	27	667
1	PINE BLUFFS						SEAL COAT AND MARK AIRSIDE PAVEMENTS	0	150	17	167
•	•	•	*	<u> </u>	FY T	OTAL:		1,600	230	70	1,900

Transportation Projects

Fiscal Year 2023

Trans Comm						Begin	End				Cost	\$1000	
Dist	Project		General Location	Detail Location	LRS ID	RM	RM	Length	Character of Work	Federal	State	Other	Total
1	STP 0.00	1123001	ARCHER TO HILLSDALE	* I-80 SERVICE ROAD	1123	0.00	6.96	6.96	PAVEMENT RESURFACE	2,146	226	0	2,372
				* I-80 PARSLEY BOULEVARD									
1	STP 0.94	6738002	CHEYENNE	STRUCTURE NO. AZD	6738	0.94	0.94	0.00	BRIDGE REPLACEMENT	1,971	207	0	2,178
1	NHPPI 393.40	1806207	CHEYENNE TO PINE BLUFFS	PINE BLUFFS WEST	80	393.40	400.50	7.10	PAVEMENT REHABILITATION	6,559	512	0	7,071
				US 30/PERSHING									
1	NHPP 365.80	N561041	CHEYENNE	BOULEVARD/UPRR STRUCTURE	56	365.80	370.50	4.70	ADDITIONAL LANES	7,352	773	0	8,125

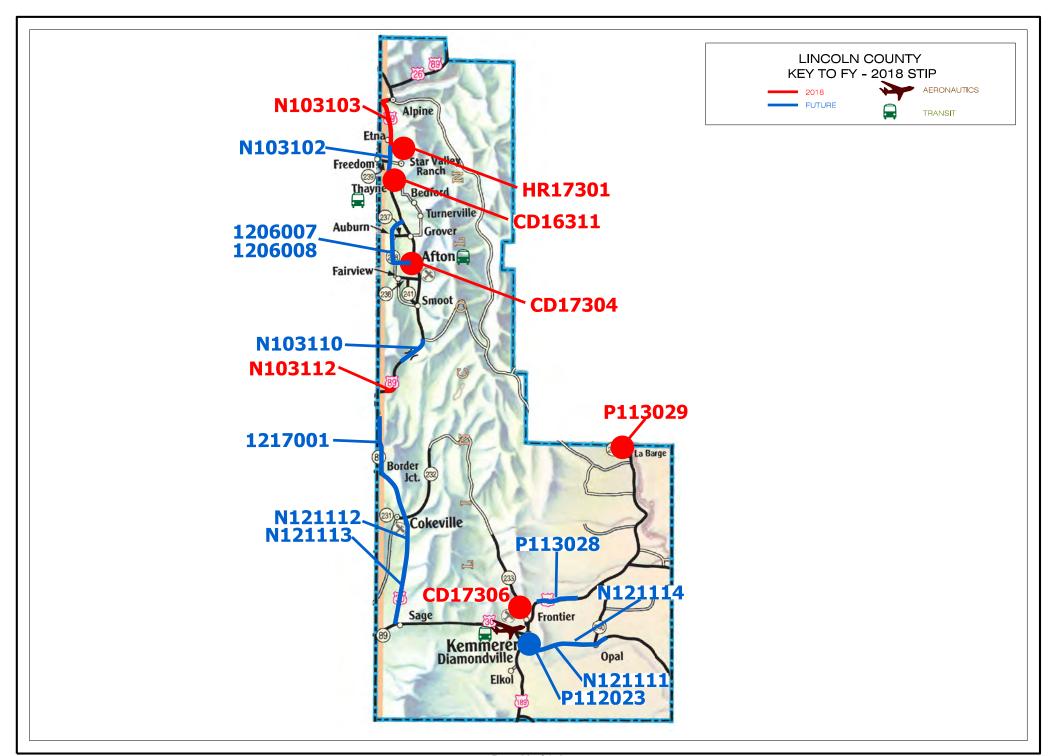
FY TOTAL: 18.76 18,028 1,718 0 19,746



Laramie

Transportation Projects

Trans Comm						Begin	End				Cost	\$1000	
Dist	Project		General Location	Detail Location	LRS ID	RM	RM	Length	Character of Work	Federal	State	Other	Total
1	SCP 359.60	1806212	INTERSTATE 25 TO INTERSTATE 80	* I-25 & I-80 INTERCHANGE	80	359.60	359.60	0.00	STUDIES	0	30	0	30
•	•	•	•		•	FY 1	OTAL:	0.00	•	0	30	0	30





Lincoln Fiscal Year 2018

Transportation Projects

Trans Comm						Begin	End				Cost	\$1000	
Dist	Project		General Location	Detail Location	LRS ID	RM	RM	Length	Character of Work	Federal	State	Other	Total
3	CD 0.00	CD16311	THAYNE	THAYNE; WRIGHT STREET; VAN NOY PARKWAY LPA - TOWN OF THAYNE	14470	100.00	100.12	0.11	COMMUNITY DEVELOPMENT	115	0	29	144
3	CD 0.00	CD17304	AFTON	HWY 89, 3RD AVE, 5TH AVE, JEFERSON ST & 6TH AVE LPA - TOWN OF AFTON	10	84.60	84.68	0.08	COMMUNITY DEVELOPMENT	230	0	57	287
3	HRRR 0.00	HR17301	LINCOLN COUNTY	VARIOUS LOCATIONS; CLARK LANE, ALLRED, SWIFT CREEK LANE, PINE CREEK, COKEVILLE- UTAH LINE, MUDDY STRING, CEDAR CREEK, THAYNE BEDFORD, STRAWBERRY CREEK, SHUTE CREEK LPA - LINCOLN COUNTY	7450	0.00	2.03	2.03	SAFETY IMPROVEMENTS	100	0	10	110
3	CD 0.00	CD17306	LINCOLN COUNTY	PATHWAY ALONG HWY 233 LPA - LINCOLN COUNTY	1202	1.41	2.65	1.24	COMMUNITY DEVELOPMENT	186	0	47	233
-			LA BARGE	LABARGE/US 189 TREES, SHRUBS & LIGHTING	11	0 0			COMMUNITY DEVELOPMENT	95	0	10	105
3		N103103	THAYNE TO ALPINE	ETNA NORTH	10	108.13			ADDITIONAL LANES	13,335	1,401	0	14,736
3	NHPP 0.00	N103112	IDAHO TO AFTON	STATE LINE NORTH	10	55.00	57.00	2.00	FENCING	51	5	0	56

FY TOTAL: 15.91 14,112 1,406 153 15,671

Transit Projects

Trans Comm				Funding			Cost	\$1000	
Dist	Location	Eligible Provider		Source	Character of Work	Federal	State	Other	Total
3	AFTON	STAR VALLEY SENIORS		STATE	CAPITAL/OPERATING/ADMIN/PM	0	15	8	23
3	THAYNE	THAYNE SENIOR CENTER		STATE	CAPITAL/OPERATING/ADMIN/PM	0	17	8	25
3	KEMMERER	KEMMERER SENIOR CENTER		STATE	CAPITAL/OPERATING/ADMIN/PM	0	15	7	22
					PURCHASE LIGHT-DUTY SMALL				
3	KEMMERER	KEMMERER SENIOR CENTER		5310	BUS	6	0	51	57
			FY	TOTAL:		6	47	73	126

Page 81 of 149

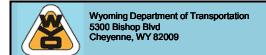


Fiscal Year 2018 Lincoln

Aeronautics Projects

ſ	Aero Comm							Cost	\$1000	
	Dist	Location				Character of Work	Federal	State	Other	Total
Ī	2	KEMMERER				RELOCATE FUEL SYSTEM	450	30	20	500
_				FV 1	ΓΩΤΔΙ ·		450	30	20	500

FY TOTAL:



Lincoln

Transportation Projects

Fiscal Year 2019

Trans Comm						Begin	End				Cost	\$1000	
Dist	Project		General Location	Detail Location	LRS ID	RM	RM	Length	Character of Work	Federal	State	Other	Total
3	SCP-TC 0.00	1206007	AUBURN TO AFTON	AUBURN NORTH	1206	0.00	3.38	3.38	PAVEMENT REHABILITATION	0	879	0	879
3	SCP-TC 3.38	1206008	AUBURN TO AFTON	WY 238	1206	3.38	12.08	8.70	PAVEMENT REHABILITATION	0	7,659	0	7,659
3	SCP-TC 34.53	P112023	KEMMERER	KEMMERER STREETS/US 189	11	34.53	38.14	3.61	PAVEMENT REHABILITATION	0	1,697	0	1,697

FY TOTAL: 15.69 0 10,235 0 10,235

Aeronautics Projects

Fiscal Year 2019

Aero Comm							Cost	\$1000	
Dist	Location				Character of Work	Federal	State	Other	Total
					CONSTRUCT TAXILANE F &				
2	AFTON				EXTEND TAXILANE B	300	20	13	333
2	KEMMERER				ACQUIRE SRE	0	171	19	190
			FY 1	OTAL:		300	191	32	523


Transportation Projects

Fiscal Year 2020

Trans Comm						Begin	End				Cost	\$1000	
Dist	Project		General Location	Detail Location	LRS ID	RM	RM	Length	Character of Work	Federal	State	Other	Total
3	NHPP 100.28	N103102	THAYNE TO ALPINE	THAYNE NORTH	10	100.28	108.13	7.85	RECONSTRUCTION	20,467	2,151	0	22,618
3	SCP-TC 57.00	N121111	KEMMERER TO GRANGER	KEMMERER EAST	12	57.00	67.00	10.00	PAVEMENT REHABILITATION	0	5,913	0	5,913
						FY T	OTAL:	17.85		20,467	8,064	0	28,531

Aeronautics Projects

Aero Comm							Cost	\$1000	
Dist	Location				Character of Work	Federal	State	Other	Total
2	KEMMERER				CONSTRUCT R/W 7/25, EA	150	10	7	167
			FY 1	OTAL:		150	10	7	167



Lincoln

Transportation Projects

Fiscal Year 2021

Trar	ns Comm						Begin	End				Cost	\$1000	
	Dist	Project		General Location	Detail Location	LRS ID	RM	RM	Length	Character of Work	Federal	State	Other	Total
	3	NHPP 45.43	1217001	BORDER JUNCTION TO IDAHO	WY 89	1217	45.43	54.93	9.50	PAVEMENT REHABILITATION	4,177	439	0	4,616
	3	SCP-TC 64.00	N103110	IDAHO TO SMOOT	SMOOT SOUTH	10	64.00	72.08	8.08	PAVEMENT REHABILITATION	0	3,157	0	3,157
	3	STP 41.40	P113028	KEMMERER TO LA BARGE	OYSTER RIDGE	11	41.40	53.50	12.10	PAVEMENT REHABILITATION	5,224	549	0	5,773
														40 - 40

FY TOTAL: 29.68 9,401 4,145 0 13,546

Aeronautics Projects

Fiscal Year 2021

Aero Comm							Cost	\$1000	
Dist	Location				Character of Work	Federal	State	Other	Total
					SEAL COAT AND MARK AIRSIDE				
2	AFTON				PAVEMENTS	150	10	7	167
	-		EV 7	OTAL.		450	40	7	407

FY TOTAL: 150 10 7 167

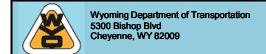
Transportation Projects

Fiscal Year 2022

Trans Comm						Begin	End				Cost	\$1000	
Dist	Project		General Location	Detail Location	LRS ID	RM	RM	Length	Character of Work	Federal	State	Other	Total
			BORDER JUNCTION TO SAGE										
3	NHPP 9.76	N121113	JUNCTION	COKEVILLE SECTION	12	9.76	21.30	11.54	PAVEMENT REHABILITATION	8,585	902	0	9,487
·						FY T	OTAL:	11 54		8 585	902	0	9 487

Aeronautics Projects

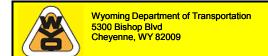
Aero Comm							Cost	\$1000	
Dist	Location				Character of Work	Federal	State	Other	Total
					REHABILITATE T/W A5 AND				
2	AFTON				RELOCATE CONNECTOR T/W	800	53	36	889
2	KEMMERER				CONSTRUCT R/W 7/25, DESIGN	300	20	13	333
			FY 7	TOTAL:		1,100	73	49	1,222



Lincoln

Transportation Projects

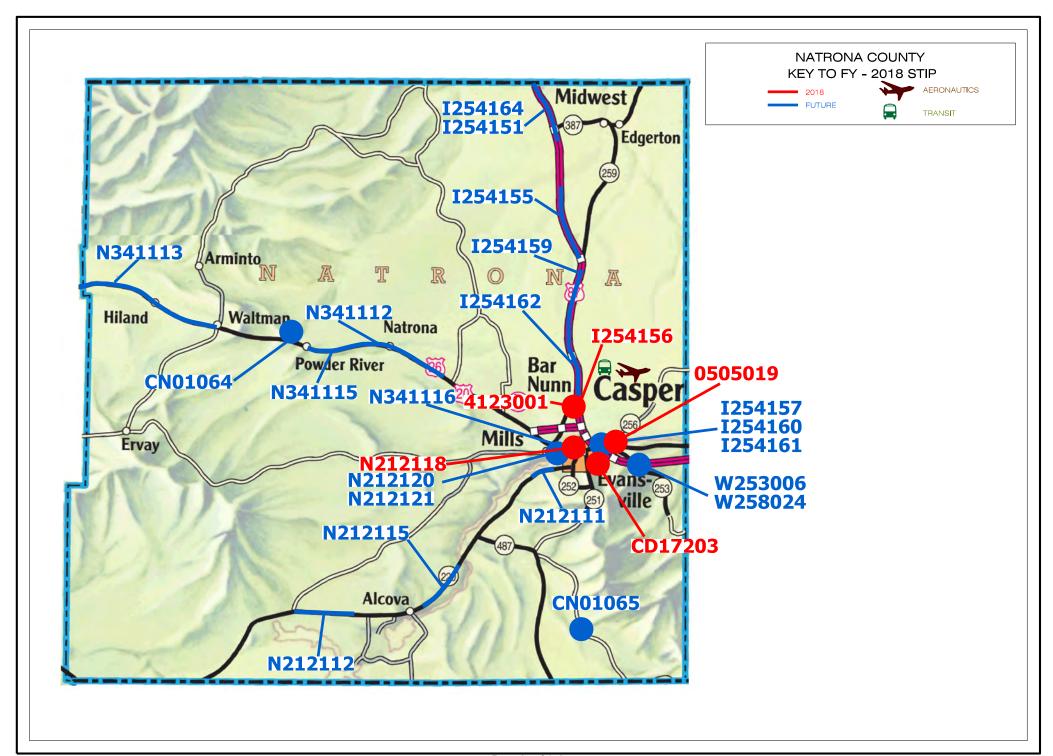
Trans Com	m					Begin	End				Cost	\$1000	
Dist	Project		General Location	Detail Location	LRS ID	RM	RM	Length	Character of Work	Federal	State	Other	Total
3	NHPP-RF 0.00	N121112	IDAHO TO SAGE JUNCTION	US 30/WY 89	12	0.00	28.00	28.00	FENCING	1,487	156	0	1,643
3	NHPP 64.00	N121114	KEMMERER TO GRANGER	* OPAL WEST	12	64.00	71.00	7.00	PAVEMENT REHABILITATION	7,007	736	0	7,743
						FY 1	OTAL:	35.00		8.494	892	0	9.386



Lincoln

Transportation Projects

Tran	ns Comm							Begin	End				Cost	\$1000	
	Dist		Project		General Location	Detail Location	LRS ID	RM	RM	Length	Character of Work	Federal	State	Other	Total
						SCHOOL TRAVEL PLAN									
	3	CD 0.00		CD17307	STAR VALLEY RANCH	LPA - STAR VALLEY RANCH	NA	0.00	0.00	0.00	COMMUNITY DEVELOPMENT	20	0	5	25
								FY T	OTAL:	0.00		20	0	5	25





Fiscal Year 2018 Natrona

Transportation Projects

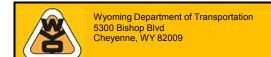
Trans Comm						Begin	End				Cost	\$1000	
Dist	Project		General Location	Detail Location	LRS ID	RM	RM	Length	Character of Work	Federal	State	Other	Total
7	STPU 193.38	1254156	BAR NUNN	WESTWINDS INTERCHANGE	25	193.38	194.70	1.32	NEW CONSTRUCTION	6,732	0	1,683	8,415
				SERVICE ROAD/SALT CREEK									
7	STP-PO 17.16	4123001	INTERSTATE 25	HIGHWAY HOWARD-MCMURRY	4123	17.16	18.86	1.70	PAVEMENT RESURFACE	718	75	0	793
7	NHPP 184.06	0505019	CASPER	HAT SIX ROAD	505	184.06	184.06	0.00	TRAFFIC SYSTEMS	221	23	0	244
				MOUNTAIN ROAD/WY 251									
7	CD 3.03	CD17203	CASPER	LPA - CITY OF CASPER	1301	3.03	4.48	1.45	COMMUNITY DEVELOPMENT	375	0	94	469
7	NHPP 116.50	N212118	CASPER	POPLAR STREET/BNSF BRIDGE	21	116.50	116.82	0.32	STRUCTURE REPAIR	3,919	412	0	4,331

FY TOTAL: 4.79 11,965 510 1,777 14,252

Transit Projects

Trans Comm			Funding			Cost	\$1000	
Dist	Location	Eligible Provider	Source	Character of Work	Federal	State	Other	Total
7	CASPER	CASPER AREA TRANSPORTATION COALITION- CATC	STATE	OPERATING	0	111	86	197
7	CASPER	TOWN OF MILLS & EVANSVILLE	STATE	OPERATING	0	110	84	194
7	CASPER	CASPER AREA TRANSPORTATION COALITION- CATC	5339	PURCHASE TWO MEDIUM-DUTY MID SIZE BUSES	132	0	33	165
7	CASPER	CASPER AREA TRANSPORTATION COALITION- CATC	5339	MISC CAPITAL-URBAN	24	0	6	30
7	CASPER	CITY OF CASPER	5305d	OPERATING/ADMIN	198	0	21	219
7	CASPER	WYOMING INDEPENDENT LIVING	5310	OPERATING-VOUCHER PROGRAM-URBAN	87	87	0	174
7	CASPER	WYOMING INDEPENDENT LIVING	5311	ADMINISTRATION	159	0	0	159
7	CASPER	WYOMING INDEPENDENT LIVING	5310	MOBILITY MANAGEMENT - URBAN	27	7	0	34

FY TOTAL: 1,172

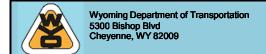


Natrona Fiscal Year 2018

Aeronautics Projects

Aero Comm							Cost	\$1000	
Dist	Location				Character of Work	Federal	State	Other	Total
2	CASPER				CONDUCT ARFF TRAINING	0	54	6	60
2	CASPER				REHABILITATE TAXIWAY C	2,175	87	58	2,320

FY TOTAL: 2,175 141 64 2,380



Natrona

Transportation Projects

Fiscal Year 2019

Trans Comm						Begin	End				Cost	\$1000	
Dist	Project		General Location	Detail Location	LRS ID	RM	RM	Length	Character of Work	Federal	State	Other	Total
7	STP-BROS 0.30	CN01064	NATRONA COUNTY	COUNTY ROAD 106	7611	0.30	0.30	0.00	BRIDGE REPLACEMENT	1,134	0	119	1,253
7	NHPPI 225.00	1254151	CASPER TO KAYCEE	DISTRICT BOUNDARY SOUTH	25	225.00	240.00	15.00	ITS	1,531	119	0	1,650
7	HSIP 0.00	1254157	CASPER	CASPER MARGINAL	25	180.27	180.27	0.00	ITS	433	34	0	467
7	NHPPI 192.22	1254162	CASPER TO KAYCEE	ORMSBY SECTION	25	192.22	200.00	7.78	PAVEMENT REHABILITATION	7,682	600	0	8,282
7	SCP-TC 87.89	N212115	MUDDY GAP TO CASPER	ALCOVA SECTION	21	87.89	94.15	6.26	ADDITIONAL LANES	0	4,979	0	4,979
				CY & ROBERTSON ROAD POPLAR & COLLINS									
7	HSIP 110.95	N212120	CASPER	WYOMING BLVD & 13TH	21	110.95	110.95	0.00	TRAFFIC SYSTEMS	941	99	0	1,040

FY TOTAL: 29.04 11,721 5,831 119 17,671

Aeronautics Projects

Fiscal Year 2019

Aero Comm				L	Cost	\$1000	
Dist	Location		Character of Work	Federal	State	Other	Total
2	CASPER		CONDUCT ARFF TRAINING	0	54	6	60
			RECONSTRUCT/REHABILITATE			i I	
2	CASPER		PARKING LOT, PH I	0	980	245	1,225
			REHABILITATE AND REPAIR			1	
2	CASPER		APRON	9,375	375	250	10,000
			RECONSTRUCT/REHABILITATE			Ī	
2	CASPER		PARKING LOT, PH II	0	980	245	1,225
		EV TOT				- 40	40 540

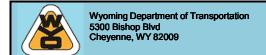
FY TOTAL: 9,375 2,389 746 12,510

Transportation Projects

Fiscal Year 2020

Trans Comm						Begin	End				Cost	\$1000	
Dist	Project		General Location	Detail Location	LRS ID	RM	RM	Length	Character of Work	Federal	State	Other	Total
7	NHPPI 210.90	1254155	CASPER TO KAYCEE	HORSE RANCH CREEK NORTH	25	210.90	219.00	8.10	PAVEMENT REHABILITATION	8,208	641	0	8,849
7	NHPPI 185.35	1254160	CASPER	MARGINAL/WALSH DRIVE	25	185.35	186.45	1.10	BRIDGE REPLACEMENT	20,994	1,639	0	22,633
7	NHPP 50.69	N341113	WALTMAN TO SHOSHONI	US 20/26	34	50.69	75.00	24.31	ADDITIONAL LANES	3,911	411	0	4,322
·						FY T	OTAL:	33.51		33,113	2,691	0	35,804

Page 90 of 149



Natrona

Aeronautics Projects

Fiscal Year 2020

Aero Comm							Cost	\$1000	
Dist	Location				Character of Work	Federal	State	Other	Total
2	CASPER				ACQUIRE SRE	500	20	13	533
2	CASPER				CONDUCT ARFF TRAINING	0	54	6	60
2	CASPER				SEAL COAT AND MARK AIRSIDE PAVEMENTS	0	1,089	121	1,210
2	CASPER				CONSTRUCT SRE BUILDING	338	14	9	360
2	CASPER				RECONSTRUCT/REHABILITATE PARKING LOT, PH III	0	800	200	1,000
		· · · · · · · · · · · · · · · · · · ·							

FY TOTAL: 838 1,976 349 3,163

Transportation Projects

Fiscal Year 2021

Trans Comm						Begin	End				Cost	\$1000	
Dist	Project		General Location	Detail Location	LRS ID	RM	RM	Length	Character of Work	Federal	State	Other	Total
7	STP-BROS 10.70	CN01065	NATRONA COUNTY	COUNTY ROAD 402	5433	10.70	10.70	0.00	BRIDGE REPLACEMENT	591	0	62	653
				WEST BELT LOOP-ROBERTSON									
7	NHPP 108.06	N212111	CASPER	ROAD WY 220	21	108.06	110.90	2.84	PAVEMENT REHABILITATION	2,156	227	0	2,383
7	NHPP 72.14	N212112	MUDDY GAP TO CASPER	PATHFINDER HILL WEST	21	72.14	81.30	9.16	ADDITIONAL LANES	3,905	410	0	4,315
				POPLAR-1ST STREET									
7	NHPP 116.07	N212121	CASPER	INTERCHANGE	21	116.07	116.57	0.50	MODIFY INTERSECTION	12,895	1,355	0	14,250
7	SCP-TC 21.24	N341112	CASPER TO SHOSHONI	NATRONA EAST	34	21.24	30.06	8.82	ADDITIONAL LANES	0	6,036	0	6,036
7	NHPP 3.87	N341116	CASPER TO MILLS	* WY 220 JUNCTION	34	3.87	10.37	6.50	PAVEMENT RESURFACE	1,582	166	0	1,748
7	NHPP 8.07	W258024	CASPER	* WYOMING BOULEVARD	258	8.07	9.90	1.83	PAVEMENT RESURFACE	352	37	0	389

FY TOTAL: 29.65 21,481 8,231 62 29,774



Natrona

Aeronautics Projects

Fiscal Year 2021

Aero Comm							Cost	\$1000	
Dist	Location				Character of Work	Federal	State	Other	Total
2	CASPER				CONDUCT ARFF TRAINING	0	54	6	60
					CONSTRUCT GA HANGAR				
2	CASPER				APRON, PH I	0	600	400	1,000
2	CASPER				UPGRADE LIGHTING T/W B, C	1,175	47	31	1,253
					CONSTRUCT GA HANGAR				
2	CASPER				APRON, DESIGN	0	60	40	100

FY TOTAL: 1,175 761 477 2,413

Transportation Projects

Fiscal Year 2022

Trans Comm						Begin	End				Cost	\$1000	
Dist	Project		General Location	Detail Location	LRS ID	RM	RM	Length	Character of Work	Federal	State	Other	Total
				HORSE RANCH CREEK SOUTH									
				BOTH LANES STRUCTURE NO.									
7	NHPPI 200.00	1254159	CASPER TO KAYCEE	AJA, AIZ, DOI	25	200.00	210.41	10.41	PAVEMENT REHABILITATION	11,383	888	0	12,271
7	NHPPI 186.45	1254161	GLENROCK TO CASPER	CASPER MARGINAL	25	186.45	188.89	2.44	PAVEMENT REHABILITATION	7,319	571	0	7,890
7	NHPP 30.06	N341115	CASPER TO SHOSHONI	NATRONA WEST-POWDER RIVER	34	30.06	39.60	9.54	PAVEMENT REHABILITATION	6,100	641	0	6,741

FY TOTAL: 22.39 24,802 2,100 0 26,902


Aeronautics Projects

Fiscal Year 2022

Aero Comm							Cost	\$1000	
Dist	Location				Character of Work	Federal	State	Other	Total
2	CASPER				IMPROVE CARGO AREA	1,175	47	31	1,253
2	CASPER				CONDUCT ARFF TRAINING	0	54	6	60
2	CASPER				CONSTRUCT GA HANGAR APRON, PH II	0	345	230	575
2	CASPER				UPGRADE ARFF TRAINING FACILITY	0	101	25	126

FY TOTAL:

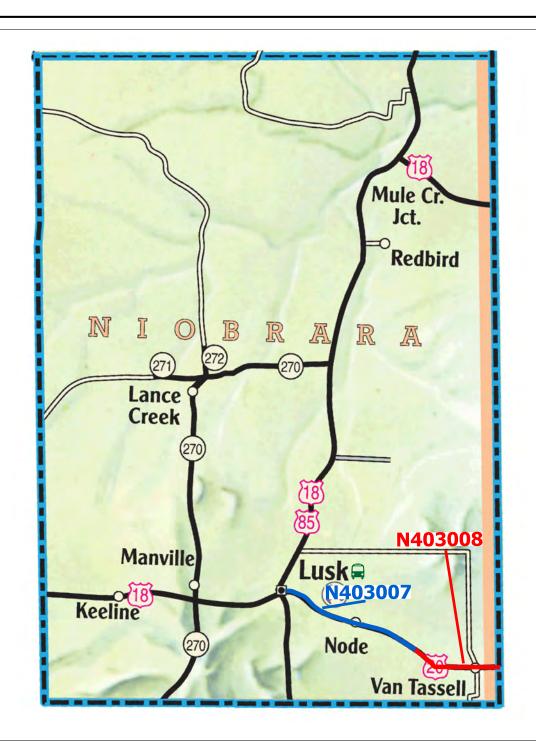
1,175 547 293 2,014



Natrona

Transportation Projects


Trans Comm						Begin	End				Cost	\$1000	
Dist	Project		General Location	Detail Location	LRS ID	RM	RM	Length	Character of Work	Federal	State	Other	Total
7	NHPPI 227.12	1254164	CASPER TO JOHNSON COUNTY	* COUNTY LINE SOUTH	25	227.12	234.85	7.73	PAVEMENT RESURFACE	1,389	108	0	1,497
_						FY 1	OTAL:	7.73		1,389	108	0	1,497



NIOBRARA COUNTY
KEY TO FY - 2018 STIP

2018
FUTURE

TRANSIT



Fiscal Year 2018 Niobrara

Transportation Projects

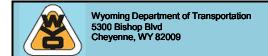
Т	rans Comm						Begin	End				Cost	\$1000	
L	Dist	Project		General Location	Detail Location	LRS ID	RM	RM	Length	Character of Work	Federal	State	Other	Total
	6	NHPP 55.63	N403008	LUSK TO VAN TASSELL	EAST SECTION	39	55.63	63.23	7.60	RECONSTRUCTION	9,479	996	0	10,475
						EV TOTAL: 7.6					0.470	906	0	10 475

FY TOTAL: 7.60

Transit Projects

Trans Comm					Funding			Cost	\$1000	
Dist	Location	Eligible Provider			Source	Character of Work	Federal	State	Other	Total
6	LUSK	NIOBRARA SENIOR CITIZENS			STATE	CAPITAL/OPERATING/ADMIN/PM	0	27	16	43
•	•	•		FY 1	OTAL ·	•	0	27	16	43

FY IOIAL:



Niobrara

Transportation Projects

Fiscal Year 2019

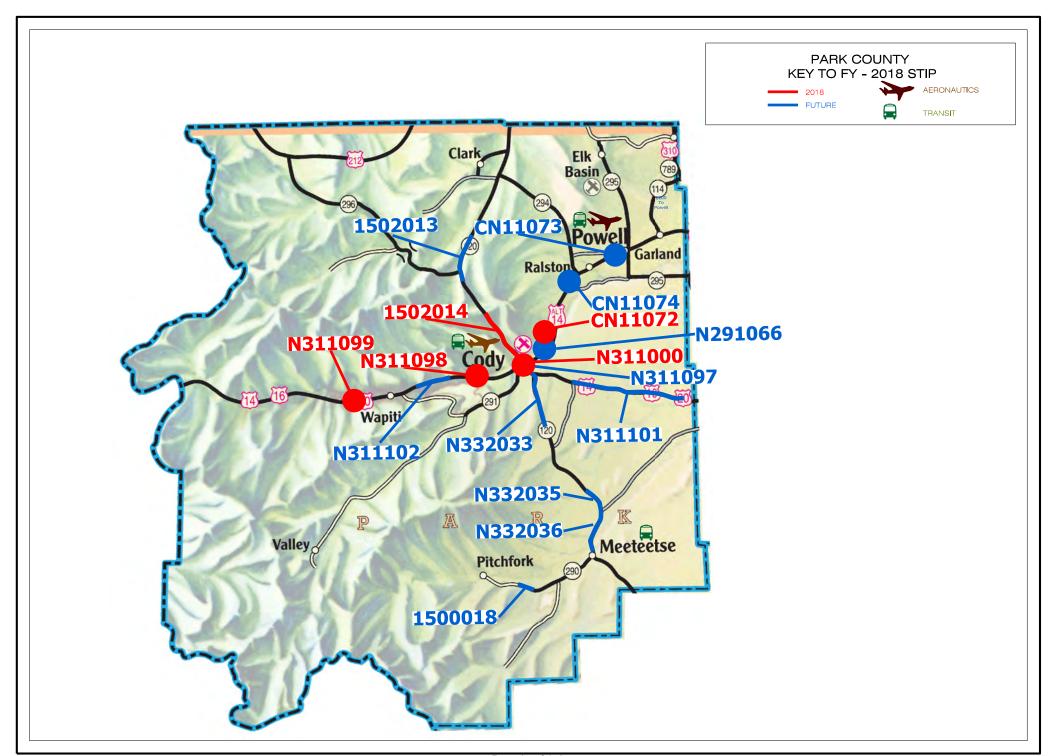
Trans Comm						Begin	End				Cost	\$1000	
Dist	Project		General Location	Detail Location	LRS ID	RM	RM	Length	Character of Work	Federal	State	Other	Total
6	SCP-TC 41.71	N403007	LUSK TO VAN TASSELL	WEST SECTION	39	41.71	55.69	13.98	PAVEMENT REHABILITATION	0	15,028	0	15,028
•	•	•	•	•		FV T	ΉΔΙ.	13 08	•	0	15 028	0	15 028

Aeronautics Projects

Fiscal Year 2020

Aero Comm							Cost	\$1000	
Dist	Location				Character of Work	Federal	State	Other	Total
					SEAL COAT & MARK AIRSIDE PAVEMENTS				
3	LUSK				PAVEMENTS	0	126	14	140
					CONSTRUCT GA TERMINAL				
3	LUSK				BUILDING	600	40	27	667

FY TOTAL: 600 166 41 807





Park Fiscal Year 2018


Transportation Projects

Trans Comm						Begin	End				Cost	\$1000	
Dist	Project		General Location	Detail Location	LRS ID	RM	RM	Length	Character of Work	Federal	State	Other	Total
4	RHC-P 0.00	CN11072	PARK COUNTY	* COUNTY ROAD 2AB 095112L	7790	8.10	8.10	0.00	RAILROAD	226	0	25	251
5	STP 101.51	1502014	CODY TO MONTANA	CODY NORTH	1502	101.51	109.10	7.59	PAVEMENT REHABILITATION	3,303	347	0	3,650
5	NHPP 45.72	N311098	YELLOWSTONE NATIONAL PARK TO CODY	TUNNEL PULL OUT	31	45.72	45.72	0.00	PARKING	134	14	0	148
5	SSP-TO 27.80	N311099	YELLOWSTONE NATIONAL PARK TO CODY	US 14, 16, 20 WEST OF CODY	31	27.80	27.80	0.00	SAFETY IMPROVEMENTS	0	165	0	165
5	SSP-TO 52.95	N311100	CODY	17TH & STAMPEDE/SHERIDAN & 11TH SHERIDAN & 12TH, 13TH,14TH, 15TH & 16TH 8TH & BECK	31	52.95	52.95	0.00	SAFETY IMPROVEMENTS	0	77	0	77
•	•	•	•			FY 1	OTAL:	7.59		3,663	603	25	4,291

Transit Projects

Trans Comm				Funding			Cost	\$1000	
Dist	Location	Eligible Provider		Source	Character of Work	Federal	State	Other	Total
5	CODY	CODY COUNCIL ON AGING		STATE	CAPITAL/OPERATING/ADMIN/PM	0	71	45	116
5	POWELL	WYOMING SERVICES FOR INDEPENDENT LIVING		5310	OPERATING-VOUCHER-PROG- STATEWIDE	78	78	0	156
5	POWELL	WYOMING SERVICES FOR INDEPENDENT LIVING		5311	ADMINISTRATION	114	0	0	114
5	POWELL	WYOMING SERVICES FOR INDEPENDENT LIVING		5310	MOBILITY MANAGEMENT - STATEWIDE	60	15	0	75
5	MEETEETSE	MEETEETSE RECREATION DISTRICT		STATE	CAPITAL/OPERATING/ADMIN/PM	0	9	4	14
5	POWELL	POWELL SENIOR CENTER		STATE	CAPITAL/OPERATING/ADMIN/PM	0	65	45	109
			FY	TOTAL:		252	238	93	583

Page 98 of 149

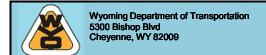


Fiscal Year 2018 Park

Aeronautics Projects

Aero Comm							Cost	\$1000	
Dist	Location				Character of Work	Federal	State	Other	Total
4	CODY				EXPAND COMMERCIAL APRON	1,370	55	37	1,461
4	CODY				CONDUCT PLANNING STUDY, MASTER PLAN	400	0	27	427
4	POWELL				RELOCATE ACCESS ROAD	150	0	17	167
			EV 7	OTAL.		4 020	E E	00	2.055

FY TOTAL: 1,920 2,055



Park

Transportation Projects

Fiscal Year 2019

Trans Comm						Begin	End				Cost	\$1000	
Dist	Project		General Location	Detail Location	LRS ID	RM	RM	Length	Character of Work	Federal	State	Other	Total
				MEETEETSE-PITCHFORK/WOOD									
5	STP 6.54	1500018	MEETEETSE	RIVER WEST SECTION	1500	9.17	11.39	2.22	PAVEMENT REHABILITATION	2,296	241	0	2,537
				* COUNTY ROAD 10/POWELL									
5	RHC 0.00	CN11073	PARK COUNTY	090686J	7312	6.98	6.98	0.00	RAILROAD	41	0	41	82
5	RHC 0.00	CN11074	PARK COUNTY	* LANE 17 099010G	8001	0.03	0.03	0.00	RAILROAD	43	0	43	86
5	SCP-TC 58.00	N332035	MEETEETSE TO CODY	MEETEETSE RIM SECTION	33	58.00	62.98	4.98	PAVEMENT REHABILITATION	0	2,876	0	2,876

FY TOTAL: 7.20

2,380 3,117

5,581

Aeronautics Projects

Fiscal Year 2019

Aero Comm							Cost	\$1000	
Dist	Location				Character of Work	Federal	State	Other	Total
4	CODY				SEAL COAT AND MARK AIRSIDE PAVEMENT	0	250	28	278
4	CODY				EXTEND ACCESS ROAD AND EXPAND AUTO PARKING	1,000	40	27	1,067
4	POWELL				SEAL COAT AND MARK AIRSIDE PAVEMENTS	0	209	23	232
			FY 1	OTAL:		1,000	499	78	1,576

1,000 499 78

Transportation Projects

Fiscal Year 2020

Trans Comm						Begin	End				Cost	\$1000	
Dist	Project		General Location	Detail Location	LRS ID	RM	RM	Length	Character of Work	Federal	State	Other	Total
5	NHPP 51.78	N311097	CODY	US 14/16/20	31	51.78	52.96	1.18	PAVEMENT MAINTENANCE	1,898	199	0	2,097
5	NHPP 74.00	N332033	MEETEETSE TO CODY	CODY SOUTH	33	74.00	81.21	7.21	PAVEMENT REHABILITATION	5,641	593	0	6,234

FY TOTAL: 8.39

7,539 792 8,331

Park

Aeronautics Projects

Fiscal Year 2020

Aero Comm							Cost	\$1000	
Dist	Location				Character of Work	Federal	State	Other	Total
					REHABILITATE WILDLIFE				
4	CODY				FENCING	1,000	40	27	1,067
			FY T	TOTAL:		1 000	40	27	1 067

Transportation Projects

Fiscal Year 2021

Trans Comm	ım					Begin	End				Cost	\$1000	
Dist	Project		General Location	Detail Location	LRS ID	RM	RM	Length	Character of Work	Federal	State	Other	Total
5	STP 115.12	1502013	CODY TO MONTANA	PAT O'HARA CREEK SECTION	1502	115.12	118.47	3.35	RECONSTRUCTION	2,400	252	0	2,652
	FY TOTAL: 3.3						3.35		2,400	252	0	2,652	

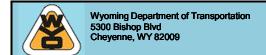
Aeronautics Projects

Fiscal Year 2021

Aero Comm								Cost \$100			
Dist	Location						Character of Work	Federal	State	Other	Total
4	CODY						MARK AIRSIDE PAVEMENT	0	120	13	133
4	POWELL						EXTEND T/W A TO R/W 13	750	50	33	833
FY TOTAL:							750	170	47	967	

Transportation Projects

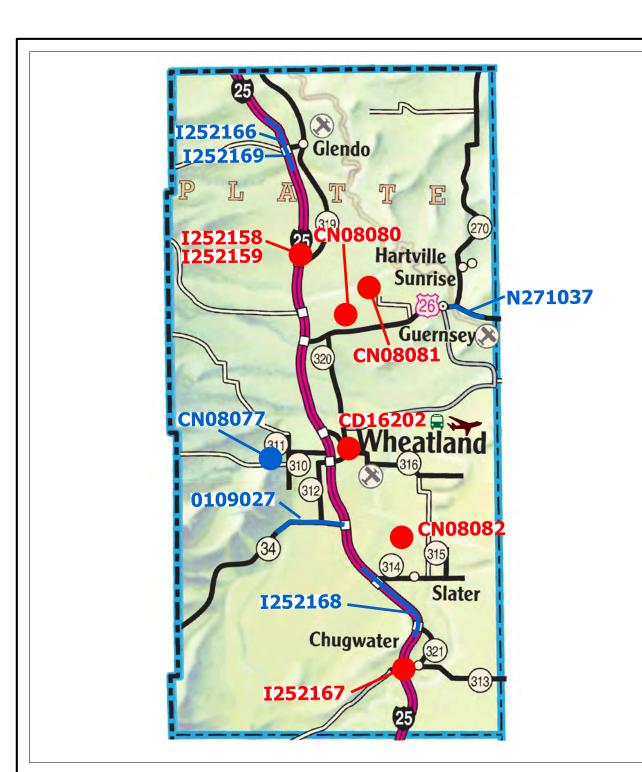
Trans Comm					Begin End					Cost \$1000		
Dist	Project	General Location	Detail Location	LRS ID	RM	RM	Length	Character of Work	Federal	State	Other	Total
5	NHPP 5.37 N2910	66 CODY TO RALSTON	* SHOSHONE RIVER BRIDGE	29	5.37	7.48	2.11	PAVEMENT REHABILITATION	1,412	148	0	1,560
5	NHPP 51.80 N3320	36 MEETEETSE TO CODY	MEETEETSE NORTH	33	51.80	58.00	6.20	PAVEMENT REHABILITATION	2,180	229	0	2,409
	EV TOTAL -						Q 21		3 502	377		3 060



Park

Transportation Projects

Trans Comm					Begin End					Cost \$1000				
	Dist	Project		General Location	Detail Location	LRS ID	RM	RM	Length	Character of Work	Federal	State	Other	Total
Г	5	NHPP 60.90	N311101	CODY TO GREYBULL	* EAGLE PASS SECTION	31	60.90	75.72	14.82	PAVEMENT REHABILITATION	6,895	725	0	7,620
	5	NHPP 36.41	N311102	YELLOWSTONE TO CODY	* BUFFALO BILL RESERVIOR	31	36.41	41.69	5.28	PAVEMENT REHABILITATION	2,353	247	0	2,600
	FY TOTAL: 20.10									9.248	972	0	10.220	







Platte Fiscal Year 2018

Transportation Projects

Trans Comm						Begin	End				Cost	\$1000	
Dist	Project		General Location	Detail Location	LRS ID	RM	RM	Length	Character of Work	Federal	State	Other	Total
				CASSA INTERCHANGE									
1	NHPPI 97.49	1252158	DWYER JUNCTION TO GLENDO	SOUTHBOUND LANE	25	97.49	100.86	3.37	PAVEMENT REHABILITATION	6,184	483	0	6,667
				CASSA INTERCHANGE									
1	NHPPI 97.49	1252159	DWYER JUNCTION TO GLENDO	NORTHBOUND LANE	25	97.49	100.86	3.37	PAVEMENT REHABILITATION	7,517	587	0	8,104
1	NHPPI-GM 55.00	1252167	CHUGWATER	MARGINAL	25	55.00	57.00	2.00	SLIDE REPAIR	557	43	0	600
				PHASE 2 & 3 PATHWAY									
1	CD 0.00	CD16202	WHEATLAND	LPA - TOWN OF WHEATLAND	NA	0.00	0.00	0.00	COMMUNITY DEVELOPMENT	500	0	125	625
1	RHC 0.00	CN08080	PLATTE COUNTY	* COUNTY ROAD 140 245508F	8082	2.05	2.05	0.00	RAILROAD	41	0	41	82
				* COUNTY ROAD 42									
1	RHC 0.00	CN08081	PLATTE COUNTY	COTTONWOOD 0245570R	8023	8.59	8.59	0.00	RAILROAD	41	0	41	82
1	RHC 0.00	CN08082	PLATTE COUNTY	*BORDEAUX 245483M	NA	0.00	0.00	0.00	RAILROAD	51	51	0	102

FY TOTAL: 8.74 14,891 1,164 207 16,262

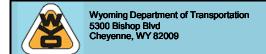
Transit Projects

Trans Comm					Funding			Cost	\$1000	
Dist	Location	Eligible Provider			Source	Character of Work	Federal	State	Other	Total
1	WHEATLAND	SERVICES FOR SENIORS			STATE	CAPITAL/OPERATING/ADMIN/PM	0	61	32	92
				FY T	OTAL:		0	61	32	92

Aeronautics Projects

Aero Comm							Cost	\$1000	
Dist	Location				Character of Work	Federal	State	Other	Total
1	WHEATLAND				RECONSTRUCT R/W, PH I	3,800	253	169	4,222
1	WHEATLAND				RECONSTRUCT R/W, PH II	0	1,620	180	1,800
1	WHEATLAND				ACQUIRE LAND FOR STANDARDS, PH II	0	117	13	130
1	WHEATLAND				SEAL COAT AND MARK PAVEMENTS	0	44	11	55

FY TOTAL: 3,800 2,034 373 6,207



Platte

Transportation Projects

Fiscal Year 2019

Trans Comm						Begin	End				Cost	\$1000	
Dist	Project		General Location	Detail Location	LRS ID	RM	RM	Length	Character of Work	Federal	State	Other	Total
1	STP-BROS 44.00	CN08077	PLATTE COUNTY	COUNTY ROAD CN8-204	5083	44.00	44.00	0.00	BRIDGE REPLACEMENT	593	0	62	655
1	NHPPI 58.40	1252168	CHUGWATER TO WHEATLAND	CHUGWATER NORTH	25	58.40	68.97	10.57	PAVEMENT RESURFACE	1,623	127	0	1,750
					FY TOTAL: 10.57							62	2.405

Aeronautics Projects

Fiscal Year 2019

Aero	Comm							Cost	\$1000	
D	ist	Location				Character of Work	Federal	State	Other	Total
	1	GUERNSEY				REHABILITATE APRON AND T/W	0	174	43	217
				FY T	TOTAL:		0	174	43	217

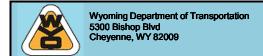
Aeronautics Projects

Fiscal Year 2020

Aero Comm							Cost	\$1000	
Dist	Location				Character of Work	Federal	State	Other	Total
					CONDUCT PLANNING STUDY,				
1	WHEATLAND				MASTER PLAN	300	20	13	333
,			FY 7	TOTAL:		300	20	13	333

Transportation Projects

Trans Comm						Begin	End				Cost	\$1000	
Dist	Project		General Location	Detail Location	LRS ID	RM	RM	Length	Character of Work	Federal	State	Other	Total
				GLENDO MARGINAL									
1	NHPPI 109.11	1252166	WHEATLAND TO DOUGLAS	SOUTHBOUND LANE	25	109.11	114.78	5.67	PAVEMENT REHABILITATION	5,595	437	0	6,032
1	SCP-TC 15.51	N271037	GUERNSEY TO FORT LARAMIE	US 26	27	15.51	18.50	2.99	PAVEMENT REHABILITATION	0	3,283	0	3,283
-	<u>. </u>				•	FY 1	OTAL:	8 66		5 595	3 720	0	9 315



Platte

Aeronautics Projects

Fiscal Year 2022

1 WHEATLAND SEAL COAT AND MARK AIRSIDE PAVEMENTS 0 249 28 27	Aero Comm							Cost	\$1000	
1 WHEATLAND SEAL COAT AND MARK AIRSIDE PAVEMENTS 0 249 28 27	Dist	Location				Character of Work	Federal	State	Other	Total
1 WHEATLAND PAVEMENTS 0 249 28 27	1	WHEATLAND				REHABILITATE APRON, PH I	300	20	13	333
1 1112/112/112						SEAL COAT AND MARK AIRSIDE				
1 WHEATLAND REHABILITATE APRON, PH II 0 240 60 30	1	WHEATLAND				PAVEMENTS	0	249	28	277
	1	WHEATLAND				REHABILITATE APRON, PH II	0	240	60	300

FY TOTAL: 300 509 101 910

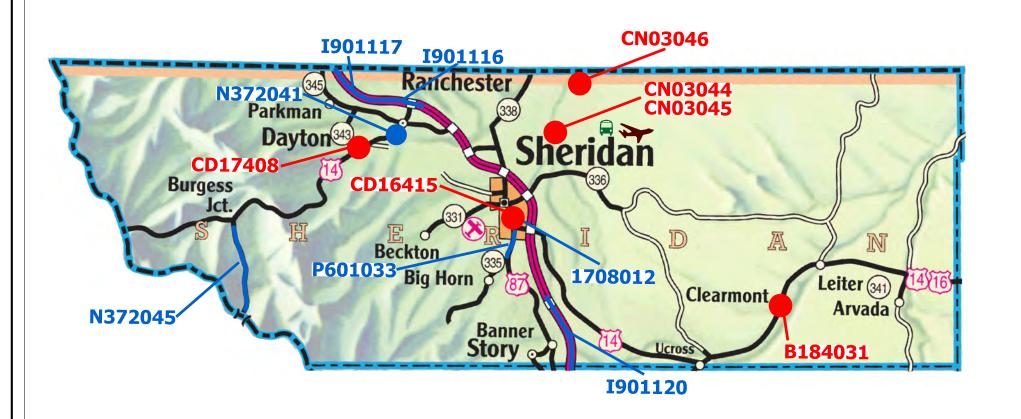
Transportation Projects

Fiscal Year 2023

Т	rans Comm						Begin	End				Cost	\$1000	
	Dist	Project		General Location	Detail Location	LRS ID	RM	RM	Length	Character of Work	Federal	State	Other	Total
	1	STP 45.10	0109027	BOSLER TO WHEATLAND	* WY 312 JUNCTION	109	45.10	52.20	7.10	PAVEMENT REHABILITATION	2,694	283	0	2,977
	1	NHPPI 109.11	1252169	GLENDO	* NORTHBOUND LANE	25	109.11	114.78	5.67	PAVEMENT REHABILITATION	6,051	472	0	6,523
_														

FY TOTAL: 12.77 8,745 755 0 9,500







Sheridan Fiscal Year 2018

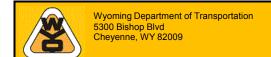
Transportation Projects

Trans Comm						Begin	End				Cost	\$1000	
Dist	Project		General Location	Detail Location	LRS ID	RM	RM	Length	Character of Work	Federal	State	Other	Total
	D. 10 01 10 0 00		0	CLEARMONT; MEADE AVE	40450								
4	RHQ-SL18 0.00	B184031	CLEARMONT	BIG HORN SUBDIVISION	16453	99.97	99.97	0.00	RAILROAD	0	385	0	385
				* COUNTY ROAD 173/TAYLOR									ı l
4	RHC-P 0.00	CN03044	SHERIDAN COUNTY	ROAD 098817M	8240	0.05	0.05	0.00	RAILROAD	226	0	25	251
4	RHC-P 0.00	CN03045	SHERIDAN COUNTY	* COUNTY ROAD 114 098818U	8224	1.19	1.19	0.00	RAILROAD	181	0	20	201
4	RHC-P 0.00	CN03046	SHERIDAN COUNTY	* COUNTY ROAD 1211 098824X	8270	13.15	13.15	0.00	RAILROAD	181	0	20	201
4	CD 0.00	CD17408	DAYTON	MAIN STREET & TONGUE RIVER ROAD LPA - TOWN OF DAYTON	37	82.79	83.45	0.66	COMMUNITY DEVELOPMENT	478	0	120	598
4	CD 0.00	CD16415	SHERIDAN	SHERIDAN - DOME LOOP TO WOODLAND PARK; SOUTH TO FLEMING BLVD LPA - CITY OF SHERIDAN	60	26.03	27.36	1 33	COMMUNITY DEVELOPMENT	225	0	56	281
<u>'</u>	T OD 0.00 OD 10410 OHENDAN OHENDAN OH						OTAL:			1,291	385	241	1,917

Transit Projects

Trans Comm				Funding			Cost	\$1000	
Dist	Location	Eligible Provider		Source	Character of Work	Federal	State	Other	Total
4	SHERIDAN	REHABILITATION ENTERPRISES OF NE WYOMING		STATE	CAPITAL/OPERATING/ADMIN/PM	0	72	33	105
4	SHERIDAN	SHERIDAN SR CENTER - GOOSE CREEK TRANSIT		5311	CAPITAL/OPERATING/ADMIN/PM	307	0	170	477
4	SHERIDAN	SHERIDAN SR CENTER - GOOSE CREEK TRANSIT		5310	PURCHASE MEDIUM-DUTY MID SIZE BUS	7	0	61	68
4	SHERIDAN	SHERIDAN SR CENTER - GOOSE CREEK TRANSIT		5305e	PLANNING PROJECT	45	0	5	50

FY TOTAL: 359 72 269 700

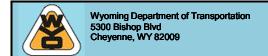


Sheridan Fiscal Year 2018

Aeronautics Projects

Aero Comm							Cost	\$1000	
Dist	Location				Character of Work	Federal	State	Other	Total
5	SHERIDAN				REHABILITATE EDGE LIGHTING	700	28	19	747
5	SHERIDAN				REHABILITATE EDGE LIGHTING	0	255	28	283

FY TOTAL: 700 283 47 1,030



Sheridan

Transportation Projects

Fiscal Year 2019

Trans Comm						Begin	End				Cost	\$1000	
Dist	Project		General Location	Detail Location	LRS ID	RM	RM	Length	Character of Work	Federal	State	Other	Total
4	NHPPI 5.00	1901116	MONTANA TO RANCHESTER	RANCHESTER NORTH	90	5.00	10.47	5.47	PAVEMENT REHABILITATION	7,077	552	0	7,629
•	•	•	•	•		FY T	OTAL:	5.47	•	7.077	552	0	7.629

Aeronautics Projects

Fiscal Year 2019

Aero Comm								Cost	\$1000	
Dist	Location					Character of Work	Federal	State	Other	Total
						COMMERCIAL TERMINAL				
5	SHERIDAN					BUILDING	1,500	60	40	1,600
						COMMERCIAL TERMINAL				
5	SHERIDAN					BUILDING	0	572	143	715
		•	•			•				

FY TOTAL:

1,500 632 183 2,315


Aeronautics Projects

Fiscal Year 2020

Aero Comm							Cost	\$1000	
Dist	Location				Character of Work	Federal	State	Other	Total
5	SHERIDAN				REPAIR R/W 15 SAFETY AREA	1,000	40	27	1,067
5	SHERIDAN				SEAL COAT AND MARK AIRSIDE PAVEMENTS	0	578	64	642
5	SHERIDAN				SEAL COAT AND MARK LANDSIDE PAVEMENT	0	45	5	50

FY TOTAL:

1,000 96 1,759



Sheridan

Transportation Projects

Fiscal Year 2021

Trans Comm						Begin	End				Cost	\$1000	
Dist	Project		General Location	Detail Location	LRS ID	RM	RM	Length	Character of Work	Federal	State	Other	Total
				PRAIRIE DOG SECTION									1
4	NHPPI 33.60	1901120	SHERIDAN TO BUFFALO	WESTBOUND LANE	90	33.60	45.10	11.50	PAVEMENT REHABILITATION	5,403	422	0	5,825
4	SCP-TC 89.07	N372041	RANCHESTER TO INTERSTATE 90	BNRR SEPARATION	37	89.07	89.96	0.89	BRIDGE REPLACEMENT	0	10,096	0	10,096

FY TOTAL: 12.39 5,403 10,518 0 15,921

Aeronautics Projects

Fiscal Year 2021

Aero Comm							Cost	\$1000	
Dist	Location				Character of Work	Federal	State	Other	Total
5	SHERIDAN				REHABILITATE TAXIWAY (AB INTERSECTION)	169	7	5	180
5	SHERIDAN				REHABILITATE RUNWAY 6/24	0	1,574	393	1,967
5	SHERIDAN				REHABILITATE TAXIWAY	0	192	48	240

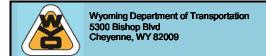
FY TOTAL: 169 1,772 446 2,387

Transportation Projects

Fiscal Year 2022

Trans Com	n					Begin	End				Cost	\$1000	
Dist	Project		General Location	Detail Location	LRS ID	RM	RM	Length	Character of Work	Federal	State	Other	Total
4	NHPPU 25.94	1708012	SHERIDAN	COFFEEN AVENUE	60	25.94	29.31	3.37	RECONSTRUCTION	13,236	1,391	0	14,627
4	NHPPI 0.00	1901117	MONTANA TO RANCHESTER	MONTANTA LINE SOUTH	90	0.00	5.00	5.00	PAVEMENT REHABILITATION	4,781	373	0	5,154

FY TOTAL: 8.37 18,017 1,764 0 19,781



Sheridan

Aeronautics Projects

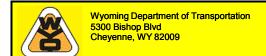
Fiscal Year 2022

Aero Comm							Cost	\$1000	
Dist	Location				Character of Work	Federal	State	Other	Total
5	SHERIDAN				CONSTRUCT T/W A, DESIGN & EA	250	0	17	267
5	SHERIDAN				RECONSTRUCT TAXIWAYS A2 AND A3	0	970	243	1,213
5	SHERIDAN				MARK AIRSIDE PAVEMENTS - MATERIALS ONLY	0	47	5	52

FY TOTAL: 250 1,017 264 1,532

Transportation Projects

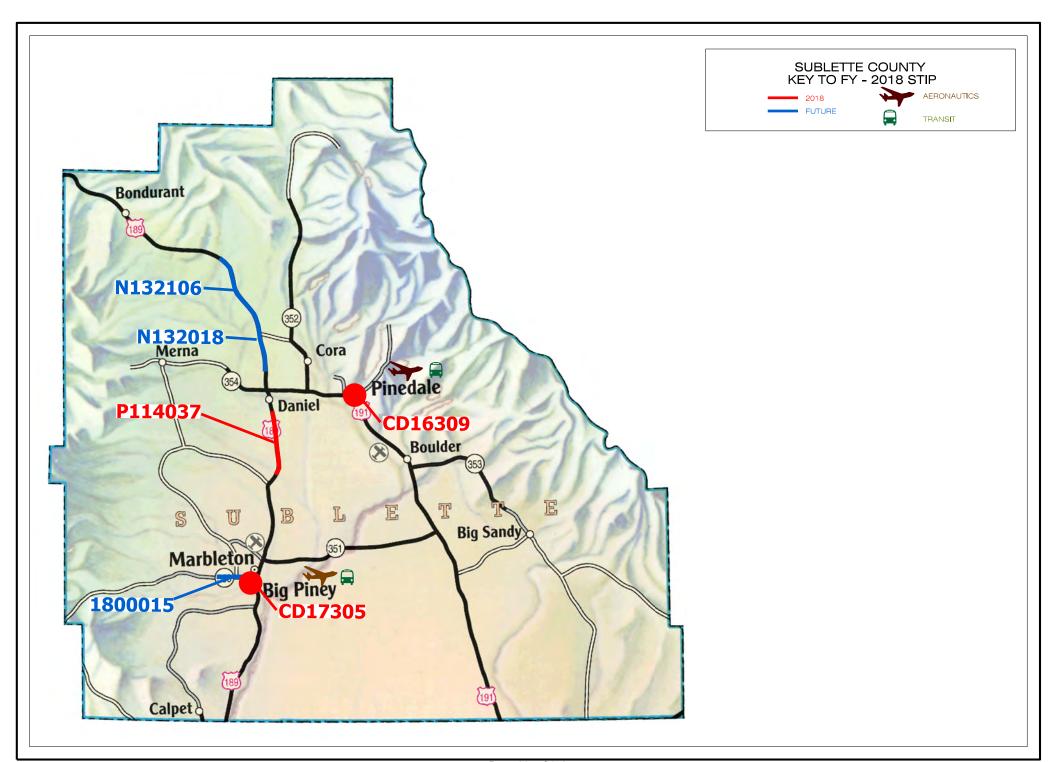
Trans Comm						Begin	End				Cost	\$1000	
Dist	Project		General Location	Detail Location	LRS ID	RM	RM	Length	Character of Work	Federal	State	Other	Total
4	NHPP 22.97	P601033	SHERIDAN	MAIN-DOW-BURKITT	60	22.97	23.51	0.54	PAVEMENT RESURFACE	8,374	880	0	9,254
						FY T	OTAL:	0.54		8.374	880	0	9.254



Sheridan

Transportation Projects

Trans Com	n					Begin	End				Cost	\$1000	
Dist	Project		General Location	Detail Location	LRS ID	RM	RM	Length	Character of Work	Federal	State	Other	Total
			BURGESS JUNCTION TO BIG HORN	OFF ROAD VEHICLE TRAIL WITHIN									
4	NHPP 38.00	N372045	COUNTY	RIGHT OF WAY	37	38.00	47.00	9.00	ENVIRONMENTAL	23	2	0	25
						FY 1	OTAL:	9.00		23	2	0	25





Fiscal Year 2018 Sublette

Transportation Projects

Trans Comm						Begin	End				Cost	\$1000	
Dist	Project		General Location	Detail Location	LRS ID	RM	RM	Length	Character of Work	Federal	State	Other	Total
				PINEDALE; VARIOUS LOCATIONS									
3	CD 0.00	CD16309	PINEDALE	LPA - CITY OF PINEDALE	25723	100.54	101.20	0.65	COMMUNITY DEVELOPMENT	188	0	47	235
3	CD 0.00	CD17305	BIG PINEY	BIG PINEY; WY 350/PINEY DRIVE	1800	0.45	1.08	0.63	COMMUNITY DEVELOPMENT	84	0	21	105
3	SCP-TC 119.50	P114037	BIG PINEY TO DANIEL	COTTONWOOD CREEK	11	119.50	127.40	7.90	PAVEMENT REHABILITATION	0	3,134	0	3,134

FY TOTAL: 9.18 272 3,134 68 3,474

Transit Projects

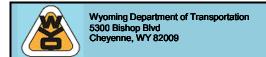
Trans Comm	i			Funding			Cost	\$1000	
Dist	Location	Eligible Provider		Source	Character of Work	Federal	State	Other	Total
3	PINEDALE	RENDEZVOUS POINTE		STATE	CAPITAL/OPERATING/ADMIN/PM	0	47	27	73
3	BIG PINEY	S.W. SUBLETTE COUNTY PIONEERS		STATE	CAPITAL/OPERATING/ADMIN/PM	0	16	8	24

FY TOTAL: 62 35 97

Aeronautics Projects

Aero Comm							Cost	\$1000	
Dist	Location				Character of Work	Federal	State	Other	Total
					RECONSTRUCT N GA APRON,				
2	PINEDALE				DESIGN	300	20	13	333
					UPGRADE R/W 13/31				
2	BIG PINEY				ELECTRICAL SYSTEM	750	50	33	833
				O T A I		4.050			4 40=

FY TOTAL: 1,050 1,167



Sublette

Transportation Projects

Fiscal Year 2019

Trans Comm						Begin	End				Cost	\$1000	
Dist	Project		General Location	Detail Location	LRS ID	RM	RM	Length	Character of Work	Federal	State	Other	Total
3	NHPP 120.18	N132106	DANIEL JUNCTION TO HOBACK	RIM SOUTH	13	120.18	128.90	8.72	PAVEMENT REHABILITATION	3,306	347	0	3,653
•	•	•	•	*		FY 1	OTAL:	8.72	•	3,306	347	0	3,653

Aeronautics Projects

Fiscal Year 2019

Aero Comm							Cost	\$1000	
Dist	Location				Character of Work	Federal	State	Other	Total
2	PINEDALE				RECONSTRUCT N GA APRON	2,300	153	102	2,556
2	PINEDALE				CONSTRUCT SRE BUILDING	0	333	37	370
			FY 1	OTAL:		2,300	486	139	2,926

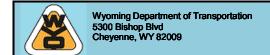
Aeronautics Projects

Fiscal Year 2020

Aero Comm							Cost	\$1000	
Dist	Location				Character of Work	Federal	State	Other	Total
2	BIG PINEY				INSTALL HELIPADS	150	0	17	167
2	PINEDALE				REHABILITATE R/W, DESIGN	150	10	7	167
			FY 1	OTAL:		300	10	23	333

Aeronautics Projects

Aero Comm							Cost	\$1000	
Dist	Location				Character of Work	Federal	State	Other	Total
2	PINEDALE				REHABILITATE R/W	3,650	243	162	4,056
			FY T	OTAL:		3,650	243	162	4,056



Sublette

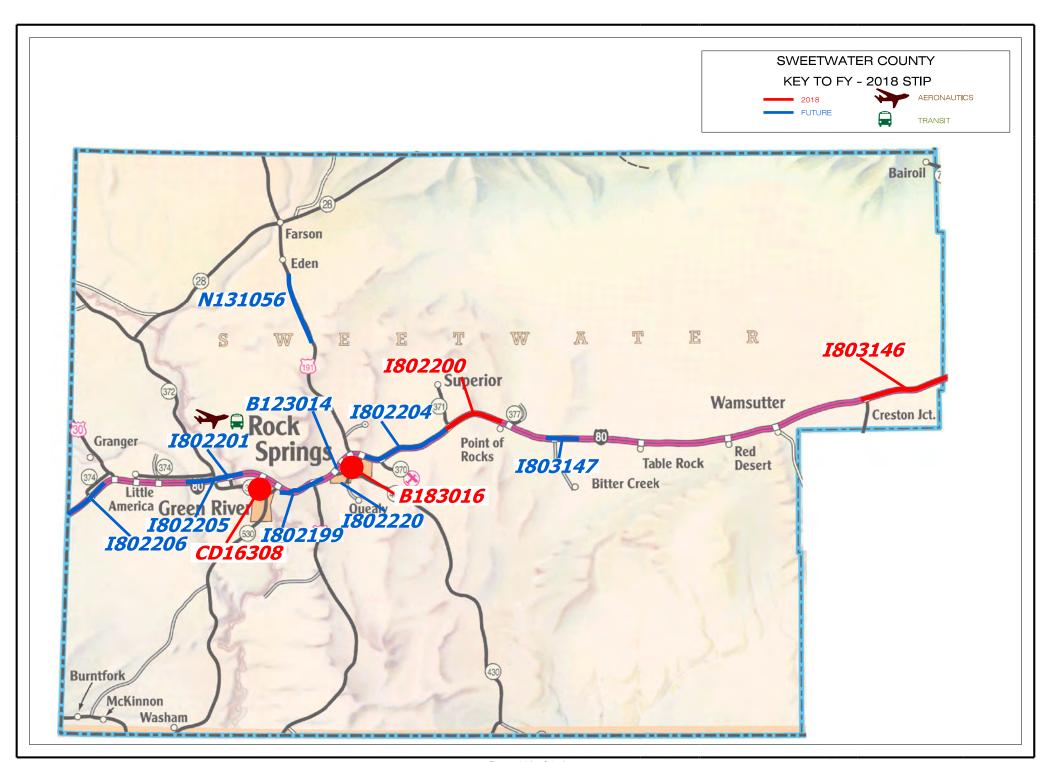
Transportation Projects

Fiscal Year 2022

Trans Comm						Begin	End				Cost	\$1000	
Dist	Project		General Location	Detail Location	LRS ID	RM	RM	Length	Character of Work	Federal	State	Other	Total
3	SCP-TC 0.25	1800015	BIG PINEY	BIG PINEY WEST/WY 350	1800	0.25	5.06	4.81	PAVEMENT REHABILITATION	0	3,749	0	3,749
•	•	·	•	•	•	FY T	OTAL:	4.81	•	0	3.749	0	3.749

Transportation Projects

Trans Comm						Begin	End				Cost	\$1000	
Dist	Project		General Location	Detail Location	LRS ID	RM	RM	Length	Character of Work	Federal	State	Other	Total
3	NHPP 112.60	N132018	DANIEL JUNCTION TO BONDURANT	* MUDDY CREEK	13	112.60	119.50	6.90	PAVEMENT REHABILITATION	3,083	324	0	3,407
•	•	•	•			FY T	OTAL:	6.90	•	3,083	324	0	3,407



Page 118 of 149



Sweetwater Fiscal Year 2018

Transportation Projects

Trans Comm						Begin	End				Cost	\$1000	
Dist	Project		General Location	Detail Location	LRS ID	RM	RM	Length	Character of Work	Federal	State	Other	Total
2	NHPPI 120.32	1802200	ROCK SPRINGS TO RAWLINS	POINT OF ROCKS WEST	80	120.32	130.00	9.68	PAVEMENT RESURFACE	16,495	1,734	0	18,229
2	NHPPI 186.62	1803146		COUNTY LINE WEST EASTBOUND LANE		186.62	199.05	12.43	PAVEMENT REHABILITATION	8,332	650	0	8,982
2	CD 0.00	CD16308		GREEN RIVER; E TETON BLVD & BRIDGER DR; W TETON BLVD & CROSS BOW DR & CUMORAH WAY LPA - CITY OF GREEN RIVER	17045	101.51	101.51	0.00	ADA IMPROVEMENTS	134	0	33	167
_	02 0.00	02.000		ROCK SPRINGS STREETS		101101	.01.01	0.00	7.627.11111.1107.21112.1110				
2	HSIP 0.00	B183016		GRANT/CENTER/DEWAR	53	104.54	104.54	0.00	TRAFFIC SYSTEMS	995	105	0	1,100

FY TOTAL: 22.11 25,956 2,489 33 28,478

Transit Projects

Trans Comm					Funding			Cost	\$1000	
Dist	Location	Eligible Provider			Source	Character of Work	Federal	State	Other	Total
		SWEETWATER COUNTY TRANSIT AUTHORITY -								
2	ROCK SPRINGS	STAR			5311	CAPITAL/OPERATING/ADMIN/PM	460	0	260	720
				FY T	OTAL:		460	0	260	720

Aeronautics Projects

Aero Comm							Cost	\$1000	
Dist	Location				Character of Work	Federal	State	Other	Total
2	ROCK SPRINGS				CONSTRUCT GA TERMINAL, PH III	0	110	73	183
			FY 1	OTAL:		0	110	73	183



Sweetwater

Aeronautics Projects

Fiscal Year 2019

Aero Comm							Cost	\$1000	
Dist	Location				Character of Work	Federal	State	Other	Total
					REHABILITATE T/W A & B AND				
2	ROCK SPRINGS				UPGRADE LIGHTING	2,500	100	67	2,667
2	ROCK SPRINGS				ACQUIRE CONSTANT FRICTION MEASURING EQUIPMENT	0	4	0	5

FY TOTAL: 2,500 104 67 2,671

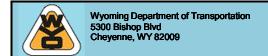
Transportation Projects

Fiscal Year 2020

Trans Com	n					Begin	End				Cost	\$1000	
Dist	Project		General Location	Detail Location	LRS ID	RM	RM	Length	Character of Work	Federal	State	Other	Total
				LA BARGE INTERSECTION WEST;									
2	NHPPI 77.34	1802205	GRANGER TO GREEN RIVER	WESTBOUND LANE	80	77.34	83.00	5.66	PAVEMENT REHABILITATION	9,619	751	0	10,370
						FY T	OTAL:	5.66		9.619	751	0	10.370

Aeronautics Projects

Aero Comm							Cost	\$1000	
Dist	Location				Character of Work	Federal	State	Other	Total
2	GREEN RIVER				CONSTRUCT WILDLIFE FENCE AND GATE	0	332	37	369
2	ROCK SPRINGS				ACQUIRE SRE AND UPGRADE BEACON	675	27	18	720
2	ROCK SPRINGS				COMMERCIAL TERMINAL, DESIGN	325	13	9	347
2	ROCK SPRINGS				CONSTRUCT FUEL SYSTEM, SITE PREPARATION	0	192	48	240
			FY 1	OTAL:		1,000	564	112	1,676



Sweetwater

Transportation Projects

Fiscal Year 2021

Trans Comm						Begin	End				Cost	\$1000	
Dist	Project		General Location	Detail Location	LRS ID	RM	RM	Length	Character of Work	Federal	State	Other	Total
2	NHPPI 107.65	1802204	ROCK SPRINGS TO RAWLINS	ROCK SPRINGS EAST	80	107.65	120.30	12.65	PAVEMENT REHABILITATION	23,947	1,869	0	25,816
•	•		•	•		FY T	OTAL:	12.65	•	23.947	1.869	0	25.816

Aeronautics Projects

Fiscal Year 2021

Aero Comm							Cost	\$1000	
Dist	Location				Character of Work	Federal	State	Other	Total
2	ROCK SPRINGS				REHABILITATE AND EXPAND COMMERCIAL TERMINAL, PH I	0	570	143	713
2	ROCK SPRINGS				REHABILITATE R/W 3/21 AND T/W LIGHTING	0	156	17	173
2	ROCK SPRINGS				REHABILITATE AND EXPAND COMMERCIAL TERMINAL, PH I	1,000	40	27	1,067
2	ROCK SPRINGS				SEAL COAT AND MARK PAVEMENTS	0	360	40	400

FY TOTAL:

1,000 1,126 226 2,352

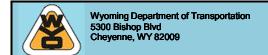
Transportation Projects

Fiscal Year 2022

Trans Comm						Begin	End				Cost	\$1000	
Dist	Project		General Location	Detail Location	LRS ID	RM	RM	Length	Character of Work	Federal	State	Other	Total
2	NHPP 57.04	1802206	EVANSTON TO GREEN RIVER	* COUNTY LINE WEST	80	57.04	65.42	8.38	PAVEMENT REHABILITATION	16,670	1,301	0	17,971
2	NHPPI 138.00	1803147	ROCK SPRINGS TO RAWLINS	BITTER CREEK SECTION	80	138.00	143.00	5.00	PAVEMENT REHABILITATION	11,901	929	0	12,830

FY TOTAL: 13.38

28,571 2,230 0 30,801



Sweetwater

Aeronautics Projects

Fiscal Year 2022

Aero Comm							Cost	\$1000	
Dist	Location				Character of Work	Federal	State	Other	Total
					REHABILITATE AND EXPAND				
2	ROCK SPRINGS				COMMERCIAL TERMINAL, PH II	0	613	153	767
					REHABILITATE AND EXPAND				
2	ROCK SPRINGS				COMMERCIAL TERMINAL, PH II	1,000	40	27	1,067
			EVI	OTAL.		4 000	CEO	400	4 022

FY TOTAL:

0 653 180 1,83

Transportation Projects

Fiscal Year 2023

Trans Comm						Begin	End				Cost	\$1000	
Dist	Project		General Location	Detail Location	LRS ID	RM	RM	Length	Character of Work	Federal	State	Other	Total
2	NHPPI 83.00	1802201	GRANGER TO GREEN RIVER	GREEN RIVER WEST	80	83.00	86.00	3.00	PAVEMENT MAINTENANCE	1,692	178	0	1,870
2	NHPP 21.50	N131056	ROCK SPRINGS TO FARSON	US 191	13	21.50	32.70	11.20	PAVEMENT REHABILITATION	3,902	410	0	4,312
FY TOTAL: 14.20										5,594	588	0	6,182

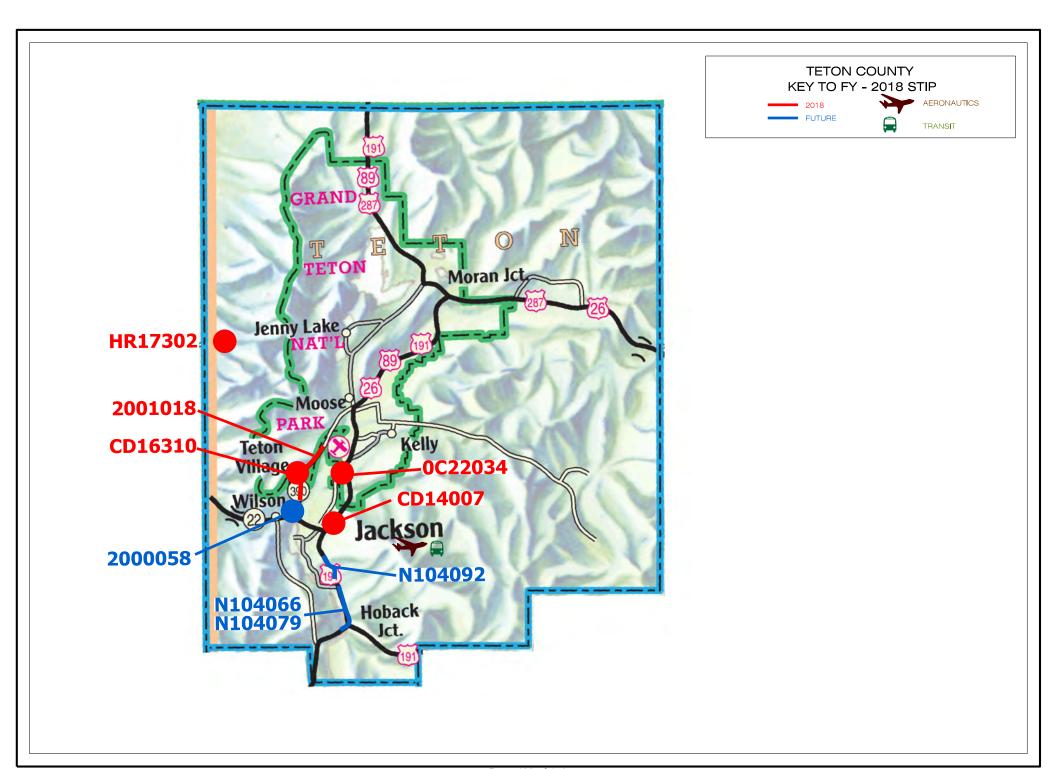
Transportation Projects

Fiscal Year Future Year

Trans Comm						Begin	End				Cost	\$1000	
Dist	Project		General Location	Detail Location	LRS ID	RM	RM	Length	Character of Work	Federal	State	Other	Total
2	STPU-RO 0.00	B123014	ROCK SPRINGS	INTERCHANGE ROAD	NA	0.00	0.00	0.00	RECONSTRUCTION	18,389	0	1,933	20,322
2	NHPPI-PM 92.14	1802199	GREEN RIVER TO ROCK SPRINGS	GREEN RIVER EAST	80	92.14	99.37	7.23	PAVEMENT MAINTENANCE	1,155	90	0	1,245
				I-80 INTERCHANGE &									
2	NHPPI 101.16	1802220	ROCK SPRINGS	INTERCHANGE RD STR NO. APR	80	101.16	101.16	0.00	RECONSTRUCTION	16,934	1,322	0	18,256

FY TOTAL: 7.23

36,478 1,412 1,933 39,823





Teton Fiscal Year 2018

Transportation Projects


Trans Comm						Begin	End				Cost	\$1000	
Dist	Project		General Location	Detail Location	LRS ID	RM	RM	Length	Character of Work	Federal	State	Other	Total
3	CD 0.00	CD14007	JACKSON	JACKSON/US 26/89 LPA - TOWN OF JACKSON LOCAL OVERMATCH \$775,000	NA	0.00	0.00	0.00	COMMUNITY DEVELOPMENT	320	0	775	1,095
3	CD 0.00	CD16310	TETON VILLAGE	TETON VILLAGE ROAD MCCOLLISTER TO GRANITE LOOP ROAD AND VILLAGE DRIVE LPA - TETON VILLAGE ASSOCIATION	8651	0.03	0.29	0.26	COMMUNITY DEVELOPMENT	89	0	22	111
3	STP 0.00	2001018	WILSON TO TETON VILLAGE	TETON VILLAGE ROAD/WY 390	2001	0.00	7.71	7.71	PAVEMENT REHABILITATION	2,642	278	0	2,920
3	STP-BROS 5.92	0C22034	TETON COUNTY	CATTLEMEN'S BRIDGE GROS VENTRE/CR #22-4/STR NO. DEK	8649	5.92	6.08	0.16	BRIDGE REPLACEMENT	3,156	0	332	3,488
3	HRRR 0.00	HR17302	TETON COUNTY	ALTA SKI HILL ROAD LPA - TETON COUNTY	8659	0.00	8.00	8.00	ITS	81	0	9	90

FY TOTAL: 16.13 6,288 278 1,138 7,704

Transit Projects

Trans Comm				Funding			Cost	\$1000	
Dist	Location	Eligible Provider		Source	Character of Work	Federal	State	Other	Total
3	JACKSON	SENIOR CENTER OF JACKSON HOLE		STATE	CAPITAL/OPERATING/ADMIN/PM	0	32	19	52
3	JACKSON	CHILDREN'S LEARNING CENTER		STATE	CAPITAL/OPERATING/ADMIN/PM	0	23	18	41
3	JACKSON	TOWN OF JACKSON - START		5311	CAPITAL/OPERATING/ADMIN/PM	1,747	0	913	2,660
3	JACKSON	TOWN OF JACKSON - START		5339	PURCHASE HEAVY-DUTY LARGE BUS	360	0	90	450
3	JACKSON	TOWN OF JACKSON - START		5339	PURCHASE MEDIUM-DUTY MID SIZE BUS	60	0	15	75
3	JACKSON	ALLTRANS		5311f	INTERCITY BUS OPERATING	401	0	308	708
	•	•	· · · · ·	 	•				

FY TOTAL: 2,568 56 1,362 3,986

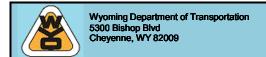


Teton Fiscal Year 2018

Aeronautics Projects

Aero Comm							Cost	\$1000	
Dist	Location				Character of Work	Federal	State	Other	Total
					RECONSTRUCT COMMERCIAL				
2	JACKSON				APRON, PH VI	3,000	120	80	3,200
					CONSTRUCT SRE/ARFF				
2	JACKSON				BUILDING, PH III	3,200	128	85	3,413
	_	·		 					

FY TOTAL: 6,200 248 165 6,613



Teton

Transportation Projects

Fiscal Year 2019

Dist Project General Location Detail Location LRS ID RM RM Length Character of Work Federal State SIB-ACNHPP	Dist	r Total
3 141.59 N104066 HOBACK TO JACKSON SNAKE RIVER SOUTH SECTION 10 141.59 145.05 3.46 RECONSTRUCTION 36,912 3,87	3	0 40,791
3 NHPP-E 141.70 N104079 HOBACK TO JACKSON SNAKE RIVER SOUTH SECTION 10 141.70 145.50 3.80 COMMUNITY DEVELOPMENT 244	3	6 270

FY TOTAL: 7.26

37,156 3,879

26 41,061

Aeronautics Projects

Fiscal Year 2019

Aero Comm							Cost	\$1000	
Dist	Location				Character of Work	Federal	State	Other	Total
2	JACKSON				REHABILITATE ACCESS ROAD AND IMPROVE LANDSIDE STORM DRAINAGE	1,600	64	43	1,707
2	JACKSON				REHABILITATE RUNWAY, DESIGN	600	0	40	640

FY TOTAL:

2,200 2,347 83

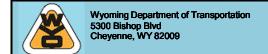
Transportation Projects

Fiscal Year 2020

Dist Project General Location Detail Location LRS ID RM RM Length Character of Work Federal State Other Total 3 NHPP 148.71 N104092 JACKSON TO HOBACK JACKSON SOUTH 10 148.71 151.92 3.21 PAVEMENT REHABILITATION 2,345 246 0 2,591	Ī	Trans Comm						Begin	End				Cost	\$1000	
3 NHPP 148.71 N104092 JACKSON TO HOBACK JACKSON SOUTH 10 148.71 151.92 3.21 PAVEMENT REHABILITATION 2,345 246 0 2,591		Dist	Project		General Location	Detail Location	LRS ID	RM	RM	Length	Character of Work	Federal	State	Other	Total
	Ī	3	NHPP 148.71	N104092	JACKSON TO HOBACK	JACKSON SOUTH	10	148.71	151.92	3.21	PAVEMENT REHABILITATION	2,345	246	0	2,591

FY TOTAL: 3.21

2,345 2,591



Teton

Aeronautics Projects

Fiscal Year 2020

Aero Comm							Cost	\$1000	
Dist	Location				Character of Work	Federal	State	Other	Total
					ACQUIRE SRE (TOW BEHIND				
2	JACKSON				BROOMS)	0	765	85	850
2	JACKSON				REHABILITATE RUNWAY	7,200	288	192	7,680
					CONDUCT PLANNING STUDY,				
2	JACKSON				MASTER PLAN	500	0	33	533
				COTAL.			4.050	040	0.000

FY TOTAL:

7,700 1,053 310 9,063

Aeronautics Projects

Fiscal Year 2021

Aero Comm								Cost	\$1000	
Dist	Location					Character of Work	Federal	State	Other	Total
						ACQUIRE SRE (TRACTOR AND				
2	JACKSON					BROOM)	0	765	85	850
2	JACKSON					MARK AIRSIDE PAVEMENTS	0	108	12	120
2	JACKSON					REHABILITATE TAXIWAY	4,200	168	112	4,480
2	JACKSON					REHABILITATE ACCESS ROAD AND IMPROVE LANDSIDE STORM DRAINAGE	0	397	397	794
	•	•	•	EV T	OTAL.		4 000	4 420	coc	C 244

FY TOTAL:

4,200 1,438 606

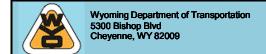
Aeronautics Projects

Fiscal Year 2022

ſ	Aero Comm							Cost	\$1000	
	Dist	Location				Character of Work	Federal	State	Other	Total
Ī	2	JACKSON				RECONSTRUCT GA APRON	2,200	88	59	2,347
				EV	CTAL		0.000			0.047

FY TOTAL:

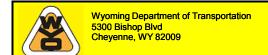
2,200



Teton

Transportation Projects

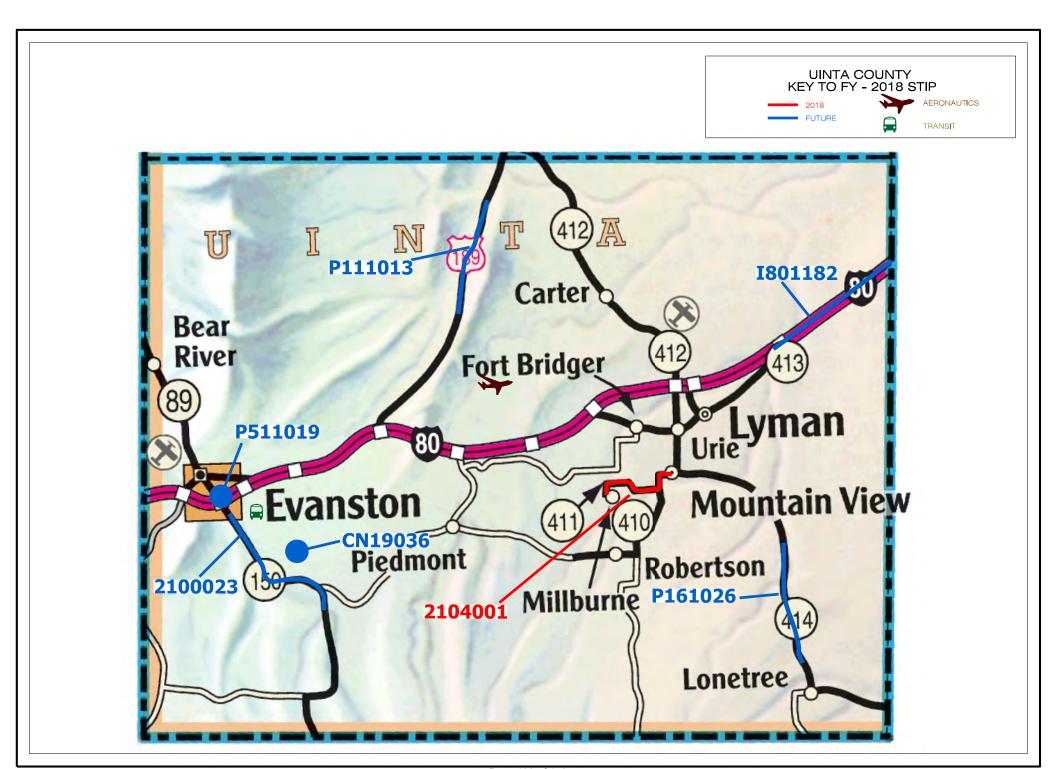
Trans Comm						Begin	End				Cost	\$1000	
Dist	Project		General Location	Detail Location	LRS ID	RM	RM	Length	Character of Work	Federal	State	Other	Total
3	STP 3.76	2000058	JACKSON TO WILSON	WY 22	2000	3.76	4.06	0.30	RECONSTRUCTION	17,277	1,816	0	19,093
•	•	•	•	•		FY T	OTAL:	0.30	•	17.277	1.816	0	19.093



Teton

Transportation Projects

Trans Comm						Begin	End				Cost	\$1000	
Dist	Project		General Location	Detail Location	LRS ID	RM	RM	Length	Character of Work	Federal	State	Other	Total
3	SCP 5.50	2000056	WILSON TO IDAHO	LOWER VEHICLE ARRESTOR	2000	5.50	7.00	1.50	SAFETY IMPROVEMENTS	0	200	0	200
•	•		•	•	•	FY T	OTAL:	1.50		0	200	0	200



Uinta Fiscal Year 2018

Transportation Projects

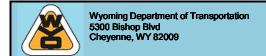
Trans	s Comm						Begin	End				Cost	\$1000	
1	Dist	Project		General Location	Detail Location	LRS ID	RM	RM	Length	Character of Work	Federal	State	Other	Total
	3	SCP-TC 0.00	2104001	MOUNTAIN VIEW TO MILLBURNE	WY 411	2104	0.00	4.04	4.04	PAVEMENT REHABILITATION	0	2,378	0	2,378
							FY T	OTAL:	4.04		0	2.378	0	2.378

Transit Projects

Trans Comm					Funding			Cost	\$1000	
Dist	Location	Eligible Provider			Source	Character of Work	Federal	State	Other	Total
3	EVANSTON	UINTA SENIOR CITIZENS			STATE	CAPITAL/OPERATING/ADMIN/PM	0	37	21	57
3	EVANSTON	WYTRANS			5311	RTAP FUNDING	66	0	0	66
				FY T	OTAL:		66	37	21	123

Aeronautics Projects

Aero Comm							Cost	\$1000	
Dist	Location				Character of Work	Federal	State	Other	Total
2	FORT BRIDGER				RECONSTRUCT APRON, PH I	726	48	32	807
			FY 1	ΤΔΙ.		726	48	32	807



Uinta

Transportation Projects

Fiscal Year 2019

Trans Comm						Begin	End				Cost	\$1000	
Dist	Project		General Location	Detail Location	LRS ID	RM	RM	Length	Character of Work	Federal	State	Other	Total
3	NHPPI 49.06	1801182	LYMAN TO GRANGER	COUNTY LINE WEST	80	49.06	57.04	7.98	PAVEMENT REHABILITATION	14,670	1,145	0	15,815
•	•		•	•	•	FY T	OTAL:	7.98		14.670	1.145	0	15.815

Aeronautics Projects

Fiscal Year 2019

Aero Comm							Cost	\$1000	
Dist	Location				Character of Work	Federal	State	Other	Total
2	EVANSTON				RECONSTRUCT GA APRON, PH IV	450	30	20	500
2	EVANSTON				RECONSTRUCT GA APRON	0	380	20	400
			FY 7	TOTAL:		450	410	40	900

Transportation Projects

Fiscal Year 2020

Trans Comm						Begin	End				Cost	\$1000	
Dist	Project		General Location	Detail Location	LRS ID	RM	RM	Length	Character of Work	Federal	State	Other	Total
				BRIDGE OVER SUPLHUR CREEK, COUNTY ROAD 19-159; STR NO.									
3	STP-BROS 1.00	CN19036	UINTA COUNTY	FKL	8702	1.00	1.00	0.00	BRIDGE REPLACEMENT	318	0	33	351
3	SCP-TC 10.23	P111013	LAZEART JUNCTION TO KEMMERER	MUDDY CREEK	11	10.23	18.42	8.19	PAVEMENT REHABILITATION	0	2,486	0	2,486

FY TOTAL: 8.19 318 2,486 33 2,837

Transportation Projects

Trans Comm						Begin	End				Cost	\$1000	
Dist	Project		General Location	Detail Location	LRS ID	RM	RM	Length	Character of Work	Federal	State	Other	Total
3	STP 2.46	2100023	EVANSTON TO UTAH	HILLIARD FLAT	2100	2.46	12.84	10.38	PAVEMENT REHABILITATION	3,905	410	0	4,315
2	STPU 4.32	P511019	EVANSTON	* HARRISON DRIVE	51	4.32	4.94	0.62	PAVEMENT REHABILITATION	905	95	0	1,000
						FY T	OTAL:	11.00		4,810	505	0	5,315

Uinta

Aeronautics Projects

Fiscal Year 2021

Aero Comm									Cost	\$1000	
Dist	Location						Character of Work	Federal	State	Other	Total
							SEAL COAT AND MARK AIRSIDE				
2	EVANSTON						PAVEMENT	0	349	39	388
2	EVANSTON						REHABILITATE RUNWAY, DESIGN	150	10	7	167
•	•	•	•	-	EVI	TOTAL ·	•	150	350	45	555

FY TOTAL:

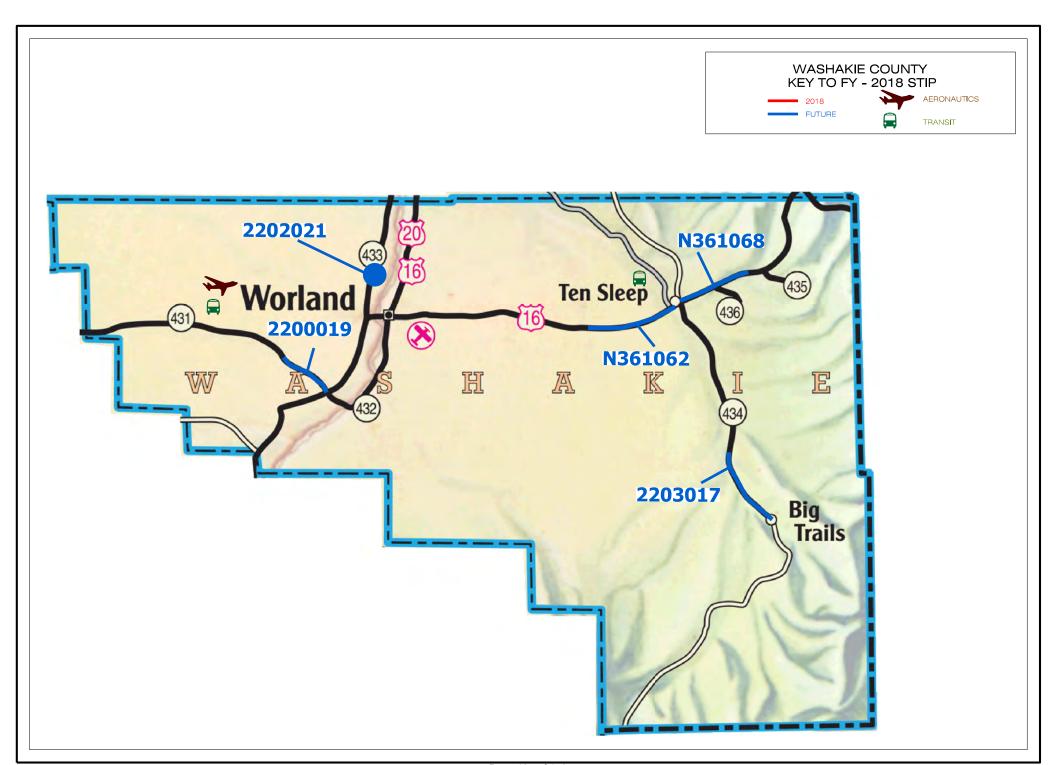
Aeronautics Projects

Fiscal Year 2022

Aero Comm								Cost	\$1000	
Dist	Location					Character of Work	Federal	State	Other	Total
2	FORT BRIDGER					EXPAND APRON	600	0	67	667
2	EVANSTON					REHABILITATE RUNWAY	4,150	277	184	4,611
•	•	•	-	FY 1	OTAL:		4,750	277	184	4,611

Transportation Projects

Trans Comm							Begin	End				Cost	\$1000	
Dist	Project		General Location	I	Detail Location	LRS ID	RM	RM	Length	Character of Work	Federal	State	Other	Total
3	STP 110.63	P161026	MOUNTAIN VIEW TO LONE TREE	WY 414		16	110.63	120.00	9.37	PAVEMENT REHABILITATION	2,438	256	0	2,694
•			•	•	•		FY T	OTAL:	9.37		2,438	256	0	2,694





Washakie Fiscal Year 2018

Transit Projects

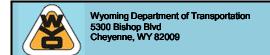
Trans Comm				Funding			Cost	\$1000	
Dist	Location	Eligible Provider		Source	Character of Work	Federal	State	Other	Total
5	TENSLEEP	TENSLEEP SENIOR CENTER		STATE	CAPITAL/OPERATING/ADMIN/PM	0	22	10	31
5	WORLAND	WASHAKIE COUNTY SENIOR CENTER		STATE	CAPITAL/OPERATING/ADMIN/PM	0	49	25	74
5	WORLAND	WASHAKIE COUNTY SENIOR CENTER		5339	BUS GARAGE PROJECT	192	0	48	240

FY TOTAL: 192 71 345 83

Aeronautics Projects

	Aero Comm							Cost	\$1000	
	Dist	Location				Character of Work	Federal	State	Other	Total
Ī	4	WORLAND				RECONSTRUCT WILDLIFE FENCE	300	20	13	333
L	4	WORLAND				RECONSTRUCT WIEDEN ET ENCE	300	20	13	

FY TOTAL: 333 300 20 13



Washakie

Transportation Projects

Fiscal Year 2019

Trans Comm						Begin	End				Cost	\$1000	
Dist	Project		General Location	Detail Location	LRS ID	RM	RM	Length	Character of Work	Federal	State	Other	Total
5	STP 0.50	2203017	TEN SLEEP	BIG TRAILS SECTION	2203	0.50	15.00	14.50	PAVEMENT MAINTENANCE	724	76	0	800
5	NHPP 18.53	N361062	WORLAND TO TEN SLEEP	LITTLE COTTONWOOD CREEK SECTION	36	18.53	23.74	5.21	PAVEMENT REHABILITATION	2,924	307	0	3,231
								40 -4		0 0 40		_	4 004

FY TOTAL: 19.71 3,648 383 0 4,031

Aeronautics Projects

Fiscal Year 2019

Aero Comm							Cost	\$1000	
Dist	Location				Character of Work	Federal	State	Other	Total
4	WORLAND				MARK AIRSIDE PAVEMENT	0	226	25	251
			FY 1	OTAL:		0	226	25	251

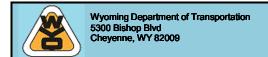
Transportation Projects

Fiscal Year 2020

Trans Comm						Begin	End				Cost	\$1000	
Dist	Project		General Location	Detail Location	LRS ID	RM	RM	Length	Character of Work	Federal	State	Other	Total
5	NHPP 26.76	N361068	WORLAND TO BUFFALO	TEN SLEEP EAST	36	26.76	34.08	7.32	PAVEMENT REHABILITATION	2,908	306	0	3,214
						FY T	OTAL:	7.32		2.908	306	0	3.214

Aeronautics Projects

Aero Comm							Cost	\$1000	
Dist	Location				Character of Work	Federal	State	Other	Total
4	WORLAND				ACQUIRE MOWING EQUIPMENT	0	139	15	154
			FY 1	OTAL:		0	139	15	154



Washakie

Transportation Projects

Fiscal Year 2021

Trans Comm						Begin	End				Cost	\$1000	
Dist	Project		General Location	Detail Location	LRS ID	RM	RM	Length	Character of Work	Federal	State	Other	Total
				WEST RIVER ROAD SECTION									
5	STP 4.14	2202021	WORLAND TO MANDERSON	3 STRUCTURES	2202	4.14	5.50	1.36	BRIDGE REPLACEMENT	2,262	238	0	2,500
						FY T	OTAL:	1.36		2.262	238	0	2.500

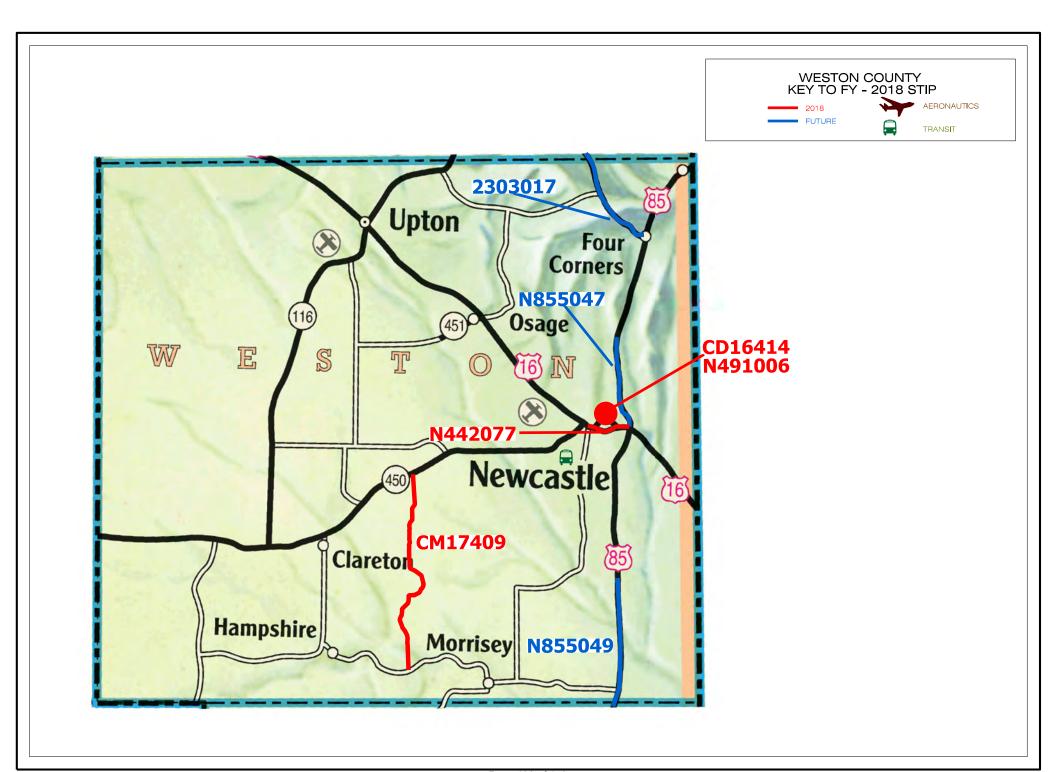
Aeronautics Projects

Fiscal Year 2022

Aero Comm							Cost	\$1000	
Dist	Location				Character of Work	Federal	State	Other	Total
4	WORLAND				WIDEN TAXILANE C	600	40	27	667
<u> </u>			FY 1	ΓΩΤΔΙ ·		600	40	27	667

Transportation Projects

ı	Trans Comm						Begin	End				Cost	\$1000	
	Dist	Proje	ct	General Location	Detail Location	LRS ID	RM	RM	Length	Character of Work	Federal	State	Other	Total
Ī	5	STP 0.00	2200019	GOOSEBERRY CREEK ROAD	* WY 431	2200	0.00	5.00	5.00	PAVEMENT RESURFACE	1,357	143	0	1,500
		•	•	*	•	•	FV T	ΟΤΔΙ ·	5.00		1 357	1/13	0	1 500





Weston Fiscal Year 2018

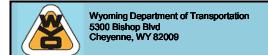
Transportation Projects

Trans Comm						Begin	End				Cost	\$1000	
Dist	Project		General Location	Detail Location	LRS ID	RM	RM	Length	Character of Work	Federal	State	Other	Total
				GRIEVES ROAD									
6	CM 0.00	CM17409	WESTON COUNTY	LPA - WESTON COUNTY	8912	0.00	15.00	15.00	ENVIRONMENTAL	190	0	48	238
				US 16 WEST ALONG NEWCASTLE COUNTRY CLUB TO SADDLE SUBDIVISION									ı
6	CD 0.00	CD16414	NEWCASTLE	LPA - CITY OF NEWCASTLE	44	247.45	247.67	0.22	COMMUNITY DEVELOPMENT	225	0	56	281
6	SCP-TC 246.59	N442077	NEWCASTLE	NEWCASTLE MARGINAL	44	246.59	250.82	4.23	PAVEMENT REHABILITATION	0	6,010	0	6,010
6	RHC 1.079	N491006	NEWCASTLE	* US 16/MAIN STREET 064920E	49	1.08	1.08	0.00	RAILROAD	51	0	51	102

FY TOTAL: 19.45 466 6,010 155 6,631

Transit Projects

Trans Comm					Funding			Cost	\$1000	
Dist	Location	Eligible Provider			Source	Character of Work	Federal	State	Other	Total
6	NEWCASTLE	WESTON COUNTY SENIOR CENTER			STATE	CAPITAL/OPERATING/ADMIN/PM	0	79	45	124
				FY T	OTAL:		0	79	45	124



Weston

Transportation Projects

Fiscal Year 2019

Trans Comm						Begin	End				Cost	\$1000	
Dist	Project		General Location	Detail Location	LRS ID	RM	RM	Length	Character of Work	Federal	State	Other	Total
6	STP 0.00	2303017	FOUR CORNERS TO SUNDANCE	WY 585	2303	0.00	9.75	9.75	PAVEMENT REHABILITATION	2,852	300	0	3,152
•	•	•	•	•	•	FY T	OTAL:	9.75		2.852	300	0	3.152

Aeronautics Projects

Fiscal Year 2019

Aero Comm								Cost	\$1000	
Dist	Location					Character of Work	Federal	State	Other	Total
						EXPAND HANGAR APRON AND				
5	NEWCASTLE					TAXILANE	450	0	50	500
•	•	•		FY	OTAL:	•	450	0	50	500

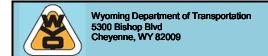
Transportation Projects

Fiscal Year 2020

Trans Comm						Begin	End				Cost	\$1000	
Dist	Project		General Location	Detail Location	LRS ID	RM	RM	Length	Character of Work	Federal	State	Other	Total
6	NHPP 229.30	N855047	NEWCASTLE TO FOUR CORNERS	NEWCASTLE NORTH	85	229.30	237.04	7.74	PAVEMENT REHABILITATION	3,376	355	0	3,731
•	•	•	•	*	•	FY 1	OTAL:	7.74	•	3,376	355	0	3,731

Aeronautics Projects

Aero Comm							Cost	\$1000	
Dist	Location				Character of Work	Federal	State	Other	Total
5	NEWCASTLE				MARK AIRSIDE PAVEMENTS	0	90	10	100
			FV 1	OTAL ·		٥	an.	10	100



Weston

Transportation Projects

Fiscal Year 2021

Trans Comm						Begin	End				Cost	\$1000	
Dist	Project		General Location	Detail Location	LRS ID	RM	RM	Length	Character of Work	Federal	State	Other	Total
6	NHPP 202.56	N855049	LUSK TO NEWCASTLE	US 85	85	202.56	215.50	12.94	PAVEMENT REHABILITATION	6,242	656	0	6,898
•	•		•	•	•	FY T	OTAL:	12.94	•	6.242	656	0	6.898

Aeronautics Projects

Aero Comm								Cost	\$1000	
Dist	Location					Character of Work	Federal	State	Other	Total
5	NEWCASTLE					EXTEND WILDLIFE FENCE	450	30	20	500
•	•	•		FY 1	OTAL:		450	30	20	500

Various Fiscal Year 2018

Transportation Projects

Trans Comm						Begin	End				Cost	\$1000	
Dist	Project		General Location	Detail Location	LRS ID	RM	RM	Length	Character of Work	Federal	State	Other	Total
М	STP-PM 0.00	B182025	TRANSPORTATION DISTRICT 2	VARIOUS LOCATIONS	25	174.00	174.27	0.27	PAVEMENT MAINTENANCE	2,262	238	0	2,500
				I-80 VARIOUS LOCATIONS									
M	HSIP 0.00	B183032	TRANSPORTATION DISTRICT 3	EPOXY STRIPING	13			0.00	SAFETY IMPROVEMENTS	707	55	0	762
M	STP-BR 0.00	B184020	TRANSPORTATION DISTRICT 4	VARIOUS LOCATIONS	90	169.43	169.53	0.10	STRUCTURE REPAIR	724	76	0	800
M	NHPPI-GM 220.00	1254163	CASPER TO KAYCEE	I-25	25	220.00	260.00	40.00	DRAINAGE REPAIR	784	61	0	845
M	CMP-PM 0.00	B182038	TRANSPORTATION DISTRICT 2	* VARIOUS LOCATIONS	253	0.00	10.90	10.90	PAVEMENT MAINTENANCE	0	200	0	200
				* MISCELLANEOUS RAILROAD									
M	GCP 0.00	B189137	STATEWIDE	WORK	25	12.70	12.70	0.00	RAILROAD	0	100	0	100
M	CD 0.00		STATEWIDE	NON-INFRASTRUCTURE PROJECT	25				COMMUNITY DEVELOPMENT	40	0	0	40
M	STP 0.00	FS18001	STATEWIDE	* FOREST SERVICE OFFICER	25	12.70	12.70	0.00	STUDIES	140	15	0	155
				* BRIDGE INSPECTION ON-									
M	STP-BR 0.00	IS18001	STATEWIDE	SYSTEM	25	12.70	12.70	0.00	STUDIES	1,517	159	0	1,676
				* BRIDGE INSPECTION OFF									
M	STP-BROS 0.00	IS18002	STATEWIDE	SYSTEM	25	12.70	12.70	0.00	STUDIES	495	52	0	547
				* INTELLIGENT TRANSPORTATION									
M	CM 0.00	IT18001	STATEWIDE	SYSTEM	25	12.70	12.70	0.00	STUDIES	5,899	620	0	6,519
M	STP-BR 0.00	MS18001	STATEWIDE	* BRIDGE MANAGEMENT SYSTEM	25	12.70	12.70	0.00	STUDIES	270	28	0	298
				* NATIONAL RECREATIONAL									
				TRAILS LPA-WYO STATE PARKS &									
M	NRT 0.00	NRT1801	STATEWIDE	CULTURAL RESOURCES	25	12.70	12.70	0.00	COMMUNITY DEVELOPMENT	84	0	21	105
				* NATIONAL RECREATIONAL									
				TRAILS LPA-WYO STATE PARKS &									
M	NRT 0.00	NRT1802	STATEWIDE	CULTURAL RESOURCES	25	12.70	12.70	0.00	COMMUNITY DEVELOPMENT	54	0	14	68
				* NATIONAL RECREATIONS									
				TRAILS LPA-WYO STATE PARKS &									
M	NRT 0.00	NRT1803	STATEWIDE	CULTURAL RESOURCES	25	12.70	12.70	0.00	COMMUNITY DEVELOPMENT	1,031	0	258	1,289
M	STP 0.00	PM18001	STATEWIDE	* PAVEMENT MANAGEMENT	25	12.70	12.70	0.00	STUDIES	559	59	0	618
M	STP-PM 0.00	B181009	TRANSPORTATION DISTRICT 1	VARIOUS LOCATIONS	26	18.16	22.16	4.00	PAVEMENT MAINTENANCE	679	71	0	750
M	STP-PM 0.00	B182024	TRANSPORTATION DISTRICT 2	VARIOUS LOCATIONS	21	97.30	102.93	5.63	PAVEMENT MAINTENANCE	1,357	143	0	1,500



Various Fiscal Year 2018

Transportation Projects

Trans Comm						Begin	End				Cost	\$1000	
Dist	Project		General Location	Detail Location	LRS ID	RM	RM	Length	Character of Work	Federal	State	Other	Total
M	STP-PM 0.00	B183014	TRANSPORTATION DISTRICT 3	VARIOUS LOCATIONS	10	94.77	97.10	2.33	PAVEMENT MAINTENANCE	2,642	278	0	2,920
М	STP-PM 0.00	B184018	TRANSPORTATION DISTRICT 4	VARIOUS LOCATIONS	600	5.60	11.35	5.75	PAVEMENT RESURFACE	1,810	190	0	2,000
M	STP-PM 0.00	B184019	TRANSPORTATION DISTRICT 4	VARIOUS LOCATIONS	90	177.00	185.00	8.00	PAVEMENT MAINTENANCE	670	70	0	740
М	STP 0.00	B184021	TRANSPORTATION DISTRICT 4	VARIOUS LOCATIONS	85	230.00	230.00	0.00	SAFETY IMPROVEMENTS	181	19	0	200
M	STP-SF 0.00	B185003	TRANSPORTATION DISTRICT 5	US 26, US 20/26, WY 28, WY 135, WY 296, WY 789/US 287	14	37.50	37.50	0.00	FENCING	550	58	0	608
М	STP-GM 0.00	B185034		US 20 & WY 32 CULVERT CLEANING & SIPHON VALVE	34	168.60	168.60	0.00	DRAINAGE REPAIR	452	48	0	500
М	HSIP 0.00	B189027	STATEWIDE	VARIOUS LOCATIONS	20	0.00	41.14		SAFETY IMPROVEMENTS	860	90	0	950
	HSIP 0.00			VARIOUS LOCATIONS IN DISTRICTS 1 AND 4	26	3.45	42.04		SAFETY IMPROVEMENTS	633	67	0	700
	HSIP 0.00		STATEWIDE	VARIOUS LOCATIONS IN DISTRICT 1 AND 5	56	361.45	361.45	0.00	SAFETY IMPROVEMENTS	1,493	157	0	1,650
M	PEG 0.00	PEG1831	TRANSPORTATION DISTRICT 3	VARIOUS LOCATIONS	13	2.30	2.30	0.00	GENERAL MAINTENANCE	0	1,500	0	1,500
M	PEG 0.00	PEG1851	TRANSPORTATION DISTRICT 5	* VARIOUS LOCATIONS	34	196.42	196.42	0.00	GENERAL MAINTENANCE	0	600	0	600
3	SSP-TO 0.00	B183033	TRANSPORTATION DISTRICT 3	I-80 RM 34.90/US 89 RM 82.98 ROAD CLOSURE & LUMINAIRES	80	34.89	34.89	0.00	SAFETY IMPROVEMENTS	0	240	0	240
M	HSIP 0.00	B189026	STATEWIDE	DIST 1 AND 4; VARIOUS LOCATIONS EPOXY STRIPING	25	12.70	12.70	0.00	SAFETY IMPROVEMENTS	704	74	0	778
M	SCP 0.00	TRFSN18		VARIOUS LOCATIONS ON I-25 & I- 90 AND ASSOCIATED INTERCHANGES	25	3.70	3.70	0.00	GENERAL MAINTENANCE	0	135	0	135
M	HSIP 0.00	B179108	STATEWIDE	VARIOUS LOCATIONS SIGNAL CONTROLLERS	NA	0.00	0.00	0.00	SAFETY IMPROVEMENTS	1,674	176	0	1,850
M	HSIP 0.00	B189004	VARIOUS LOCATIONS	GILLETTE AND JACKSON STREETS	10	151.92	151.92	0.00	SAFETY IMPROVEMENTS	538	57	0	595
	STIC 0.00		STATEWIDE	PAPERLESS CONSTRUCTION MANAGEMENT SYSTEM	25	12.70	12.70		STUDIES	100	25	0	125
	STP 0.00		STATEWIDE	DYNAMIC MESSAGE SIGNS	NA	0.00	0.00	0.00		1,616	170	0	1,786
М	STP 0.00	B179106	STATEWIDE	WYOLINK TOWERS	NA	0.00	0.00	0.00	SAFETY IMPROVEMENTS	15,926	1,674	0	17,600
M	HRRR 0.00	HRRR018	STATEWIDE	* HIGH RISK RURAL ROAD LPA UW TECHNOLOGY TRANFSER CENTER	NA	0.00	0.00	0.00	SAFETY IMPROVEMENTS	181	19	0	200

FY TOTAL: 156.71 46,632 7,524 293 54,449

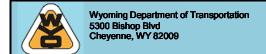


Various Fiscal Year 2018

Transit Projects

Trans Comm			Funding			Cost	\$1000	
Dist	Location	Eligible Provider	Source	Character of Work	Federal	State	Other	Total
	VARIOUS	SECTION 5311 TRANSIT PROGRAM	5311	CAPITAL/OPERATING/ADMIN/PM	4,745	0	2,824	7,569
		SECTION 5311 TRANSIT PROGRAM - EST						
	VARIOUS	CARRYOVER FY17	5311	CAPITAL/OPERATING/ADMIN/PM	325	0	0	325
	VARIOUS	WYOMING PUBLIC TRANSIT	STATE	CAPITAL/OPERATING/ADMIN/PM	0	1,306	860	2,166
	VARIOUS	WYOMING PUBLIC TRANSIT - EST CARRYOVER FY17	STATE	CAPITAL/OPERATING/ADMIN/PM	0	200	0	200
	VARIOUS	SECTION 5310 PROGRAM - STATEWIDE	5310	VEHICLES/MOBILITY MGMT/OPER	210	93	198	501
	VARIOUS	SECTION 5310 PROGRAM - STATEWIDE CARRYOVER	5310	VEHICLES/MOBILITY MGMT/OPER	82	0	0	82
	VARIOUS	SECTION 5310 PROGRAM - URBAN	5310	VEHICLES/MOBILITY MGMT/OPER	217	102	44	363
	VARIOUS	SECTION 5310 PROGRAM - URBAN CARRYOVER	5310	VEHICLES/MOBILITY MGMT/OPER	107	0	0	107
	VARIOUS	STATE ADMINISTRATION	5311	ADMINISTRATION	633	0	0	633
	VARIOUS	RTAP PROGRAM	5311	STATEWIDE TRAINING	99	0	0	99
	VARIOUS	INTERCITY BUS PROGRAM	5311f	CONTRACT-SERVICE & MRKTG	949	0	810	1,759
	VARIOUS	INTERCITY BUS PROGRAM - EST CARRYOVER FY17	5311f	CONTRACT-SERVICE & MRKTG	106	0	0	106
	VARIOUS	SECTION 5305d - METROPOLITAN PLANNING	5305d	OPERATING/ADMIN	430	0	45	476
	VARIOUS	SECTION 5305e - STATEWIDE PLANNING	5305e	PLANNING	287	0	30	317
	VARIOUS	SECTION 5339 CAPITAL PROGRAM - STATEWIDE	5339	CAPITAL/BUS FACILITIES	3,175	0	794	3,969
	VARIOUS	SECTION 5339 CAPITAL PROGRAM - URBAN	5339	CAPITAL/BUS FACILITIES	287	0	72	358

FY TOTAL: 11,650 1,701 5,678 19,028



Various

Transportation Projects Fiscal Year 2019

Trans Comm						Begin	End				Cost	\$1000	
Dist	Project	t	General Location	Detail Location	LRS ID	RM	RM	Length	Character of Work	Federal	State	Other	Total
M	STP-PM 0.00	B181007	TRANSPORTATION DISTRICT 1	VARIOUS LOCATIONS	1123	7.88	16.03	8.15	PAVEMENT RESURFACE	1,357	143	0	1,500
M	STP-PM 0.00	B181008	TRANSPORTATION DISTRICT 1	VARIOUS LOCATIONS	212	3.47	5.36	1.89	PAVEMENT MAINTENANCE	2,262	238	0	2,500
M	STP-PM 0.00	B181010	TRANSPORTATION DISTRICT 1	VARIOUS LOCATIONS	80	357.00	362.00	5.00	PAVEMENT MAINTENANCE	1,493	157	0	1,650
M	CMP-PM 0.00	B181035	TRANSPORTATION DISTRICT 1	VARIOUS LOCATIONS	417	0.00	1.47	1.47	PAVEMENT RESURFACE	0	92	0	92
1	SCP-TC 0.00	B182023	TRANSPORTATION DISTRICT 2	VARIOUS LOCATIONS	1604	0.09	11.91	11.82	PAVEMENT RESURFACE	0	878	0	878
				STR NO. ANA, ANB, AMI, ANF, ANE,									
M	STP-BR 0.00	B183012	TRANSPORTATION DISTRICT 3	ANG, AMG	80	18.29	18.29	0.00	STRUCTURE REPAIR	1,694	178	0	1,872
M	STP-PM 0.00	B183013	TRANSPORTATION DISTRICT 3	VARIOUS LOCATIONS	10	97.08	97.25	0.17	PAVEMENT RESURFACE	2,262	238	0	2,500
M	STP-PM 0.00	B183015	TRANSPORTATION DISTRICT 3	VARIOUS LOCATIONS	80	0.00	28.00	28.00	PAVEMENT MAINTENANCE	1,313	138	0	1,451
				STRUCTURE NO. EAI, EAJ, BUY,									
M	NHPP-BR 0.00	B191004	TRANSPORTATION DISTRICT 1	ABE, ABF	180	9.37	9.37	0.00	STRUCTURE REPAIR	3,167	333	0	3,500
M	STP-PM 0.00	B191012	TRANSPORTATION DISTRICT 1	VARIOUS LOCATIONS	23.	401.96	401.96	0.00	PAVEMENT MAINTENANCE	452	48	0	500
	0.75 55 0.00	D400047	TRANSPORTATION DISTRICT S	STRUCTURE NO. DEZ, DDA, DCR,	054		0.00	0.00	OTPLIOTURE REPAIR	4 404	440		4.050
	STP-BR 0.00	B192017	TRANSPORTATION DISTRICT 2	DCP, ACE, CZK, CZI, CZJ, AFM	254				STRUCTURE REPAIR	1,131	119	0	1,250
	STP-PM 0.00	B193018	TRANSPORTATION DISTRICT 3	VARIOUS LOCATIONS	13		2.30		PAVEMENT MAINTENANCE	3,077	323	0	3,400
	STP-PM 0.00	B193019	TRANSPORTATION DISTRICT 3	VARIOUS LOCATIONS	13		2.30		PAVEMENT MAINTENANCE	1,810	190	0	2,000
	STP-PM 0.00	B194021	TRANSPORTATION DISTRICT 4	VARIOUS LOCATIONS	334	0.00	0.00		PAVEMENT RESURFACE	905	95	0	1,000
	STP-PM 0.00	B194022	TRANSPORTATION DISTRICT 4	VARIOUS LOCATIONS	334	0.00	0.00		PAVEMENT MAINTENANCE	543	57	0	600 300
	STP-GM 0.00	B194023	TRANSPORTATION DISTRICT 4	VARIOUS LOCATIONS VARIOUS LOCATIONS	334		0.00		SAFETY IMPROVEMENTS	271	29	0	
M	STP-BR 0.00	B195008	TRANSPORTATION DISTRICT 5	VARIOUS LOCATIONS	34	196.42	196.42	0.00	STRUCTURE REPAIR	1,810	190	0	2,000
М	STP-GM 0.00	B195009	TRANSPORTATION DISTRICT 5	VARIOUS LOCATIONS; DMS SIGNS	34	196.42	196.42	0.00	ITS	1,335	140	0	1,475
	STP-RF 0.00	B195010	TRANSPORTATION DISTRICT 5	VARIOUS LOCATIONS RIGHT OF WAY FENCING	31				FENCING	1,086	114	0	1,200
	STP-GM 0.00	B195016	TRANSPORTATION DISTRICT 5	VARIOUS LOCATIONS	34				PAVEMENT MAINTENANCE	452	48	0	500
M	HSIP 0.00	B199002	STATEWIDE	VARIOUS LOCATIONS	25	12.70	12.70	0.00	SAFETY IMPROVEMENTS	1,380	145	0	1,525
				VARIOUS LOCATIONS IN DISTRICT									
	HSIP 0.00	B199003	STATEWIDE	2 AND 4	85				SAFETY IMPROVEMENTS	1,403	147	0	1,550
	HSIP 0.00		STATEWIDE	VARIOUS LOCATIONS	14		68.15		SAFETY IMPROVEMENTS	860	90	0	950
	HSIP 0.00		STATEWIDE	VARIOUS LOCATIONS	101	0.00	9.12		SAFETY IMPROVEMENTS	633	67	0	700
	HSIP 0.00	B199007	STATEWIDE	VARIOUS LOCATIONS	25				SAFETY IMPROVEMENTS	611	64	0	675
	PEG 0.00		TRANSPORTATION DISTRICT 3	* VARIOUS LOCATIONS	13		2.30		GENERAL MAINTENANCE	0	1,500	0	1,500
M	PEG 0.00	PEG1951	TRANSPORTATION DISTRICT 5	* VARIOUS LOCATIONS	34			0.00	GENERAL MAINTENANCE	0	1,000	0	1,000

FY TOTAL: 115.37 31,307 6,761 0 38,068

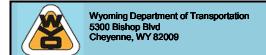


Various

Transportation Projects Fiscal Year 2020

Trans Comm	Trans Comm			T		Begin	End			Cost \$1000				
Dist			General Location	Detail Location		RM		Length	Character of Work	Federal		Other	Total	
				VARIOUS LOCATIONS VARIABLE									l	
				SPEED LIMIT/WEB CAM FLASHING									l	
М	STP 0.00	B193020	TRANSPORTATION DISTRICT 3	SIGNS/ROAD WEATHER INFO	352	8.00	8.50	0.50	ITS	905	95	0	1,000	
		B201001	TRANSPORTATION DISTRICT 1	* VARIOUS LOCATIONS		401.96			PAVEMENT RESURFACE	452	48	0	500	
	STP-PM 0.00	B201002	TRANSPORTATION DISTRICT 1	* VARIOUS LOCATIONS	23	401.96	401.96		PAVEMENT MAINTENANCE	452	48	0	500	
M	STP-PM 0.00	B201003	TRANSPORTATION DISTRICT 1	* VARIOUS LOCATIONS	23		401.96		PAVEMENT MAINTENANCE	1,176	124	0	1,300	
M	STP-PM 0.00	B201004	TRANSPORTATION DISTRICT 1	* VARIOUS LOCATIONS	23	401.96	401.96	0.00	PAVEMENT MAINTENANCE	452	48	0	500	
	STP-BR 0.00	B201005	TRANSPORTATION DISTRICT 1	* VARIOUS LOCATIONS	23	401.96	401.96		STRUCTURE REPAIR	1,717	180	0	1,897	
M	STP-BR 0.00	B201006	TRANSPORTATION DISTRICT 1	* VARIOUS LOCATIONS	23	401.96	401.96	0.00	STRUCTURE REPAIR	1,357	143	0	1,500	
M	HSIP 0.00	B201007	TRANSPORTATION DISTRICT 1	*	23	401.96	401.96	0.00	SAFETY IMPROVEMENTS	244	26	0	270	
M	STP-PM 0.00	B202008	TRANSPORTATION DISTRICT 2	* VARIOUS LOCATIONS	25	186.79	186.79	0.00	PAVEMENT RESURFACE	1,357	143	0	1,500	
M	STP-PM 0.00	B202009	TRANSPORTATION DISTRICT 2	* VARIOUS LOCATIONS	25	186.79	186.79	0.00	PAVEMENT MAINTENANCE	905	95	0	1,000	
				* STRUCTURE NO. CZT, ACI, ACO,									i '	
M	STP-BR 0.00	B202010	TRANSPORTATION DISTRICT 2	DCO, DCQ, CZJ, CZP, CEY, DZQ	25	39.24	39.24	0.00	STRUCTURE REPAIR	4,796	504	0	5,300	
													i '	
M	STP-PM 0.00	B202011	TRANSPORTATION DISTRICT 2	* VARIOUS LOCATIONS	25	186.79	186.79	0.00	PAVEMENT MAINTENANCE	2,262	238	0	2,500	
M	HSIP 0.00	B202012	TRANSPORTATION DISTRICT 2	*	25	186.79	186.79	0.00	SAFETY IMPROVEMENTS	244	26	0	270	
M	STP-PM 0.00	B203016	TRANSPORTATION DISTRICT 3	* VARIOUS LOCATIONS	13	2.30	2.30		PAVEMENT MAINTENANCE	2,488	262	0	2,750	
	STP-PM 0.00	B203017	TRANSPORTATION DISTRICT 3	* VARIOUS LOCATIONS	13				PAVEMENT MAINTENANCE	905	95	0	1,000	
M	STP-PM 0.00	B203018	TRANSPORTATION DISTRICT 3	* VARIOUS LOCATIONS	13	2.30	2.30	0.00	PAVEMENT RESURFACE	2,106	221	0	2,327	
				* STRUCTURE NO. BOP, BSH, CVI,									ł	
3	STP-BR 0.00	B203019	TRANSPORTATION DISTRICT 3	BRK, BQT, BQU, CRV, FCJ	10	153.98	153.98	0.00	STRUCTURE REPAIR	1,015	107	0	1,122	
				* STRUCTURE NO. APQ, APP, ARF,										
		B203020	TRANSPORTATION DISTRICT 3	ARE, CWL, CVL, CXU, BKC	1900				STRUCTURE REPAIR	3,036	319	0	3,355	
M	HSIP 0.00	B203021	TRANSPORTATION DISTRICT 3	* VARIOUS LOCATIONS	13	2.30	2.30	0.00	SAFETY IMPROVEMENTS	244	26	0	270	
				* STRUCTURE NO. BBU, BCM,									l	
				BCO, BCQ BFC, BFG, BCN, BCP,									ł '	
		B204025	TRANSPORTATION DISTRICT 4	BDZ, BFF, DHR, FQA	90				STRUCTURE REPAIR	3,154	331	0	3,485	
	HSIP 0.00	B204027	TRANSPORTATION DISTRICT 4	* VARIOUS LOCATIONS	334				SAFETY IMPROVEMENTS	244	26	0	270	
5	STP-PM 0.00	B205013	TRANSPORTATION DISTRICT 5	* VARIOUS LOCATIONS	34	196.42	196.42	0.00	PAVEMENT MAINTENANCE	452	48	0	500	
				* STRUCTURE NO. DIY, CYU, CCB,						1			1	
M	STP-BR 0.00	B205014	TRANSPORTATION DISTRICT 5	BRM, CJI, CXC	34	196.42	196.42	0.00	STRUCTURE REPAIR	2,968	312	0	3,280	
				* VARIOUS LOCATIONS						1 _				
M	HSIP 0.00	B205015	TRANSPORTATION DISTRICT 5	THERMOPLASTIC MARKINGS	34	196.42	196.42	0.00	SAFETY IMPROVEMENTS	244	26	0	270	
	11010 0 00	Doogooo	OTATEM/DE	* VARIOUS LOCATIONS		40.50	40		OAFETY IMPROVEMENTS	00-	40-		4.465	
	HSIP 0.00	B209028	STATEWIDE	EPOXY STRIPING	25				SAFETY IMPROVEMENTS	995	105	0	1,100	
M	HSIP 0.00	B209029	STATEWIDE	* VARIOUS LOCATIONS	25				SAFETY IMPROVEMENTS	814	86	0	900	
M	HSIP 0.00	B209030	STATEWIDE	* VARIOUS LOCATIONS	25		12.70		SAFETY IMPROVEMENTS	407	43 2 725	0	450	

FY TOTAL: 0.50 35,391 3,725 0 39,116



Various

Transportation Projects Fiscal Year 2021

Trans Comm	n					Begin	End				Cost	\$1000	
Dist	Project		General Location	Detail Location	LRS ID	RM	RM	Length	Character of Work	Federal	State	Other	Total
M	NHPPI 0.00	B184036	TRANSPORTATION DISTRICT 4	VARIOUS LOCATIONS I-90	90	0.00	16.34	16.34	ITS	2,287	179	0	2,466
M	STP-BR 0.00	B212002	TRANSPORTATION DISTRICT 2	* STRUCTURE NO. AFJ, AFU, AFT, AGB, AGY, BMA, AHM, CWZ, ADQ, ACQ, CUE	25	137.41	137.41	0.00	STRUCTURE REPAIR	5,488	577	0	6,065
М	STP-BR 0.00	B214003	TRANSPORTATION DISTRICT 4	* STRUCTURE NO. BMS, BFS, CFW, DHZ, CRA, CFG, BJH, BJL, DHU, DHY, DHN, CDR, BGE, BJP	60	22.89	22.89	0.00	STRUCTURE REPAIR	4,954	521	0	5,475
5	STP-RF 0.00	B215001	TRANSPORTATION DISTRICT 5	* VARIOUS LOCATIONS; SOUTH END OF DISTRICT; FENCING		90.40	95.29	4.89	FENCING	452	48	0	500
	STP-BR 0.00 STP 0.00		TRANSPORTATION DISTRICT 5 CRESTON JUNCTION TO BAGGS	* STRUCTURE NO. EWJ, CCE, FDF, CBW, EWN I-80 JUNCTION SOUTH	30 18				STRUCTURE REPAIR PAVEMENT REHABILITATION	1,882 3,947	198 415	0	2,080 4,362

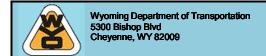
FY TOTAL: 31.23 19,010 1,938 0 20,948

Transportation Projects

Fiscal Year 2022

Trans Comm	1					Begin	End				Cost	\$1000	
Dist	Project		General Location	Detail Location	LRS ID	RM	RM	Length	Character of Work	Federal	State	Other	Total
				* STRUCTURE NO. AEE, CZX, CZW,									
M	STP-BR 0.00	B222001	TRANSPORTATION DISTRICT 2	ADA, DCE, AJG	25	126.13	126.13	0.00	STRUCTURE REPAIR	4,018	422	0	4,440
				* STRUCTURE NO. EOP, BFE, DAL,									
				DAU, BIT, BBT, BFR, DAK, BIS, FPA,									
M	STP-BR 0.00	B224002	TRANSPORTATION DISTRICT 4	DGD, CUO, DBD	90	1.79	1.79	0.00	STRUCTURE REPAIR	4,389	461	0	4,850
				* STRUCTURE NO. CPX, CXK, CXL,									
M	STP-BR 0.00	B225003	TRANSPORTATION DISTRICT 5	CXM, DDC, FJC, CAH	15	16.13	16.13	0.00	STRUCTURE REPAIR	2,434	256	0	2,690

FY TOTAL: 0.00 10,841 1,139 0 11,980



Various

Transportation Projects

Fiscal Year 2023

Trans Comm						Begin	End				Cost	\$1000	
Dist	Project		General Location	Detail Location	LRS ID	RM	RM	Length	Character of Work	Federal	State	Other	Total
M	STP-BR 0.00	B232001	TRANSPORTATION DISTRICT 2	* STRUCTURE NO. DCS, DCU, ADG, ADI, ADL, BUC, BUD, ACF, DCN, DCT, DCY, AKH, AKI, DFE, DFL, FDC, CNW	21	57.62	57.62	0.00	STRUCTURE REPAIR	7,619	801	0	8,420
M	STP-BR 0.00	B234002	TRANSPORTATION DISTRICT 4	* STRUCTURE NO. EWU, DBJ, DAI, BGO, LIM, DIJ, CHL	36	47.00	47.00	0.00	STRUCTURE REPAIR	5,660	595	0	6,255
M	STP-BR 0.00	B235003	TRANSPORTATION DISTRICT 5	* STRUCTURE NO. FUV	1502	100.53	100.53	0.00	STRUCTURE REPAIR	2,090	220	0	2,310
5	NHPP 142.00	N343045	THERMOPOLIS TO WORLAND	* SLOPE FLATTENING	34	142.00	148.00	6.00	GRADING	1,810	190	0	2,000

FY TOTAL: 6.00 17,179 1,806 0 18,985

Illustrative Projects

The following list includes projects that could be considered if Wyoming were to receive additional funding thereby allowing the State to proceed with these projects if deemed necessary. The focus of the projects listed below is on freight and economic issues the State faces, and is illustrative only.

- ➤ The I-25/I-80 Interchange in Cheyenne area carries a high volume of traffic serving local, regional, and national travel needs. Projected increases in future traffic will exceed the design capacity of this interchange and adjacent interchanges. Without transportation improvements, this continued growth will further deteriorate traffic operations, increase congestion and delay, and increase crash potential. A study was completed in 2008 indicated the project could be built in four phases. The study included this interchange and interchanges in the immediate area that would be affected.
- There is a need to continue to provide additional truck parking along I-80 at various locations. Several areas between Evanston and Rock Springs would benefit from additional truck parking as well as between Rock Springs and Rawlins. The area between Rawlins and Laramie has severe winter weather conditions and providing additional truck parking in this area would increase safety, especially during winter months.
- ➤ In general, a snow fence study of the I-80 corridor across Wyoming has identified locations where additional new snow fence is recommended. The snow fence helps reduce the crash potential during adverse weather and assists in allowing I-80 to remain open. This allows freight to continue to move across Wyoming in a safe and economical manner. A similar study was completed for US 287 south from Laramie. Both routes are NHS and carry higher volumes of traffic with high percentages of trucks.
- > Several of our bridges near truck services and/or major destinations are either older or requiring some geometric improvement to accommodate traffic, particularly for freight movements.
- > Traffic studies have indicated that additional truck climbing lanes are warranted in some areas of the I-80 corridor due to the increasing freight movements on this corridor. These climbing lanes reduce congestion and improve the overall level of service for I-80.
- ➤ Provide passing lanes to improve safety, mobility and reduce congestion on various 2-lane state highways. Projects will be targeted at those corridors that are experiencing high traffic/truck volumes that have a large mix of commercial and industrial vehicles.
- > Widening of tunnels through the Wind River Canyon in Fremont County
- ➤ Casper Reconstruct Midwest Avenue from Center Street to WY 220, with the intent to relieve congestion throughout downtown while at the same connecting three major economic areas through improved multimodal facilities, including roads, trails and public transit. \$15.3 million; contingent upon local receiving Tiger Grant