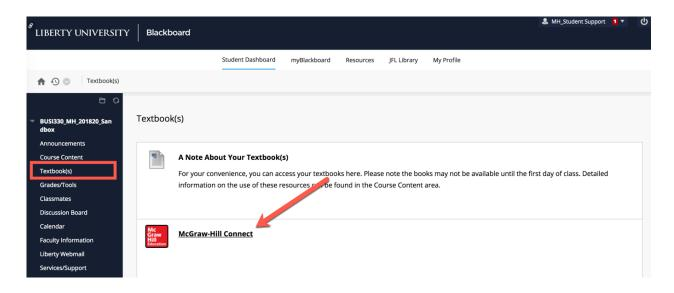
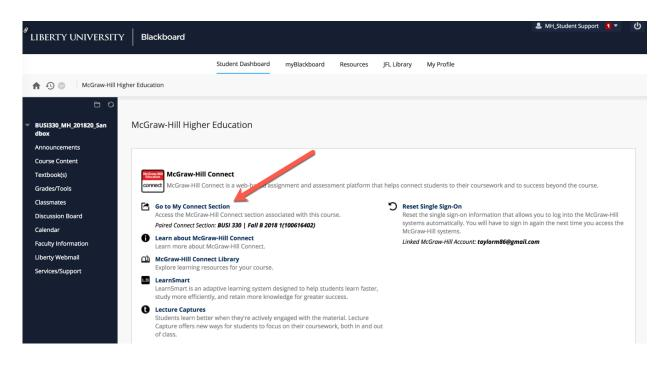


Access your Textbook in Connect

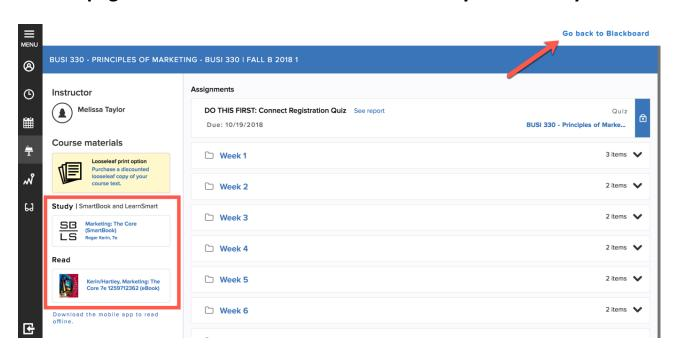
Step 1: Log into your Blackboard Course. Click "Textbook(s) > "McGraw-Hill Connect" in the Left Menu.



Step 2: Click "Go to my Connect Section" to access your Connect Section Homepage.



Step 3: Your textbook options for the course will be located on the Left side of the homepage. Click "Go back to Blackboard" when you are ready to return.



TECH SUPPORT & FAQ:

CALL: (800) 331-5094

EMAIL & CHAT:

mhhe.com/support

MONDAY-THURSDAY: 24 hours

FRIDAY: 12 AM - 9 PM EST

SATURDAY: 10 AM - 8 PM EST SUNDAY: 12 PM - 12 AM EST FIND MORE SUPPORT:

connectstudentsuccess.com

FIND MORE TIPS:

mhhe.com/collegesmarter

NOTE: If you contact your instructor with a technical question, you will be asked to provide a case number from tech support before your concern is escalated.