# SCLEROTHERAPY TRAINING For DR and RN

The experience you can trust, 30 Yrs doing exclusively Sclerotherapy





1513.

WWW. CopaVin. Com



All in a Flash Dr you can see it over and over again

www. CopaVin .com

### SCLEROTHERAPY TRAINING For DR and RN




Hands On Video of the Injection Techniques.

watch it over and over learn all the





### Plus the Sclerotherapy Manual in PDF



Plus the Sclerotherapy Complete Conference PPT Recorded



### **Sclerotherapy Technique Films**

By CopaVin

Comes in a Flash Dr.



This practical Sclerotherapy Training Program teaches you the injections techniques of Sclerotherapy




www. COPAVIN. Com





A step by step Guide to Sclerotherapy

# Sclerotherapy Manual






Cycle

Now in a Flash Drive , that you can take with anywhere

# SCLEROTHERAPY MANUAL



This 425 page manual that covers all a doctor needs to know, in order to successfully implement Sclerotherapy Procedure in his/her office or center.

The methodology presented is based on the practical and objective experience of numerous doctors, therapists and administrators whom have been dedicated exclusively and entirely to the treatment of varicose veins for more than 30 years, having treated thousands of patients of all nationalities and ethnicities in the U.S

All the elements, techniques, and protocol involved in Sclerotherapy, is explained via the Sclerotherapy

Cycle ten step graphic.

All elements and phases of Sclerotherapy are broken down both from a medical and managerial point of view.

Each chapter/step constitutes a milestone within the Sclerotherapy cycle. Chapters are presented in the same logical order in which the task occurs when treating a patient's varicose disease.

Checklist are provided to establish a communication interface between all personnel involved doctors, nurses, therapists, and administrators. This system will guarantee you will be able to truly learn Sclerotherapy, form A to Z



Crown Medical presents their Book, & Courses in the same logical order in which each task occurs when treating a patient's varicose disease. Each chapter tackles a milestone within the:

"The Sclerotherapy Cycle"

# SCLEROTHERAPY SYLLABUS

### Curriculum

### Lesson No 1

Eleven Steps of the First Visit Physical Examination Functional Tests 3D Venous Map Venous Classification—Multifactor Scale Differential Diagnosis Managing Therapy Options Review & Charts, Summary of the First Medical Visit

### Lesson No2 The 3D Venous Map

Objective and Benefits of the Venous Map Venous Map Procedure for Filling out the Venous Map International Venous Classification (CEAP) Varicose Vein Scale and Categories Charts and Summary of the Steps for 3D Venous Map

### Lesson No 3 Vascular Tests

Types of Vascular Tests Arterial Doppler Steps for Arterial Doppler Arterial Imaging The How and Why of Venous Examinations Techniques Used in the Examination Deep Vein System Superficial Vein System Summary of Vascular Tests

### Lesson No 4 Evaluating Test Results

List of Sclerotherapy Indications List of Contraindications Results Derived from the Second Visit How to educate the Patient, Avoid Problems Informed Consent Charts and Summary of the Second Visit

Continue in next pages.....

### SCLEROTHERAPY SYLLABUS

Curriculum

#### Lesson No 5 Therapy Estimates.

Evaluating Test Results Importance of Estimates, Why do we need estimates Problems with the Estimates Methodology for Making Estimates The Six Steps methodology Patient Index-Mathematical Formula Therapist Index-Mathematical Formula Estimate of Required Therapies Mathematical Formula Cost of Therapy Determine your price level Patient expectation Charts and Summary of How to Make Sclerotherapy Estimates

#### Lesson No 6 Treatment Plan

How to prepare a treatment plan Elements to be considered in the Treatment Plan The 8 Steps for Developing the Treatment Plan Goals to be Reached with Sclerotherapy Pre-Sclerotherapy Recommendations Summary Chart of the Estimate Process

#### Lesson No 7 Performing Sclergtherapy

Physiopathology of Sclero therapy Classification and Use of Sclerosants Concentration of the Medication How to prepare "DOSAGE" The Dichotomous Technique The different Sclero therapy Method or Schools

#### Lesson 8 The Essence of Sclerotherapy

The 13 Steps of Sclerotherapy The 22 Most Important Injection Techniques The Second Sclerotherapy How to Control the Sclerotherapy Charts and Summary of Sclerotherapy Procedure

CopaVin reserves the right to change or delete any and all items

## SCLEROTHERAPY SYLLABUS

Curriculum

#### Lesson 9 Sclerotherapy Complications

List of Sclero therapy Complications Treatment for Each Complication Urticaria, Superficial Thrombus, Skin Necrosis, Blisters, Hyperpigmentation, etc.) Serious Systemic Reactions Eight Factors that Increase Risk of DVT/PE

### Lesson 10 Sclerotherapy Control & Progress Report

Objectives of Controlling the Progress of Treatment How to prepare a Progress Report Type and Frequency of the Treatment Control Therapist Report on the Progress of Sclerotherapy Physician Report on the Treatment Plan

Lesson A - B - C (Included in the 5 day course only) Anatomy and Physiology of the Vein System Deep Vein System Superficial Vein System Perforators Anatomical References The Endothelium and its Functions Physiology of the Vein System Pathophysiology of Varicose Veins Manifestations, Conditions and Complications Photographic References / Before & After---Side Effects Graphic Summary of the Full Sclerotherapy Cycle

### Lesson 11 Questions & Answers on Sclerothera

Review of Main topics in Lesson 1 thru 10

### Lesson 12

Exercise and sample on each of the topics learn in lesson 1 thru 10 approximately One hour per Lesson doing developing samples and exercise Lesson No7 takes 4 Hours by it self

### Lesson 13

Open Discussion of topic learn in each lesson One hour for each Lesson 1 thru 10 www.CopdVin .com









All the Power Point Presentations with audio , It is the complete conference , In a separate Flash Drive



You will receive the complete PPT presentation done at the conferences with audio as well as the material given in the

### Advanced Scierotherapy Program



Save Time, Money and be able to see over and over the injection's techniques ,

Have you Protocol Manual on hand ... this is the best option for your sclerotherapy training

### All the Sclerotherapy Course in 4 flash drives

- 1.- The Sclerotherapy Manual
- 2.- The Power Point Presentations with Audio
- 3.- The Videos of the Injections Techniques
- 4.- All Medical Forms needed for a Vein Center









### Hands-on Training

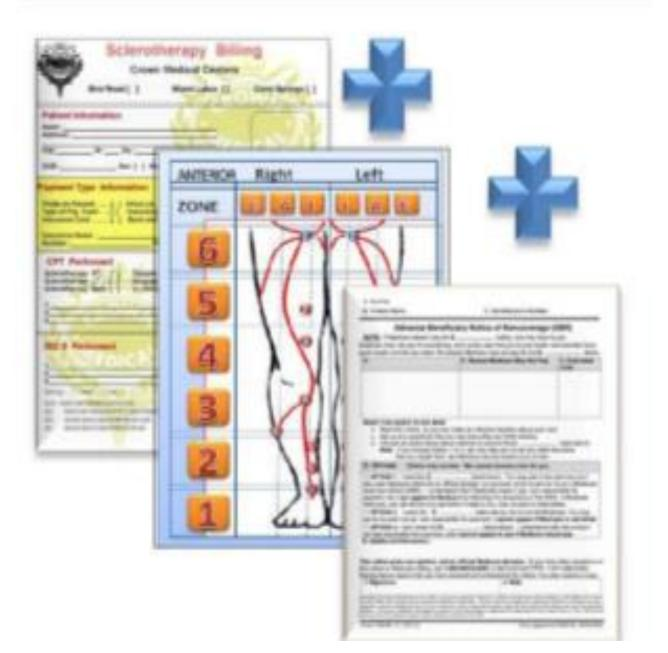




The Injection Techniques to avoid complications



# All Control Forms Needed



### Courses designed with all the details necessary to be totally successful

**Comprehensive Vein Evaluation** - You will learn all the details to conduct a comprehensive medical evaluation of PVI, from differential diagnosis to Sclerotherapy methods to use, to treating complications. It's a real comprehensive course from a to z.



How to prepare a complete treatment plan - What elements to consider, how to document your medical records in order to avoid possible problems and get paid, how to estimate length of treatments.

Arterial & Venous Doppler and Ultrasound Evaluation - You will learn all the steps and required methodology to be able to incorporate 5 procedures into your practice, increase the accuracy & quality of the treatments while increasing income.

1

2



CPT reimbursement Codes: 93965, 93923, 93970, 93925

M. M. M.



5

#### The 22 different Sclerotherapy techniques - You will learn all of the different types of Sclerotherapy techniques available. You will learn how to treat complications, and best of all how to avoid them: You will go through the complete cycle of Sclerotherapy.

How to Bill, How to Document, Informed Consent and much more.... You can perform the best Sclerotherapy in the world; you can be the best Doctor; but if you don't know "How to Bill", "How to Document", "How to Protect Yourself"; you could not survive.

www.Copavin.com





## **Sclerotherapy Training**



Learn with those that have been doing sclerotherapy and ONLY sclerotherapy for the pass 30 years www. CopaVin . Com

# **TESTIMONIALS FROM YOUR COLLEAGUES**



Crown Medical conducts post seminar surveys in order to maintain the utmost quality in our courses, and incorporates any and all suggestions that may arise. We conducted these surveys by groups in three phases, immediately after the seminar, six months after, and a year after. These are some of the most typical comments expressed by our students:

### COMMENTS

"I can't believe I didn't do this sooner, I've missed out on a lot of time with my family, and money".

"I didn't know you could bill Medicare and some insurance companies."

\*After I took all the courses on performing Sclerotherapy, my life changed for the better.\*



"I was thinking this course would be the same as all other CME's, but Crown Medical made it easy and interesting. I found the practical application and teaching methods to be very helpful." Impressive. "As an RN I'm glad I took this course it has opened many doors for me". Now I have many Doctors call me to work for them. They want my Sclerotherapy expertise"



"Where were you guys? My only regret is not having done this course before "

"I wish all my returns on investments were as solid as my decision to take your course. Thank you to Dr. Mason and Crown Medical "

"Thanks for the class. As a Physician Assistant I can't believe I didn't take it before. It was 100% better than I thought, not only because of the presentations and materials but the didactics as well, you can tell the experience the professor has"

"The only regret I have is not bringing my staff with me to the course, But now since everybody is trained, I can go on vacation and relax" www. CopaVin . com

Web Site www.CopaVin .Com

