LBCC Student Email Support

Student Tutorial

PRESENTED BY
THE STUDENT TECHNOLOGY HELP DESK (STHD)

WWW.LBCC.EDU/STHD





Objectives

From this tutorial, you will learn:

- 1) How to access your LBCC student email account via Office 365 and locate your LBCC email address.
- 2) How to forward your LBCC email account to a personal account (optional).
- 3) How to update your preferred email address in the Student Viking System to receive all LBCC communications in your LBCC account (optional).



LBCC Student Email Accounts

- As an active LBCC student, you have access to an LBCC student email account.
- Your email address will come in this format: (first initial)(lastname)(series of numbers)@student.lbcc.edu.

For example, Ole Viking's email address would be something like this: oviking123@student.lbcc.edu

Important

Once you graduate, transfer, or if you take a break from the college, you will no longer have access to your LBCC student email account. It is highly recommended that you backup any important messages.



Student Technology Help Desk (STHD)

Select an Option:



Access Office 365 LBCC student email account & locate your LBCC student email address.



Forward O365 email to a personal account.

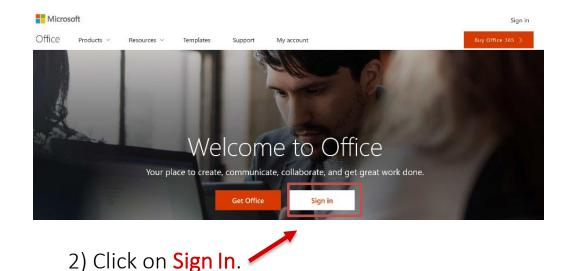


Change preferred email account in the Viking System to receive all LBCC messages (Canvas, LBCC announcements, etc.)



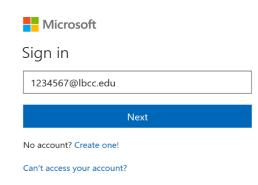
How to Access Office 365 Account

1) Go to <u>www.office.com</u>, you should see the following screen:



3) Your sign in email for Office 365 is in the this format VikingID@lbcc.edu. Ex: 0123456@lbcc.edu

Note that this is <u>different</u> from your actual LBCC student email address.

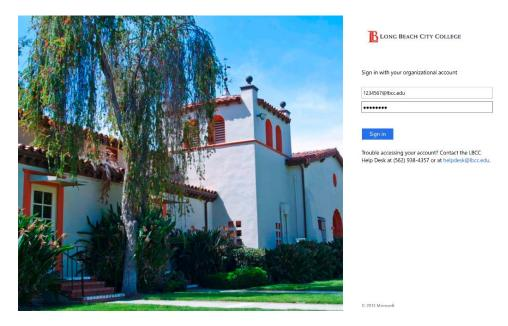


4) Click next.



How to Access 0365 Account

5) You will be redirected to our webpage which should look like this:



6) Type your Viking password and click **Sign In**.

7) You will see the next window:



8) You can choose whether or not you want to stay signed in.



How to Access 0365 Account

9) Congratulations! You have just logged into your Office 365 account!



From here you can check your emails (click on Mail), and even use the Web Version of the Office 365 suite (which is limited in options compared to the full desktop version).



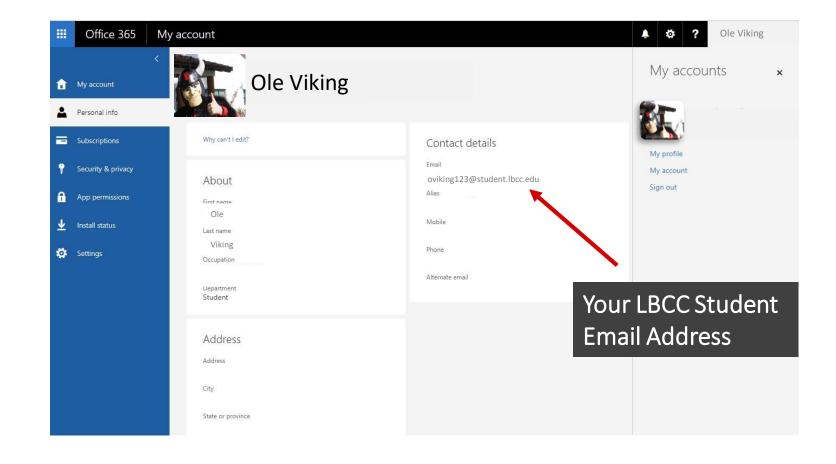
Your LBCC Student Email Address

Student Technology Help Desk (STHD)

You can view your LBCC student email address in Office 365 by clicking on your name in the upper right corner.

Then select **My Account** in the drop down menu.

Then click **Personal Info** on the left menu.



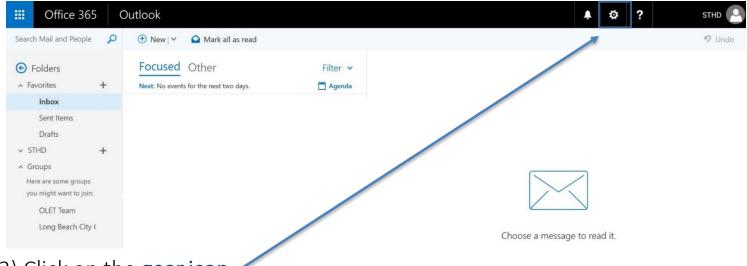


Forward LBCC Emails to your Personal Account

Some students prefer to have all email accounts forward to one personal account.

If you want your LBCC student email account to forward to your personal account, you may follow these directions.

1) From the main **Mail** page:



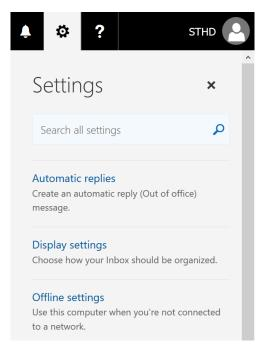
2) Click on the **gear icon**



How to Forward Emails

Student Technology Help Desk (STHD)

3) The following sidebar will appear:



4) Scroll down until you see "Your app settings"

People

Offline settings
Use this computer when you're not connected to a network.

Manage add-ins
Turn add-ins from your favorite app vendors on and off.

Manage connectors
Connect Outlook to your favorite services.

Manage connectors
Connect Outlook to your favorite services.

Theme
Default theme
Notifications
On
Your app settings
Office 365
Mail
Calendar

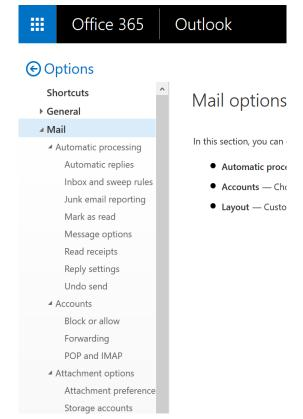


How to Forward Emails

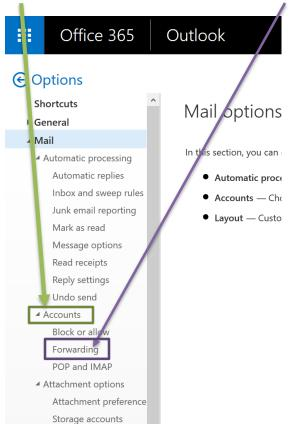
Student Technology Help Desk (STHD)

5) The **Options** sidebar will appear in the

left side:



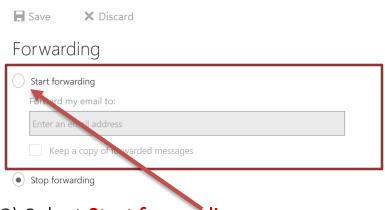
6) Click on "Accounts" and then on Forwarding:





How to Forward Emails

7) Forwarding options will appear in the middle of the screen:



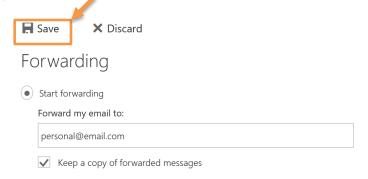
8) Select Start forwarding.



9) Input your personal email account:



Optional: You can choose whether or not you want to keep a copy of the emails in your O365 account. 10) Click Save.



Congratulations! You have setup forwarding successfully!



Student Technology Help Desk (STHD)

How to Change Preferred Email

Log in to the <u>Viking Student System</u>:



Viking Student System

System is available from 6am to 2am daily.

Please enter your user id and password:
Note: your Viking ID is your User ID . If you don't know your Password , click here to reset it. Please refer to the Help Guides for additional information.
User ID:
Password:
By logging into this website, I agree to abide by the standards set in Policy 6006 and Administrative Regulation 6006 for the duration of my employment and/or enrollment.
Sign In

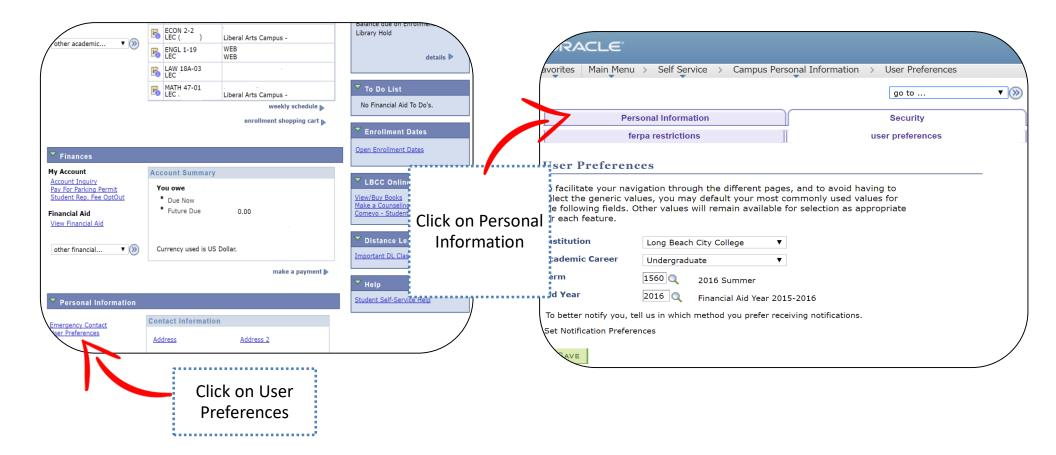
Once log in you will see your important information on the screen:

nportant Dates					
Priority Appoint	nent				
Appt Term: Start Date:	1595	2018 Spring Appt Start Time:	11:00AM	Appt Number: Appt End Date:	0108 12/11/2017
Refund Deadline	s: Spring				
16 Weeks: 12 Weeks:	02/18/20		02/11/2018 04/15/2018	Less Than 5 Wk	s-1st DayOfClass
STHD's Stud		ter			
▼ Academics		Deadlines 🕞 U	RL		SEARCH FOR CLASSES
Plan Enroll My Academics	~ ≫	This Week's Schedule Class Office LEC (00365) CLEC (04254)	WEB WEB WEB WEB	v schedule >	▼ Holds No Holds. ▼ To Do List No Financial Aid To Do's.
▼ Finances			enrollment sho	opping cart ▶	© Enrollment Dates Open Enrollment Dates
My Account Account Inquiry Pay For Parking Per Student Rep. Fee O	mit ptOut	i You have no o time.	outstanding charg	es at this	▼ LBCC Online Services View/Buy Books Make a Counseling Appointment
Financial Aid View Financial Aid			make	a payment ⊳	Comevo - Student Orientation Distance Learning Center
other financial	~ (3)				Important DL Class Information
Personal Info	rmation				▼ Help
Emergency Contact User Preferences		Contact Information Address	Address 2		Student Self-Service Help
other personal	~ >	Long Beach, CA Phone	Email		



Email Preference Change

Student Technology Help Desk (STHD)

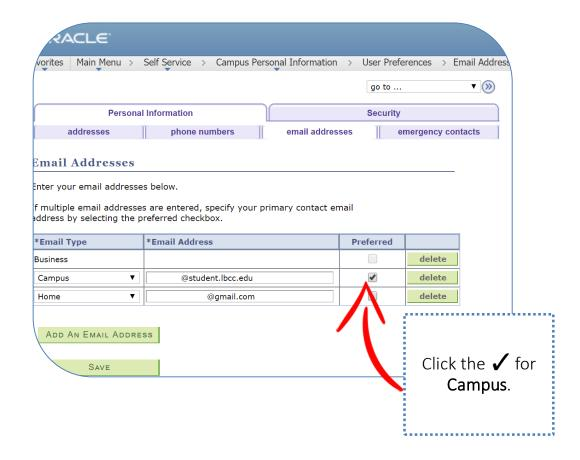




Email Preference Change

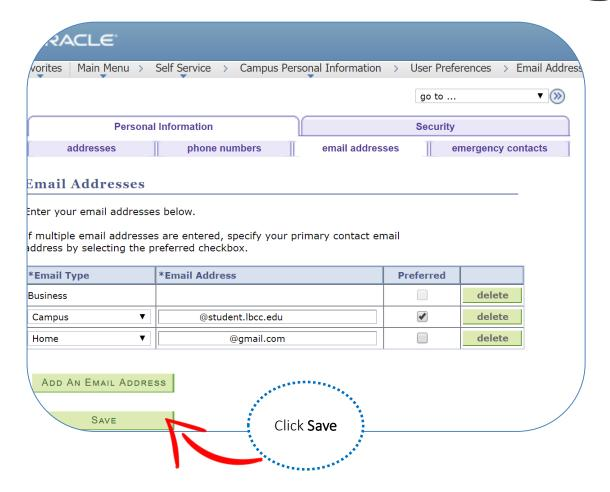
Student Technology Help Desk (STHD)

RACLE"	
vorites Main Menu	> Self Service > Campus Personal Information > User Preferences
	go to ▼ 🔊
Perso	onal Information Security
addresses	phone numbers email addresses emergency contacts
Addresses View, add, change or o	
Address Type	Address
Home	edit
ADD A NEW ADDR	ESS
Personal Information Addresses Phone Num to	Security nbers Email Addresses Emergency Contacts Click on Email Addresses





Email Preference Change



Congratulations! You have now saved your LBCC student email address as your preferred account.

Important Reminder: You have access to your LBCC student email account while you are an active student at LBCC. It is best to back up important messages.