## Co-Teaching and Collaboration for Teachers of ELLs



Coordinator's Networking Meeting
Western Suffolk BOCES Conference Center
June 12, 2014

### **Co-teaching Quick Write**

What is your **definition** of co-teaching? What do you see as your **role** in co-teaching? **Co-teaching** What does co-teaching **not** look like? What does co-teaching look like?

Long Island RBE-RN - June 2014

#### So, What Should Co-teachers Do?



http://www.youtube.com/watch?v=fYYb6Eur3\_M

### **General Definition of Co-Teaching**

- Two teachers collaborate to deliver instruction.
- Likely originated to address "least restrictive environment" in Special Education
- Many definitions of co-teaching exist depending on:
  - the purpose of the collaboration; and
  - the context of the instruction.
- There is limited information and data available on successful co-teaching models for English Language Learners.

# Definition of Co-teaching in an ESL Program

In ESL programs co-teaching can be characterized as a *unique collaboration* between a general education or content teacher and the English as a Second Language teacher to:

- co-plan, co-deliver, and individualize instruction for all students in a class;
- work together creatively to accommodate the language proficiencies, cultural diversity and educational backgrounds of the students in the class;
- overcome instructional challenges constructively.

## Co-teaching for ELLs is Not...

- One teacher planning and delivering all instruction
- Just an extra set of hands (a.k.a., the glorified teacher's aide) in the room
- An ESL teacher only working with ELLs while the general education teacher only works with non-ELLs
- An ESL teacher working with a small group of ELLs apart from general class
- The same as a Special Education "inclusion" class utilizing paraprofessionals

## Components of a Successful Co-teaching Model – Planning & Administration

- Full administrative support and collaboration at the district and building levels
- Professional Development provided to all teachers and administrators in the model
- Voluntary partnerships supported by administration
- Establishment of common expectations
- Shared accountability for outcomes

Martinsen Holt, N. (2004). *Pull-out to collaboration: Becoming an effective ESL co-teacher* (Unpublished master's thesis). Hamline University, Saint Paul, MN.

Retreived from: http://www.hamline.edu/WorkArea/DownloadAsset.aspx?id=2147490909

### Components of a Successful Co-teaching Model - Implementation

- "Sacred" shared planning time
- Shared delivery of instruction
- Mutual responsibility and ownership of class
- Style of Co-teaching is dynamic, adapting as necessary based on content delivered and student needs

Martinsen Holt, N. (2004). *Pull-out to collaboration: Becoming an effective ESL co-teacher* (Unpublished master's thesis). Hamline University, Saint Paul, MN.

Retreived from: <a href="http://www.hamline.edu/WorkArea/DownloadAsset.aspx?id=2147490909">http://www.hamline.edu/WorkArea/DownloadAsset.aspx?id=2147490909</a>

## Role of the Administrator of a Co-Teaching Model

- Careful selection of partner teachers
- Frequent communication and collaboration with building principals
- Providing appropriate training for all teachers involved in the model
- Facilitating planning and scheduling
- Providing adequate resources to ensure successful implementation

Hendrickson, D. (2011). ESL and mainstream co-teaching practices in one elementary school (Unpublished master's thesis). Hamline University, St. Paul, MN.

Retrieved from: <a href="http://www.hamline.edu/WorkArea/DownloadAsset.aspx?id=2147516348">http://www.hamline.edu/WorkArea/DownloadAsset.aspx?id=2147516348</a>

## **Administrative Challenges**

- Identifying the specific needs of each school
- Developing a common understanding with building principals of the goals and expectations of the model
- Offering appropriate support for teachers willing to take on co-teaching challenges
- Establishing a sense of priority for ELL programs and successful implementation of the co-teaching model
- Encouraging teacher leadership roles

These points can be especially challenging when the administrator for ELL programs carries multiple roles/titles and is not continually present in the building.

Dove, M., & Honigsfeld, A. (2010). ESL coteaching and collaboration: Opportunities to develop teacher leadership and enhance student learning. TESOL Journal, 1(1), 3-22. http://dx.doi.org/ 10.5054/tj.2010.214879

#### Whole Class Instruction

- Team Teaching
- One Lead Teacher, One Teacher Assesses
- One Lead Teacher, One "Teaching on Purpose"

#### **Small Group Instruction**

- Station Teaching (akin to "Centers" in Elementary classrooms)
- Alternative Teaching
- Parallel Teaching
- Re-Teaching

Martinsen Holt, N. (2004). *Pull-out to collaboration: Becoming an effective ESL co-teacher* (Unpublished master's thesis). Hamline University, Saint Paul, MN.


Retreived from: http://www.hamline.edu/WorkArea/DownloadAsset.aspx?id=2147490909

Honigsfeld, A., & Dove, M. (2008). Co-teaching in the ESL classroom. *Delta Kappa Gamma Bulletin*,74(2), 8-14. Retrieved from http://www.nystesol.org/region/ArticleStudy\_Co-teaching.pdf

#### **Team Teaching**

https://www.youtube.com/watch?v=DQxzFWyrJp8


- One heterogeneous group of students
- Both teachers instruct all students together
- Teachers often "tag-team" content-area instruction
- Requires high levels of planning and mutual trust



One Lead Teacher, One Assesses (or observes)


http://www.youtube.com/watch?v=6llQCG8QhBE

- One heterogeneous group of students
- One teacher takes the lead delivering instruction
- Second teacher circulates the room, recording formative assessment data (e.g., checklists, anecdotal records, etc.)
- Second teacher may also take notes on which activities were successful for particular students or caused confusion.
- Teachers may switch roles during the lesson.



#### One Lead Teacher, One "Teaching on Purpose"

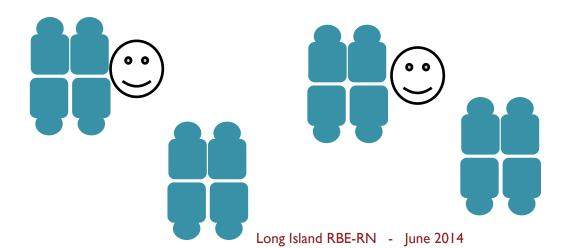
- One heterogeneous group of students
- Lead teacher delivers whole class instruction
- Second teacher purposefully provides individualized instruction, mini-lessons or conferences for individuals or small groups
- Teachers switch roles throughout the lesson



#### Station Teaching (akin to "Centers")

http://www.youtube.com/watch?v=rj9bMITadec http://www.youtube.com/watch?v=DkY2D-f3JNo

- Two or more groups of students
- Teachers divide the class into smaller groups
- Each teacher delivers a portion of the content to small groups
- Groups rotate and may work on small group assignments or independently between sessions with each teacher



### **Alternative Teaching**

http://www.youtube.com/watch?v=Q-xEPmd72RI&list=PLC48606E839AFCBED&index=8

- Two groups of students
- One teacher leads whole group instruction
- Second teacher works with a small group on a preidentified focus area
- Can help build background knowledge
- May be disruptive or noisy

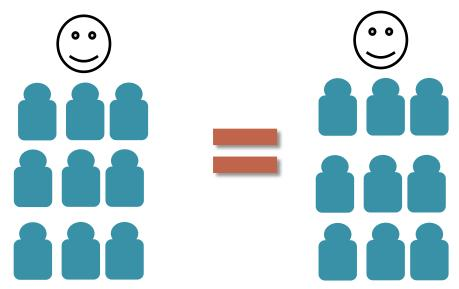






#### **Parallel Teaching**

- Two heterogeneous equal groups of students
- Each teacher instructs one group covering the same content
- Provides additional opportunities for student interaction and monitoring of student learning



#### **Re-Teach Teaching**

- Two semi-equal groups of students grouped according to their needs
- One teacher reinforces concepts, previously learned skills to students not ready to move on
- Second teacher teaches alternative material or enrichment to those who are ready to move on
- Group assignment is flexible and temporary



# Most Effective (but least commonly observed) Model of Co-Teaching

- Team Teaching
  - Teacher A & B co-lead instruction
  - Teacher A & B are seen as equals by all students in the class
  - Teacher A& B share the responsibility and have time to plan and develop appropriate materials, supports and scaffolds for ELLs, struggling learners and higher achieving students

In this model, the teachers are equals and students benefit by having two instructional professionals in the classroom.

# Least Effective (but most commonly observed) Model of Co-Teaching

- One Lead Teacher, One Assisting Teacher (a.k.a. One Teach, One Drift)
  - Teacher A always leads the instruction
  - Teacher B circulates and assists students or focuses on assisting a specific group of students

In this model, the teachers are not seen as equals and minimizes the advantage of having two instructional professionals in the classroom.

## Planning in an Co-Teaching Model for ELLs

- Shared or common planning time is essential to the success of the model
- Brief "coincidental" or passing hallway conversations are not adequate for effective collaborative planning
- Collaboration must include sharing:
  - expertise, knowledge and skills
  - equipment and material
  - strategies
  - time
  - physical space

# Supporting Teachers' Planning in a Co-Teaching Model

- Expectations for planning and sharing of all resources must be set early and reinforced periodically
- Teachers may have to be guided or coached during the beginning stages of co-teaching
- Each teacher brings knowledge and their own unique instructional style to the partnership
- Uniform planning templates and collaboration logs help set and reinforce expectations



### **Weekly Planning Template** a.k.a. - The "Big Picture"

Co-Teaching Weekly Planning Template

	Co-Teaching Weekly Planning Template					
Day/Date	Content Objective (including CCLS Anchor Standard)	Co-teaching model(s)/technique(s) (Identify specific roles of each teacher)	Materials & learning aids needed. Who is responsible for supplying materials, aids, etc?	Activities	Evaluation & Assessment Adaptations, Accommodations	Post-Lesson Evaluation and Debrief
Mon.	Content Objective (induding CCLS Anchor Standard)					
	Language Objective (including CCLS Anchor Standard)					
Tue.	Content Objective (including CCLS Anchor Standard)		1			
	Language Objective (including CCLS Anchor Standard)					
Wed.	Content Objective (including CCLS Anchor Standard)					
	Language Objective (induding CCLS Anchor Standard)					
Thur.	Content Objective (including CCLS Anchor Standard)					
	Language Objective (induding CCLS Anchor Standard)					
Fri.	Content Objective (including CCLS Anchor Standard)					
	Language Objective (induding CCLS Anchor Standard)					



Co-Te	aching	Daily	Lesson	Planning	Template
CO-10	caciiiiie	Dally	LESSUII	riallilli	reminiate

Day/Date	Content Objective (including CCLS Anchor Standard)	Language Objective (including CCLS Anchor Standard)	Co-teaching model(s)/technique(s)

Learner Activities	Content Teacher	ESL Teacher
Including Language and Content Accommodations)	Role/Activities	Role/Activities

Assessment/Evaluation (Include Accommodations for Language Proficiencies)	Notes on Individual Students

Adapted by Long Island RBE-RN from:

<u>Honigsfeld</u>, A., & Dove, M. (2008). Co-teaching in the ESL classroom. Delta Kappa Gamma Bulletin, 74(2), 8-14. Retrieved from http://www.nystesol.org/region/ArticleStudy\_Co-teaching.pdf

### **Next Steps**

- Self Assessment Tools
  - Collaborative Planning Logs

Date	Collaborative Activity	Successes	Challenges

Reflective Logs after Instruction

Date	What worked today:	What we could improve:

## Co-teaching exemplars

ESOL Collaborative Team Teaching (High School Social Studies)
Teachers and students discuss their experiences with co-teaching.

- Part 1: <a href="https://www.youtube.com/watch?v=DOJSD5MGy4l">https://www.youtube.com/watch?v=DOJSD5MGy4l</a>
- Part 2: <a href="https://www.youtube.com/watch?v=gvS3\_6FZ1As">https://www.youtube.com/watch?v=gvS3\_6FZ1As</a>

Successful Co-teaching: Keys to Team Development (Part 1 of 3) (Brooklyn Preparatory High School)

- Part 1: <a href="https://www.youtube.com/watch?v=r5kxv69N-MY">https://www.youtube.com/watch?v=r5kxv69N-MY</a>
- Part 2: <a href="https://www.youtube.com/watch?v=xX90BsHCTyk">https://www.youtube.com/watch?v=xX90BsHCTyk</a>
- Part 3: <a href="https://www.youtube.com/watch?v=jY-rH4izoUl">https://www.youtube.com/watch?v=jY-rH4izoUl</a>

#### Compilation of Co-teaching models

http://www.youtube.com/watch?v=6llQCG8QhBE

Co Teaching for English Language Learners in NYC (Teachers explain their implementation and experiences with the model.)

https://www.youtube.com/watch?v=D7IfQ8oYPBA

### References

- Dove, M., & Honigsfeld, A. (2010). ESL coteaching and collaboration:
   Opportunities to develop teacher leadership and enhance student learning.
   TESOL Journal, 1(1), 3-22. <a href="http://dx.doi.org/10.5054/tj.2010.214879">http://dx.doi.org/10.5054/tj.2010.214879</a>
- Hendrickson, D. (2011). ESL and mainstream co-teaching practices in one elementary school (Unpublished master's thesis). Hamline University, St. Paul, MN. Retrieved from: http://www.hamline.edu/WorkArea/DownloadAsset.aspx?id=2147516348
- Honigsfeld, A., & Dove, M. (2008). Co-teaching in the ESL classroom. Delta Kappa Gamma Bulletin,74(2), 8-14. Retrieved from http://publication.dkg.org/dsweb/Get/Rendition-891/2008%20Winter.pdf#page=8
- Martinsen Holt, N. (2004). Pull-out to collaboration: Becoming an effective ESL co-teacher (Unpublished master's thesis). Hamline University, Saint Paul, MN. Retreived from:

http://www.hamline.edu/WorkArea/DownloadAsset.aspx?id=2147490909