

# Installation



**MDBG Chinese Reader** for Windows PCs

Version 8

### Hello

#### Welcome to MDBG Chinese Reader.



Point to Chinese text. Listen, read and learn Chinese effortlessly **as you use it**. The MDBG Chinese Reader's popup window shows the meaning in English. Enlarged Chinese (simplified and traditional) shows see stroke details. Phonetics (Pinyin and Bopomofo) help you to start pronouncing words accurately.

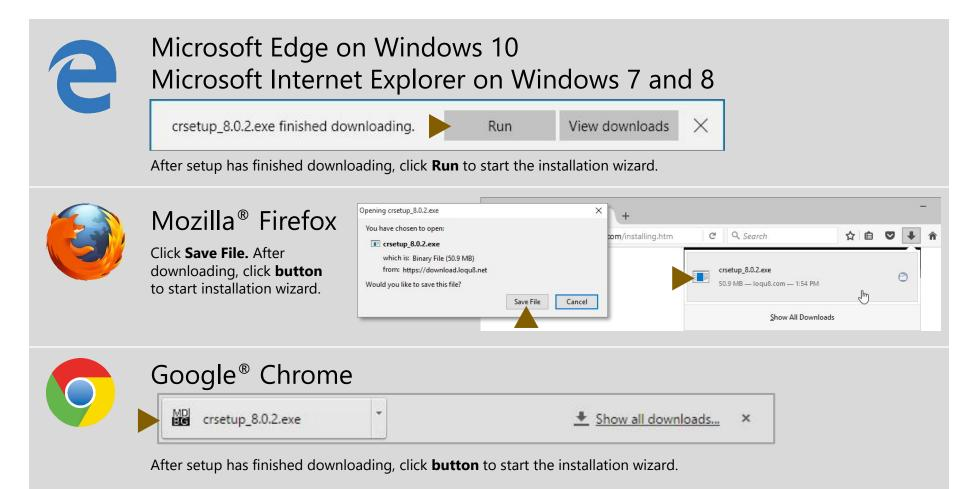
MDBG Chinese Reader Version 8 now offers premium voices for both Mandarin and Cantonese. Premium dictionaries provide specialized content tailored for medical, scientific, engineering and technology fields. Our all-new Settings tool give you complete control over your learning experience—even saving voice files for later review on your Windows system or mobile devices. Experience our most comprehensive Chinese-English dictionary. From the Main window, **Lookup** any word using English, Chinese, Pinyin or any combination from the standard 113,000+ entry dictionary, any premium dictionary or your own personal dictionaries.

welcome		Q
🚖  Term	Pinyin / Definition	10
◎不用谢[謝]	<ul> <li>bù yòng xiè</li> <li>You're welcome @ Don't mention it</li> </ul>	
☆欢迎页[歡-頁]	huān yíng yè     welcome page	
☆内迎香[内]	nèi ying xiāng     Inner Welcome Fragrance	
o L m 🛪	<ul> <li>shàng ving viậng</li> </ul>	1

### Download

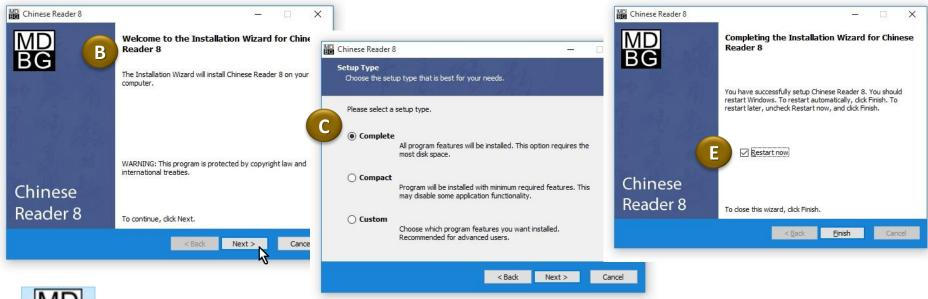
#### Save and run to install MDBG Chinese Reader.

#### Download the latest MDBG Chinese Reader software from http://mdbg.loqu8.com/download.htm



## Install

#### Setup MDBG Chinese Reader for your Windows PC.





#### System Requirements

- ✓ Microsoft® Windows 10/8 (desktop), 7 or Vista
- ✓ Microsoft .NET 4.5
- $\checkmark$  Mouse or equivalent

Run MDBG Chinese Reader setup:

- A. Click **Run** or **double-click** CRSETUP\_8.EXE (depending on your browser)
- B. At the Welcome screen, click Next
- C. At the Setup Type, choose from Complete, Compact or Custom installation
- D. Follow the on-screen instructions
- E. After installation is completed, restart your computer

### Options

#### Install only the capabilities you want or need.

Custom Setup Choose the program fea	tures you would like to install.		
V X Unified Chines X AR PL X AR PL V Premium Chine Premium Chine X Premium Premium	New Sung Jkai	tailed. Feature Description Recommended. These Unicoc TrueType fonts contain both traditional and simplified form Chinese. Tuned for sharp, cr characters on most displays.	ns of isp
	Chinese Reader 8 Custom Setup Choose the program fe	atures you would like to install.	- D B
	V V Unified Chine X AR PL X AR PL V Premium Chir Premium Chir Premi	. New Sung . Ukai nese Voices	nstalled. Feature Description Female voice developed from Cantonese speaker from Hong Kong
		Will be installed on local ha	and drive

MDBG Chinese Reader includes a powerful wizard that gives you several options during installation.

- A. Complete (recommended)
- B. Compact
- C. Custom

The Custom option allows you to choose exactly which items will be installed. Re-run the wizard to add or remove any items.

- Unified Chinese fonts
- Premium Chinese voices

After installation, **restart** your computer. By default, Chinese Reader starts automatically; you may change this in the Settings.

**Tip** For Professional and Ultimate Edition users, see mdbg.loqu8.com/resources.htm to install your included premium dictionaries.

**Tip** After installation, you may change (add or remove accessories) from the Windows Control Panel by re-running the Installation Wizard. See Uninstall section of this guide.

### Enable Browsers

Add LiveScan<sup>™</sup> support for your web browsers.



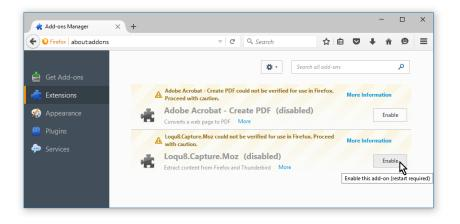
### Microsoft Edge on Windows 10 Microsoft Internet Explorer 11 on Windows 7 and 8

No extensions. LiveScan<sup>™</sup> is not supported



#### Mozilla Firefox

Open Add-ons > Extensions and click **Enable** for Loqu8.Capture.Moz. You will need to restart Firefox



### Enable Chrome Extension

Add LiveScan<sup>™</sup> support to Google Chrome.

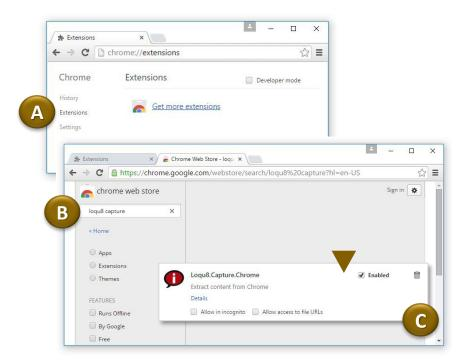


### Google Chrome

You will need to download and enable the capture extension for Google Chrome. From Chrome, open Settings

- A. In Extensions, click Get more extensions
- B. In the Chrome Web Store, search for loqu8 capture
- C. Follow the on-screen instructions and enable the Loqu8.Capture.Chrome extension

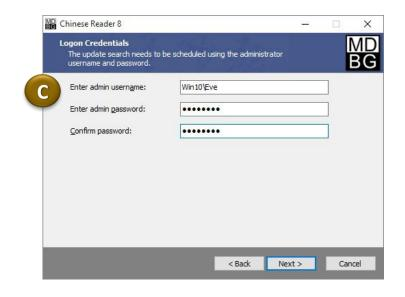
→ C 🗋 mdbg.loqu8.com/fea	ature.index	.htm		☆
MD BG The offline dictionary for Window	New tab New windo New incog	ow nito windo		Ctrl+T Ctrl+N hift+N
Overview Features	History Downloads Bookmarks			Ctrl+J
Feature Index	Zoom	- 1	00% +	53
Browse all the features of	Print Find More tools			Ctrl+P Ctrl+F
	Edit	Cut	Сору	Paste
Understand and learn Chine Traditional learning programs th younger children, but adults lear	Settings Help Exit		Ctrl+S	hift+Q



### Enable Update

#### Keep your software up to date with the latest enhancements.

Chinese Reader 8	- <u>×</u>	
	Welcome to the Installation Wizard for Chinese Reader 8 Updates	
be	This wizard helps you set up to automatically deliver important updates for Chinese Reader 8 to your computer, using your Internet connection.	
	Chinese Reader 8 —	×
	Notification Settings The Installation Wizard can find the updates you need for Chinese Reader 8 and deliver them directly to your computer.	MD BG
Chinasa B	Keep my computer up to date. Check for updates:	
Chinese 🥌	Every Monday v at 1:00 PM v	
Reader 8	Settings	
	Notify me before downloading any updates and notify me again before in	
	<ul> <li>Download the updates automatically and notify me when they are ready to be installed</li> </ul>	
	$\bigcirc$ Automatically download the updates, and install them	
	< Back Next > Car	ncel




After installing MDBG Chinese Reader and restarting your computer, you'll be prompted to install the Chinese Reader Update utility:

- A. At the Welcome screen, click Next
- B. At Notification Settings, choose when the utility should check for updates and install them
- C. Enter your user name and password
- D. Click Next and follow the on-screen instructions

### Start

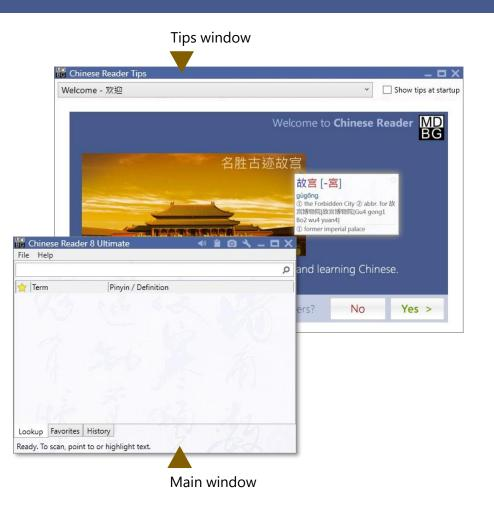
#### Let's begin understanding and learning Chinese.



From Start menu, choose MDBG Chinese Reader

A. Start MDBG Chinese Reader by double-clicking the program icon on your Windows desktop or choosing it from the Windows Start menu.

B. Initially the program will start with both the Main and Tips windows.



### License Manager

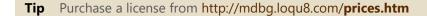
Using your license key to activate your software.

File	Help			
🖈   '		Guides Support Tips	ition	Q
		Send feedback		
		Schedule updates Check for updates		
Α		License Manager		
-		License Agreement		
		About		
L	1.6	2 3	12 M	
Look	up F	avorites History		
Ready	. To s	can, point to or copy text.		

CR8PVW-ABC1234 Ctrl C Vour license has expired and performance may be reduced. Enter license key, To extend your trial, enter your email address: Unregistered (-1 days left). Help Buy Submit Skip More • To activate your software:

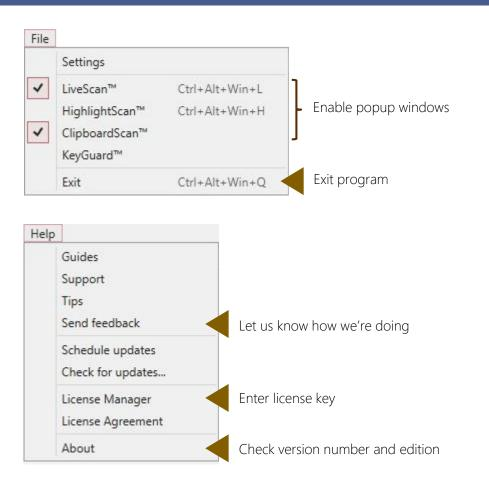
- A. From the Chinese Reader main window, choose Help > License Manager
- B. From your MDBG License Key email\*, highlight and copy (Ctrl+C) the key
- C. In the License Manager, click and paste (Ctrl+V) the license key
- D. After your license is activated, press Continue

\*If you **do not** have an email from keys@loqu8.com: From Help > **License Manager**, click in the box and enter your email address



### Main Window

#### Get to know MDBG Chinese Reader.





# Highlight

#### Select Chinese text to popup the **HighlightScan™** window.



**Select** a range of Chinese text and the HighlightScan window help you read and understand the selected text:

**A.** Auto-translation is a rough translation of the text using Google or Microsoft Bing services

**B.** RubyDefs<sup>™</sup> adds an annotation (rubytext) to provide the most common definition for each word or phrase. Hover your mouse to see alternate meanings in the detail panel (bottom)

**C.** Pinyin shows phonetics for pronouncing the word(s) in Mandarin

**D.** The bottom panel displays details for each word or phrase chosen from the top reading and translation panel.

### Copy Select and copy Chinese text and understand with ClipboardScan<sup>™</sup> window.



#### Select and copy using

- Ctrl+C or
- Edit > Copy



and the ClipboardScan window will open. Just like the HighlightScan window, the top panel lets you focus on reading and understanding the text you copied:

**A.** Auto-translation is a rough translation of the text using Google or Microsoft Bing services

**B.** RubyDefs<sup>™</sup> adds an annotation (rubytext) to provide the most common definition for each word or phrase. Hover your mouse to see alternate meanings in the detail panel (bottom)

**C.** Pinyin shows phonetics for pronouncing the word(s) in Mandarin

**D.** The bottom panel displays details for each word or phrase chosen from the top reading and translation panel.

### Find

#### Lookup the most popular 113,000+ Chinese words, names and phrases.

🔡 Chinese Reader 8 Ul	timate 🔹 🔹 🖻 🔿 🔧 🗕 🗖 🗙
File Help	
shanghai airport	Q
🗙  Term	Pinyin / Definition
☆虹桥 [-橋]	<ul> <li>hóng qiáo</li> <li>Hongqiao, the name of numerous entities, notably a major airport in Shanghai, and a district in Tianjin</li> </ul>
☆ 虹桥机场 [−橋機場]	<ul> <li>hóng qiáo jī chăng</li> <li>① Hongqiao Airport (Shanghai)</li> </ul>
* 浦东机场 [-東機場]	<ul> <li>pů döng jī chăng</li> <li>Pudong Airport (Shanghai)</li> </ul>
Lookup Favorites Histor 3 found	y

Lookup, Favorites and History tabs

From the main window, **Lookup** any word or phrase from CC-CEDICT, the world's most popular Chinese-English translation dictionary.

Use

- English
- Chinese characters (simplified or traditional)
- Pinyin (with or without tone numbers)

and MDBG Chinese Reader displays all the matching entries from its built-in Chinese-English dictionary. That's ideal for situations where the Internet connection is slow or not available.

### Discover

#### Using right-click menu to explore and understand Chinese.



operate yùn yíng 运营	ability cái	is shi 是	e-commerce diàn shăng 申商	system victory of core zhì shèng de hé xīn 告旧 胜 的 核心				zhỉ shèng de hé		8	
_L ->-	E de			Lookup Ctrl+Alt+L							
电向	[霍	<u>[</u> _]	N	Breakd	own		Ctrl	+Alt+B			
	n shār nmerce	27.0	nline b		nce	s	Ctrl	+Alt+N +Alt+C	•		
				Add to	History e from H		5				
				Word					,		
				Export			Ctrl	+Alt+X			

To explore options for interacting with the Chinese text, **rightclick** inside the window:

- Lookup matching words and phrases from the dictionary
- **Breakdown** compound words and phrases into its components
- WebTranslate<sup>™</sup> explains words through Google<sup>®</sup> and Microsoft<sup>®</sup> Bing translations services
- Search for web, news, images, videos and music examples
- **Pronounce** the word(s) in Chinese
- **Copy+** adds and formats the word(s) to the clipboard so they can be pasted into Microsoft Word or Excel
- **Copy from...** copies selective details so they can be pasted into another application
- Add to/Remove from Favorites tags/removes the entry for future reference
- Add to/Remove from History tags/removes the entry from history log
- Word opens a dialog box for you to add (or edit) entries in your personal dictionary
- **Export** and saves the entry to a file

### Quick

#### Access popular functions with the toolbar and scan status icon.

#### Scan status icon

oso Ponda	vr 8     +	mato	<b>4</b> 2)	- 0	a	_	
		mate	40				
n <sup>™</sup> ON	v						۶
		Pinyin /	Defini	tion			
	n™ ON htScan™ OI	ln.	In ™ ON htScan™ ON	In n™ ON htScan™ ON	n™ ON htScan™ ON	In ™ ON htScan™ ON	In n™ ON htScan™ ON

The toolbar provides quick access to these functions:

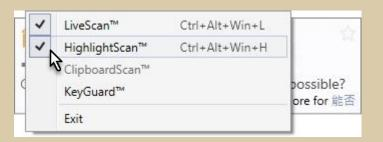
- **Pronounce** the word(s) in Chinese
- **Copy** to the clipboard
- Screenshot saves image of the window
- Settings menu
- **Pin** the window open
- Close window

#### Scan Status



Red: scanning mode is on Gray: scanning mode is off Blue: KeyGuard scanning mode is on

- **Hover**: view status of LiveScan<sup>™</sup>, HighlightScan<sup>™</sup> and ClipboardScan<sup>™</sup>
- Click: toggle scanning on/off
- Right-click: check/un-check scanning mode



Right-click to enable/disable scan modes.

### Choose

#### MDBG Chinese Reader has an edition for everybody and every budget.

	Standard	Dro	Ultimate
	Standard	Pro	For serious learne
	Easily understand Chinese	Powerful learning tool for Chinese	and translators
Understand Chinese instantly		,	
Select Chinese text and see what it means	•	•	•
Dictionary lookup: Chinese, English, Pinyin	•	•	•
MLX Auto-Translate with Google, Microsoft	89 languages <sup>1</sup>	89 languages <sup>1</sup>	89 languages
WebTranslate <sup>™</sup> with Google and Microsoft	•	•	•
RubyDef <sup>™</sup> annotations	•	•	•
Listen and learn Chinese			
New! Click to pronounce	•	٠	•
New! Premium Mandarin voice	1 voice	2 voices	2 voices
New! Premium Cantonese voice	Optional	Optional	1 voice
Auto-Pronounce reads words aloud	•	•	•
Enhanced Pronunciation rate control	•	•	•
Enhanced Adjust pauses between words	•	•	•
New! Save audio files as WAV, MP3 files		•	•
Learn Chinese at your own pace			
Breakdown longer words into components	•	٠	•
New! Show related words in Lookup	•	•	•
Create custom study lists with Copy+	•	•	•
New! Show custom ColorTones <sup>™</sup> or numbers	•	•	•
Review history of recently seen words		•	•
New! Enable hotkeys		•	•
New! Make flashcards with sound for Anki		•	•
Chinese dictionaries			
Create/edit words and definitions		•	•
Create/add custom dictionaries		•	•
Cantonese Chinese-English Slang		● <sup>3</sup>	● <sup>3</sup>
Chinese-German		● <sup>3</sup>	● <sup>3</sup>
Chinese-French		●3	● <sup>3</sup>
New! Premium Chinese Medical-Scientific		Optional	•
New! Premium Chinese Civil Engineering (CE)		Optional	•
New! Premium Chinese Information Tech (IT)		Optional	٠

MDBG has an edition that's just right for you. Choose the free edition or begin a monthly subscription starting at a few dollars (USD) per month.

Not sure which one is right for you?

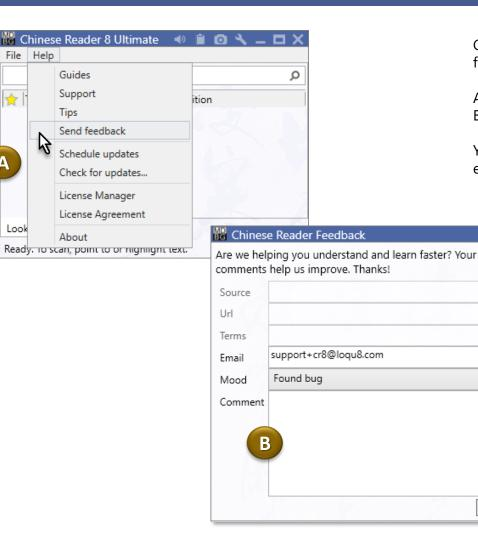
- Our **Standard Edition** is popular for many students and casual learners. With a premium Mandarin voice and AutoPronounce, it supports a wide range of applications at an affordable price.
- University students and business professionals choose the **Professional Edition** for its range of features (more voices, history tracking, audio clips). With powerful customization, you can even create your own dictionary or import others (Cantonese, German, French).
- The **Ultimate Edition** is the tool of choice for professional translators and serious learners. Includes all 3 premium voices (2 Mandarin, 1 Cantonese), all 3 premium dictionaries and copious credits for Auto-Translation with Google.

Best of all, MDBG Chinese Reader works online and **offline**. Whether you're flying at 35,000 feet or in an location with poor Internet connections, count on our built-in Chinese-English dictionary and premium voices to provide instant assistance without a data connection.

All web services subject to third-party availability. <sup>1</sup>Translation credits are used for Google and Bing services; one credit for each character or punctuation. Google Translate supports up to 89 languages, Microsoft Bing Translator supports up to 49 languages. <sup>2</sup>Monthly translation credits included with Standard (10K), Professional (20K) and Ultimate (50K) for the first 24 months; additional translation credits sold separately. <sup>3</sup>Free download for Pro and Ultimate users.

### Contact Us

#### Give feedback or just ask for help.



Get in touch with the MDBG Chinese Reader team. Give feedback on any issue or ask for assistance.

A. From the Main window, click **Help**, then **Send feedback** 

B. Complete the form and click Send

Send

You will receive a response tailored to your configuration and edition (Preview, Free, Standard, Professional or Ultimate).


 $\star$ 

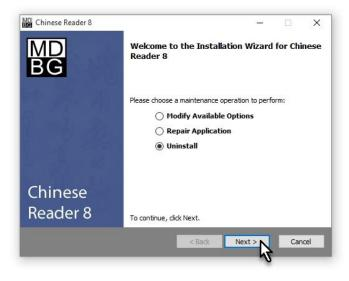
Α

Look

### Uninstall

#### If MDBG Chinese Reader isn't right for you, it's easy to remove.





It's easy to uninstall MDBG Chinese Reader:

- 1. From the Windows Control Panel, choose **MDBG Chinese Reader 8**
- 2. Click Uninstall
- 3. From the Installation Wizard, choose Uninstall and click OK

Thanks for trying MDBG Chinese Reader.

**Tip** After installation, you may change (add or remove accessories). From the Installation Wizard, choose **Modify Available Options** 

**Tip** If MDBG Chinese Reader doesn't seem to run as smoothly as it did when you first installed it, the application may have become damaged. From the Installation Wizard, choose **Repair Application** 



 $\mathbf{R}($ 

 $^{\odot}$  Copyright 2008-2016 MDBG. All rights reserved worldwide. Selected icons designed by Freepik. Rev B2. 16-0224

chinesereader-info@mdbg.net

mdbg.loqu8.com/pricing.htm

mdbg.loqu8.com/support.htm

mdbg.logu8.com

Email

Website

Purchase

Support

http://mdbg.loqu8.com