AutoCAD and Its Applications Advanced

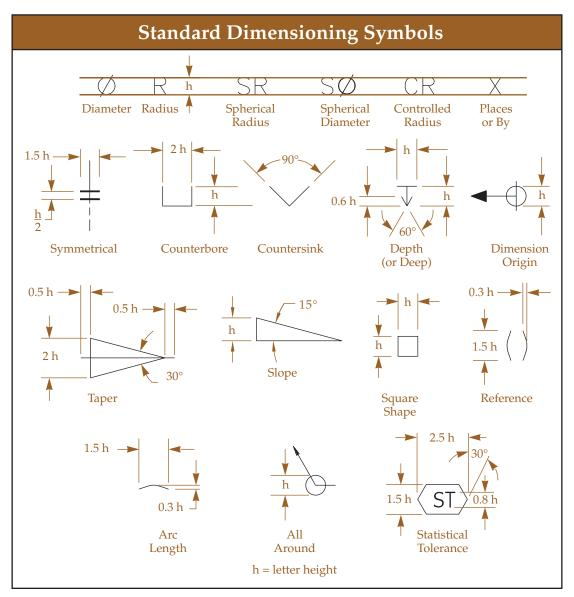
Reference Material

Drafting Symbols

Symbols provide a "common language" for drafters all over the world. However, symbols can be meaningful only if they are created according to the relevant standards or conventions. This document describes and illustrates common dimensioning, GD&T, architectural, piping, and electrical symbols.

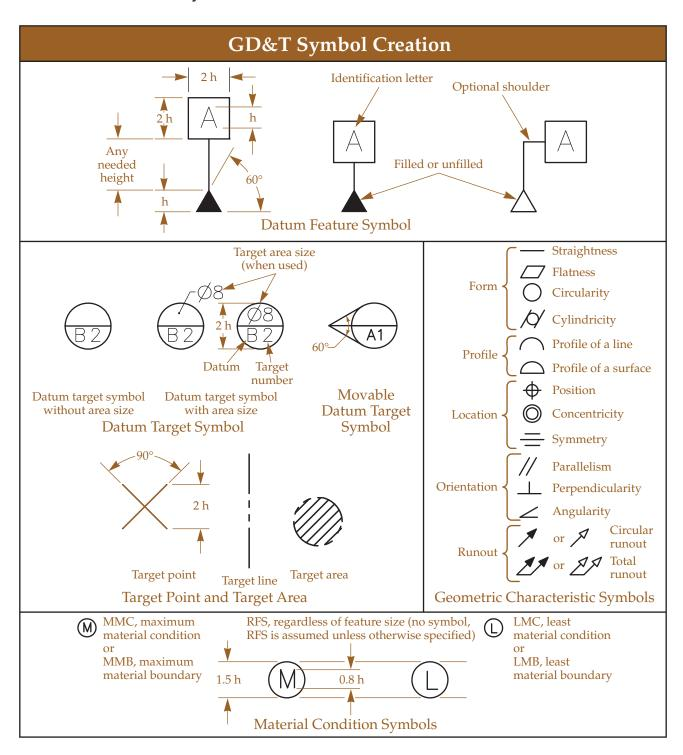
Standard Dimensioning Symbols

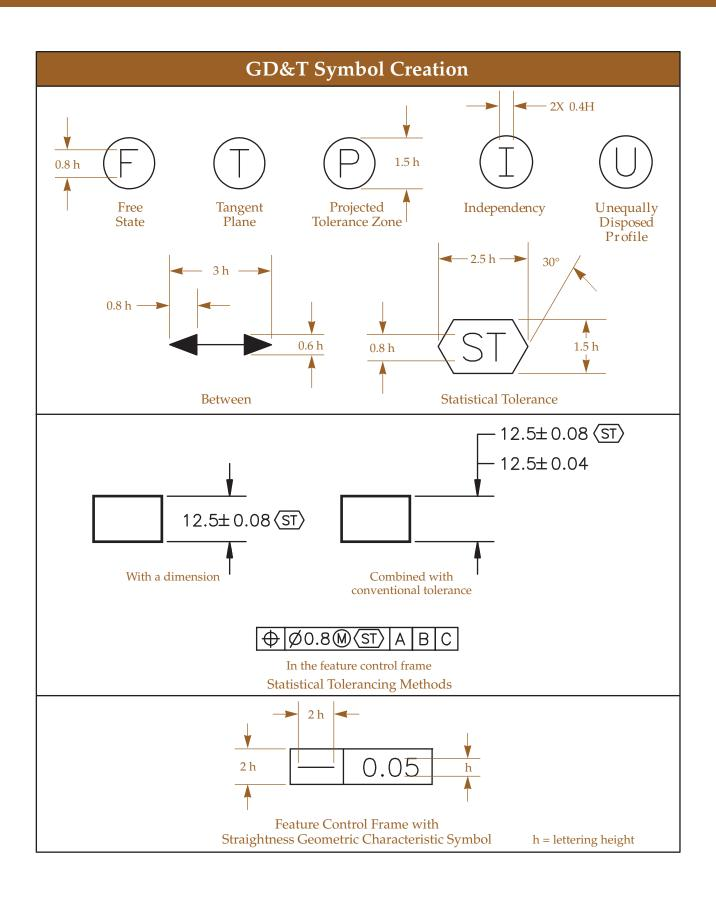
The size of dimensioning symbols varies with text size, but it should be consistent with the height of the text. In the following illustration, h = text height.



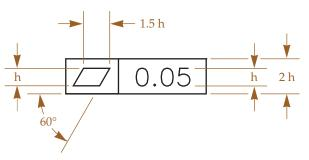
Geometric Dimensioning and Tolerancing Symbols

You can either create your own library of GD&T symbols, or use one of AutoCAD's GD&T fonts to insert the symbols as text. The following tables show how to construct the symbols.

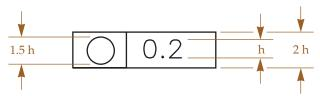




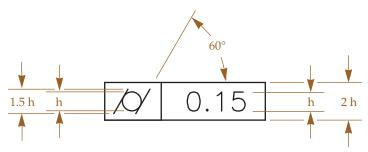
GD&T Symbol Creation



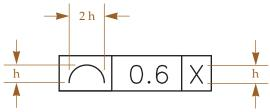
Feature Control Frame with Flatness Geometric Characteristic Symbol



Feature Control Frame with Circularity Geometric Characteristic Symbol

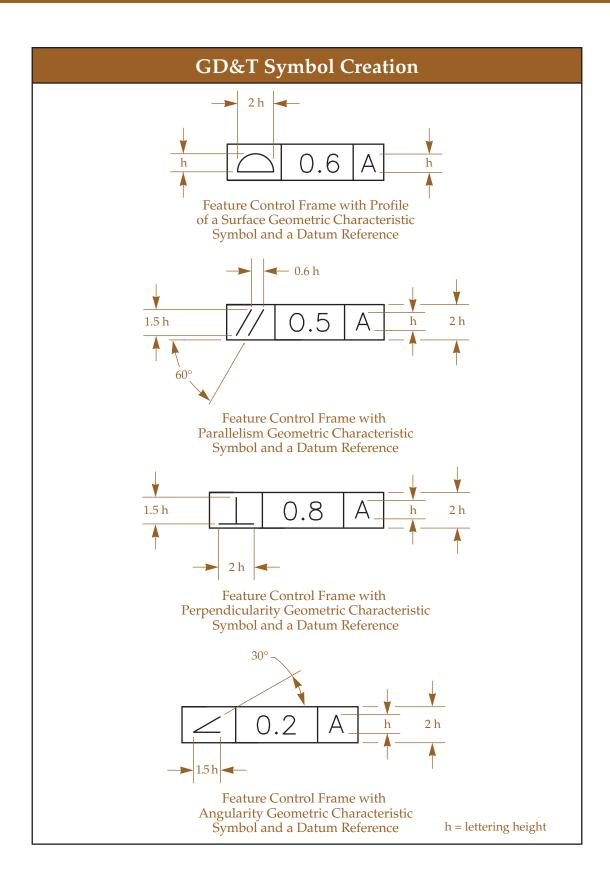


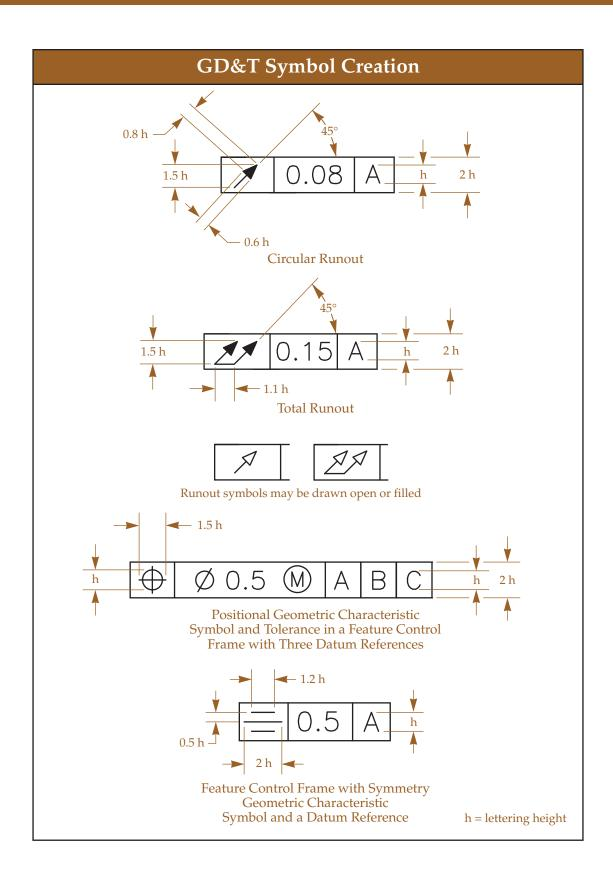
Feature Control Frame with Cylindricity Geometric Characteristic Symbol



Feature Control Frame with Profile of a Line Geometric Characteristic Symbol and a Datum Reference

h = lettering height





To create GD&T symbols as text, create a style using the gdt.shx font. Then use the lowercase alphabet to type the symbols. The following table shows the symbol produced by each lowercase letter.

Lowercase Letter	Symbol Produced			
а				
b	上			
С				
d				
е	0			
f	//			
g	Ø			
h	A			
i	=			
j	+			
k				
I				
m	M			
n	Ø			
0				
р	P			
q	¢.			
r	0			
S	S			
t	27			
u				
V				
W	<u></u>			
Х	$\overline{\mathbf{V}}$			
У				
Z				

Common Architectural Symbols Toilet Water Heater **Exterior Door** Wall Hung Toilet Interior Door Shower Pocket Door Urinal Bifold Door Shower w/Seat Vanity **Bypass Door** Sink Window Lighting Rectangular Vanity Sink Outlet Tub Recessed Lighting Outlet Single Kitchen Sink Wall Lighting Washer/Dryer Outlet → Fluorescent Light Fixture 00 Double Kitchen Sink Single Receptacle 00 Outlet Range Outlet Duplex Convenience Outlet ⊕ Weatherproof Triplex Receptacle Outlet Outlet Thermostat Special Outlet Refrigerator Doorbell Floor Single Receptacle Outlet Fan Hanger Receptacle Floor Duplex Receptacle Outlet Clock Hanger Receptacle Single Pole Switch TV Outlet ↔ 3-Way Switch Conduit

Single Line Piping Symbols							
	Screwed		Buttwelded				
Name	Left Side	Front	Right Side	Left Side	Front	Right Side	
90° Elbow		+	9		-		
45° Elbow	ψ+	\\	4	\$			
Tee	+	+	$ \downarrow $		-	‡	
45° Lateral	(X	-C	→	•	-C-	
Cross	+	+++	+	-	•		
Cap					<u></u>		
Concentric Reducer		4		-	+		
Eccentric Reducer		4	*		-	*	
Union		→ ⊢					
Coupling				ф			

Common Symbols for Electrical Diagrams



Amplifier



Antenna, General



Antenna, Dipole



Antenna, Loop



Battery, Long Line Positive



Multicell Battery

Capacitor, General

Capacitor, Variable



Capacitor, Polarized





Ground





Connectors, Jack and Plug



Engaged Connectors



Triode with Directly Heated Cathode and Envelope Connection to Base Terminal



Pentode Using Elongated Envelope



Twin Triode Using Elongated Envelope



Voltage Regulator, also, Glow Lamp



Phototube



Inductor, Winding, Reactor, General





Adjustable Inductor



Ballast Lamp



Fluorescent, 2-Terminal Lamp



Incandescent Lamp



Microphone



Receiver, Earphone



Resistor, General



Resistor, Adjustable



Resistor, Variable



Transformer, General



Transformer, Magnetic Core



Shielded Transformer, Magnetic Core



Auto-Transformer, Adjustable