


Keystone First

Community HealthChoices

Coverage by Vista Health Plan, an independent licensee of the Blue Cross and Blue Shield Association.



Claims Filing Instructions for Medical Providers

2021

Table of Contents

Claim Filing	4
Claim Mailing Instructions	5
Claim Filing Deadlines	6
Exceptions	6
Refunds for Claims Overpayments or Errors	8
Claim Form Field Requirements	10
Required Fields (CMS 1500 Claim Form):	10
Required Fields (UB-04 Claim Form):	25
Special Instructions and Examples for CMS 1500, UB-04 and EDI Claims Submissions	47
Common Causes of Claim Processing Delays, Rejections or Denials	54
Electronic Claims Submission (EDI)	60
Hardware/Software Requirements	60
Contracting with Change Healthcare and Other Electronic Vendors	60
Contacting the EDI Technical Support Group	60
Specific Data Record Requirements	61
Electronic Claim Flow Description	61
Invalid Electronic Claim Record Rejections/Denials	62
Plan Specific Electronic Edit Requirements	62
Exclusions	63
Common Rejections	64
Resubmitted Professional Corrected Claims	64
Electronic Billing Inquiries	66
Tips for Accurate Diagnosis Coding: How to Minimize Retrospective Chart Review	67
What is the Risk Score Adjustment Model?	67
Why are retrospective chart reviews necessary?	67
What is the significance of the ICD-10-CM Diagnosis code?	67
Have you coded for all chronic conditions for the Participant?	67
Physician Communication Tips	68
Supplemental Information:	68
Ambulance	69
Anesthesia	70
Audiology	70

Keystone First Community Health Choices, hereafter referred to as the Plan (where appropriate), is required by state and federal regulations to capture specific data regarding services rendered to its Participants. All billing requirements must be adhered to by the provider in order to ensure timely processing of claims.

Section 6401 of the Affordable Care Act (ACA) requires that all providers must be enrolled in Medicaid in order to be paid by Medicaid. This means all providers must enroll and meet all requirements of the Pennsylvania Department of Human Services (DHS) which then issues a Medicaid identification number called Promise Provider Identification (PPID). The enrollment requirements include registering every service location with the state and having a different service location extension for each location.

Additionally, DHS has implemented the requirement that all providers must revalidate their Medical Assistance enrollment every five (5) years. (ACA) (§42 CFR 455.414). Claims from Providers who have not accurately updated their enrollment information cannot be paid.

Providers should log into PROMISe[™] to check the revalidation dates of each service location and submit revalidation applications at least 60 days prior to the revalidation dates. Enrollment (revalidation) applications may be found at: http://www.dhs.pa.gov/provider/promise/enrollmentinformation/S 001994.

Claim Filing

Keystone First Community Health Choices (Keystone First CHC) is required by state and federal regulations to capture specific data regarding services rendered to its Participants. All billing requirements must be adhered to by the provider in order to ensure timely processing of claims.

Important: To comply with provisions of the Affordable Care Act (ACA) regarding enrollment and screening of providers (Code of Federal Regulations: 42CFR, §455.410), Providers participating with Keystone First CHC must participate in the Pennsylvania Medical Assistance Program.

All providers must be enrolled in the Pennsylvania State Medicaid program before a payment of a Medicaid claim can be made.

Important note: This applies to non-participating out-of-state providers as well. This means all providers must enroll and meet applicable Medical Assistance provider requirements of DHS and receive a Pennsylvania Promise ID (PPID). The enrollment requirements for facilities, physicians and practitioners include registering <u>every service location</u> with DHS and having a different service location extension for each location.

DHS fully intends to terminate Medical Assistance enrollment of all non-compliant providers. Keystone First CHC will comply with DHS's expectation that non-compliant providers will also be terminated from out network, since medical assistance enrollment is a requirement for participation with Keystone First CHC. Enroll by visiting: http://provider.enrollment.dpw.state.pa.us/

The Department of Human Services (DHS) also requires that Providers obtain an NPI and share it with them. Further information on DHS's requirements can be found at <u>www.DHS.state.pa.us</u>.

When required data elements are missing or are invalid, claims will be **<u>rejected</u>** by the Plan for correction and re-submission.

Claims for billable and capitated services provided to Plan Participants must be submitted by the provider who performed the services.

Claims filed with the Plan are subject to the following procedures:

- Verification that all required fields are completed on the CMS 1500 or UB-04 forms.
- Verification that all Diagnosis and Procedure Codes are valid for the date of service.
- Verification for electronic claims against 837 edits at Change Healthcare[™]. Verification of Participant eligibility for services under the Plan during the time period in which services were provided.
- Verification that the services were provided by a participating provider or that the "out of plan" provider has received authorization to provide services to the eligible Participant.
- Verification that the provider participated with the Medical Assistance program at the time of service.
- Verification that an authorization has been given for services that require prior authorization by the Plan.
- Verification of whether there is Medicare coverage or any other third party resources and, if so, verification that the Plan is the "payer of last resort" on all claims submitted to the Plan.

Important: Rejected claims are defined as claims with invalid or required missing data elements, such as the provider tax identification number, Provider PPID number, Participant ID number, that are returned to the provider or EDI* source without registration in the claim processing system.

- **Rejected claims** are not registered in the claim processing system and can be resubmitted as a new claim.
- Rejected claims are considered original claims and timely filing limits must be followed.

Important: Denied claims are registered in the claim processing system but do not meet requirements for payment under Plan guidelines. They should be resubmitted as a corrected claim.

- **Denied claims must be** re-submitted as **corrected claims** within 365 calendar days from the date of service.
- Set claim frequency code correctly and send the original claim number.

Note: These requirements apply to claims submitted on paper or electronically.

* For more information on EDI, review the section titled Electronic Data Interchange (EDI) for Medical and Hospital claims in this booklet.

Claim Mailing Instructions Submit claims to the Plan at the following address:

Claim Processing Department Keystone First CHC (no Medicare): Keystone First CHC P.O. Box **7146** London, KY 40742-7146 Claim Processing Department Keystone First CHC (with aligned Keystone First VIP Choice)*: Keystone First CHC P.O. Box **7143** London, KY 40742-7143

*Refer to Important Billing Reminders for more information.

The Plan encourages all providers to submit claims electronically. For those interested in electronic claim filing, contact your EDI software vendor or **Change Healthcare's Provider Support Line at 1-800-845-6592** to arrange transmission.

Any additional questions may be directed to the EDI Technical Support Hotline at **1-877-234-2460** or by email at: edi.kfchc@keystonefirstchc.com.

Claim Filing Deadlines

Original invoices must be submitted to the Plan <u>within 180 calendar days</u> from the date services were rendered or compensable items were provided.

Re-submission of previously denied claims with corrections and requests for adjustments must be submitted <u>within 365 calendar days</u> from the date services were rendered or compensable items were provided.

Please allow for normal processing time before re-submitting a claim either through the EDI or paper process. This will reduce the possibility of your claim being rejected as a duplicate claim. Claims are not considered as received under timely filing guidelines if rejected for missing or invalid provider or Participant data.

Note: Claims must be received by the EDI vendor by 9:00 p.m. in order to be transmitted to the Plan the next business day.

Exceptions

Claims with Explanation of Benefits (EOBs) from primary insurers must be submitted <u>within 60</u> <u>days</u> of the date of the primary insurer's EOB (claim adjudication).

Important: Claims **originally rejected for missing or invalid data elements** must be corrected and re-submitted **within 180 calendar days from the date of service**. Rejected claims are not registered as received in the claim processing system. (Refer to the definitions of rejected and denied claims on page 5.)

Important: Requests for adjustments may be submitted by telephone to Provider Claims Services at **1-800-521-6007**.

(Select the prompts for the correct Plan, and then, select the prompt for claim issues.) If submitting via paper or EDI, please include the original claim number.

If you prefer to write, please be sure to stamp each claim submitted **"corrected"** or **"resubmission"** and address the letter to:

Claim Processing Department Keystone First CHC (no Medicare): Keystone First CHC P.O. Box **7146** London, KY 40742-7146

Claim Processing Department Keystone First CHC (with aligned Keystone First VIP Choice Medicare): Keystone First CHC P.O. Box **7143** London, KY 40742-7143

An appeal is a written request from a Health Care Provider for the reversal of a denial by Keystone First, through its Formal Provider Appeals Process, with regard to two (2) major types of issues. The two (2) types of issues that may be addressed through Keystone First's Formal Provider Appeals Process are:

- Disputes involving medical necessity and not resolved to the Network Provider's satisfaction through Keystone First's Informal Provider Dispute Process
- Denials for services already rendered by the Health Care Provider to a Participant including, denials that:
 - do not clearly state the Health Care Provider is filing a Participant Complaint or Grievance on behalf of a Participant or
 - do not contain a Participant consent for a Participant Complaint or a consent that conforms with applicable law for a Grievance filed by a Health Care Provider on behalf of a Participant

<u>Outpatient</u> medical appeals must be submitted in writing to:

Provider Appeals Department Keystone First CHC **P.O. Box 80113** London, KY 40742-0113

Inpatient medical appeals must be submitted in writing to:

Provider Appeals Department Keystone First CHC **P.O. Box 80111** London, KY 40742-0111

A Dispute is a verbal or written expression of dissatisfaction by a Network Provider regarding a Plan decision that directly impacts the Network Provider. Disputes are generally administrative in nature and do not include decisions concerning medical necessity.

Written Disputes should be mailed to:

Informal Practitioner Dispute Keystone First CHC ATTN: Claims Disputes **P.O. Box 7146** London, KY 40742-7146

Refer to the Provider Manual for complete instructions on submitting appeals.

Note: Keystone First CHC's EDI Payer ID # is 42344

Refunds for Claims Overpayments or Errors

The Plan and the Pennsylvania Department of Human Services encourage providers to conduct regular self-audits to ensure accurate payment.

Medicaid program funds that were improperly paid or overpaid must be returned. If the provider's practice determines that it has received overpayments or improper payments, the provider is required to make immediate arrangements to return the funds to the Plan or follow the DHS protocols for returning improper payments or overpayment.

- A. Contact Provider Claim Services at **1-800-521-6007** to arrange the repayment. There are two ways to return overpayments to the Plan:
 - 1. Have the Plan deduct the overpayment/improper payment amount from future claims payments.
 - 2. Submit a check for the overpayment/improper amount directly to:

Claim Processing Department Keystone First CHC (no Medicare): Keystone First CHC P.O. Box **7146** London, KY 40742-7146

Claim Processing Department Keystone First CHC (with aligned Keystone First VIP Choice Medicare): Keystone First CHC P.O. Box **7143** London, KY 40742-7143

Note: Please include the Participant's name and ID, date of service, and Claim ID.

B. Providers may follow the "Pennsylvania Medical Assistance (MA) Provider Self-audit Protocol" to return improper payments or overpayments. Access the DHS voluntary protocol process via the following link:

http://www.dhs.pa.gov/learnaboutdhs/fraudandabuse/medicalassistanceproviderselfauditprotocol/

	2/12		
PICA		PICA	
	MPVA GROUP FECA OTI HEALTH PLAN BLK LUNG (De)	THER Ta, INSURED'S LO, NUMBER (For Program in Item 1))
PATIENT'S NAME (Last Name, First Name, Middle Initial)	3. PATIENT'S BIRTH DATE SEX	4, INSURED'S NAME (Last Name, First Name, Middle Initia)	
	M F		
PATIENT'S ADDRESS (No., Street)	6. PATJENT RELATIONSHIP TO INSURED	7, INSURED'S ADORESS (No., Street)	
TY ST	Self Spouse Child Other ATE 8. RESERVED FOR NUCC USE		
P CODE TELEPHONE (Include Area Code)		ZIP CODE TELEPHONE (Include Ares Code)	~
OTHER INSURED'S NAME (Last Name, First Name, Middle Initial)	10, IS PATIENT'S CONDITION RELATED TO:	11. INSURED'S POUCY GROUP OR FECA NUMBER	_
OTHER INSURED'S POLICY OR GROUP NUMBER	a, EMPLOYMENT? (Current or Previous)	INSURED'S DATE OF BIRTH SEX	
RESERVED FOR NUCC USE	b. AUTO ACCIDENT7	b: OTHER CLAIM ID (Designants by NUCC)	
RESERVED FOR NUCC USE	C. OTHER ACCIDENT?	C.INSURANCE PLAN NAME OF PROGRAM NAME	
INSURANCE PLAN NAME OR PROGRAM NAME	VES NO 101. GLAIM CODES (Designated by NUCC)	d, IS THERE ANOTHER HEALTH BENEFIT PLAN?	
INSOMINGE PERFORME ON PROSPARING ME	Total design entries (they (thinks by Horee)	YES NO Wyee, complete items 9, 9a, and 9d,	
READ BACK OF FORM BEFORE COMPLE PATIENT'S OR AUTHORIZED PERSON'S SUDATURE JAMPSON	TING & SIGNING THIS FORM.	13. INSURED'S OR AUTHORIZED PERSON'S SIGNATURE Lauthorize payment of medical benefits to the undersigned physician or supplier	
 PATIENT'S OR AUTHORIZED PERSON'S SIGNATURE Lauthorize to process this daim. Lalso request payment of government benefits e below. 	ther to myself or to the party who accepts assignment	services described before.	i de
SIGNED	DATE	SIGNED	
DATE OF CURRENT ILLNESS INJURY & PREGNANCY (MAR)	15. OTHER DATE MM I DD I YY	16. DATES PATIENT UNABLE TO WORK IN CURRENT OCCUPATION	
QUAL.	QUAL	FROM TO	
NAME OF REPERHING PROVIDER GROTHER SOURCE	17a. 17b. NPI	18. HOSPITALIZATION DATES RELATED TO CURRENT SERVICES	
ADDITIONAL CLAIM INFORMATION (Designated by NUCC)		20. OUTSIDE LAB7 \$ CHARGES	_
		YES NO	
DIAGNOSIS OR NATURE OF ILLNESS OR INJURY Relate 4-C to	ICO Ind.	22. RESUBMISSION ORIGINAL REF. NO.	
	с. L D. L G. L H. L	23. PRIOR AUTHORIZATION NUMBER	
	К. [Е. [
Filtern To PLACE OF (IOCEDURES, SERVICES, OR SUPPLIES E. Explain Unusual Circumstances) DIAGNO HCPCS I MODIFIER POINTI	DSIS DAVIS EPSDT ID, RENDERING	
THE DU TY MM DU TY SERMLE EMG CPT	MODIFIER POINT		-
		NPI	
1 1 1 1 1 1 1 1		NPI	
		NPI	
The Lorentz Landson and Landson	1 1 1 1 1	1 1 1 1 1	
		i NPI	
		NPI	
		1 1 1 1 1	
		177 28. TOTAL CHARGE 29. AMOUNT PAID 30. Revel for NUC	CC Ur
, FEDERAL TAX LD, NUMBER SSN EIN 26, PATIEN	T'S ACCOUNT NO. 27. ACCEPT, ASSIGNMENT		1
	YES NO	\$ \$	
SIGNATURE OF PHYSICIAN OR SUPPLIER NOLUDING DEGREES OR CREDENTIALS () certify that the statements on the reverse	YES NO	\$ \$	

Claim Form Field Requirements

The following charts describe the required fields that must be completed for the standard Centers for Medicare & Medicaid Services (CMS) CMS 1500 or UB-04 claim forms. If the field is required without exception, an "R" (Required) is noted in the "Required or Conditional" box. If completing the field is dependent upon certain circumstances, the requirement is listed as "C" (Conditional) and the relevant conditions are explained in the "Instructions and Comments" box.

The CMS 1500 claim form must be completed for all professional medical services, and the UB-04 claim form must be completed for all facility claims. **All claims must be submitted within the required filing deadline of <u>180 days from the date of service</u>.**

Although the following examples of claim filing requirements refer to paper claim forms, claim data requirements apply to all claim submissions, regardless of the method of submission (electronic or paper).

Required Fields (CMS 1500 Claim Form):

*Required [R] fields must be completed on all claims. Conditional [C] fields must be completed if the information applies to the situation or the service provided. Refer to the NUCC or NUBC Reference Manuals for additional information.

CMS-2	CMS-1500 Claim Form							
Paper	Claim - CMS 15	00 Field		X12 837P Claim Field				
Field #	Field Description	Instructions and Comments	Required or Conditional *	Loop ID	Segment	Notes		
N/A	Carrier Block			2010BB	NM103 N301 N302 N401 N402 N403			
1	Insurance Program Identification	Check only the type of health coverage applicable to the claim. This field indicates the payer to whom the claim is being filed.	R	2000B	SBR09	Title Claim Filing Indicator in 837P.		
1a	Insured I.D. Number	Health Plan's Participant identification number. If submitting a claim for a newborn that does not have an identification number, enter the mother's ID number. Enter the Participant's ID number exactly the way it appears on their Plan-issued ID card.	R	2010BA	NM109	Titled Subscriber Primary Identifier In the 837P.		
2	Patient's Name (Last, First, Middle Initial)	Enter the patient's name as it appears on the Participant's Health Plan I.D. card. If submitting a claim for a newborn that does not have an	R	or	NM103 NM104 NM105 NM107			

CMS-1500 Claim Form						
Paper	Claim - CMS 15	00 Field	X12 837P Claim Field			
Field #	Field Description	Instructions and Comments	Required or Conditional *	Loop ID	Segment	Notes
		identification number, enter "Baby Girl" or "Baby Boy" and last name.				
3	Patient's Birth Date / Sex	MMDDYY / M or F If submitting a claim for a newborn, enter "newborn" and DOB/Sex	R	2010CA or 2010BA	DMG02 DMG03	Titled Gender in 837P.
4	Insured's Name (Last, First, Middle Initial)	Enter the patient's name as it appears on the Participant's Health Plan I.D. card, or Enter the newborn's name when the patient is a newborn.	R	2010BA	NM103 NM104 NM105 NM107	Titled Subscriber in 837P.
5	Patient's Address (Number, Street, City, State, Zip) Telephone (include area code)	Enter the patient's complete address and telephone number. (Do not punctuate the address or phone number.)	R	2010CA	N301 N401 N402 N403 N404	
6	Patient Relationship To Insured	Always indicate self unless covered by someone else's insurance.	R	2000B 2000C	SBR02 PAT01	Title individual relationship code in 837P.
7	Insured's Address (Number, Street, City, State, Zip Code) Telephone (Include Area Code)	If same as the patient, enter "Same". Otherwise, enter insured's information.	C	2010BA	N301 N302 N401 N402 N403	Title subscriber address in 837P.
8	Reserved for NUCC use	N/A	Not Required	N/A	N/A	N/A
9	Other Insured's Name (Last, First, Middle Initial)	Refers to someone other than the patient. Completion of fields 9a through 9d is Required if patient is covered by another insurance plan. Enter the complete name of the insured. Note: "COB claims that require attached EOBs must be submitted on paper."	C	2330A	NM103 NM104 NM105 NM107	If patient can be uniquely identified to the other provider in this loop by the unique Participant ID then the patient is the subscriber

CMS-	CMS-1500 Claim Form							
Paper	[.] Claim - CMS 15	00 Field		X12 837	P Claim Fi	eld		
Field #	Field Description	Instructions and Comments	Required or Conditional *	Loop ID	Segment	Notes		
						and identified in this loop.		
						Titled Other Subscriber Name in 837P.		
9a	Other Insured's Policy Or Group #	Required if # 9 is completed.	С	2320	SBR03	Titled Group or Policy Number in 837P.		
9b	Reserved for NUCC use	N/A	Not Required	N/A	N/A	Does not exist in 837P.		
9с	Reserved for NUCC use	N/A	Not Required	N/A	N/A	Does not exist in 837P.		
9d	Insurance Plan Name Or Program Name	Required if # 9 is completed. List name of other health plan, if applicable. Required when other insurance is available. Complete if more than one other Medical insurance is available, or if 9a completed.	C	2320	SBR04	Titled other insurance group in 837P.		
10a, b, c	Is Patient's Condition Related To:	Indicate Yes or No for each category. Is condition related to: a) Employment b) Auto Accident c) Other Accident	R	2300	CLM11	Titled related causes code in 873P.		
10d	Claim Codes (Designated by NUCC)	 Enter new Condition Codes as appropriate. Available 2-digit Condition Codes includes nine codes for abortion services and four codes for worker's compensation. Please refer to NUCC for the complete list of codes. Examples include: AD – Abortion Performed due to a Life Endangering Physical Condition Caused by, Arising from or Exacerbated by the Pregnancy Itself W3 – Level 1 Appeal 	C	2300	NTE	NTE 01 position – input "ADD" Upper case/ capital format). NTE 02 position – first six character input "EPSDT=" (upper case/capital format where the sixth		

CMS-1	CMS-1500 Claim Form							
Paper	Claim - CMS 15	00 Field		X12 837	P Claim Fi	eld		
Field #	Field Description	Instructions and Comments	Required or Conditional *	Loop ID	Segment	Notes		
						character will the = sign. Input applicable referral directly after "="		
						For multiple code entries: Use (<u>underscore</u>) to separate as follows: NTE*ADD* EPSDT=YD_Y M_YO~		
11	Insured's Policy Group Or FECA #	Required when other insurance is available. Complete if more than one other Medical insurance is available, or if "yes" to 10a, b, and c. Enter the policy group or FECA number.	С	2000B	SBR03	Subscriber group or policy # in 837P.		
11a	Insured's Birth Date / Sex	Same as # 3. Required if 11 is completed.	С	2010BA	DMG02 DMG03	Title Subscriber DOB and Gender on 837P.		
11b	Other Claim ID	 Enter the following qualifier and accompanying identifier to report the claim number assigned by the payer for worker's compensation or property and casualty: Y4 – Property Casualty Claim Number Enter qualifier to the left of the vertical, dotted line; identifier to the right of the vertical, dotted line. 	C	2010BA	REF01 REF02	Titled Other Claim ID in 837P.		
11c	Insurance Plan Name Or Program Name	Enter name of Health Plan. Required if 11 is completed.	C	2000B	SBR04			

CMS-1	CMS-1500 Claim Form						
Paper	Claim - CMS 15	00 Field		X12 837P Claim Field			
Field #	Field Description	Instructions and Comments	Required or Conditional *		Segment	Notes	
11d	Is There Another Health Benefit Plan?	Y or N by check box. If yes, indicate Y for yes. If yes, complete # 9 a-d.	R	2320		Titled Subscriber Group Name in 837P. Presence of Loop 2320 indicates Y (yes) to the question on 837P.	
12	Patient's Or Authorized Person's Signature	On the 837, the following values are addressed as follows at Change Healthcare: "A", "Y", "M", "O" or "R", then change to "Y", else send "I" (for "N" or "I").	R	2300	CLM09	Titled Release of information code in 837P.	
13	Insured's Or Authorized Person's Signature		С	2300	CLM08	Titled Benefit Assignment Indicator in 837P.	
14	Date Of Current Illness Injury, Pregnancy (LMP)	right of vertical dotted line. Qualifiers include: • 431 – Onset of Current Symptoms or Illness • 439 – Accident Date • 484 – Last Menstrual Period (LMP) Use the LMP for pregnancy. Example: 14. DATE OF CURRENT ILLNESS, INJURY, or PREGNANCY (LMP) 09 30 2005 QUAL 431		2300	DTP01 DTP03	Titled in the 837P: Date - Onset of Current Illness or Symptom Date – Last Menstrual Period	
15	Other Date	MMDDYY or MMDDYYYY Enter applicable 3-digit qualifier between the left-hand set of vertical dotted lines. Qualifiers include: • 454 – Initial Treatment	C	2300	DTP01 DTP03	Titled in the 837P:	

CMS-2	CMS-1500 Claim Form						
Paper	[.] Claim - CMS 15	00 Field			P Claim Fi		
Field #	Field Description	Instructions and Comments	Required or Conditional *	Loop ID	Segment	Notes	
		 304 - Latest Visit or Consultation 453 - Acute Manifestation of a Chronic Condition 439 - Accident 439 - Accident 455 - Last X-Ray 471 - Prescription 090 - Report Start (Assumed Care Date) 091 - Report End (Relinquished Care Date) 444 - First Visit or Consultation Example: 15. OTHER DATE OUAL 454 09 25 2005				Date – Initial Treatment Date Date – Last Seen Date Date – Acute Manifestation Date – Accident Date – Last X-ray Date Date – Hearing and Vision Prescription Date Date – Assumed and Relinquished Care Dates Date – Property and Casualty Date of First Contact If Patient Has Had Same or Similar Illness does not exist in 837P.	
16	Dates Patient Unable To Work In Current Occupation		С	2300	DTP03	Titled Disability from Date and Work Return Date in 837P.	

CMS-1	1500 Claim Fo	rm				
Paper	Claim - CMS 15	00 Field		X12 837	P Claim Fi	eld
#	Field Description	Instructions and Comments	Required or Conditional *		Segment	
17b	National Provider Identifier (NPI)	Enter the NPI number of the referring provider, ordering provider or other source. Required if #17 is completed.	R	2310D	NM109	Titled Referring Provider Identifier, Supervising Provider Identifier, and Ordering Provider Identifier in 837P.
18	Hospitaliza- tion Dates Related To Current Services	Required when place of service is in- patient. MMDDYY (indicate from and to date)	С	2300	DTP01 DTP03	Titled Related Hospitalizatio n Admission and Discharge Date in 837P.
19	Additional Claim Information (Designated by NUCC)	 Enter additional claim information with identifying qualifiers as appropriate. For multiple items, enter three blank spaces before entering the next qualifier and data combination. The NUCC defines the following qualifiers: 0B State License Number 1G Provider UPIN Number G2 Provider Commercial Number LU Location Number (This qualifier is used for Supervising Provider only) N5 Provider Plan Network Identification Number SY Social Security Number X5 State Industrial Accident Provider Number ZZ Provider Taxonomy 	Required	2300 2310 (Renderi ng Provider Taxono my)	NTE PWK PRV03	
20	Outside Lab		С	2400	PS102	

CMS-2	CMS-1500 Claim Form						
Paper	Claim - CMS 15	00 Field		X12 837	P Claim Fi	eld	
Field #	Field Description	Instructions and Comments	Required or Conditional *	Loop ID	Segment	Notes	
21	Diagnosis Or Nature Of Illness Or Injury. (Relate To 24E)	Enter the codes to identify the patient's diagnosis and/or condition. List no more than 12 ICD diagnosis codes. Relate lines A – L to the lines of service in 24E by the letter of the line. Use the highest level of specificity. Do not provide narrative description in this field. Note: Claims with invalid diagnosis codes will be denied for payment. "E" codes are not acceptable as a primary diagnosis.) External diagnosis cannot be submitted as the primary diagnosis.	R	2300	HIXX-02 Where XX = 01, 02, 03, 04, 05, 06, 07, 08, 09, 10, 11, 12		
22	Resubmission Code and/or Original Ref. No		C Required for resubmitted or adjusted claims.	2300 2300	CLM05-3 REF02 Where REF01= F8	Titled Claim Frequency Code in the 837P. Titled Payer Claim Control Number in the 837P. Send the original claim number if this field is used.	
23	Prior Authorization Number	Enter the authorization number. Refer to the Provider Manual to determine if services rendered require an authorization. Enter CLIA number if appropriate.	C	2300 2300	REF02 Where REF01=G 1 REF02 Where REF01=9 F REF02 Where REF01 = X4	Titled Prior Authorization Number in 837P. Titled Referral Number in 837P. Titled Clinical Laboratory Improvement Amendment Number (CLIA	

CMS-2	1500 Claim Fo	orm				
Paper	Claim - CMS 1	500 Field		X12 837	P Claim Fi	eld
Field #	Field Description	Instructions and Comments	Required or Conditional *	Loop ID	Segment	Notes
						Number) in 837P
24A	Date(s) Of Service	"From" date: MMDDYY. If the service was performed on one day leave "To" blank or re-enter "From" Date. See below for Important Note (instructions) for completing the shaded portion of field 24.	R	2400	DTP01 DTP03	Titled Service Date in 837P.
24B	Place Of Service	Enter the CMS standard place of service code. "00" for place of service is not acceptable.	R	2300 2400	CLM05-1 SV105	Titled Facility Code Value in 837P. Titled Place of Service Code in 837P.
24C	EMG	This is an emergency indicator field. Enter Y for "Yes" or leave blank for "No" in the bottom (unshaded area of the field).	C	2400	SV109	Titled Emergency Indicator in 837P.
24D	Procedures, Services Or Supplies CPT/HCPCS Modifier	Procedure codes (5 digits) and modifiers (2 digits) must be valid for date of service. Note: Modifiers affecting reimbursement must be placed in the 1 st modifier position	R	2400	SV101 (2-6)	Titled Product/ Service ID and Procedure Modifier in 837P.
24E	Diagnosis Pointer	Diagnosis Pointer - Indicate the associated diagnosis by referencing the pointers listed in field 21 (1, 2, 3, or 4). Diagnosis codes must be valid ICD-10 codes for the date of service, and must be entered in field 21. Do not enter diagnosis codes in 24E. Note : The Plan can accept up to twelve (12) diagnosis pointers in this field. Diagnosis codes must be valid ICD codes for the date of service	R	2400	SV107 (1-4)	Titled Diagnostic Code Pointer in 837P.
24F	Charges	Enter charges. A value must be entered. Enter zero (\$0.00) or actual charged amount. (This includes capitated services.)	R	2400	SV102	Titled Line Item Charge Amount in 837P.

CMS-2	1500 Claim Fo	rm				
Paper	Claim - CMS 15	00 Field		X12 837	P Claim Fi	eld
Field #	Field Description	Instructions and Comments	Required or Conditional *	Loop ID	Segment	Notes
24G	Days Or Units	Enter quantity. Value entered must be greater than or equal to zero. Blank is not acceptable. (Field allows up to 3 digits)	R	2400	SV104	Titled Service unit count in 837P.
24H	Family Plan	In Shaded area of field: <u>AV</u> - Patient refused referral; <u>S2</u> - Patient is currently under treatment for referred diagnostic or corrective health problems; <u>NU</u> - No referral given; or <u>ST</u> - Referral to another provider for diagnostic or corrective treatment. In unshaded area of field: "Y" for Yes – if service relates to a pregnancy or family planning "N" for No – if service does not relate to pregnancy or family planning	C	2300	CRC SV111 SV112	
241	ID Qualifier	If the rendering provider does not have an NPI number, the qualifier indicating what the number represents is reported in the qualifier field in 24I. OB - State License Number 1G - Provider UPIN Number G2 - Provider Commercial Number LU - Location Number If the rendering provider does have an NPI see field 24J below If the Other ID number is the Health Plan ID number, enter G2.	R	2310B	REF 01 NM108	Titled Reference Identification Qualifier in 837P. XX required for NPI in NM109.


CMS-2	1500 Claim Fo	orm				
Paper	Claim - CMS 1	500 Field		X12 837	P Claim Fi	eld
Field #	Field Description	Instructions and Comments	Required or Conditional *	Loop ID	Segment	Notes
24J	Rendering Provider ID	The individual rendering the service is reported in 24J. Enter the Provider Health Plan legacy ID number in the shaded area of the field. Use Qualifier G2 for Provider Health Plan legacy ID. See 24I for the correct qualifier for non NPI values.	R	2310B	REF02	Change Healthcare will pass this ID on the claim when present.
		Enter the NPI number in the unshaded area of the field. Use qualifier			NM109	NPI
		 Enter Taxonomy in shaded area ZZ Provider Taxonomy Box 19 can also be used for sending Rendering Provider taxonomy 			PRV03	Rendering Provider taxonomy
25	Federal Tax I.D. Number SSN/EIN	Physician or Supplier's Federal Tax ID numbers.	R	2010AA	REF01 REF02	Titled Reference Identification Qualifier and Billing Provider Tax Identification Number in the 837P. Where REF01
						Qualifier EI = Tax ID Where REF01 Qualifier SY = SSN
26	Patient's Account No.	The provider's billing account number.	R	2300	CLM01	Titled Patient Control Number in 837P.
27	Accept Assignment	Always indicate Yes . Refer to the back of the CMS 1500 (08-05) form	R	2300	CLM07	Titled Assignment or Plan

CMS-2	CMS-1500 Claim Form								
Paper	Claim - CMS 15	00 Field		X12 837	P Claim Fi	eld			
Field #	Field Description	Instructions and Comments	Required or Conditional *	Loop ID	Segment	Notes			
		for the section pertaining to Medicaid Payments.				Participation Code in 837P.			
28	Total Charge	Enter charges. A value must be entered. Enter zero (0.00) or actual charges (this includes capitated services. Blank is not acceptable.	R	2300	CLM02	Titled Total Claim Charge Amount in the 837P May be \$0.			
29	Amount Paid	Required when another carrier is the primary payer. Enter the payment received from the primary payer prior to invoicing the Plan. Medicaid programs are always the payers of last resort.	С	2300 2320	AMT02 AMT02	Patient Paid Payer Paid			
30	Reserved for NUCC Use		Not Required						
31	Signature Of Physician Or Supplier Including Degrees Or Credentials / Date	Actual signature is required.	R	2300	CLM06	Titled Provider or Supplier Signature Indicator in 837P.			
32	Name and Address of Facility Where Services Were Rendered (If other than Home or Office)	Required unless #33 is the same information. Enter the physical location. (P.O. Box #'s are not acceptable here)	R	2310C	NM103 N301 N401 N402 N403				
32a.	NPI number	Required unless Rendering Provider is an Atypical Provider and is not required to have an NPI number.	R	2310C	NM109	Titled Laboratory or Facility Primary Identifier in the 837P.			
32b.	Other ID#	Enter the Health Plan ID # (strongly recommended) Enter the G2 qualifier followed by the Health Plan ID #	C Recom- mended	2310C	REF01 REF02	Titled Reference Identification Qualifier and Laboratory or			

CMS-2	CMS-1500 Claim Form									
Paper	Claim - CMS 15	00 Field		X12 837	P Claim Fi	eld				
Field #	Field Description	Instructions and Comments	Required or Conditional *	Loop ID	Segment	Notes				
		The NUCC defines the following qualifiers used in 5010A1: 0B State License Number G2 Provider Commercial Number LU Location Number Required when the Rendering Provider is an Atypical Provider and does not have an NPI number. Enter the two-digit qualifier identifying the non-NPI number followed by the ID number. Do not enter a space, hyphen, or other separator between the qualifier and number.				Facility secondary Identifier in 837P.				
33	Billing Provider Info & Ph. #	Required – Identifies the provider that is requesting to be paid for the services rendered and should always be completed.	R	2010AA	NM103 NM104 NM105 NM107 N301 N401 N402 N403 PER04					
33a.	NPI number	Required unless Rendering Provider is an Atypical Provider and is not required to have an NPI number	R	2010AA	NM109	Titled Billing Provider Identifier in 837P.				
33b.	Other ID#	Enter the Health Plan ID # (strongly recommended) Enter the G2 qualifier followed by the Health Plan ID # The NUCC defines the following qualifiers: OB State License Number G2 Provider Commercial Number ZZ Provider Taxonomy Required when the Rendering Provider is an Atypical Provider and does not have an NPI number. Enter the two-digit qualifier identifying the non-NPI number followed by the ID	R	2010A 2010AA	PRV03 REF02 where REF01=G 2	Titled Provider Taxonomy Code in 837P. Titled Reference Identification Qualifier and Billing Provider Additional Identifier in 837P.				

CMS-1	CMS-1500 Claim Form									
Paper	Paper Claim - CMS 1500 Field			X12 837P Claim Field						
Field #	Field Description	Instructions and Comments	Required or Conditional *	Loop ID	Segment	Notes				
		number. Do not enter a space, hyphen, or other separator between the qualifier and number.								

Required Fields (UB-04 Claim Form):



UB-0 4	l Claim For	m					
1		X, 12X, 21X, 22X, 32X		Outpatient,	Bill Typ	es 13X, 23X	K, 33X, 83X
Paper (Claim –				X12 83	7I Claim	
UB 04 F					Field	-	
Field #	Field Description	Instructions and Comments	Required or Conditional	Required or Conditional	Loop	Segment	Notes
			*	*			
1	Unlabeled	Service Location,	R	R	2010	NM1/85	Billing
	Field	no PO Boxes			AA	,	Provider
		Left justified Line a:				N3	Name
	NUBC –	Enter the complete				N4	DUU
	Billing	provider name.					Billing
	Provider						Provider
	Name, Address	Line b: Enter the					Address
	and	complete address					
	Telephon	Line a City State					
	e	Line c: City, State, and zip code					
	Number						
		Line d: Enter the					
		area code,					
		telephone					
		number.					
		Enter Remit	R	R	2010	NM1/87	Pay-To Name
	Field	Address			AB	N3	Pay-To Address
	NURC - Pov-te	Enter the Facility				N4	
	-	PROMISe Provider					
		I.D. (PPID) number.					
		Left justified					
3a	Patient	Provider's patient	R	R	2300	CLM01	Patient's
	Control	account/ control					Control
	No.	number					Number
3b	Medical/	The number	С	С	2300	REF02	Medical
	Health	assigned to the				where	Reference
	Record	patient's medical/				REF01 =	number
	Number	health record by the provider				EA	
4	Type Of Bill	Enter the appropriate	R	R	2300	CLM05	If Adjust-ment
		three or four-digit					or Replace-
		code.					ment or Void
		1st position is a					claim, include
		1 st position is a leading zero – Do not					frequency
		include the leading	-				code as the
		zero on electronic					last digit.
		claims.					Include the
							frequency code

	Claim For				חוים	101/001	2 00V 00V
		X, 12X, 21X, 22X, 32X		Outpatient,			K, 33X, 83X
Paper C						7I Claim	
UB 04 F				<u> </u>	Field		
Field #	Field Description	Instructions and Comments	Required or Conditional *	Required or Conditional *	Loop	Segment	Notes
		 2nd position indicates type of facility. 3rd position indicates type of care. 4th position indicates billing sequence. 					by using bill type in loop 2300. Include the original claim number in loop 2300, segment REF01=F8 and REF02=the original claim number. No dashes or spaces.
5	Fed. Tax No.	Enter the number assigned by the federal government for tax reporting purposes.	R	R		REF/EI/ 02 REF/EI	Pay to provider = Billing Provider use 2010AA
6	Statement Covers Period From/ Through	Enter dates for the full ranges of services being invoiced. MMDDYY	R	R	2300	DTP03 where DTP01 = 434	MMDDCCYY Statement Dates (Date format doesn't match)
7	Unlabeled Field	Not Used. Leave Blank.	N/A	N/A	N/A	N/A	N/A
8a	Patient Identifier	Patient Health Plan ID is conditional if number is different from field 60	R	R	2010 BA 2010 CA		Patient= Subscriber Use 2010BA Subscriber ID Patient is not = Subscriber, Use 2010CA Patient ID
8b	Patient Name	Patient name is required. Last name, first name, and middle initial. Enter the	R	R	2010B A 2010 CA	NM103, N M104, NM107 where NM101= IL	Patient =Subscriber Use 2010BA Patient is not =Subscriber Use 2010CA

UB-04 Claim Form										
		K, 12X, 21X, 22X, 32X		Outpatient,	Bill Typ	es 13X, 23X	K, 33X, 83X			
Paper C UB 04 F					X12 83 Field	7I Claim				
Field #		Instructions and Comments	Required or Conditional *	Required or Conditional *	Loop	Segment	Notes			
		patient name as it appears on the Health Plan ID card. Use a comma or space to separate the last and first names. <u>Titles</u> (Mr., Mrs., etc.) should not be reported in this field. <u>Prefix:</u> No space should be left after the prefix of a name e.g., McKendrick. <u>Hyphenated names</u> : Both names should be capitalized and separated by a hyphen (no space). <u>Suffix</u> : A space should separate a last name and suffix. <u>Newborns and</u> <u>Multiple Births</u> : If submitting a claim for a newborn that does not have an identification number, enter "Baby Girl" or "Baby Boy" and last name.				NM103, NM104, NM107 where NM101 = QC				
9а-е	Patient Address	The mailing address of the patient:	R	R	2010 BA	N301,	Patient =Subscriber,			

UB-04 Claim Form								
-		K, 12X, 21X, 22X, 32X		Outpatient,	Bill Typ	es 13X, 23X	K, 33X, 83X	
Paper (Claim –					7I Claim		
UB 04 F					Field			
Field #	Field Description	Instructions and Comments	Required or Conditional *	Required or Conditional *	Loop	Segment	Notes	
		 9a. Street Address 9b. City 9c. State 9d. ZIP Code 9e. Country Code* *(report if other than USA) 			2010 CA	N302 N401, 02, 03, 04 N301, N302 N401, 02, 03, 04	Use 2010BA Subscriber Address Patient is not =Subscriber, Use 2010CA Patient	
10	Patient Birth Date	The date of birth of the patient Right-justified;	R	R	2010 BA 2010	DMG02 DMG02	Address Subscriber Demographic Info	
11	Patient Sex	MMDDYYYY The sex of the patient recorded at admission, outpatient service, or start of care.	R	R	CA 2010 BA 2010 CA	DMG03 DMG03	Subscriber Demographic Info	
12		The start date for this episode of care. For inpatient services, this is the date of admission. Right-justified	R	R	2300	DTP03 where DTP01= 435	Required on inpatient. Admission date/HR	
13		The code referring to the hour during which the patient was admitted for inpatient or outpatient care. Left Justified	R for bill types other than 21X.	R	2300	DTP/435 / 03	Required on inpatient. Admission date/HR	
14	Admission Type	A code indicating the priority of this admission/ visit.	R	R	2300	CL101	Institutional Claim Code	
15	Point of	A code indicating the	R	R	2300	CL102	Institutional	

UB-04	l Claim For	m					
Inpatien	t, Bill Types 11λ	X, 12X, 21X, 22X, 32X		Outpatient,	Bill Typ	es 13X, 23X	X, 33X, 83X
Paper C	Claim –				X12 83	7I Claim	
UB 04 F	lield				Field		
Field #		Instructions and	Required	Required	Loop	Segment	Notes
	Description	Comments	or	or			
			Conditional	Conditional			
	Origin for	source of the referral	<u>ተ</u>	*			Claim Code
	Admission	for this admission or					Claim Code
	or Visit	visit.					
16	Discharge	Code indicating the	R	R	2300	DTP03	
10	Hour	discharge hour of	ĸ	ĸ	2300	where	
	пош	the patient from				DTP01=	
		inpatient care.				096	
17	Patient	A code indicating the	D	R	2300	CL103	Institutional
1/	Discharge	disposition or	ĸ	ĸ	2300	CLIUS	Claim Code
	Status	discharge status of					Claim Coue
	Status	the patient at the					
		end service for the					
		period covered on					
		this bill, as reported					
		in Field 6.					
18 - 28	Condition	When submitting	С	С	2300	HIXX-2	HIXX-1=BG
	Codes	claims for services	-			Where XX	
		not covered by				=	Condition Info
	The	Medicare and the				01, 02,	
	following is	resident is eligible				03, 04,	
	unique to Medicare	for Medicare Part A,				05, 06,	
	eligible	the following				07, 08,	
	Nursing	instructions should				09, 10,	
	Facilities.	be followed:				11,12	
	Condition						
	codes	Condition codes:					
	should be	Enter condition					
	billed when Medicare	code X2 or X4 when					
	Part A does	one of the following					
	not cover	criteria is applicable					
	Nursing	to the nursing					
	Facility	facility service for					
	Services	which you are					
		billing:					
	Applicable	• There was no 3-					
	Condition	day prior					
	Codes:	hospital stay.					
	X2 - Modicaro	 The resident was 					
	Medicare	not transferred					
	EOMB on	within 30 days of					
	File						

ř ř	X, 12X, 21X, 22X, 32X					
	, 1011, 0111, 0011, 0011		Outpatient,			X, 33X, 83X
Claim - Field		_	_	X12 83 Field	7I Claim	
Field Description	Comments	or	or	Loop	Segment	Notes
X4 - Medicare Denial on File Accident State	 day break in daily skilled care Medical Necessity Requirements are not met Daily skilled care 		C	2300	REF02 Where	
Unlabeled	two-digit state abbreviation where the accident occurred. Required when applicable. Leave Blank	N/A	N/A	N/A	N/A	N/A
Field			-			-
Occurrence Codes and Dates	appropriate		C	2300		HIXX-1=BH
	Field DescriptionX4 - Medicare Denial on FileX4 - Medicare Denial on FileAccident StateAccident StateUnlabeled FieldOccurrence Codes and	Field DescriptionInstructions and CommentsX4 - Medicare Denial on Filea hospital discharge • The resident's 100 benefit days are exhausted • There was no 60- day break in daily skilled care • Medical Necessity Requirements are not met• Medical Necessity Requirements are not metNecessity Requirements are not met• Accident StateAll other fields must be completed as per the appropriate billing guideAccident StateThe accident state field contains the two-digit state abbreviation where the accident 	Field DescriptionInstructions and CommentsRequired or Conditional *X4 - Medicare Denial on Filea hospital discharge • The resident's 100 benefit days are exhausted • There was no 60- day break in daily skilled care • Medical Necessity Requirements are not metAccident StateAll other fields must be completed as per the appropriate billing guideAccident StateThe accident state field contains the two-digit state abbreviation where the accident occurred.Unlabeled FieldEnter the appropriate occurrence code and date. Required when appropriate occurrence code and date.	Field DescriptionInstructions and CommentsRequired or Conditional *Required or Conditional *X4 - Medicare Denial on Filea hospital discharge**The resident's 100 benefit days are exhausted**• There was no 60- day break in daily skilled care requirements are not met*• Daily skilled care requirements are not met*• Daily skilled care requirements are not metC• Accident StateThe accident state field contains the two-digit state abbreviation where the accident occurred.CVnlabeled FieldLeave BlankN/AN/AEnter the appropriate occurrence codes and DatesEnter the appropriate occurrence code and date.	Field DescriptionInstructions and CommentsRequired or Conditional *Required or Conditional *Loop or Conditional *X4 - Medicare Denial on Filea hospital discharge • The resident's 100 benefit days are exhausted • There was no 60- day break in daily skilled care • Medical Necessity Requirements are not met </th <th>Field DescriptionInstructions and CommentsRequired or Conditional (Conditional *LoopSegmentX4 - Medicare Denial on Filea hospital discharge • The resident's 100 benefit days are exhausted • There was no 60- day break in daily skilled care • Medical Necessity Requirements are not met</th>	Field DescriptionInstructions and CommentsRequired or Conditional (Conditional *LoopSegmentX4 - Medicare Denial on Filea hospital discharge • The resident's 100 benefit days are exhausted • There was no 60- day break in daily skilled care • Medical Necessity Requirements are not met

UB-04 Claim Form								
Inpatien	t, Bill Types 11λ	X, 12X, 21X, 22X, 32X		Outpatient,	Bill Typ	es 13X, 23X	X, 33X, 83X	
Paper Claim –					X12 837I Claim			
UB 04 F			<u> </u>	<u> </u>	Field			
Field #	Field Description	Instructions and Comments	Required or Conditional *	Required or Conditional *	Loop	Segment	Notes	
35a,b- 36a,b	Occurrence Span Codes And Dates	A code and the related dates that identify an event that relates to the payment of the claim. Required when applicable.	C	C	2300	HIXX-2 Where XX = 01, 02, 03, 04, 05, 06, 07, 08, 09, 10, 11, 12	HIXX-1 = BI	
37а,b	Referral Code	Required when applicable.			2300	NTE	NTE 01 position – input "ADD" (Upper case/ capital format. NTE 02 position – first six character input (upper case/ capital format where the sixth character will the = sign. Input applicable referral directly after "=" For multiple code entries: Use "_" (underscore) to separate as follows: NTE*ADD* EPSDT=YD_YM _YO~	
38	Responsible	The name and	С	С	N/A	N/A	_10.5	
55		ine nume unu	_ `	3	11/11	* 1/ * 1		

UB-04 Claim Form								
Inpatien	t, Bill Types 11Σ	K, 12X, 21X, 22X, 32X		Outpatient,			X, 33X, 83X	
Paper Claim – UB 04 Field				X12 837I Claim Field				
Field #	Field Description	Instructions and Comments	Required or Conditional *	Required or Conditional *	Loop	Segment	Notes	
	Party Name and Address	address of the party responsible for the bill.						
39a, b, c, d – 41a, b, c, d	Codes and Amounts	A code structure to relate amounts or values to identify data elements necessary to process this claim as qualified by the payer organization. Value Codes and amounts. If more than one value code applies, list in alpha-numeric order. Required when applicable. Note: If value code is populated then value amount must also be populated and vice versa. Please see NUCC Specifications Manual Instructions for value codes and descriptions. Documenting covered and non- covered days : Value Code 81 – non- covered days; 82 to report co- insurance days; 83- Lifetime reserve days. Code in the code portion and the Number of Days		C	2300	HIXX-2 HIXX-5 Where XX = 01, 02, 03, 04, 05, 06, 07, 08, 09, 10, 11, 12	HIXX-1 = BE	

UB-0 4	l Claim For	'n					
Inpatien	t, Bill Types 11Σ	K, 12X, 21X, 22X, 32X		Outpatient,	Bill Typ	es 13X, 23X	X, 33X, 83X
Paper Claim – UB 04 Field					X12 837I Claim Field		
Field #	Field Description	Instructions and Comments	Required or Conditional *	Required or Conditional *	Loop	Segment	Notes
		portion of the "Amount" section. Enter "00" in the "Cents" field.					
42	Rev. Cd.	Codes that identify specific accommodation, ancillary service or unique billing calculations or arrangements.	R	R	2400	SV201	Revenue Code
43	Revenue Description	The standard abbreviated description of the related revenue code categories included on this bill. See NUBC instructions for Field 42 for description of each revenue code category.	R	R	N/A	N/A	Not mapped in 8371
44	HCPCS/ Accommod ation Rates/ HIPPS Rate Codes	 The Healthcare Common Procedure Coding system (HCPCS) applicable to ancillary service and outpatient bills. The accommodation rate for inpatient bills. Health Insurance Prospective 		R	2400	SV202-2	SV202-1 = HC/HP

UB-04 Claim Form							
Inpatien	t, Bill Types 11λ	X, 12X, 21X, 22X, 32X		Outpatient,	Bill Typ	es 13X, 23X	K, 33X, 83X
Paper C				X12 837I Claim			
UB 04 F			L	-	Field	-	
Field #	Field Description	Instructions and Comments	Required or Conditional	Required or Conditional	Loop	Segment	Notes
			*	*			
		Payment System (HIPPS) rate codes represent specific sets of patient characteristics (or case-mix groups) on which payment determinations are made under several prospective					
		payment systems. Enter the applicable rate, HCPCS or HIPPS code and modifier based on the Bill Type of Inpatient or Outpatient. HCPCS are required for all Outpatient Claims.					
		(Note : NDC numbers are required for physician administered or supplied drugs.)					
45	Serv. Date	Report line item dates of service for each revenue code or HCPCS/ HIPPS code.	R	R	2400	DTP03 where DTP01= 472	Date of Service
46	Serv. Units	Report units of service. A quantitative measure of services rendered by revenue category to or for the		R	2400	SV205	Service Units

UB-04 Claim Form								
	Inpatient, Bill Types 11X, 12X, 21X, 22X, 32X Outpatient, Bill Types 13X, 23X, 33X, 83X							
Paper Claim – UB 04 Field				X12 837I Claim Field				
Field #	Field Description	Instructions and Comments	or	Required or Conditional *	Loop	Segment	Notes	
47	Total Charges	patient to include items such as number of accommodation days, miles, pints of blood, renal dialysis treatments, etc. Note : for drugs, service units must be consistent with the NDC code and its unit of measure. NDC unit of measure must be a valid HIPAA UOM code or claim may be rejected. Total charges for the primary payer pertaining to the related revenue code for the current	R	R	2300	SV203	Total Charges	
48	Non- Covered Charges	billing period as entered in the statement covers period. Total Charges includes both covered and non- covered charges. Report grand total of submitted charges. Enter a zero (\$0.00) or actual charged amount. To reflect the non- covered charges for the destination payer as it pertains to the related revenue code.	C	C	2400	SV207	Non- Covered Charges	

UB-0 4	4 Claim For	'm					
-		K, 12X, 21X, 22X, 32X		Outpatient,			K, 33X, 83X
Paper (UB 04 F					X12 83 Field	7I Claim	
Field #		Instructions and Comments	Required or Conditional *	Required or Conditional *	Loop	Segment	Notes
		Required when Medicare is Primary.					
49	Unlabeled Field	N/A	Not required	Not require d	N/A	N/A	Not Mapped
50	Payer	Enter the name for each Payer being invoiced. When the patient has other coverage, list the payers as indicated below. Line A refers to the primary payer; B, secondary; and C, tertiary.	R	R	2000 B 2010 BB 2320 2330 B 2330 B	NM103 where NM101= PR SBR NM103 where	Other Payer Name
	Health Plan Identificatio n Number	The number used by the health plan to identify itself.	R	R	2010	NM109 where NM101= PR	Payer ID Other Plan Payer ID
52	Rel. Info	Release of Information Certification Indicator. This field is required on Paper and Electronic Invoices. Line A refers to the primary payer; B, secondary; and C, tertiary. It is expected that the provider have all necessary release information on file. It is expected that all released invoices	R	R	2300	CLM09	Release of Information Code

UB-04 Claim Form							
		K, 12X, 21X, 22X, 32X		Outpatient,	Bill Typ	es 13X, 23X	X, 33X, 83X
Paper C	ř ř			· •		7I Claim	
UB 04 F	'ield				Field		
Field #			Required	Required	Loop	Segment	Notes
	Description		or	or			
			Conditional	Conditional			
			*	*			
		contain "Y"	2			<i>a</i> , , <i>(a</i> , <i>a</i>)	D
53	Asg. Ben.	Valid entries are "Y"	R	R	2300	CLM08	Benefits
		(yes) and "N" (no).					Assignment Certification
		The A, B, C indicators					Indicator
		refer to the					Indicator
		information in Field					
		50. Line A refers to					
		the primary payer;					
		Line B refers to the					
		secondary; and Line					
		C refers to the					
		tertiary					
54	Prior	The A, B, C indicators	С	С	2320	AMT02	Prior
	Payments	refer to the				where	Payment
		information in Field				AMT01=	Amounts
		50. The A, B, C				D	
		indicators refer to					
		the information in					
		Field 50.					
		Line A refers to the					
		primary payer; Line					
		B refers to the					
		secondary; and Line					
		C refers to the					
	Fat American	tertiary.	C	C	2200	414700	Dation
55			С	С	2300	AMT02	Patient
	Due	amount due (the difference between				where AMT01	Estimated Amount Due
		"Total Charges" and				=EAF	Amount Due
		any deductions such				-LAI	
		as other coverage).					
56	National	The unique	R	R	2010A	NM109	NPI
		identification	· `	**	A	where	1111
		number assigned t				NM101=	
		the provider				85	
	Provider	submitting the bill;					
		NPI is the national					
		provider identifier.					
		Required if the					
		health care provider					

Inpatient, Bill Types 11X, 12X, 21X, 22X, 32X Outpatient, Bill Types 13X, 23X, 33X, 83X Paper Claim - Bild 04 Field Nature Claim - Eld Nature Claim - Conditional X12 8371 Claim Field Notes Field # Field # Field Field Description Instructions and Comments Required or Conditional Loop Conditional Segment Notes 57 A, B, C Other (Billing) Provider Identifier A unique identification metra assigned to the provider snot submitting NP1 in field 56. Use this field to report other provider snot submitting NP1 in field 56. Use this field 50 A, B and C. C C C AA REF01 = 2010 Tax ID 58 Insured's Information refers as assigned by the health plan. Required for provider identifiers as assigned by the health plan isted in Field 50 A, B and C. R R 2010 NM103, BA Use 2010BA 58 Insured's Information refers available, the insured is indicated here. R R 2010 NM103, A Use 2010BA 59 P. Rel Enter the patient's relationship to insured. For Medicaid programs the patient is the insured. R R 2000 B SBR02 Individual Relationship Code 60 Insured's Enter the patient's Insured	UB-0 4	UB-04 Claim Form						
UB 04 Field Field Field Field Notes Field # Field Description Instructions and Comments Required or Conditional * Loop or Conditional * Segment or Conditional * Notes 57 A, B, C Other (Billing) Provider Identification number assigned to the provider solution if field 56. Use this field for provider snot submitting NP1 in field 56. Use this field 56. Use this field 56. Use this field 50. A B and C. C C C AA REF01 = 2010 BB Only sent if need to detto the provider solution in field 50. A B and C. REF02 where REF01 = 2010 BB NM104, is insured is submitting the bill by the health plan. Required for provider snot submitting NP1 in field 50. LI be this field 50. A B and C. REF02 where REF01 = 2010 Where REF01 = 2010 Where in field 50. In most cases this will be the patient name. When other coverage is available, the in stored is indicated here. R R 2010 NM103, A NM104, NM101 = I Use 2010BA A NM104, NM101 = I 59 P. Rel Enter the patient's relationship to insured. is insured is indicated here. R Z000 B SBR02 Individual Relationship Code 18: Self 59 P. Rel Enter the patient is the insured. Sinsured. R Z000 B SBR02 Individual Relationship Code 18: Self 59 P. Rel Enter the patient is the insured. Code 01: Patient is the insured. R					Outpatient,	Bill Typ	es 13X, 23X	X, 33X, 83X
DescriptionCommentsoror111is a Covered Entity as defined in HIPAA Regulations.is a Covered Entity as defined in HIPAA Regulations.c2010REF02 where REF01 = 2010Tax ID only sent if number assigned to the provider submitting the bill by the health plan. Required for provider ifeld 56. Use this field to report other provider ifeld 56. Use this field to report other health plan listed in Field 50. A, B and C.C2010REF02 where REF01 = 2010Tax ID only sent if number assigned to the provider is assigned by the health plan listed in Field 50. A, B and C.RRREF02 where REF01 = 2UTax ID only sent if need to determine the Plan ID58Insured's need'sInformation refers to the payers listed in field 50. In most cases this will be the patient name. When other coverage is available, the insured is indicated here.RR2010 RNM103, NM104, NM105 where NM101 = IOther insured is subscriber59P. RelEnter the patient's relationship to insured. For Medicaid programs the patient is the insured. Code 11: Patient is Insured the patient is the insured.RR2000 BSBR02Individual Relationship Code59P. RelEnter the patient's relationship to insured.RRR2000 BSBR02Individual Relationship Code59P. RelEnter the patient is the insured.Code 01: Patient is InsuredRR2000 B <th></th> <th></th> <th></th> <th></th> <th></th> <th></th> <th>7I Claim</th> <th></th>							7I Claim	
S7 A, B, COther (Billing) Provider IdentifierA unique Regulations.CC2010 AAREF02 where REF01 = 2010 BBTax ID57 A, B, COther (Billing) Provider IdentifierA unique identification number assigned to the provider submitting the bill by the health plan. Required for providers not beath plan listed in Field 56. Use this field to report other provider identifiers as assigned by the health plan listed in Field 50 A, B and C.CC2010 AAREF02 where REF01 = 2U58Insured's NameInformation refers in field 50. In most cases this will be the patient name. When other coverage is available, the insured is indicated here.RR2010 ANM103, NM101 = ILUse 2010BA is insured is subscriber Where NM101 = IL59P. RelEnter the patient's relationship to insured. For Medicaid programs the patient is the insured.RR2000 BSBR02Individual Relationship Code59P. RelEnter the patient's code 01: Patient is Insured.RRR2000 BSBR02Individual Relationship Code59P. RelEnter the patient's code 01: Patient is Insured.RRR2000 BSBR02Individual Relationship Code59P. RelEnter the patient is the insured.Code 01: Patient is InsuredRR2000 BSBR02Individual Relationship Code	Field #			or	or	Loop	Segment	Notes
B, C (Billing) Provider Identifier identification number assigned to the provider submitting the bill by the health plan. Required for providers not submitting NPI in field 56. Use this field to report other provider identifiers as assigned by the health plan listed in Field 50. A, B and C. AA where REF01 = 2010 Only sent if need to determine the Plan ID 58 Insured's Name Information refers to the payers listed in field 50. In most cases this will be the patient name. When other coverage is available, the insured is indicated here. R R 2010 NM103, NM104, NM105 Use 2010BA 59 P. Rel Enter the patient's relationship to insured. For Medicaid programs the patient is the insured. R R 2000 B SBR02 Individual Relationship Code 59 P. Rel Enter the patient's relationship to insured. For Medicaid programs the patient is the insured. R R 2000 B SBR02 Individual Relationship Code			defined in HIPAA					
Nameto the payers listed in field 50. In most cases this will be the patient name. When other coverage is available, the insured is indicated here.BANM104, NM101 = ILis insured is subscriber2330NM103, NM104, NM104, NM105 where NM101 = IIOther Insured NM104, NM104, NM105 where NM101 = II59P. RelEnter the patient's relationship to insured. For Medicaid programs the patient is the insured.RR2000 BSBR02Individual Relationship Code59Code 01: Patient is Insured.Code 01: Patient is Insured.RR2000 BSBR02Individual Relationship Code		(Billing) Provider	identification number assigned to the provider submitting the bill by the health plan. Required for providers not submitting NPI in field 56. Use this field to report other provider identifiers as assigned by the health plan listed in	C	C	AA 2010	where REF01 = EI REF02 where REF01 = G2 REF02 where REF01 =	Only sent if need to determine the Plan ID
59P. Rel Enter the patient's relationship to insured. For Medicaid programs the patient is the insured.RR2000 BSBR02Individual Relationship CodeCode 01: Patient is Insured Code 18: SelfCode 18: SelfCode 18: SelfRRRRR	58		to the payers listed in field 50. In most cases this will be the patient name. When other coverage is available, the insured is indicated	R	R	BA 2330 A	NM104, NM105 where NM101 = IL NM103, NM104, NM105 where	is insured is subscriber Other Insured
	59	P. Rel	relationship to insured. For Medicaid programs the patient is the insured. Code 01: Patient is	R	R			Relationship
	60	Insured's		R	R	2010	NM109	Insured's

UB-0 4	4 Claim For	m					
		X, 12X, 21X, 22X, 32X		Outpatient,	Bill Typ	es 13X, 23X	K, 33X, 83X
Paper (· · ·		71 Claim	
UB 04 F	Field				Field		
Field #	Field Description	Instructions and Comments	Required or Conditional *	Required or Conditional *	Loop	Segment	Notes
	Unique Identifier	Health Plan ID on the appropriate line, exactly as it appears on the patient's ID card on line B or C. Line A refers to the primary payer; B, secondary; and C, tertiary.			ВА	where NM101 = IL REF02 where REF01 = SY	Unique ID
61	Group Name		C	C	2000 B	SBR04	
62	Insurance Group No.	Use this field only when a patient has other insurance and group coverage applies. Do not use this field for individual coverage. Line A refers to the primary payer; B, secondary; and C, tertiary.	C	C	2000B	SBR03	Subscriber Group or Policy Number
63	Treatment Authorizati on Codes	Enter the Health Plan referral or authorization number. Line A refers to the primary payer; B, secondary; and C, tertiary.	R	R	2300	REF02 where REF01 = G1	Prior Authorization Number
64	DCN	Document Control Number. New field. The control number	С	С	2300	REF02 where REF01 =	Original Claim Number

UB-0 4	l Claim For	m					
		K, 12X, 21X, 22X, 32X		Outpatient,			K, 33X, 83X
Paper (UB 04 F					X12 83 Field	7I Claim	
Field #	Field Description	Instructions and Comments	Required or Conditional *	Required or Conditional *	Loop	Segment	Notes
		assigned to the original bill by the health plan or the health plan's fiscal agent as part of their internal control. Previously, field 64 contained the Employment Status Code. The ESC field has been eliminated. Note: Resubmitted claims must contain				F8	
65	Employer Name	the original claim ID. The name of the employer that provides health care coverage for the insured individual identified in field 58. Required when the employer of the insured is known to potentially be involved in paying this claim. Line A refers to the primary payer; B, secondary; and C, tertiary.	C	C	2320	SBR04	
66	Diagnosis and Procedure Code Qualifier (ICD Version Indicator)	The qualifier that denotes the version of Inter-national Classification of Diseases (ICD) reported.	Not Required	Not Required	N/A	N/A	Not Required
67	Prin. Diag. Cd. And Present on Admission	The appropriate ICD codes corresponding to all conditions that	R	R	2300	HIXX-2 HIXX-9	

UB-04	UB-04 Claim Form						
		K, 12X, 21X, 22X, 32X		Outpatient,			, 33X, 83X
Paper C						7I Claim	
UB 04 F Field #		Instructions and	Required	Required	Field Loop	Segment	Notes
	Description		or	or	гоор	Jeginene	Notes
	•		Conditional	Conditional			
			*	*			
	(POA) Indicator	coexist at the time of				Where HI01-1 =	
	Inuicator	service, that develop subsequently, or				ABK	
		that affect the				ndix	
		treatment received					
		and/or the length of					
		stay. Exclude					
		diagnoses that					
		relate to an earlier episode which have					
		no bearing on the					
		current hospital					
		service.					
		External diagnosis					
		codes cannot be					
		submitted as the					
		primary diagnosis.	-				
67 A	Other Diagnosis	The appropriate ICD	С	С	2300	HIXX-2	Other
- Q	Diagnosis Codes	codes correspond- ing to all conditions				HIXX-9	Diagnosis Information
	doues	that coexist at the				Where	mormation
		time of service, that				HI01-1 =	
		develop				ABF	
		subsequently, or					
		that affect the treatment received					
		and/or the length of					
		stay. Exclude					
		diagnoses that					
		relate to an earlier					
		episode which have					
		no bearing on the current hospital					
		service.					
68	Unlabeled	N/A	N/A	N/A	N/A	N/A	Not Mapped
(0	Field		D	D	2200		A data in the
69	Admitting Diagnosis	The appropriate ICD code describing the	R	R	2300	HI02-2	Admitting Diagnosis
	Code	patient's diagnosis at				Where	Diagilosis
		the time of				HI01-1=	

UB-0 4	l Claim For	'n					
Inpatien	t, Bill Types 11Σ	K, 12X, 21X, 22X, 32X		Outpatient,	Bill Typ	es 13X, 23X	K, 33X, 83X
Paper (7I Claim	
UB 04 F Field #		Instructions and Comments	Required or Conditional *	Required or Conditional *	Field Loop	Segment	Notes
		admission as stated by the physician. Required for inpatient and outpatient external diagnosis codes cannot be submitted as the primary diagnosis.				АВЈ	
70	Patient's Reason for Visit	The appropriate ICD code(s) describing the patient's reason for visit at the time of outpatient registration. Required for all outpatient visits. Up to three ICD codes may be entered in fields A, B and C.	C	R	2300	HIXX-2 Where HIXX- 1= APR Where XX =01, 02, 03	Patient Reason for Visit
71	Prospecti ve Payment System (PPS) Code	The PPS code assigned to the claim to identify the DRG based on the grouper software called for under contract with the primary payer. Required when the Health Plan/ Provider contract requires this information. Up to 4 digits.	C	C	2300	HI01-2 Where HI01-1 = DR	DIAGNOSIS Related Group (DRG) Information
72а-с	External Cause of Injury (ECI) Code	The appropriate ICD code(s) pertaining to external cause of injuries, poisoning, or adverse effect. External Cause of Injury diagnosis	С	C	2300		HIXX-1=BN or ABN External Cause of Injury

U <u>B-04</u>	Claim For	m					
1		K, 12X, 21X, 22X, 32X		Outpatient,	Bill Typ	es 13X, 23X	X, 33X, 83X
Paper C	Claim –				X12 837I Claim		
UB 04 F				-	Field		
Field #		Instructions and	-	Required	Loop	Segment	Notes
	Description	Comments	or	or			
			Conditional	Conditional *			
		codes cannot be					
		billed as primary					
		and/or admitting					
		diagnosis. Required					
		if applicable.					
73	Unlabeled	N/A	N/A	N/A	N/A	N/A	Not Mapped
	Field						
74	Principal	The appropriate ICD	С	С	2300	HI01-2	
	Procedur	code that identifies				HI01-4	
	e code	the principal				T A 71	
	and Date	procedure				Where	
		performed at the				H101-	
		claim level during the period covered				1=BRR	
		by this bill and the					
		corresponding date.					
		Inpatient facility –					
		Surgical procedure					
		code is required if					
		the operating room					
		was used.					
		Outpatient facility or					
		Ambulatory Surgical					
		Center – CPT, HCPCS					
		or ICD code is	R				
		required when a					
		surgical procedure is performed.		R			
74a-	Other	The appropriate ICD	C	C	2300	HIXX-2	Other
e	Procedure	codes identifying all	L	C	2300	Where	Procedure
C	Codes and	significant				H101-1 =	Information
	Dates	procedures other				BBQ	
		than the principal				C	
		procedure and the					
		dates (identified by					
		code) on which the					
		procedures were					
		performed.					
		Inpatient facility					
		- Surgical					
	l	procedure code is	1	1		l	

	4 Claim For				DUL	4.011 0.01	
-		K, 12X, 21X, 22X, 32X		Outpatient,			K, 33X, 83X
Paper (UB 04 F					X12 83 Field	7I Claim	
Field #		Instructions and Comments	Required or Conditional *	Required or Conditional *	Loop	Segment	Notes
		required when a surgical procedure is performed. Outpatient facility or Ambulatory Surgical Center – CPT, HCPCS or ICD code is required when a surgical procedure is performed.	С	С			
75	Unlabeled Field	N/A	N/A	N/A	N/A	N/A	Not mapped
76	Name and Identifiers NPI#/Qualif ier/ Other ID#	Enter the NPI of the physician who has primary responsibility for the patient's medical care or treatment in the upper line, and their name in the lower line, last name first. If the attending physician has another unique ID#, enter the appropriate descriptive two-digit qualifier followed by the other ID#. Enter the last name and first name of the Attending Physician Note : If a qualifier is entered, a secondary ID must be present, and if a secondary ID is present, then a qualifier must be present. Otherwise,		R	2310 A 2310 A 2310 A 2310 A	NM101=7 1 REF02 NM103 where NM101=7 1 NM104 where NM101=7 1	REF01=G2 Attending

UB-0 4	UB-04 Claim Form						
-		X, 12X, 21X, 22X, 32X		Outpatient,	Bill Typ	es 13X, 23X	K, 33X, 83X
Paper C UB 04 F					X12 83 Field	7I Claim	
Field #	Field Description	Instructions and Comments	Required or Conditional *	Required or Conditional *	Loop	Segment	Notes
		ZZ Attending Provider Taxonomy				PRV01 PRV03	
77	Operating Physician Name and Identifiers – NPI#/ Qualifier/ Other ID#	Enter the NPI of the physician who performed surgery on the patient in the upper line, and their name in the lower line, last name first. If the operating physician has another unique ID#, enter the appropriate descriptive two- digit qualifier followed by the other ID#. Enter the last name and first Name of the Attending Physician. Required when a surgical procedure code is listed.	R	R	2310 B 2310 B	NM103, NM104.	
78 - 79	Provider	Enter the NPI# of any physician, other than the attending physician, who has responsibility for the patient's medical care or treatment in the upper line, and their name in the lower line, last name first. If the other physician has another unique ID#, enter the appropriate descriptive two-digit qualifier followed by the other ID#.		R	2310 C 2310C 2310C	NM103, NM104, NM107, NM109 where NM101 = ZZ REF02 Where REF01 = G2	
80	Remarks	Area to capture	С	С	2300	NTE02	Billing Note

UB-0 4	l Claim For	m					
Inpatien	t, Bill Types 11λ	X, 12X, 21X, 22X, 32X		Outpatient,	Bill Typ	es 13X, 23X	K, 33X, 83X
Paper C	Claim –				X12 83	7I Claim	
UB 04 F	ield				Field		
Field #		Instructions and	Required	Required	Loop	Segment	Notes
	Description	Comments	or	or			
			Conditional *	Conditional *			
	Field	additional					
		information				Where	
		necessary to				NTE01=	
		adjudicate the claim.				ADD	
81CC	Code-Code	To report additional	С	С	2000A	PRV01	Billing
a-d	Field	codes related to				PRV03	Provider
		Form Locator					Taxonomy
		(overflow) or to					
		report externally					
		maintained codes					
		approved by the					
		NUBC for inclusion					
		in the institutional					
		data set.					
		B3 Billing Provider					
		Taxonomy					

Special Instructions and Examples for CMS 1500, UB-04 and EDI Claims Submissions

I. Supplemental Information

A. CMS 1500 Paper Claims – Field 24

Important Note: All unspecified Procedure or HCPCS codes require a narrative description be reported in the shaded portion of field 24. The shaded area of lines 1 through 6 allow for the entry of 61 characters from the beginning of 24A to the end of 24G.

The following are types of supplemental information that can be entered in the shaded lines of Item Number 24 (or 2410/LIN and CTP segments when submitting via 837):

- Anesthesia duration in hours and/or minutes with start and end times
- Narrative description of unspecified codes
- National Drug Codes (NDC) for drugs
- Vendor Product Number Health Industry Business Communications Council (HIBCC)
- Product Number Health Care Uniform Code Council Global Trade Item Number (GTIN) formerly Universal Product Code (UPC) for products
- Contract rate

The following qualifiers are to be used when reporting these services.

Qualifiers	Service
7	Anesthesia information
ZZ	Narrative description of unspecified code (all miscellaneous fields require this section be reported)
N4	National Drug Codes
VP	Vendor Product Number Health Industry Business Communications Council (HIBCC)
OZ	Product Number Health Care Uniform Code Council – Global Trade Item Number (GTIN)
CTR	Contract rate

To enter supplemental information, begin at 24A by entering the qualifier and then the information. Do not enter a space between the qualifier and the number/code/information. Do not enter hyphens or spaces within the number/code.

More than one supplemental item can be reported in the shaded lines of Item Number 24. Enter the first qualifier and number/code/information at 24A. After the first item, enter three blank spaces and then the next qualifier and number/code/information.

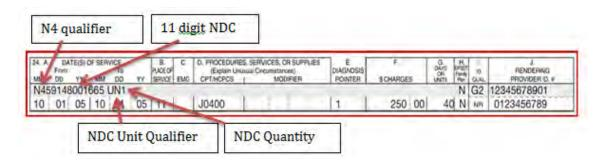
B. EDI – Field 24D (Professional)

Details pertaining to Anesthesia Minutes, and corrected claims may be sent in Notes (NTE) or Remarks (NSF format).

- Details sent in NTE that will be included in claim processing:
- Please include L1, L2, etc. to show line numbers related to the details. Please include these letters AFTER those specified below:
 - Anesthesia Minutes need to begin with the letters ANES followed by the specific times
 - Corrected claims need to begin with the letters RPC followed by the details of the original claim (as per contract instructions)
 - DME Claims requiring specific instructions should begin with DME followed by specific details

C. EDI – Field 33b (Professional)

Field 33b – Other ID# - Professional: 2310B loop, REF01=G2, REF02+=Plan's Provider Network Number. Less than 13 Digits Alphanumeric. Field is required. **Note:** do not send the provider on the 2400 loop. This loop is not used in determining the provider ID on the claims **D. EDI – Field 45 and 51 (Institutional)**



Field 45 – Service Date must not be earlier than the claim statement date.

Service Line Loop 2400, DTP*472

Claim statement date Loop 2300, DTP*434

Field 51 – Health Plan ID – the number used by the health plan to identify itself. Keystone First CHC's EDI Payer ID# is 42344.

D. EDI – Reporting DME

DME Claims requiring specific instructions should begin with DME followed by specific details. Example: NTE*ADD*DME AEROSOL MASK, USED W/DME NEBULIZER

E. Reporting NDC on CMS-1500 and UB-04 and EDI

- 1. NDC on CMS 1500
- NDC must be entered in the shaded sections of item 24A through 24G.
- Do not submit any other information on the line with the NDC; drug name and drug strength should not be included on the line with the NDC.
- To enter NDC information, begin at 24A by entering the qualifier N4 and then the 11 digit NDC information.
 - Do not enter a space between the qualifier and the 11 digit NDC number.
 - Enter the 11 digit NDC number in the 5-4-2 format (no hyphens).
 - Do not use 99999999999 for a compound medication, bill each drug as a separate line item with its appropriate NDC
- Enter the NDC quantity unit qualifier
 - o F2 International Unit
 - o GR Gram
 - o ML Milliliter
 - o UN Unit
- Enter the NDC quantity
 - Do not use a space between the NDC quantity unit qualifier and the NDC quantity
 - Note: The NDC quantity is frequently different than the HCPC code quantity Example of entering the identifier N4 and the NDC number on the CMS 1500 claim form:

2. NDC on UB-04

- NDC must be entered in Form Locator 43 in the Revenue Description Field.
- Do not submit any other information on the line with the NDC; drug name and drug strength should not be included on the line with the NDC.

- Report the N4 qualifier in the first two (2) positions, left-justified.
 - Do not enter spaces
 - Enter the 11 character NDC number in the 5-4-2 format (no hyphens).
 - Do not use 99999999999 for a compound medication, bill each drug as a separate line item with its appropriate NDC
- Immediately following the last digit of the NDC (no delimiter), enter the Unit of Measurement Qualifier.
 - o F2 International Unit
 - o GR Gram
 - o ML Milliliter
 - o UN Unit
- Immediately following the Unit of Measure Qualifier, enter the unit quantity with a floating decimal for fractional units limited to 3 digits (to the right of the decimal).
 - Any unused spaces for the quantity are left blank.

Note that the decision to make all data elements left-justified was made to accommodate the largest quantity possible. The description field on the UB-04 is 24 characters in length. An example of the methodology is illustrated below.

Ν	4	1	2	3	4	5	6	7	8	9	0	1	U	N	1	2	4	5	•	5	6	7	
---	---	---	---	---	---	---	---	---	---	---	---	---	---	---	---	---	---	---	---	---	---	---	--

3. NDC via EDI

The NDC is used to report prescribed drugs and biologics as required by government regulation.

EDI claims with NDC info must be reported in the LIN segment of Loop ID-2410. This segment is used to specify billing/reporting for drugs provided that may be part of the service(s) described in SV1. Please consult your EDI vendor if not submitting in X12 format for details on where to submit the NDC number to meet this specification.

When LIN02 equals N4, LIN03 contains the NDC number. This number should be 11 digits sent in the 5-4-2 format with no hyphens. Submit one occurrence of the LIN segment per claim line. Claims requiring multiple NDC's sent at claim line level should be submitted using CMS-1500 or UB-04 paper claim.

When submitting NDC in the LIN segment, the CTP segment is required. This segment is to be submitted with the Unit of Measure and the Quantity.

When submitting this segment, CTP03, Pricing; CTP04, Quantity; and CTP05, Unit of Measure are required.

II. Provider Preventable Conditions Payment Policy and Instructions for Submission of POA Indicators for Primary and Secondary Diagnoses

The Plan payment policy with respect to Provider Preventable Conditions (PPC) complies with the Patient Protection and Affordable Care Act of 2010 (ACA). The ACA defines PPCs to include two distinct categories: Health Care Acquired Conditions; and Other Provider-Preventable Conditions. It is the Plan's policy to deny payment for PPCs.

Health Care Acquired Conditions (HCAC) apply to Medicaid inpatient hospital settings only. An HCAC is defined as "condition occurring in any inpatient hospital setting, identified currently or in the future, as a hospital-acquired condition by the Secretary of Health and Human Services under Section 1886(d)(4)(D) of the Social Security Act. HCACs presently include the full list of Medicare's hospital acquired conditions, except for DVT/PE following total knee or hip replacement in pediatric and obstetric patients.

Other Provider-Preventable Conditions (OPPC) is more broadly defined to include inpatient and outpatient settings. An OPPC is a condition occurring in any health care setting that: (i) is identified in the Commonwealth of Pennsylvania State Medicaid Plan; (ii) has been found by the Commonwealth to be reasonably preventable through application of procedures supported by evidence-based guidelines; (iii) has a negative consequence for the Participant; (iv) can be discovered through an audit; and (v) includes, at a minimum, three existing Medicare National Coverage Determinations for OPPCs (surgery on the wrong patient, wrong surgery on a patient and wrong site surgery).

For a list of PPCs for which the Plan will not provide reimbursement, please refer to the Appendix of this Manual.

Submitting Claims Involving a PPC

In addition to broadening the definition of PPCs, the ACA requires payers to make *pre-payment* adjustments. That is, a PPC must be reported by the Provider at the time a claim is submitted.

There are some circumstances under which a PPC adjustment will not be taken, or will be lessened. For example:

- No payment reduction will be imposed if the condition defined as a PPC for a particular patient existed prior to the initiation of treatment for that patient by the Provider. Please refer to the Reporting a Present on Admission section for details.
- Reductions in Provider payment may be limited to the extent that the identified PPC would otherwise result in an increase in payment; and the Plan can reasonably isolate for nonpayment the portion of the payment directly related to treatment for, and related to the PPC.

Practitioner/Dental Providers

• If a PPC occurs, Providers must report the condition through the claims submission process. Note that this is required even if the Provider does not intend to submit a claim for reimbursement for the services. The requirement applies to Providers submitting claims on the CMS-1500 or 837-P forms, as well as and dental Providers billing via ADA claim form or 837D formats.

For professional service claims, please use the following claim type and format:

Claim Type:

• Report a PPC by billing the procedure of the service performed with the applicable modifier: PA (surgery, wrong body part); PB (Surgery, wrong patient) or PC (wrong site surgery) in 24D of the CMS 1500 claim form.

• Dental Providers must report a PPC on the paper ADA claim form using modifier PA, PB or PC on the claim line, or report modifiers PA, PB or PC in the remarks section or claim note of a dental claim form.

Claim Format:

• Report the external cause of injury codes, such as Y65.51, Y65.52 or Y65.53in field 21 [and/or] field 24E of the CMS 1500 claim form.

Inpatient/Outpatient Facilities

• Providers submitting claims for facility fees must report a PPC via the claim submission process. Note that this reporting is required even if the Provider does not intend to submit a claim for reimbursement of the services. This requirement applies to Providers who bill inpatient or outpatient services via UB-04 or 8371 formats.

For Inpatient facilities

When a PPC is not present on admission (POA) but is reported as a diagnosis associated with the hospitalization, the payment to the hospital will be reduced to reflect that the condition was hospital-acquired. When submitting a claim which includes treatment as a result of a PPC, facility providers are to include the appropriate ICD-10 diagnosis codes, including applicable external cause of injury on the claim in field 67 A – Q. Examples of ICD-10 and external cause of injury include:

- Wrong surgery on correct patientY65.51;
- Surgery on the wrong patient,Y65.52;
- Surgery on wrong site Y65.53
- If, during an acute care hospitalization, a PPC causes the death of a patient, the claim should reflect the Patient Status Code 20 "Expired".

For per-diem or percent of charge based hospital contracts, claims including a PPC must be submitted via paper claim with the patient's medical record. These claims will be reviewed against the medical record and payment adjusted accordingly. Claims with PPC will be denied if the medical record is not submitted concurrent with the claim. All information, including the patient's medical record and paper claim should be sent to:

Medical Claim Review C/O Keystone First CHC **P.O. Box 7146** London, KY 40742

For DRG-based hospital contracts, claims with a PPC will be adjudicated systematically, and payment will be adjusted based on exclusion of the PPC DRG. Facilities need not submit copies of medical records for PPCs associated with this payment type.

For Outpatient Providers

Outpatient facility providers submitting a claim that includes treatment required because of a PPC must include the appropriate ICD-10 diagnosis codes, including applicable external cause of injury

codes on the claim in field 67 A – Q. Examples of ICD-10 and external cause of injury codes diagnosis codes include:

- Wrong surgery on correct patientY65.51;
- Surgery on the wrong patient,Y65.52; and
- Surgery on wrong site Y65.53.

UB-04 or 837I

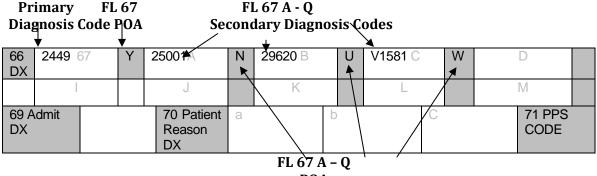
- Valid POA indicators are as follows, blanks are not acceptable:
- "Y" = Yes = present at the time of inpatient admission
- "N" = No = not present at the time of inpatient admission
- "U" = Unknown = documentation is insufficient to determine if condition was present at time of inpatient admission
- "W" = Clinically Undetermined = provider is unable to clinically determine whether condition was present at time of inpatient admission or not
- 1 = Exempt from POA reporting for paper claims
- Blank = Exempt from POA reporting for electronic claims

A. Reporting POA on the UB-04 Claim Form

<u>Fields 67 A – Q:</u>

• Valid primary and secondary diagnosis codes (up to 5 digits), are to be placed in the unshaded portion of 67 A – Q, followed by the applicable POA indicator (1 character) in the shaded portion of 67 A – Q.

Sample UB-04 populated with primary and secondary diagnosis codes, and POA indicators: FL 67



POA

B. Reporting POA in Electronic 837I Format

Provider is to submit their POA data via the NTE segment on all 837I claims, (005010X223A2), for Pennsylvania.

- Although this segment can repeat, Plan requires provider submit POA data on a single NTE Segment. No additional NTE segments with the letters POA will be validated.
- NTE segment must contain POA as the first three characters or the POA data will not be picked up. NTE*ADD*POA~
- NTE02 Segment must only contain details pertaining to the Principal and Other Diagnosis found in the HI segment with qualifiers BK for Principal and BF for Other Diagnosis prior to the ending Z (or X).

- The POA indicator for the BN External Cause of Injury on the NTE segment with POA is entered following the ending Z (or X). This is required by Change Healthcare (formerly Emdeon) for Medicare Claims as well.
- No POA Indicator is to be sent for the BJ/ZZ Admitting Diagnosis Data. Following the letters POA in the NTE Segment is to be only those identified on the Medicare Bulletin. 1, Y, N, U, W are valid, with ending characters of X or Z and E Code indicator.

Example:

1st claim: 1 Principal and 2 Other Diagnosis NTE*ADD*POAYNUZ~

2nd Claim: 1 Principal and 3 Other Diagnosis and an E Code NTE*ADD*POAYYNIZY~

Common Causes of Claim Processing Delays, Rejections or Denials

Authorization Invalid or Missing - A valid authorization number must be included on the claim form for all services requiring prior authorization.

Attending Physician ID Missing or Invalid – Inpatient claims must include the name of the physician who has primary responsibility for the patient's medical care or treatment, and the medical license number on the appropriate lines in field number 82 (Attending Physician ID) of the UB-04 (CMS 1450) claim form. A valid medical license number is formatted as 2 alpha, 6 numeric, and 1 alpha character (AANNNNNA) **OR** 2 alpha and 6 numeric characters (AANNNNN).

Billed Charges Missing or Incomplete – A billed charge amount must be included for each service/procedure/supply on the claim form.

Diagnosis Code Missing Required Digits – Precise coding sequences must be used in order to accurately complete processing. Review the ICD-10-CM or ICD-10 manual for the appropriate categories, subcategories, and extensions. Three-digit category codes are required at a minimum. Refer to the coding manuals to determine when additional alpha or numeric digits are required. Use "X" as a place holder where fewer than seven digits are required. Submit the correct ICD qualifier to match the ICD code being submitted.

Diagnosis, Procedure or Modifier Codes Invalid or Missing Coding from the most current coding manuals (ICD-10-CM, CPT or HCPCS) is required in order to accurately complete processing. All applicable diagnosis, procedure and modifier fields must be completed.

DRG Codes Missing or Invalid – Hospitals contracted for payment based on DRG codes must include this information on the claim form.

EOBs (Explanation of Benefits) from Primary Insurers Missing or Incomplete – A copy of the EOB from all third party insurers must be submitted with the original claim form. Include pages with run dates, coding explanations and messages. Payment from the previous payer may be submitted on the 837I or 837P. Besides the information supplied in this document, the line item details may be sent in the SVD segment. Include the adjudication date at the other payer in the DTP, qualifier 573. COB pertains to the other payer found in 2330B. For COB, the plan is consider the payer of last resort.

External Cause of Injury Codes – External Cause of Injury "E" diagnosis codes should not be billed as primary and/or admitting diagnosis. Include applicable POA Indicators with ECI codes.

Future Claim Dates – Claims submitted for Medical Supplies or Services with future claim dates will be denied, for example, a claim submitted on October 1 for bandages that are delivered for October 1 through October 31 will deny for all days except October 1.

Handwritten Claims – Handwritten claims are no longer accepted. Handwritten information often causes delays in processing or inaccurate payments due to reduced clarity, therefore handwritten claims will be rejected.

Highlighted Claim Fields (See Illegible Claim Information)

Illegible Claim Information – Information on the claim form must be legible in order to avoid delays or inaccuracies in processing. Review billing processes to ensure that forms are typed or printed in black ink, that no fields are highlighted (this causes information to darken when scanned or filmed), and that spacing and alignment are appropriate.

Incomplete Forms – All required information must be included on the claim forms in order to ensure prompt and accurate processing.

Participant Name Missing – The name of the Participant must be present on the claim form and must match the information on file with the Plan.

Participant Plan Identification Number Missing or Invalid – The Plan's assigned identification number must be included on the claim form or electronic claim submitted for payment.

Participant Date of Birth does not match Participant ID Submitted – a newborn claim submitted with the mother's ID number will be pended for manual processing causing delay in prompt payment.

Newborn Claim Information Missing or Invalid – Always include the first and last name of the mother and baby on the claim form. If the baby has not been named, insert "Baby Girl" or "Baby Boy" in front of the mother's last name as the baby's first name. Verify that the appropriate last name is recorded for the mother and baby.

Payer or Other Insurer Information Missing or Incomplete – Include the name, address and policy number for all insurers covering the Plan Participant.

Place of Service Code Missing or Invalid – A valid and appropriate two digit numeric code must be included on the claim form. Refer to CMS 1500 coding manuals for a complete list of place of service codes.

Provider Name Missing – The name of the provider of service must be present on the claim form and must match the service provider name and TIN on file with the Plan.

Provider NPI Number Missing or Invalid – The individual NPI and group NPI numbers for the service provider must be included on the claim form.

Revenue Codes Missing or Invalid – Facility claims must include a valid four-digit numeric revenue code. Refer to UB-04 coding manuals for a complete list of revenue codes.

Spanning Dates of Service Do Not Match the Listed Days/Units – Span-dating is only allowed for identical services provided on consecutive dates of service. Always enter the corresponding number of consecutive days in the days/unit field.

Signature Missing – The signature of the practitioner or provider of service must be present on the claim form and must match the service provider name, NPI and TIN on file with the Plan.

Tax Identification Number (TIN) Missing or Invalid - The Tax I. D. number <u>must be present and</u> <u>must match the service provider name and payment entity</u> (vendor) on file with the Plan.

Taxonomy – The provider's taxonomy number is required wherever requested in claim submissions.

CMS-1500 field 19 (Rendering Taxonomy) and 33b (Billing Taxonomy)

UB04 field 76 (Attending Taxonomy) and 81 (Billing Taxonomy)

Third Party Liability (TPL) Information Missing or Incomplete – Any information indicating a work related illness/injury, no fault, or other liability condition must be included on the claim form. Additionally, a copy of the primary insurer's explanation of benefits (EOB) or applicable documentation must be forwarded along with the claim form.

Type of Bill – A code indicating the specific type of bill (e.g., hospital inpatient, outpatient, replacements, voids, etc.). The first digit is a leading zero. Do not include the leading zero on electronic claims. Adjusted claims may be sent via paper or EDI.

<u>Important Billing Reminders</u>:

- Include all primary and secondary diagnosis codes on the claim. All primary and secondary diagnosis codes must have a corresponding POA indicator.
- Missing or invalid data elements or incomplete claim forms will cause claim processing delays, inaccurate payments, rejections or denials.
- Regardless of whether reimbursement is expected, the billed amount of the service must be documented on the claim. Missing charges will result in rejections or denials.
- All billed codes must be complete and valid for the time period in which the service is rendered. Incomplete, discontinued, or invalid codes will result in claim rejections or denials.
- State level HCPCS coding takes precedence over national level codes unless otherwise specified in individual provider contracts.
- Append the appropriate modifiers to the HCPCS/CPT code when performing a service or separate, distinct or independent procedure on the same day that a procedure or other service is performed.
- The services billed on the claim form should exactly match the services and charges detailed on the accompanying EOB. If the EOB charges appear different due to global coding requirements of the primary insurer, submit claim with the appropriate coding which matches the total charges on the EOB.
- Submitting the original copy of the claim form will assist in assuring claim information is legible.

- The *individual provider name* and NPI number as opposed to the group NPI number must be indicated on the claim form.
- Reimbursement for all rendering network providers for claims subject to the ordering/referring/prescribing (ORP) requirement is determined by validating that participating ordering/referring/prescribing Practitioners have a valid Pennsylvania Medical Assistance (MA) Provider ID. Claims subject to the ORP requirement will be denied when billed with the NPI of a network ordering/referring/prescribing provider that is not enrolled in MA. For more information on claims subject to ORP requirements please go to https://www.keystonefirstpa.com/pdf/provider/communications/bulletins/mab-99-17-02.pdf
- Do not highlight any information on the claim form or accompanying documentation. Highlighted information will become illegible when scanned or filmed.
- Do not attach notes to the face of the claim. This will obscure information on the claim form or may become separated from the claim prior to scanning.
- Although the newborn claim is submitted under the mother's ID, the claim must be processed under the baby's ID. The claim will not be paid until the state confirms eligibility and enrollment in the plan.
- The claim for baby *must* include the *baby's date of birth* as opposed to the mother's date of birth. Claim must also include *baby's birth weight (value code 54).*
- On claims for twins or other multiple births, indicate the birth order in the patient name field, e.g., Baby Girl Smith *A*, Baby Girl Smith *B*, etc.
- Date of service and billed charges should exactly match the services and charges detailed on the accompanying EOB. If the EOB charges appear different due to global coding requirements of the primary insurer, submit claim with the appropriate coding which matches the total charges on the EOB.
- The *individual service provider name and NPI number* must be indicated on all claims, including claims from outpatient clinics. Using only the group NPI or billing entity name and number will result in rejections, denials, or inaccurate payments.
- When the provider or facility has more than one NPI number, use the NPI number that matches the services submitted on the claim form. Imprecise use of NPI number's results in inaccurate payments or denials.
- When submitting electronically, the provider NPI number must be entered at the claim level as opposed to the claim line level. Failure to enter the provider NPI number at the claim level will result in rejection. Please review the rejection report from the EDI software vendor each day.
- Claims without the provider signature will be rejected. The provider is responsible for resubmitting these claims within 180 calendar days from the date of service.
- Claims without a tax identification number (TIN) will be rejected. The provider is responsible for re-submitting these claims within 180 calendar days from the date of service.
- Any changes in a participating provider's name, address, NPI number, or tax identification number(s) must be reported to the Plan immediately. Contact your Provider Account Executive to assist in updating the Plan's records.
- The PA Aligned product (Community Health Choice/DNSP) includes both Medicare and Medicaid benefits, where Medicare is Primary and Medicaid is Secondary. Currently for this product, single claim submission is required and In return, providers would receive two 835 Electronic remits and Paper remits with same claim ID one with Primary Medicare payment details and other with Secondary Medicaid payment details.

835 Electronic Remit

• Below is information indicates how 835 remit can be identified for Medicare and Medicaid coverage.

Split 835 ERA for Dual Coverage	Comments
BPR*I*71*C*CHK*********20181127	
TRN*1*11111111*Tax ID	For Medicare coverage CLP06 Value
N1*PR*Plan Name	would be –
CLP*0*1*572*70.65*64.47*MA*23001367000~	
NM1*QC*1*MEMBER*NAME****MI*222222222~	MA for Medicare Part A
DTM*050*20181120~	• MB for Medicare Part B
AMT*AU*70.65~	
SVC*HC:73562:TC*286*17.12*0320~	Medicare coverage paid \$70.65
DTM*472*20181015~	
CAS*CO*235*.35**131*217.72~	
CAS*PR*1*46.44**2*4.37~	For Medicaid coverage CLP06 Value
AMT*B6*68.28~	would be –
SVC*HC:73562:TC*286*53.53*0320~	
DTM*472*20181015~	MC for Medicaid
CAS*CO*235*1.09**131*217.72~	
CAS*PR*2*13.66~	Medicaid coverage paid \$0.35
AMT*B6*68.28~	
CLP*0*2*572*.35*1*MC*23001367000~	
NM1*QC*1*MEMBER*NAME****MI*222222222~	
DTM*050*20181120~	
AMT*AU*.35~	
SVC*HC:73562:TC*286*.35*0320~	
DTM*472*20181015~	
CAS*PR*3*1~	
CAS*CO*45*284.65~	
AMT*B6*17.82~	
LQ*HE*N381~	
SVC*HC:73562:TC*286*0*0320~	
DTM*472*20181015~	
CAS*CO*45*286~	
AMT*B6*17.82~	
LQ*HE*N381~	

Paper Remit

Below information indicates how Paper remit will be shown for Medicare and Medicaid coverage for single claim ID.

	er ID:			NPI #:			ber ID: 🗰 Name: 🗖		-		0.000	ient ID: aim ID: 23	3001367000		1 E G
Plan Type	Date of Service	Proc/Rev DRG Code	Mod	Description	Qty	Charged Amount	Allowed Amount	OIC	COB	Deductible	Coins	Co Pay	Withhold	Amount Paid	Adjulen
Medicare	10/15/18-10/15/18	73562 0320		Radiologic examination, kne	001	286.00	68.28	0.00	0.00	46.44	4.37	0.00	0.35	17.12	131 N381 PDC SEC
Medicare	10/15/18-10/15/18	73562 0320		Radiologic examination, kne	001	286.00	68.28	0.00	0.00	0.00	13.66	0.00	1.09	53.53	131 N381 PDC SEC
												Interest	Payment	0.00	
Dat	dian & Deserves all											Duion	Payment	0.00	
ra	tient Responsib	mry: 64.4	1									F1101	rayment	0.00	
га	tient Kesponsio	ility: 64.4	/	Claim Total		572.00						F1101 .	rayment	70.65	1
Provide			/	Claim Total		· · · · · ·	ber ID:				Pati	ient ID:	rayment		
Provide		-		NPI #:		Mem	ber ID: 🛲		-			ient ID:	3001367000	70.65	
Provide	er ID:	-		NPI #:	Qty	Mem			сов	Deductible		ient ID:		70.65	Adj/Den
Provide Provide Plan Type	er ID: 2000	Proc/Rev DRG Code		NPI #:	Qty 001	Mem Member Charged	Name: Allowed				Cl	ient ID: aim ID: 23	3001367000 Withhold	70.65	Adj/Den 45 N381 PXN
Provide Provide Plan Type Medicaid	er ID: and the second sec	Proc/Rev DRG Code 73562 0320		NPI #:		Member Charged Amount	Name: Allowed Amount	OIC	сов	0.00	Cl: Coins	ient ID: aim ID: 23 Co Pay	0001367000 Withhold	70.65 Amount Paid	
Provide Provide Plan Type Medicaid	er ID: er Name: Date of Service 10/15/18-10/15/18	Proc/Rev DRG Code 73562 0320		NPI #:	001	Memi Member Charged Amount 286.00	Name: Allowed Amount 17.82	0IC 0.00	сов 17.12	0.00	Cla Coins 0.00	ient ID: aim ID: 23 Co Pay 1.00 0.00	0001367000 Withhold	70.65 Amount Paid 0.35	45 N381 PXN
Provide Provide Plan Type Medicaid Medicaid	er ID: er Name: Date of Service 10/15/18-10/15/18	Proc/Rev DRG Code 73562 0320 73562 0320	Mod	NPI #:	001	Memi Member Charged Amount 286.00	Name: Allowed Amount 17.82	0IC 0.00	сов 17.12	0.00	Cla Coins 0.00	ient ID: aim ID: 23 Co Pay 1.00 0.00 Interest	0001367000 Withhold 0.00 0.00	70.65) Amount Paid 0.35 0.00	45 N381 PXN

First claim details with Plan Type "Medicare" indicate Primary Medicare processing

Second claim details with Plan Type "Medicaid" indicate Secondary Medicaid processing

Primary paid amount is displayed as COB amount in Secondary coverage

SEQ – When applicable, 2% Sequestration (Withhold) is applied to Medicare Paid amount and adjustment reason is updated for Medicare claim lines with Sequestration amounts.

Effective April 1, 2019, if there is a third-party resource regarding a payment for prenatal care, providers are to submit claims to that resource prior to submitting a claim for prenatal services to Keystone First or Keystone First CHC.

Providers must verify whether a participant has insurance coverage in addition to Medical Assistance (MA). Providers can verify Participant eligibility and benefits through any of the following methods:

NaviNet (www.navinet.net)

Keystone First eligibility line – **1-800-521-6007**

Pennsylvania Eligibility Verification System (EVS) – 1-800-766-5387

Electronic Data Interchange (EDI) for Medical and Hospital Claims

Electronic Data Interchange (EDI) allows faster, more efficient and cost-effective claim submission for providers. EDI, performed in accordance with nationally recognized standards, supports the health care industry's efforts to reduce administrative costs.

The benefits of billing electronically include:

- Reduction of overhead and administrative costs. EDI eliminates the need for paper claim submission. It has also been proven to reduce claim re-work (adjustments).
- Receipt of clearinghouse reports makes it easier to track the status of claims.
- Faster transaction time for claims submitted electronically. An EDI claim averages about 24 to 48 hours from the time it is sent to the time it is received. This enables providers to easily track their claims.
- Validation of data elements on the claim form. By the time a claim is successfully received electronically, information needed for processing is present. This reduces the chance of data entry errors that occur when completing paper claim forms.
- Quicker claim completion. Claims that do not need additional investigation are generally processed quicker. Reports have shown that a large percentage of EDI claims are processed within 10 to 15 days of their receipt.

All the same requirements for paper claim filing apply to electronic claim filing.

Important: Please allow for normal processing time before resubmitting the claim either through EDI or paper claim. This will reduce the possibility of your claim being rejected as a duplicate claim.

Important: In order to verify satisfactory receipt and acceptance of submitted records, please review both the Change Healthcare Acceptance report, and the R059 Plan Claim Status Report.

Refer to the Claim Filing section for general claim submission guidelines.

Electronic Claims Submission (EDI)

The following sections describe the procedures for electronic submission for hospital and medical claims. Included are a high level description of claims and report process flows, information on unique electronic billing requirements, and various electronic submission exclusions.

Hardware/Software Requirements

There are many different products that can be used to bill electronically. As long as you have the capability to send EDI claims to Change Healthcare, whether through direct submission or through another clearinghouse/vendor, you can submit claims electronically.

Contracting with Change Healthcare and Other Electronic Vendors

If you are a provider interested in submitting claims electronically to the Plan but do not currently have Change Healthcare EDI capabilities, you can contact the Change Healthcare Provider Support Line at **1-800-845-6592**. You may also choose to contract with another EDI clearinghouse or vendor who already has Change Healthcare capabilities.

Contacting the EDI Technical Support Group

Providers interested in sending claims electronically may contact the EDI Technical Support Group for information and assistance in beginning electronic submissions.

When ready to proceed:

- Read over the instructions within this booklet carefully, with special attention to the information on exclusions, limitations, and especially, the rejection notification reports.
- Contact your EDI software vendor and/or Change Healthcare to inform them you wish to initiate electronic submissions to the Plan.
- Be prepared to inform the vendor of the Plan's electronic payer identification number.

Important: Change Healthcare is the largest clearinghouse for EDI Healthcare transactions in the world. It has the capability to accept electronic data from numerous providers in several standardized EDI formats and then forwards accepted information to carriers in an agreed upon format.

Important: Contact EDI Technical Support at 1-877-234-2460

or by email at edi.kfchc@keystonefirstchc.com.

Important: Providers using Change Healthcare or other clearinghouses and vendors are responsible for arranging to have rejection reports forwarded to the appropriate billing or open receivable departments.

Important: the Payer ID for Keystone First CHC is 42344

NOTE: Plan payer specific edits are described in Exhibit 99 at Change Healthcare.

Specific Data Record Requirements

Claims transmitted electronically must contain all the same data elements identified within the Claim Filing section of this booklet. Change Healthcare or any other EDI clearinghouse or vendor may require additional data record requirements.

Electronic Claim Flow Description

In order to send claims electronically to the Plan, all EDI claims must first be forwarded to Change Healthcare. This can be completed via a direct submission or through another EDI clearinghouse or vendor.

Once Change Healthcare receives the transmitted claims, the claim is validated for HIPAA compliance and the Plan's Payer Edits as described in Exhibit 99 at Change Healthcare. Claims not meeting the requirements are immediately rejected and sent back to the sender via a Change Healthcare error report. The name of this report can vary based upon the provider's contract with their intermediate EDI vendor or Change Healthcare.

Accepted claims are passed to the Plan, and Change Healthcare returns an acceptance report to the sender immediately.

Claims forwarded to the Plan by Change Healthcare are immediately validated against provider and Participant eligibility records. Claims that do not meet this requirement are rejected and sent back to Change Healthcare, which also forwards this rejection to its trading partner – the intermediate EDI vendor or provider. Claims passing eligibility requirements are then passed to the claim processing queues. **Claims are not considered as received under timely filing guidelines if rejected for missing or invalid provider or Participant data**.

Providers are responsible for verification of EDI claims receipts. Acknowledgements for accepted or rejected claims received from Change Healthcare or other contracted EDI software vendors, must be reviewed and validated against transmittal records daily.

Since Change Healthcare returns acceptance reports directly to the sender, submitted claims not accepted by Change Healthcare are not transmitted to the Plan.

- If you would like assistance in resolving submission issues reflected on either the Acceptance or R059 Plan Claim Status reports, contact the Change Healthcare Provider Support Line at **1-800-845-6592.**
- If you need assistance in resolving submission issues identified on the R059 Plan Claim Status report, contact the EDI Technical Support Hotline at **1-877-234-2460** or by email at: edi.kfchc@keystonefirstchc.com.

Important: Rejected electronic claims may be resubmitted electronically once the error has been corrected.

Important: Change Healthcare will produce an Acceptance report * and a R059 Plan Claim Status Report** for *its* trading partner whether that is the EDI vendor or provider. Providers using Change Healthcare or other clearinghouses and vendors are responsible for arranging to have these reports forwarded to the appropriate billing or open receivable departments.

* An Acceptance report verifies acceptance of each claim at Change Healthcare.

** A R059 Plan Claim Status Report is a list of claims that passed Change Healthcare's validation edits. However, when the claims were submitted to the Plan, they encountered provider or Participant eligibility edits.

Important: Claims are not considered as received under timely filing guidelines if rejected for missing or invalid provider or Participant data.

Timely Filing Note: Your claims must be received by the EDI vendor by 9 p.m. in order to be transmitted to the Plan the next business day.

Important: Contact Change Healthcare Provider Support Line at **1-800-845-6592**.

Important: Claims submitted can only be verified using the Accept and/or Reject Reports. Contact your EDI software vendor or Change Healthcare to verify you receive the reports necessary to obtain this information.

Important: When you receive the Rejection report from Change Healthcare or your EDI vendor, the plan does not receive a record of the rejected claim.

Invalid Electronic Claim Record Rejections/Denials

All claim records sent to the Plan must first pass Change Healthcare HIPAA edits and Plan specific edits prior to acceptance. Claim records that do not pass these edits are invalid and will be rejected without being recognized as received at the Plan. In these cases, the claim must be corrected and re-submitted within the required filing deadline of 180 calendar days from the date of service. It is important that you review the Acceptance or R059 Plan Claim Status reports received from Change Healthcare or your EDI software vendor in order to identify and re-submit these claims accurately.

Plan Specific Electronic Edit Requirements

The Plan currently has two specific edits for professional and institutional claims sent electronically.

837P –005010X222A1– Provider ID Payer Edit states the ID must be less than 13 alphanumeric digits.

837I – 005010X223A2 – Provider ID Payer Edit states the ID must be less than 13 alphanumeric digits.

Exclusions

Certain claims are excluded from electronic billing. These exclusions fall into two groups and apply to inpatient and outpatient claim types.

Excluded Claim Categories. At this time, these claim records must be submitted on paper. Claim records for medical, administrative or claim appeals

Excluded Provider Categories. Claims issued on behalf of the following providers must be submitted on paper.

Providers not transmitting through Change Healthcare or providers sending to Vendors that are not transmitting (through Change Healthcare) NCPDP Claims

Pharmacy (through Change Healthcare)

Important: Requests for adjustments may be submitted by telephone to:

Provider Claim Services: 1-800-521-6007

If you prefer to write, please be sure to stamp each claim submitted "corrected" or "resubmission" and address the letter to:

Claim Processing Department Keystone First CHC P.O. Box **7146** London, KY 40742-7146

A Dispute is a verbal or written expression of dissatisfaction by a Network Provider regarding a Keystone First CHC decision that directly impacts the Network Provider. Disputes are generally administrative in nature and do not include decisions concerning medical necessity.

Submit written disputes to:

Informal Practitioner Dispute P.O. Box **7146** London, KY 40742-7146

An appeal is a written request from a Health Care Provider for the reversal of a denial by Keystone First CHC, through its Formal Provider Appeals Process, with regard to two (2) major types of issues:

- 1. Disputes involving medical necessity and not resolved to the Network Provider's satisfaction through Keystone First's Informal Provider Dispute Process
- 2. Denials for services already rendered by the Health Care Provider to a Participant including, denials that:
 - (a) do not clearly state the Health Care Provider is filing a Participant Complaint or Grievance on behalf of a Participant or

2020-2021

(b) do not contain a Participant consent for a Participant Complaint or a consent that conforms with applicable law for a Grievance filed by a Health Care Provider on behalf of a Participant

Outpatient medical appeals must be submitted in writing to:

Provider Appeals Department Keystone First CHC P.O. Box **80113** London, KY 40742-0113

Inpatient medical appeals must be submitted in writing to:

Provider Appeals Department Keystone First CHC P.O. Box **80111** London, KY 40742-0111

Refer to the Provider Manual on the Provider Center online at: <u>www.keystonefirstchc.com</u> for complete instructions on submitting administrative or medical appeals.

Common Rejections

Invalid Electronic Claim Records - Common Rejections from Change Healthcare

Claims with missing or invalid batch level records

Claim records with missing or invalid required fields

Claim records with invalid (unlisted, discontinued, etc.) codes (CPT-4, HCPCS, ICD-10, etc.)

Claims without provider numbers

Claims without Participant numbers

Claims in which the date of birth submitted does not match the Participant ID.

Invalid Electronic Claim Records – Common Rejections from the Plan (EDI Edits within the Claim System)

Claims received with invalid provider numbers

Claims received with invalid Participant numbers

Claims received with invalid Participant date of birth

Claims without Billing Taxonomy IDs, Attending Taxonomy IDs, Rendering Taxonomy IDs

Resubmitted Professional Corrected Claims

Providers using electronic data interchange (EDI) can submit "professional" corrected claims* electronically rather than via paper to the Plan.

* A corrected claim is defined as a resubmission of a claim with a specific change that you have made, such as changes to CPT codes, diagnosis codes or billed amounts. It is not a request to review the processing of a claim. Any claim that is resubmitted must be billed as a corrected or replacement claim and must include the original claim number.

Your EDI clearinghouse or vendor needs to:

2020-2021

- Use "7" for replacement of a prior claim utilizing bill type in loop 2300, CLM05-03 (837P)
- Use "8" for void/cancel of prior claim, utilizing bill type in loop 2300, CLM05-03 (837P)
- Include the original claim number in segment REF01=F8 and REF02=the original claim number; no dashes or spaces
- **Do** include the plan's claim number in order to submit your claim with the 7 or 8
- **Do** use this indicator for claims that were previously processed (approved or denied)
- **Do not** use this indicator for claims that contained errors and were not processed (rejected upfront)
- **Do not** submit corrected claims electronically and via paper at the same time
 - For more information, please contact the EDI Hotline **at 1-877-234-2460** or: **edi.kfchc@keystonefirstchc.com**.
 - Providers using our NaviNet portal, (<u>www.navinet.net</u>) can view their corrected claims faster than available with paper submission processing.

Important: Claims *originally rejected for missing or invalid data elements* must be corrected and resubmitted within 180 calendar days from the date of service. Rejected claims are not registered as received in the claim processing system. (Refer to the definitions of rejected and denied claims on page 5.)

Important: Before resubmitting claims, check the status of your submitted claims online at www.navinet.net

Important: Corrected Professional Claims may be sent in on paper via CMS 1500 or via EDI.

If sending paper, please stamp each claim submitted "corrected" or "resubmission" and send all corrected or resubmitted claims to:

Claim Processing Department

Claim Processing Department Keystone First CHC (no Medicare): Keystone First CHC P.O. Box **7146** London, KY 40742-7146

Claim Processing Department Keystone First CHC (w/ Medicare): Keystone First CHC P.O. Box **7143** London, KY 40742-7143

Important: Corrected Institutional and Professional claims can be resubmitted electronically using the appropriate bill type to indicate that it is a corrected claim.

Contact Change Healthcare Provider Support Line at: 1-800-845-6592

Contact EDI Technical Support at: 1-877-234-2460

Important: Provider NPI number validation is not performed at Change Healthcare. Change Healthcare will reject claims for provider NPI only if the provider number fields are empty.

Important: The Plan's Provider ID is recommended as follows:

837P – Loop 2310B, REF*G2[PIN]

837I – Loop 2310A, REF*G2 [PIN]

NPI Processing – The Plan's Provider Number is determined from the NPI number using the following criteria:

- 1. Plan ID, Tax ID and NPI number
- 2. If no single match is found, the Service Location's ZIP code is used
- 3. If no service location is include, the billing address ZIP code will be used
- 4. If no single match is found, the Taxonomy is used
- 5. If no single match is found, the required Taxonomy is used
- 6. If a plan provider ID is sent using the G2 qualifier, it is used as provider on the claim. The legacy Plan ID is used as the primary ID on the claim
- 7. If you have submitted a claim, and you have not received a rejection report, but are unable to locate your claim via NaviNet, it is possible that your claim is in review by the Plan. Please check with provider services and update you NPI data as needed. It is essential that the service location of the claim match the NPI information sent on the claim in order to have your claim processed effectively.

Electronic Billing Inquiries

Action	Contact
If you would like to transmit claims	Contact Change Healthcare Provider Support Line at:
electronically	1-800-845-6592
If you have general EDI questions	Contact EDI Technical Support at: 1-877-234-2460
	Or via email: edi.kfchc@keystonefirstchc.com
If you have questions about specific claims	Contact your EDI Software Vendor or call the Change
transmissions or acceptance and R059 -	Healthcare Provider Support Line at 1-800-845-6592
Claim Status reports.	
If you have questions about your R059 –	Contact Provider Claim Services at- 1-800-521-6007
Plan Claim Status (receipt or completion	
dates)	
If you have questions about claims that are	Contact Provider Claim Services at 1-800-521-6007
reported on the Remittance Advice	
If you need to know your provider NPI	Contact Provider Claim Services at 1-800-521-6007
number	
If you would like to update provider,	Notify Provider Network Management in writing at:
payee, NPI, tax ID number or payment	Keystone First CHC
address information	200 Stevens Drive
	Philadelphia, PA 19113
For questions about changing or verifying	Or by fax at: 215-937-5343
provider information	
If you would like information on the 835	Contact your EDI Vendor
Remittance Advice:	
Check the status of your claim:	Review the status of your submitted claims on NaviNet at
	<u>www.navinet.net</u>
Sign up for NaviNet	www.navinet.net
	NaviNet Customer Service: 1-888-482-8057

Tips for Accurate Diagnosis Coding: How to Minimize Retrospective Chart Review

What is the Risk Score Adjustment Model?

The Department of Human Services (DHS) utilizes medical encounter data supplied by the Plan to evaluate disease severity and risk of increased medical expenditures. DHS employs the Chronic Illness and Disability Payment System (CDPS), a diagnostic classification system, to support health-based capitation payments to the Plan. Accurate payments from DHS help us ensure that providers are reimbursed appropriately for services provided to our Participants.

• We must obtain health status documentation from the diagnoses contained in claims data.

Why are retrospective chart reviews necessary?

Although the Plan captures information through claims data, certain diagnosis information is commonly contained in medical records but is not reported via claim submission. Complete and accurate diagnosis coding will minimize the need for retrospective chart reviews.

What is the significance of the ICD-10-CM Diagnosis code?

International Classification of Diseases-10th Edition-Clinical Modification (ICD-10-CM) codes are identified as 3 to 7 alpha-numeric codes used to describe the clinical reason for a patient's treatment and a description of the patient's medical condition or diagnosis (rather than the service performed).

- Chronic diseases treated on an ongoing basis may be coded and reported as many times as the patient receives treatment and care for the condition(s).
- Do not code conditions that were previously treated and no longer exist. However, history codes may be used as secondary codes if the historical condition or family history has an impact on current care or influences treatment.
- Per the ICD-10-CM Official Guidelines for Coding and Reporting (October, 1, 2015), providers must code all documented conditions that were present at time of the encounter/visit, and require or affect patient care treatment or management.

Have you coded for all chronic conditions for the Participant?

Examples of disease conditions that should always be considered and included on the submission of the claim if they coexist at the time of the visit:

Amputation status Bipolar disorder Cerebral vascular disease COPD Chronic renal failure Congestive heart failure CAD Depression Diabetes mellitus Dialysis status Drug/alcohol psychosis Drug/alcohol dependence HIV/AIDS Hypertension Lung, other severe cancers Metastatic cancer, acute leukemia Multiple sclerosis Paraplegia Quadriplegia Renal failure Schizophrenia Simple chronic bronchitis Tumors and other cancers (Prostate, breast, etc.)

What are your responsibilities?

Physicians must accurately report the ICD-10-CM diagnosis codes to the highest level of specificity.

- For example, a diabetic with neuropathy should be reported with the following primary and secondary codes:
 - E11.40 Diabetes with neurological manifestations and E08.40 for diabetic polyneuropathy

Accurate coding can be easily accomplished by keeping accurate and complete medical record documentation.

Documentation Guidelines

- Reported diagnoses must be supported with medical record documentation.
- Acceptable documentation is clear; concise, consistent, complete, and legible.

Physician Documentation Tips

- First list the ICD-10CM code for the diagnosis, condition, problem or other reason for the encounter visit shown in the medical record to be chiefly responsible for the services provided.
- Adhere to proper methods for appending (late entries) or correcting inaccurate data entries, such as lab or radiology results.
- Strike through, initial, and date. Do not obliterate.
- Use only standard abbreviations.
- Identify patient and date on each page of the record. •
- Ensure physician signature and credentials are on each date of service documented. •
- Update physician super bills annually to reflect updated ICD-10CM coding changes, and the addition of new ICD-10CM codes.

Physician Communication Tips

When used, the SOAP note format can assist both the physician and record reviewer/coder in identifying key documentation elements.

SOAP stands for:

Subjective: How the patients describe their problems or illnesses.

Objective: Data obtained from examinations, lab results, vital signs, etc.

Assessment: Listing of the patient's current condition and status of all chronic conditions. Reflects how the objective data relate to the patient's acute problem.

Plan: Next steps in diagnosing problem further, prescriptions, consultation referrals, patient education, and recommended time to return for follow-up.

Supplemental Information:

Audiology

Ambulance **Chiropractic Care** Anesthesia Dialysis Durable Medical Equipment (DME)

2020-2021

Factor Carve Out Family Planning Home Health Care (HHC) Infusion Therapy Injectable Drugs

Maternity Multiple Surgical Reduction Payment Policy Physical/Occupational and Speech Therapies Termination of Pregnancy Most Common Claims Errors

Ambulance

Ground and Air Ambulance Services are billed on CMS 1500 or 837 Format

When billing for Procedure Codes A0425 – A0429 and A0433 – A0434 for Ambulance Transportation services, the provider must also enter a valid 2-digit modifier at the end of the associated 5-digit Procedure Code. Different modifiers may be used for the same Procedure Code.

- Providers must bill the transport codes with the appropriate destination modifier.
- Mileage must also be billed with the ambulance transport code and be billed with the appropriate transport codes.
- Providers who submit transport codes without a destination modifier will be denied for invalid/missing modifier.
- Providers who bill mileage alone will be denied for invalid/inappropriate billing.
- Mileage when billed will only be paid when billed in conjunction with a PAID transport code.
- A second trip is reimbursed if the recipient is transferred from first hospital to another hospital on same day in order to receive appropriate treatment. Second trip must be billed with a (HH) destination modifier.
- For 837 claims, all ambulance details are required. Ambulance Transport information; Ambulance Certification; pick-up and drop-off locations.

<u>Procedure Code Modifiers</u>: The following procedure code modifiers are required with all transport procedure codes. The first place alpha code represents the origin and the second place alpha code represents the client's destination. Codes may be used in any combination unless otherwise noted.

- D Diagnostic or therapeutic site (other than physician's office or hospital)
- E Residential, domiciliary or custodial facility (other than skilled nursing facility)
- G Hospital-based dialysis facility (hospital or hospital-related)
- H Hospital
- I Site of transfer (e.g., airport or helicopter pad) between modes of ambulance transport
- J Non hospital-based dialysis facility
- N Skilled nursing facility
- P Physician's office (includes HMO non-hospital facility, clinic, etc.)
- R Residence
- S Scene of accident or acute event

X - (DESTINATION CODE ONLY) Intermediate stop at physician's office enroute to the hospital (includes HMO non-hospital facility, clinic, etc.)

Anesthesia

Procedure codes in the Anesthesia section of the Current Procedural Terminology manual are to be used to bill for surgical anesthesia procedures.

- Anesthesia claims must be submitted using anesthesia (ASA) procedure codes only (base plus time units);
- All services must be billed in minutes;
- 15 minute time increments will be used to determine payment.

Audiology

Audiology services must be billed on a CMS 1500 claim form or via 837P.

Chemotherapy

- Services may be billed electronically via 837 electronic format or via paper on a CMS 1500 or UB-04.
- Providers are to use the appropriate chemotherapy administration procedure code in addition to the "J-code" for the chemotherapeutic agent.
 - If a significant separately identifiable Evaluation and Management service is performed, the appropriate E/M procedure code may also be reported.

Chiropractic Care

- Claims for chiropractic services are billed on a CMS 1500 or via 837 electronic format.
- First visit does not require a referral or prior authorization. Subsequent visits require prior authorization.
- Must bill appropriate CPT code and modifiers.

Dialysis

- Reimbursement for dialysis services must be billed using the UB-04 claim form or via 8371 electronic format.
- The Plan's Claims Department will automatically adjudicate Claims for payment for cumulative monthly amounts of erythropoietin equal to or less than 50,000 units. Dialysis centers and/or physicians will be required to submit documentation to the Plan Specialty Drug Program to establish the medical necessity of cumulative monthly doses of erythropoietin **greater** than 50,000 units. With the exception of facilities contracted at a case rate for Epogen, units over these amounts require Prior Authorization and will be denied if they are billed without an authorization. Once a specific dose is authorized, it will be approved for up to three months.
- Epogen must be reported with revenue code 634 and revenue code 635.

Durable Medical Equipment

- Services are billed on a CMS 1500 claim form.
- An "RR" modifier is required for all rentals.
- Repair codes on the DME Fee Schedule require the submission of procedure code K0739.
- Refer to the Provider Manual for DME authorization rules and guidelines.

- Program Exceptions codes K0868 through K0891 will be reviewed on a case by case basis.
- Benefit Exceptions items/services not listed on the Plan's DME fee schedule will be reviewed on an individual basis based on coverage, benefit guidelines, and medical necessity.
- Miscellaneous codes will not be used if an appropriate code is on the Plan's First DME fee schedule.

Factor Drug Carve-Out

Note: These instructions are only applicable for in-patient facilities for which factor are a carve-out in their Plan contract.

Submit clinical information for Factor via secure email to: <u>PerformRxBleedingDisorders@performrx.com</u>

The request is reviewed by hemophilia Nurse Case Manager who has thirty (30) days from receipt of complete information to review the case.

- Questions regarding status should be directed to the Nurse Case Manager at **215-937-5052**.
- Upon Nurse Case Manager approval and authorization, an approval notice is sent to the Attending Physician, Participant and Hospital contact.
- Upon Case Manager recommendation of denial, the case is sent to a Medical Director for review.
 - After review of the request and the Medical Director concurs with the denial recommendation, a denial notice is sent to the Attending Physician, Participant and Hospital Contact.
 - Any appeal should follow the instructions and process that are provided on the denial letter.
 - After review, if the Medical Director decides to approve and authorizes the request, an approval notice is sent to the Attending Physician, Participant and Hospital Contact.

Family Planning

Participants are covered for Family Planning Services without a referral or Prior Authorization from the Plan. Participants may self-refer for routine Family Planning Services and may go to any physician or clinic, including physicians and clinics not in the Plan's Network. Participants that have questions or need help locating a Family Planning Services provider can be referred to Participant Services at **1-855-322-0779 (TTY-1-855-235-4976)**.

Sterilization

Sterilization is defined as any medical procedure, treatment or operation for the purpose of rendering an individual permanently incapable of reproducing.

A Participant seeking sterilization must voluntarily give informed consent on the Department of Human Services' **Sterilization Consent Form (MA 31 form) found at:** <u>http://www.keystonefirstchc.com/provider/resources/manual-forms/index.aspx</u>

The Participant must give informed consent not less than thirty (30) full calendar days (or not less than 72 hours in the case of emergency abdominal surgery) but not more than 180 calendar days before the date of the sterilization. In the case of premature delivery, informed consent must have been given at least 30 days before the expected date of delivery. A new consent form is required if 180 days have passed before the sterilization procedure is provided.

2020-2021

DHS' Sterilization Consent Form must accompany all claims for reimbursement for sterilization services. The form must be completed correctly in accordance with the instructions. The claim and consent forms will be retained by the Plan.

Home Health Care (HHC)

- UB-04 claim forms do not include a "Place of Service" field, therefore to determine if services were provided in a home or home-like setting, all claims for home health services must be submitted on a CMS-1500 form or the claim will be denied.*
- Providers must bill the appropriate modifier in the first position when more than one modifier is billed.
- Refer to NDC instructions in the manual.

Infusion Therapy

- Drugs administered by physician or outpatient hospital require prior authorization.
- Drugs require the provider to also bill the NDC and related NDC information.
- Failure to bill the NDC required information will result in denial.

Injectable Drugs

Reminder: All drugs (including vaccines and radiopharmaceuticals) billed <u>are required</u> to be submitted with NDC information and may be submitted via CMS-1500 or 837 electronic format. Refer to the NDC instructions.

The NDC ` and a valid HCPCS code for drug products are required on both the 837 electronic format and the CMS-1500 for reimbursable medications. For 837I claims, submit only one NDC per line; Change Healthcare only considers the first NDC on a claim line.

Maternity

- Bill an appropriate office visit code with a pregnancy diagnosis in addition to T1001-U9.
- Last menstrual period (LMP) is a required field to be submitted on all claim types.
- The completed ONAF form must be submitted electronically through the Optum® OB Care website* (<u>obcare.optum.com</u>) within <u>seven calendar days</u> of the date of the prenatal visit as indicated on the form.
- ONAF forms not meeting the seven calendar day submission requirement will not be reimbursed for T1001-U9.
- The prenatal outreach bonus (99429) is eligible when the initial visit is within the first trimester and billed in conjunction with a pregnancy diagnosis and an appropriate office visit code.
- Refer to the updated Bright Start fee schedule at <u>www.keystonefirstchc.com</u> for complete details.

Postpartum:

- Render the postpartum visit within 7-84 days after delivery.
- Submit the ONAF form electronically online through the Optum® OB Care website at the postpartum visit with all post-partum information and any additional visit dates as needed.
- Procedure code 99429, appropriate post-partum diagnosis codes and the appropriate postpartum visit code (59430) must be reported and billed together on the same claim form within 7-84 days after the delivery date to receive payment.

The OB Care User Guide and link to the Optum website is available at <u>www.keystonefirstchc.com</u> \rightarrow Providers \rightarrow Resources \rightarrow Bright Start program.

Multiple Surgical Reduction Payment Policy

The Plan adheres to the following payment procedure:

- When two or more surgical inpatient or outpatient procedures are performed by the same practitioner on the same day, the practitioner will be reimbursed at 100% for the highest allowable payment for one procedure and 25% for the second highest paying procedure, with no payment for additional procedures.
- When two or more surgical inpatient or outpatient procedures are performed by the same facility on the same day, the facility will be reimbursed at 100% for the highest allowable payment for one procedure and no payments made for additional procedures.
- When two or more surgical procedures are performed and anesthesia is provided by the same anesthesiologist during the <u>same period of hospitalization</u>, the anesthesiologist will be reimbursed at 100% for the highest allowable payment for one procedure and 25% for the second highest paying procedure, with no payment for additional procedures.
- When two or more surgical procedures are performed during the <u>same surgical event</u>, and anesthesia is provided by the same anesthesiologist, the anesthesiologist should bill for the highest billable anesthesia procedure code. All anesthesia time must be allotted to that single anesthesia procedure code. No payment will be made for additional anesthesia procedures provided during that surgical event, with the exception of codes 01967, 01968, and 01969.

Physical/Occupational and Speech Therapies

Participants are entitled to 24 physical, 24 occupational, and 24 speech therapy outpatient visits within a calendar year. A prescription or order from the Participant's PCP is required for the initial visit to the therapist. Initial visits are not considered part of the 24 visits.

Once the Participant exceeds the 24 visits of physical, occupational, and/or speech therapy, an authorization is required to continue services.

Therapy services may be billed on a UB-04 or CMS 1500 claim form or via 837 electronic format.

Termination of Pregnancy

First and second trimester terminations of pregnancy require prior authorization and are covered in the following two circumstances:

- 1. The Participant's life is endangered if she were to carry the pregnancy to term; or
- 2. The pregnancy is the result of an act of rape or incest.
 - Submit the physician's certification on the Pennsylvania Department of Human Services' Physician's Certification for an Abortion (MA 3 form). The form must be completed in accordance with the instructions and must accompany the claims for reimbursement. All claims and certification forms will be retained by the Plan. If the Participant is under the age of 18, a Recipient Statement Form (MA368) must be completed and submitted.
 - Submit the Pennsylvania Department of Human Services' Physician's Certification for an Abortion (MA3) and the Pennsylvania Department of Human Services' Recipient Statement Form (MA 368 or MA 369) with the claim for reimbursement. The Physician's Certification for an Abortion and Recipient Statement Form must be submitted in accordance with the

instructions on the certification/form. The claim form, Physician's Certification for an Abortion, and Recipient Statement Form will be retained by the Plan.

Submit claims and all appropriate forms to:

Claim Processing Department Keystone First CHC (no Medicare): Keystone First CHC P.O. Box **7146** London, KY 40742-7146

Claim Processing Department Keystone First CHC (w/ Medicare): Keystone First CHC P.O. Box **7143** London, KY 40742-7143

Most Common Claims Errors

Field #	CMS-1500 (02/12) Field/Data Element	"Reject Statement" (Reject Criteria)
2	Patient's Name	" Participant name is missing or illegible. " (If first and/or last name are missing or illegible, the claim will be rejected.)
3	Patient's Birth Date	" Participant date of birth (DOB) is missing. " (If missing month and/or day and/or year, the claim will be rejected.)
3	Patient's Birth Sex	" Participant's sex is required. " (If no box is checked, the claim will be rejected.)
4	Insured's Name	" Insured's name missing or illegible. " (If first and/or last name is missing or illegible, the claim will be rejected.)
5	Patient's Address(number, street, city, state, zip) phone	" Patient address is missing. " (If street number and/or street name and/or city and/or state and/or zip are missing, the claim will be rejected.)
6	Patient Relationship to Insured	" Patient relationship to insured is required. " (If none of the four boxes are selected, the claim will be rejected.)
7	Insured's Address(number, street, city, state, zip) phone	"Insured's address is missing. " (If street number and/or street name and/or city and/or state and/or zip are missing, the claim will be rejected.)
21	Information related to Diagnosis/Nature of Illness/Injury	"Diagnosis code is missing or illegible." (The claim will be rejected.)
24	Supplemental Information	"National Drug Code (NDC) data is missing/incomplete/invalid." (The claim will be rejected if NDC data is missing incomplete, or has an invalid unit/basis of measurement.)
24A	Date of Service	"Date of service (DOS) is missing or illegible. " (The claim will be rejected if both the" From" and "To" DOS are missing. If both "From" and "To" DOS are illegible, the claim will be rejected. If only the "From" or "To" DOS is billed, the other DOS will be populated with the DOS that is present.)
24B	Place of Service	"Place of service is missing or illegible." (Claim will be rejected.)

Field	CMS-1500 (02/12)	"Reject Statement" (Reject Criteria)
#	Field/Data Element	
24D	Procedure, Services or Supplies	"Procedure code is missing or illegible." (Claim will be rejected.)
24E	Diagnosis Pointer	" Diagnosis (DX) pointer is required on line" [lines 1-6]. (For each service line with a "From" DOS, at least one diagnosis pointer is required. If the DX pointer is missing, the claim will be rejected.)
24F	Line item charge amount	"Line item charge amount is missing on line" [lines 1- 6]. (If a value greater than or equal to zero is not present on each valid service line, claim will be rejected.)
24G	Days/Units	" Days/units are required on line " [lines 1-6]. (For each line with a "From" DOS, days/units are required. If a numeric value is not present on each valid service line, claim will be rejected.)
24J	Rendering Provider identification	"National provider identifier (NPI) of the servicing/rendering provider is missing, or illegible." (If NPI is missing or illegible, claim will be rejected.)
26	Patient Account/Control Number	"Patient Account/Control number is missing or illegible" (If missing or illegible, claim will reject)
27	Assignment Number	"Assignment acceptance must be indicated on the claim." (If "Yes" or "No" is not checked, the claim will be rejected.)
28	Total Claim Charge Amount	" Total charge amount is required. " (If a value greater than or equal to zero is not present, the claim will be rejected.)
31	Signature of physician or supplier including degrees or credentials	"Provider name is missing or illegible." (If the provider name, including degrees or credentials, and date is missing or illegible, the claim will be rejected.)
33	Billing Provider Information and Phone number	"Billing provider name and/or address is missing or incomplete." (If the name and/or street number and/or street name and/or city and/or state and/or zip are missing, the claim will be rejected.)
33	Billing Provider Information and Phone number	"Field 33 of the CMS1500 claim form requires the provider's physical service address."

<u>Notes</u>