S&P Dow Jones Indices

A Division of S&P Global

Index Dashboard: Dispersion, Volatility & Correlation

31 August 2019

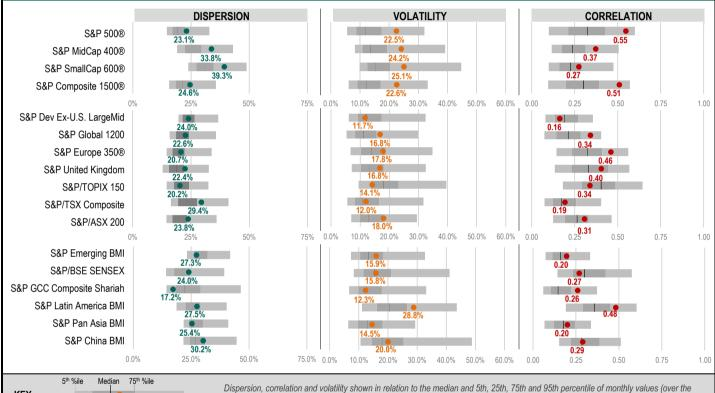
COMMENTARY

Seasonally underpopulated trading desks and an unseasonably high news flow produced a spike in volatility and correlations this month, particularly in U.S. equities, where S&P 500 constituent average 1-month correlations were the highest since December.

The recent trend of higher dispersion in the S&P MidCap 400 and the S&P SmallCap 600 extended through August, but in U.S. large caps, and more broadly, dispersion remained moderate as stocks took their cues from macro drivers.

Volatility returned to Latin America, with a once-in-a-lifetime daily collapse of 38% in the S&P MERVAL - a 15 standard deviation event – reminding investors of potential tail risks.

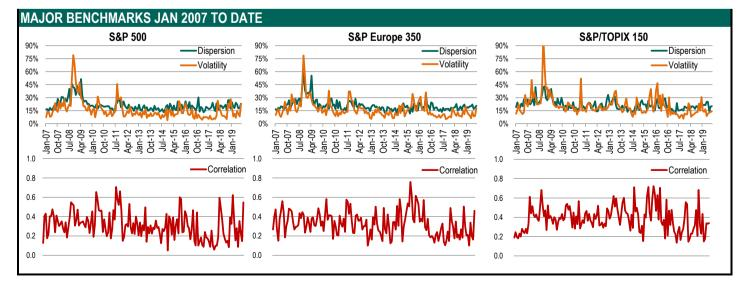
GLOBAL DASHBOARD



KEY 25th %ile Current

95th %ile

Dispersion, correlation and volatility shown in relation to the median and 5th, 25th, 75th and 95th percentile of monthly values (over t period Jan 2007 to date). Dispersion and volatility are annualized, correlation is the absolute level during the past month.



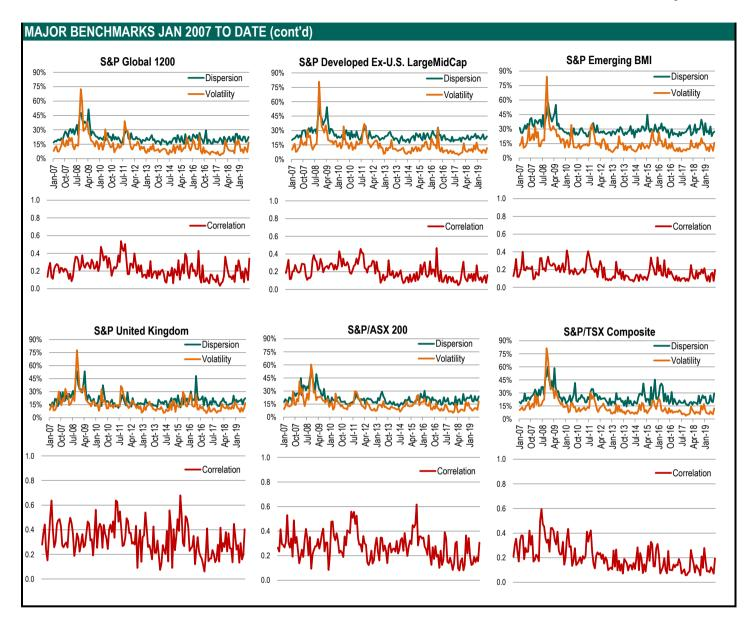
Source: S&P Dow Jones Indices as of August 31, 2019.

S&P Dow Jones Indices

A Division of S&P Global

Index Dashboard: Dispersion, Volatility & Correlation

August 31, 2019



NOTES

Definitions

Dispersion for each index is the annualized, index-weighted standard deviation of the index constituents' full-month total returns. See "Dispersion: Measuring Market Opportunity" for a formal definition of dispersion and more information on its uses.

Correlation for each index measures the correlation among the daily returns of the index constituents during the month, calculated via the ratio of index variance to the index-weighted average constituent variance. See "<u>At the Intersection of Diversification, Volatility and Correlation</u>" for a more detailed explanation of the calculation.

Volatility for each index is the annualized standard deviation of daily index price returns during the month. See "The Landscape of Risk" for details on the relationship of correlation, volatility and dispersion.

Historical Measurement Periods

The time period over which the median and percentiles of dispersion and correlation are measured begins with January, 2007 and ends with the current month except in the case of the S&P GCC Composite Shariah (which has a history to April, 2007).

Source: S&P Dow Jones Indices as of August 31, 2019.

General Disclaimer

Copyright © 2019 S&P Dow Jones Indices LLC. All rights reserved. STANDARD & POOR'S, S&P, S&P 500, S&P 500 LOW VOLATILITY INDEX, S&P 100, S&P COMPOSITE 1500, S&P MIDCAP 400, S&P SMALLCAP 600, S&P GIVI, GLOBAL TITANS, DIVIDEND ARISTOCRATS, S&P TARGET DATE INDICES, GICS, SPIVA, SPDR and INDEXOLOGY are registered trademarks of Standard & Poor's Financial Services LLC, a division of S&P Global ("S&P"). DOW JONES, DJ, DJIA and DOW JONES INDUSTRIAL AVERAGE are registered trademarks of Dow Jones Trademark Holdings LLC ("Dow Jones"). These trademarks together with others have been licensed to S&P Dow Jones Indices LLC. Redistribution or reproduction in whole or in part are prohibited without written permission of S&P Dow Jones Indices LLC. This document does not constitute an offer of services in jurisdictions where S&P Dow Jones Indices LLC, S&P, Dow Jones or their respective affiliates (collectively "S&P Dow Jones Indices") do not have the necessary licenses. Except for certain custom index calculation services, all information provided by S&P Dow Jones Indices is impersonal and not tailored to the needs of any person, entity or group of persons. S&P Dow Jones Indices compensation in connection with licensing its indices to third parties and providing custom calculation services. Past performance of an index is not an indication or guarantee of future results.

It is not possible to invest directly in an index. Exposure to an asset class represented by an index may be available through investable instruments based on that index. S&P Dow Jones Indices does not sponsor, endorse, sell, promote or manage any investment fund or other investment vehicle that is offered by third parties and that seeks to provide an investment return based on the performance of any index. S&P Dow Jones Indices makes no assurance that investment products based on the index will accurately track index performance or provide positive investment returns. S&P Dow Jones Indices LLC is not an investment advisor, and S&P Dow Jones Indices makes no representation regarding the advisability of investing in any such investment fund or other investment vehicle. A decision to invest in any such investment fund or other investment vehicle should not be made in reliance on any of the statements set forth in this document. Prospective investors are advised to make an investment in any such fund or other vehicle only after carefully considering the risks associated with investing in such funds, as detailed in an offering memorandum or similar document that is prepared by or on behalf of the issuer of the investment fund or other investment product or vehicle. S&P Dow Jones Indices LLC is not a tax advisor. A tax advisor should be consulted to evaluate the impact of any tax-exempt securities on portfolios and the tax consequences of making any particular investment decision. Inclusion of a security within an index is not a calculated by S&P Dow Jones Indices based on the closing price of the individual constituents of the index as set by their primary exchange. Closing prices are received by S&P Dow Jones Indices from one of its third party vendors and verification.

These materials have been prepared solely for informational purposes based upon information generally available to the public and from sources believed to be reliable. No content contained in these materials (including index data, ratings, credit-related analyses and data, research, valuations, model, software or other application or output thereform) or any part thereof ("Content") may be modified, reverse-engineered, reproduced or distributed in any form or by any means, or stored in a database or retrieval system, without the prior written permission of S&P Dow Jones Indices. The Content shall not be used for any unlawful or unauthorized purposes. S&P Dow Jones Indices and its third-party data providers and licensors (collectively "S&P Dow Jones Indices Parties") do not guarantee the accuracy, completeness, timeliness or availability of the Content. S&P Dow Jones Indices Parties are not responsible for any errors or omissions, regardless of the cause, for the results obtained from the use of the Content. THE CONTENT IS PROVIDED ON AN "AS IS" BASIS. S&P DOW JONES INDICES PARTIES DISCLAIM ANY AND ALL EXPRESS OR IMPLIED WARRANTIES, INCLUDING, BUT NOT LIMITED TO, ANY WARRANTIES OF MERCHANTABILITY OR FITNESS FOR A PARTICULAR PURPOSE OR USE, FREEDOM FROM BUGS, SOFTWARE ERRORS OR DEFECTS, THAT THE CONTENT'S FUNCTIONING WILL BE UNINTERRUPTED OR THAT THE CONTENT WILL OPERATE WITH ANY SOFTWARE OR HARDWARE CONFIGURATION. In no event shall S&P Dow Jones Indices Parties be liable to any party for any direct, indirect, indirect, indirect, incidental, exemplary, compensatory, punitive, special or consequential damages, costs, expenses, legal fees, or losses (including, without limitation, lost income or losts in connection with any use of the Content even if advised of the possibility of such damages.

S&P Global keeps certain activities of its various divisions and business units separate from each other in order to preserve the independence and objectivity of their respective activities. As a result, certain divisions and business units of S&P Global may have information that is not available to other business units. S&P Global has established policies and procedures to maintain the confidentiality of certain non-public information received in connection with each analytical process.

In addition, S&P Dow Jones Indices provides a wide range of services to, or relating to, many organizations, including issuers of securities, investment advisers, broker-dealers, investment banks, other financial institutions and financial intermediaries, and accordingly may receive fees or other economic benefits from those organizations, including organizations whose securities or services they may recommend, rate, include in model portfolios, evaluate or otherwise address.

ASX, ALL ORDINARIES are trademarks of ASX Operations Pty Ltd. and have been licensed for use by S&P Dow Jones Indices.

TOPIX is a trademark of Tokyo Stock Exchange and has been licensed for use by S&P Dow Jones Indices.

TSX is a trademark of TSX, Inc. and has been licensed for use by S&P Dow Jones Indices.