


Publication 1220

Specifications for Electronic Filing of Forms 1097, 1098, 1099, 3921, 3922, 5498, and W-2G

Tax Year 2019



Last	Updated	March	16,	2020

First Time Filers Quick Reference Guide

Submit Form 4419, Application for Filing Information Returns Electronically (FIRE), to request authorization to file Forms 1097, 1098 Series, 1099 Series, 3921, 3922, 5498 Series, 8027, 8955-SSA, 1042-S, and W-2G electronically through the Filing Information Returns Electronically (FIRE) System. Allow a 45-day processing timeframe prior to the earliest information return due date. Form 4419 is subject to review before the approval to transmit electronically is granted and may require additional documentation at the request of the Internal Revenue Service (IRS). If your application is approved, a Transmitter Control Code (TCC) will be assigned to your business and sent by U.S. Postal Service to the mailing address on Form 4419. If the electronically transmitted documents are determined to be invalid, the IRS has the authority to revoke the TCC and terminate the release of files. Refer to Part B. Sec.1, Application for Filing Information Returns Electronically.

Note: The FIRE System does not provide fill-in forms for information returns. Transmitters must have software, an in-house programmer, or a third-party transmitter to put the file in the standard ASCII format. We do not accept scanned or PDF documents.

Electronic Filing - You are required to establish an account on the FIRE System before transmitting files
electronically. For more information on creating a User ID, password, PIN, secret phrase, and connecting to the
FIRE System, refer to Part B. Data Communications.

Note: The FIRE Production System and FIRE Test System do not communicate. You must create and maintain a separate account for each FIRE System.


- 3. File Format The format must conform to the specifications found in <u>Part C. Record Format Specifications and Record Layouts</u>. In order to transmit files electronically through FIRE, you must have software, a service provider, or an in-house programmer that will create the file in the proper format per the requirements and record layouts in this publication. To find software providers, perform an internet search with the keywords, "Form 1099 software providers."
- 4. Test Files Filers are generally not required to submit a test file; however, the IRS encourages the submission of a test file for all new electronic filers to test hardware and software. Refer to Part B. Sec. 7, Test Files. A test file is required only when applying to participate in the Combined Federal/State Filing Program. Refer to Part A. Sec. 12, Combined Federal/State Filing Program (CF/SF).
- 5. Common Problems Review Part B. Sec. 8, Common Problems, to avoid common processing and/or format errors before submitting your file.
- Assistance Contact the IRS at 866-455-7438 (toll-free). (Monday through Friday).
 Note: Listen to all options before making your selection.
- 7. The following is a list of related instructions and forms for filing information returns electronically:
 - General Instructions for Certain Information Returns
 - Form 4419, Application for Filing Information Returns Electronically (FIRE)
 - Form 8508, Request for Waiver from Filing Information Returns Electronically
 - Form 8809, Application for Extension of Time To File Information Returns
- 8. Important filing guidance for tax year 2019 for Form 1099-MISC with non-employee compensation (NEC) Refer to Part A. Sec. 7, Form 1099-MISC NEC Filing Guidance for Tax Year 2019.

Table of Contents

Fi	rst Time Filers Quick Reference Guide	3
Ta	able of Contents	4
Part	A. Introduction and General Information	7
Se	ec. 1 Introduction	9
Se	ec. 2 Purpose	10
Se	ec. 3 What's New for Tax Year 2019	11
Se	ec. 4 Communicating with the IRS	13
Se	ec. 5 Additional Resources	14
Se	ec. 6 Filing Requirements, Retention Requirements, and Due Dates	15
	.01 Filing Requirements	15
	.02 Retention Requirements	15
	.03 Due Dates	16
Se	ec. 7 Form 1099-MISC NEC Filing Guidance for Tax Year 2019	17
Se	ec. 8 Extensions	17
Se	ec. 9 Form 8508, Request for Waiver from Filing Information Returns Electronically	18
Se	ec. 10 Penalties Associated with Information Returns	18
Se	ec. 11 Corrected Returns	19
	.01 General Information	19
	.03 Specifications for Filing Corrected Returns Electronically	20
	.04 Corrections and Penalties	20
	.05 Corrected Returns Procedures	21
Se	ec. 12 Combined Federal/State Filing (CF/SF) Program	23
	.01 General Information	23
	.02 Participation in CF/SF Program	24
Se	ec. 13 State Abbreviation Codes and APO/FPO Addresses	26
	.01 State Abbreviation Codes	26
	.02 APO and FPO Addresses	27
Se	ec. 14 Definition of Terms	27
Part	B. Data Communication	29
Se	ec. 1 Form 4419, Application for Filing Information Returns Electronically	31
	.01 Form 4419, Application for Filing Information Returns Electronically	31
	.02 Mandate to Electronically File Form 4419	31
	.03 Application Approval	
	.04 Revise Current TCC Information	32
	.05 Do I Need More than One TCC?	32
	.06 Deleted TCC	32
Se	ec. 2 User ID, Password, and PIN Requirements	
Se	ec. 3 Secret Phrase	33

Table of Contents (continued) Sec. 8 Common Problems 42 Part C. | Record Format Specifications and Record Layouts 45 File Format 47 General Field Descriptions 48 General Field Descriptions 53 General Field Descriptions 76 Part D. | Extension of Time 145 Part E. | Exhibits 153

Part A. Introduction and General Information



Sec. 1 Introduction

This publication outlines the communication procedures and transmission formats for the following information returns:

- Form 1097-BTC, Bond Tax Credit
- Form 1098, Mortgage Interest Statement
- Form 1098-C, Contributions of Motor Vehicles, Boats, and Airplanes
- Form 1098-E, Student Loan Interest Statement
- Form 1098-F, Fines, Penalties and Other Amounts
- Form 1098-Q, Qualifying Longevity Annuity Contract Information
- Form 1098-T, Tuition Statement
- Form 1099-A, Acquisition or Abandonment of Secured Property
- Form 1099-B, Proceeds From Broker and Barter Exchange Transactions
- Form 1099-C, Cancellation of Debt
- Form 1099-CAP, Changes in Corporate Control and Capital Structure
- Form 1099-DIV, Dividends and Distributions
- Form 1099-G, Certain Government Payments
- Form 1099-H, Health Coverage Tax Credit (HCTC) Advance Payments
- Form 1099-INT, Interest Income
- Form 1099-K, Payment Card and Third Party Network Transactions
- Form 1099-LS, Reportable Life Insurance Sale
- Form 1099-LTC, Long-Term Care and Accelerated Death Benefits
- Form 1099-MISC, Miscellaneous Income
- Form 1099-OID, Original Issue Discount
- Form 1099-PATR, Taxable Distributions Received From Cooperatives
- Form 1099-Q, Payments from Qualified Education Programs (Under Sections 529 & 530)
- Form 1099-R, Distributions From Pensions, Annuities, Retirement or Profit-Sharing Plans, IRAs, Insurance Contracts, etc.
- Form 1099-S, Proceeds From Real Estate Transactions
- Form 1099-SA, Distributions From an HSA, Archer MSA, or Medicare Advantage MSA
- Form1099-SB, Seller's Investment in Life Insurance Contract
- Form 3921, Exercise of an Incentive Stock Option Under Section 422(b)
- Form 3922, Transfer of Stock Acquired Through an Employee Stock Purchase Plan under Section 423(c)
- Form 5498, IRA Contribution Information
- Form 5498-ESA, Coverdell ESA Contribution Information
- Form 5498-SA, HSA, Archer MSA, or Medicare Advantage MSA Information
- Form W-2G, Certain Gambling Winnings

Sec. 2 Purpose

The purpose of this publication is to provide the specifications for filing of Forms 1097, 1098, 1099, 3921, 3922, 5498, and W-2G electronically with the IRS including the requirements and specifications for electronic filing under the Combined Federal/State Filing Program (CF/SF). Additionally, this publication provides specifications to submit an automatic 30-day extension of time to file certain information returns.

Generally, boxes on paper forms correspond with fields used for the electronic file; however, if the form and field instructions do not match, the guidance in this publication supersedes form instructions. Electronic reporting of information returns eliminates the need for electronic filers to file paper documents with the IRS. Do not send copies of paper forms to the IRS for any forms filed electronically as this will result in duplicate filing which may result in penalty notices.

The FIRE System can accept multiple files for the same type of return. For example, if a company has several branches issuing Forms 1099-INT, it is not necessary to consolidate all the forms into one transmission. Each file may be sent separately. Do not transmit duplicate data.

Note: Payers are responsible for providing statements to payees as outlined in the General Instructions for Information Returns.

10 _____

Sec. 3 What's New for Tax Year 2019

Updates to Publication 1220 after August 30, 2019, are listed in Part E. Exhibit 2, Publication 1220 Tax Year 2019 Revision Updates.

1. FIRE System Availability:

FIRE Production System Availability						
	From:	Through:				
Down for annual updates	December 6, 2019, 6 p.m. ET	January 7, 2020				
Controlled launch	January 8, 2020, 8 a.m. ET	January 10, 2020, 4 p.m. ET				
Available	January 10, 2020	Available 24 hours a day until end of year updates. Date to be determined and will be available on the FIRE webpage.				
	FIRE Test System Availability					
	From:	Through:				
Down for updates	October 28, 2019	November 3, 2019				
Available	November 4, 2019	December 6, 2019, 6 p.m. ET				
Down for annual updates	December 6, 2019, 6 p.m. ET	January 1, 2020				
Available	January 2, 2020	Date to be determined and will be available on the FIRE webpage.				

Note: FIRE Systems (Production and Test) may be down for programming updates and maintenance every Wednesday and Sunday from 2 a.m. ET to 5 a.m. ET

- 2. Form 1098, Mortgage Interest Statement
 - Payee "B" Record:
 - Field Position 723-730 Mortgage Acquisition Date New Field Position
 - o Field Position 731-748 Blank new Field Position
- 3. Form 1098-F, Fines, Penalties and Other Amounts Filing Form 1098-F is not required until further notice. Notice 2018-23 (PDF), 2018-15 I.R.B. 474, suspends the section 6050X reporting requirement until the date specified in proposed regulations that the IRS intends to publish. Therefore, entities required to report do not need to file a Form 1098-F until further notice. For the latest information, visit <u>Information Return Reporting for Federal Agencies</u>. Publication 1220 provides Form 1098-F record layouts for tax year 2019 to be used pending the finalization of the regulations.
- 4. Form 1098-T, Tuition Statement
 - Payee "B" Record
 - o Field Position 550 Blank Revised Field Title and Description
- 5. Form 1099-B, Proceeds from Broker and Barter Exchange Transactions
 - Payee "B" Record:
 - Field Position 620 Applicable Checkbox for Qualified Opportunity Fund (QOF) New Field Position

Sec. 3 What's New for Tax Year 2019 (continued)

- 6. Form 1099-G, Certain Government Payments
 - Payee "B" Record:
 - o Field Position 544 Second TIN Notice (Optional) New Field Position
 - o Field Position 545-546 Blank Revised Field Position
- Form 1099-PATR, Taxable Distributions Received from Cooperatives
 - Payer "A" Record
 - o Field Position 28-43 Amount Code B New code for Qualified Payments
- 8. Part A. Sec 12 .02 Participation in CF/SF Program New subsection
- 9. Form 4419, Application for Filing Information Returns Electronically
 - As of October 1, 2019, Form 4419 is mandated to be electronically filed when requesting an original TCC.
 Submit an online Fill-in Form 4419 located within the FIRE System at https://fire.irs.gov/.
 Refer to Part B. Sec. 02. Mandate to Electronically File Form 4419.
 - Form 4419 (Rev 9-2019) will be available on irs.gov.

12 _____

Sec. 4 Communicating with the IRS

The Technical Services Operation (TSO) is available to payers, transmitters, and employers at the numbers listed below. When you call you will be provided guidance to essential elements pertaining to technical aspects for electronic filing through the FIRE Systems, self-help resources, and referrals to tax law topics on IRS.gov. Below are some examples of essential elements:

- Form identification
- How to obtain a form
- Related publications for a form or topic
- Electronic filing information returns
- FIRE file status information and guidance

Contact TSO Monday through Friday 8:30 am - 5:30 pm ET. Listen to all options before making your selection.

- 866-455-7438 (toll-free)
- 304-263-8700 (International) (Not toll-free)
- 304-579-4827 for Telecommunications Device for the Deaf (TDD) (Not toll-free)

The IRS address for filing information returns electronically is https://fire.irs.gov/. The address to send a test file electronically is https://fire.test.irs.gov/.

You can also mail general inquiries regarding the filing of information returns and your comments or suggestions regarding this publication to:

Internal Revenue Service 230 Murall Drive, Mail Stop 4360 Kearneysville, WV 25430

Sec. 5 Additional Resources

The following are additional resources and information available for information returns:

Торіс	Location
Electronic filing of Forms W-2	Social Security Administration (SSA) website at https://www.ssa.gov/ or call 800-772-6270 (toll-free) to obtain the number of the SSA Employer Service Liaison Officer for your area.
Forms and Publications	Forms, Instructions & Publications on https://www.irs.gov/.
Form 4419, Application for Filing Information Returns Electronically (FIRE)	Apply online at https://fire.irs.gov/ . Select Log On or Create New Account. From the Main Menu Options select Fill-in Form 4419.
Form 8508, Request for Waiver From Filing Information Returns Electronically	 Search Forms, Instructions & Publications on https://www.irs.gov/.
Form 8809, Application for Extension of Time to File Information Returns	 Apply online at https://fire.irs.gov/. After logging in, select "Extension of Time Request" from the Main Menu Options. Search Forms, Instructions & Publications on https://www.irs.gov/.
Internal Revenue Bulletin (IRB) - The authoritative instrument for the distribution of all types of official IRS tax guidance; a weekly collection of these and other items of general interest to the tax professional community.	Refer to https://www.irs.gov/irb/.
Filing Information Returns Electronically on https://www.irs.gov/. Provides information on filing information returns electronically including transmissions, file preparation, file naming, file status, testing and more.	Search for Filing Information Returns Electronically on https://www.irs.gov/.
Mailing address for paper filing of information returns	Search for General Instructions for Certain Information Returns on Forms, Instructions & Publications.
Payee/recipient questions on how to report information return data	Search the Help tab on https://www.irs.gov/ for assistance with individual taxpayer returns or account related issues.
Quick Alerts	 In search box, type "Quick Alerts"; and select "Subscribe To Quick Alerts" on https://www.irs.gov/.

14 _____

Sec. 6 Filing Requirements, Retention Requirements, and Due Dates

.01 Filing Requirements

For instructions regarding Forms 1097, 1098, 1099, 3921, 3922, 5498, and W-2G, refer to the General Instructions for Certain Information Returns. The instructions include additional information about filing requirements, paper filing, and line instructions.

Filers of Forms 1097, 1098, 1099, 3921, 3922, 5498, and W-2G may be required to file electronically. Treasury Regulation Section 301.6011-2 provides that any person, including a corporation, partnership, individual, estate, or trust, who is required to file 250 or more information returns, must file such returns electronically. The 250 or more requirement applies separately for each type of return and separately to each type of corrected return. If you are required to file electronically, and this requirement causes an undue hardship, see Part A. Sec. 9, Form 8508, Request for Waiver from Filing Information Returns Electronically.

All filing requirements apply individually to each reporting entity as defined by its separate TIN. For example, if a corporation with several branches or locations uses the same employer identification number (EIN), the corporation must aggregate the total volume of returns to be filed for that EIN and apply the filing requirements to each type of return accordingly.

Note: All filers are encouraged to file information returns electronically even if they are not required to do so.

.02 Retention Requirements

Payers should retain a copy of information returns (or have the ability to reconstruct the data) for at least three years from the reporting due date with the following exceptions:

- Returns reporting federal withholding should be retained for four years.
- Retain a copy of Form 1099-C, Cancellation of Debt, for at least four years from the due date of the return.

Sec. 6 Filing Requirements, Retention Requirements, and Due Dates (continued)

.03 Due Dates

Forms 1097, 1098, 1099, 3921, 3922, and W-2G are filed on a calendar year basis. Form 5498, IRA Contribution Information, Form 5498-ESA, Coverdell ESA Contribution Information, and Form 5498-SA, HSA, Archer MSA, or Medicare Advantage MSA Information, are used to report amounts contributed during or after the calendar year but no later than April 15.

Due Dates	Due Dates				
Form	IRS Electronic Filing	Recipient/Participant Copy			
1097-BTC	March 31	On or before the 15th day of the 2nd calendar month after the close of the calendar quarter (on or before May 15, August 15, November 15, and February 15 of the following year).			
1098	March 31	January 31			
1099	March 31	January 31 February 15 for Forms 1099-B and 1099-S. This also applies to statements furnished as part of a consolidated reporting statement.			
1099-MISC reporting Non- Employment Compensation (NEC) in Box 7	January 31	January 31			
1099-MISC (No data in Box 7 for NEC)	March 31	January 31 February 15 for amounts reported in boxes 8 or 14			
3921	March 31	January 31			
3922	March 31	January 31			
5498	May 31	January 31 – for FMV/RMD May 31 – for contributions			
5498-SA	May 31	May 31			
5498-ESA	May 31	April 30			
W-2G	March 31	January 31			

Note 1: If any due date falls on a Saturday, Sunday, or legal holiday, the return or statement is considered timely if filed or furnished on the next business day.

Note 2: Form 1099-MISC with data in box 7 for NEC is due January 31st.

The due date for Form 1099-MISC with **no** data in box 7 remains at February 28 (paper) and March 31 (electronic).

Note 3: Important filing guidance for Form 1099-MISC non-employee compensation (NEC) - Refer to Sec. 7 Form 1099-MISC NEC Filing Guidance for Tax Year 2019.

Sec. 7 Form 1099-MISC NEC Filing Guidance for Tax Year 2019

The Protecting Americans from Tax Hikes (PATH) Act of 2015 requires Forms 1099-MISC reporting non-employee compensation (NEC) in box 7 to be filed by January 31. This requirement does not affect the due date for Forms 1099-MISC that do not report NEC, which must be filed by March 31 when filed electronically. Therefore, Form 1099-MISC has two possible due dates, depending whether it reports NEC.

After January 31, if you transmit a Form 1099-MISC reporting NEC with other Forms 1099-MISC that do not report NEC together with a single Payer 'A' Record, the IRS may inadvertently treat each form transmitted with the Payer 'A' Record as if it is subject to the section 6721 penalty for failure to file by January 31, even though many of the forms might not be due until March 31. In this case, the IRS may send you a proposed penalty notice, to which you may respond and clarify the content of the transmission in question. If no Form 1099-MISC transmitted with a single Payer 'A' Record reports NEC, the IRS systems will properly treat all forms in the transmission as due March 31.

Tax Year 2019:

If any of your Forms 1099-MISC reporting NEC will be filed after the January 31st due date, separate the transmission of those Forms 1099-MISC from the transmission of any Forms 1099-MISC that do not report NEC and are not due until March 31, 2020. This procedure is for all Form 1099-MISC transmissions submitted after January 31st. Transmitters should anticipate that their transmissions sent after January 31st and include both a Form 1099-MISC reporting NEC and a Form 1099-MISC that does not report NEC with a single Payer 'A' Record, the IRS will treat each form transmitted with the Payer 'A' Record as if it is subject to the section 6721 penalty for failure to file by January 31st.

You can furnish each recipient with a single payee statement reporting all Form 1099-MISC payment types. Two separate recipient statements are not required, even if you report the NEC and non-NEC on two different forms filed with the IRS. Regardless of how you file with the IRS, you are required to furnish the payee statements by the recipient copy due date.

Sec. 8 Extensions

A 30-day extension of time to file information returns may be submitted by creating and transmitting an electronic file or fill-in form on the FIRE Production System, or submitting a paper Form 8809.

An additional 30-day extension of time to file information returns may be submitted if the initial 30-day extension was granted and the additional extension is filed before the expiration of the initial 30-day extension. Additional 30-day extension requests must be submitted on a paper Form 8809. Select a checkbox on Form 8809 under Line 7 that describes the need for an extension (Required). Form 8809 must be signed by the filer/transmitter or a person who is duly authorized to sign a return. Regulations Section 1.6081-8(d)(2).

Non-Automatic Extension

Treasury Decision (TD) 9838, "Extension of Time to File Certain Information Returns", Regulations' finalized the removal of the 30-day automatic extension of time to file information returns that report wages and tax (Form W-2 series), and also removed the 30-day automatic extension of time to file forms that report nonemployee compensation (currently Form 1099-MISC reporting NEC in box 7).

Forms W-2 and Form 1099-MISC reporting NEC in box 7 may request a non-automatic extension request on paper Form 8809. Required: (1) Select a checkbox on Form 8809 under Line 7 that describes the need for an extension (2) Form 8809 must be signed by the filer/transmitter or a person who is duly authorized to sign a return.

Extensions for Form 5498-QA, Able Account Contribution Information, and Form 1099-QA, Distributions from ABLE Accounts, must be submitted on paper Form 8809 and cannot be submitted through FIRE. Additional information can be found in Form 8809 Instructions.

Approval letters will not be issued for the automatic, additional 30-day, and non-automatic extension requests. Payer/filer will receive incomplete or denial letters when applicable.

Extension of Time requests submitted through the FIRE System (Production) will require the entry of your FIRE account PIN.

Refer to Part D. Extension of Time.

Sec. 9 Form 8508, Request for Waiver from Filing Information Returns Electronically

If an employer is required to file original or corrected returns electronically and the requirement creates an undue hardship, a waiver may be requested by filing Form 8508, Request for Waiver from Filing Information Returns Electronically, with the IRS. If a waiver for an original filing is approved, any corrections for the same type of returns will be covered under that waiver.

Note: Form 8508 is also filed to request a waiver from filing Form W-2 series electronically. Transmitters must file a separate Form 8508 for each payer. Do not submit a list of payers.

Filers are encouraged to file Form 8508 with the IRS at least 45 days before the due date of the returns, but no later than the due date of the returns for which the waiver is being requested. The IRS does not process waiver requests until January 1st of the calendar year in which the returns are due.

Waivers are evaluated on a case-by-case basis and are approved or denied based on criteria set forth under Treasury Regulation Section 301.6011-2(c) (2). Allow a minimum of 30 days for the IRS to respond to a waiver request.

An approved waiver will provide exemption from electronic filing for the current tax year only. An approved waiver does not provide exemption from filing. If a waiver is approved, the filer/payer must timely file all information returns with the appropriate service center on the official IRS paper form or an acceptable substitute form.

If a waiver request is approved, keep the approval letter on file. Include a copy of the approved waiver when filing paper Forms 8027, Employer's Annual Information Return of Tip Income and Allocated Tips. Do not send a copy of the approved waiver when filing any other paper information returns.

Mail a complete Form 8508 to:

Internal Revenue Service Attn: Extension of Time Coordinator 240 Murall Drive, Mail Stop 4360 Kearneysville, WV 25430

Note: For information on how to file ACA information returns including extension or waivers, see <u>Publication 5165</u>, Guide for Electronically Filing Affordable Care Act (ACA) Information Returns for Software Developers and Transmitters.

Sec. 10 Penalties Associated with Information Returns

Generally, the following penalties apply to the person required to file information returns. The penalties apply to both paper and electronic filers:

- Failure to File Correct Information Returns (Section 6721) If you fail to file a correct information return by the due date and you cannot show reasonable cause, you may be subject to a penalty.
- Failure to Furnish Correct Payee Statements (Section 6722) If you fail to provide correct payee statements and you cannot show reasonable cause, you may be subject to a penalty.
- Failure to File Electronically (Section 6721) If you are required to file electronically but fail to do so, and you don't have an approved waiver on record, you may be subject to a penalty.

Refer to General Instructions for Certain Information Returns for additional information on penalty specifications and guidelines.

Refer to Part A. Sec. 7, Form 1099-MISC NEC Filing Guidance for Tax Year 2019.

Sec. 11 Corrected Returns

.01 General Information

If an information return was successfully processed by the IRS and you identify an error with the file after the IRS accepted the file and it is in "Good, Released" status, you need to file a corrected return. Do not file the Original file again as this may result in duplicate reporting. File only the returns that require corrections. Do not code information returns omitted from the Original file as corrections. If you omitted an information return, it should be filed as an original return.

Note: The standard correction process will not resolve duplicate reporting. All fields of the corrected return must be complete.

Treasury Regulation 301.6011-2 requires filers who are required to file 250 or more information returns for any calendar year to file the returns electronically. The 250 or more requirement applies separately for each type of form filed and separately for original and corrected returns. Example: If a payer has 100 Forms 1099-A to correct, the returns can be filed on paper because they fall under the 250 threshold. However, if the payer has 300 Forms 1099-B to correct, the forms must be filed electronically.

The filer or transmitter must furnish corrected statements to recipients as soon as possible. If a filer or transmitter discovers errors that affect a large number of recipients, contact the IRS at 866-455-7438 (toll-free). Send corrected returns to the IRS and notify the recipients.

If corrected returns are not filed electronically, they must be filed on official forms or acceptable substitute forms. For information on substitute forms, refer to Publication 1179, General Rules and Specifications for Substitute Forms 1096, 1098, 1099, 5498, and Certain Other Information Returns.

In general, corrected returns should be submitted for returns filed within the last three calendar years with the following exceptions:

- Backup withholding was imposed under Internal Revenue Code Section 3406 four calendar years
- Form 1099-C, Cancellation of Debt four calendar years

.02 Error in Reporting the Payer

If an error is discovered in reporting the payer (not recipient) name and/or TIN, the payer should write a letter to the IRS containing the following information:

- Name and address of payer
- Type of error (include the incorrect payer name/TIN that was reported)
- Tax year
- Correct payer TIN
- TCC
- Type of return
- Number of payees
- Filing method, paper or electronic
- If federal income tax was withheld

Mail correspondence to:

Internal Revenue Service 230 Murall Drive, Mail Stop 4360 Kearneysville, WV 25430

.03 Specifications for Filing Corrected Returns Electronically

The record sequence for filing corrections is the same as for original returns. Refer to Part C. Record Format Specifications and Record Layouts, for more information. Corrected returns may be included in the same transmission as original returns; however, separate 'A' Records are required.

The "B" Record provides a 20-character field for a unique Payer's Account Number for payees. The account number is required if there are multiple accounts for a recipient for whom more than one information return of the same type is being filed. This number will identify the appropriate incorrect return if more than one return is filed for a particular payee. Do not enter a TIN in this field. A payer's account number for the payee may be a checking account number, savings account number, serial number, or any other number assigned to the payee by the payer that will distinguish the specific account. This number must appear on the initial return and on the corrected return for the IRS to identify and process the correction properly.

Errors normally fall under one of the two categories listed. Next to each type of error is a list of instructions on how to file the corrected return. Review the charts that follow.

All corrections properly coded for the CF/SF will be made available to the participating states. Only send corrections which affect the federal reporting or affect federal and state reporting. **Errors which apply only to a state filing requirement should be sent directly to the state.**

.04 Corrections and Penalties

File corrected returns to meet the guidelines located in Part A. Sec. 10, Penalties Associated with Information Returns.

.05 Corrected Returns Procedures

There are numerous types of errors, and in some cases, more than one transaction may be required to correct the initial error. Review the "One-transaction Correction" and "Two-transaction Correction" tables below before transmitting a corrected file.

Note: Some software does not support the correction process. Please contact your software provider for additional information.

One-transaction Correction

If ...

The original return was filed with one or more of the following error types:

- a. Incorrect payment amount codes in the Payer "A" Record.
- Incorrect payment amounts in the Payee "B" Record.
- c. Incorrect code in the distribution code field in the Payee "B" Record.
- d. Incorrect payee indicator. (Payee indicators are non-money amount indicator fields located in the specific form record layouts of the Payee "B" Record between field positions 544-748.)
- e. Return should not have been filed.

Note: To correct a TIN and/or payee name, follow the instructions under Two-transaction Correction.

Then ...

Follow the steps below for one-transaction correction:

- 1. Prepare a new file. The first record on the file will be the Transmitter "T" Record.
- 2. Make a separate "A" Record for each type of return and each payer being reported. Payer information in the "A" Record must be the same as it was in the original submission.
- 3. The Payee "B" Records must show the correct record information as well as a Corrected Return Indicator Code of "G" in field position 6.
- Corrected returns using "G" coded "B" Records may be on the same file as original returns; however, separate "A" Records are required.
- 5. Prepare a separate "C" Record for each type of return and each payer being reported.
- The last record on the file must be the End of Transmission "F" Record.

Sample File layout for One-transaction Corrections

Transmitter "T" Record	Payer "A" Record	"G" coded Payee "B" Record	"G" coded Payee "B" Record	End of Payer "C" Record	End of Transmission "F" Record
------------------------------	------------------------	-------------------------------------	-------------------------------------	-------------------------------	--------------------------------------

Two separate transactions using both the "G" and "C" codes are required to submit a Two-transaction Correction. **Note**: Do not use this correction process for payment amount corrections.

Two-transaction Correction

If ...

The original return was filed with one or more of the following error types:

- a. No payee TIN (SSN, EIN, ITIN, QI-EIN, ATIN)
- b. Incorrect payee TIN
- c. Incorrect payee name
- d. Wrong type of return indicator

Then ...

Follow the steps below for two-transaction correction:

Transaction 1:

- 1. Prepare a new file. The first record on the file will be the Transmitter "T" Record.
- 2. Make a separate "A" Record for each type of return and each payer being reported. The information in the "A" Record will be exactly the same as it was in the original submission. (See Note below).
- The Payee "B" Records must contain exactly the same information as submitted previously. Exception: Insert a Corrected Return Indicator Code of "G" in field position 6 of the "B" Records, and enter "0" (zeros) in all payment amounts. (See Note below.)
- 4. Corrected returns using "G" coded "B" Records may be on the same file as those returns filed with a "C" code; however, separate "A" Records are required.
- 5. Prepare a separate "C" Record for each type of return and each payer being reported.

Note: Although the "A" and "B" Records will be exactly the same as the original submission, the Record Sequence Number will be different because this is a counter number and is unique to each file. For Form 1099-R corrections, if the amounts are zeros, certain indicators will not be used.

Then . . .

Follow the steps below for two-transaction correction:

Transaction 2:

- 1. Make a separate "A" Record for each type of return and each payer being reported.
- 2. The Payee "B" Records must show the correct information as well as a Corrected Return Indicator Code of "C" in field position 6. Corrected returns filed with the IRS using "C" coded "B" Records may be on the same file as those returns submitted with "G" codes; however, separate "A" Records are required.
- 3. Prepare a separate "C" Record for each type of return and each payer being reported.
- The last record on the file must be the End of Transmission "F" Record.

Sample File layout for Two-transaction Correction

Transmitter "T" Record	Payer "A" Record	"G" coded Payee "B" Record	"G" coded Payee "B" Record	End of Payer "C" Record	Payer "A" Record
	"C" coded Payee "B" Record	"C" coded Payee "B" Record	End of Payer "C" Record	Transmission "F" Record	

Note: If a filer is reporting "G" coded, "C" coded, and/or "Non-coded" (original) returns on the same file, each category must be reported under separate "A" Records. Although the "A" Record will be exactly the same as the original submission, the Record Sequence Number may be different because this is a counter number and is unique to each file. For Form 1099-R corrections, if the amounts are zeros, certain indicators will not be used.

Sec. 12 Combined Federal/State Filing (CF/SF) Program

.01 General Information

The Combined Federal/State Filing (CF/SF) Program was established to simplify information returns filing for payers. Through CF/SF, the IRS electronically forwards information returns (original and corrected) to participating states.

The following information returns may be filed under the CF/SF:

- Form 1099-B, Proceeds from Broker and Barter Exchange Transactions
- Form 1099-DIV, Dividends and Distributions
- Form 1099-G, Certain Government Payments
- Form 1099-INT, Interest Income
- Form 1099-K, Payment Card and Third Party Network Transactions
- Form 1099-MISC, Miscellaneous Income
- Form 1099-OID, Original Issue Discount
- Form 1099-PATR, Taxable Distributions Received From Cooperatives
- Form 1099-R, Distributions From Pensions, Annuities, Retirement or Profit-Sharing Plans, IRAs, Insurance Contracts, etc.
- Form 5498, IRA Contribution Information

Sec. 12 Combined Federal/State Filing (CF/SF) Program (continued)

.02 Participation in CF/SF Program

- 1. State Coordinators need to contact their IRS Government Liaison to request a state be added or deleted to the CF/SF program. Requests must be submitted by January 1st and the request will be implemented the following tax year. For example: To be added or deleted to the CF/SF program for tax year 2020, the request would need to be submitted by January 1, 2020.
- 2. Test Files: To request approval to participate, an electronic test file coded for this program must be submitted to the FIRE Test System at https://fire.test.irs.gov. Refer to Part B. Sec. 4, Connecting to FIRE for FIRE testing availability dates. If the test file is acceptable, an approval letter will be sent. There is no charge to use CF/SF for approved participants. A test file is only required for the first year a filer participates in the program; however, it is highly recommended that a test file be submitted every year. Records in the test and actual file must conform to current procedures.

Within two days, the results of the electronic transmission(s) will be sent to the email address that was provided on the "Verify Your Filing Information" page in the FIRE Test System. If using email-filtering software, configure the software to accept email from fire@irs.gov and irs.e-helpmail@irs.gov.

Note: During peak filing periods, the timeframe for returning file results may be more than two days.

If the file is bad, the filer or transmitter must return to https://fire.test.irs.gov and select "Check File Status" to determine what errors are in the file. See Part B. Sec. 4, Connecting to FIRE. If the test file was unacceptable, a new test file can be transmitted no later than August 30, 2020.

If a payee has a reporting requirement for more than one state, separate "B" Records must be created for each state. Payers must prorate the amounts to determine what should be reported to each state. Do not report the total amount to each state.

Some participating states require separate notification that the payer is filing in this manner. The IRS acts as a forwarding agent only. It is the payer's responsibility to contact the appropriate state(s) for further information.

Participating states and corresponding valid state codes are listed below in Table 1, Participating States and Codes. The appropriate state code must be entered in fields requesting a CF/SF code. Do not use state abbreviations.

Each state's filing requirements are subject to change by the state. It is the payer's responsibility to contact the participating state(s) to verify their criteria. Upon submission of the files, the transmitter must be sure of the following:

- All records are accurate.
- State Total "K" Record(s) for each state(s) being reported follows the "C" Record.
- Payment amount totals and the valid participating state code are included in the State Totals "K" Record(s).
- The last "K" Record is followed by an "A" Record (if there are more payers to report) or an End of Transmission "F" Record (if this is the last record of the entire file).

Sec. 12 Combined Federal/State Filing (CF/SF) Program (continued)

The following table provides codes for participating states in the CF/SF Program.

Table 1: Participating States and Codes*					
State	Code	State	Code	State	Code
Alabama	01	Indiana	18	Montana	30
Arizona	04	Kansas	20	Nebraska	31
Arkansas	05	Louisiana	22	New Jersey	34
California	06	Maine	23	New Mexico	35
Colorado	07	Maryland	24	North Carolina	37
Connecticut	08	Massachusetts	25	North Dakota	38
Delaware	10	Michigan	26	Ohio	39
Georgia	13	Minnesota	27	Oklahoma	40
Hawaii	15	Mississippi	28	South Carolina	45
Idaho	16	Missouri	29	Wisconsin	55

Sample File Layout for Combined Federal/State Filing Program

Transmitter "T" Record	Payer "A" Record coded with 1 in position 6	Payee "B" Record with state code 01 in positions 747-748	Payee "B" Record with state code 06 in positions 747-748	Payee "B" Record with no state code	End of Payer "C" Record
------------------------------	---	--	--	-------------------------------------	-------------------------------

State Total "K" Record for "B" Records coded 01 in positions 747-748 State Total "K" Record for "B" Records coded in positions 747-748	Record End of Transmission "F" Record
---	--

Sec. 13 State Abbreviation Codes and APO/FPO Addresses

.01 State Abbreviation Codes

The following state and U.S. territory abbreviations are to be used when developing the state code portion of the address fields. This table provides state and territory abbreviations only and does not represent those states participating in the CF/SF Program.

Table 2: State & U.S. Territory Abbreviations					
State	Code	State	Code	State	Code
Alabama	AL	Kentucky	KY	Ohio	ОН
Alaska	AK	Louisiana	LA	Oklahoma	OK
American Samoa	AS	Maine	ME	Oregon	OR
Arizona	AZ	Maryland	MD	Pennsylvania	PA
Arkansas	AR	Massachusetts	MA	Puerto Rico	PR
California	CA	Michigan	MI	Rhode Island	RI
Colorado	СО	Minnesota	MN	South Carolina	SC
Connecticut	СТ	Mississippi	MS	South Dakota	SD
Delaware	DE	Missouri	МО	Tennessee	TN
District of Columbia	DC	Montana	MT	Texas	TX
Florida	FL	Nebraska	NE	Utah	UT
Georgia	GA	Nevada	NV	Vermont	VT
Guam	GU	New Hampshire	NH	Virginia	VA
Hawaii	н	New Jersey	NJ	U.S. Virgin Islands	VI
Idaho	ID	New Mexico	NM	Washington	WA
Illinois	IL	New York	NY	West Virginia	WV
Indiana	IN	North Carolina	NC	Wisconsin	WI
Iowa	IA	North Dakota	ND	Wyoming	WY
Kansas	KS	No. Mariana Islands	MP		

See Part C. Record Format Specifications and Record Layouts for more information on the required formatting for an address.

Filers must adhere to the city, state, and ZIP Code format for U.S. addresses in the "B" Record. This also includes American Samoa, Guam, Northern Mariana Islands, Puerto Rico, and U.S. Virgin Islands.

Sec. 13 State Abbreviation Codes and APO/FPO Addresses (continued)

.02 APO and FPO Addresses

When reporting APO/FPO addresses, use the following format:

EXAMPLE:

Recipient Name PVT Willard J. Doe
Mailing Address Company F, PSC Box 100

167 Infantry REGT

Recipient City APO (or FPO)
Recipient State AE, AA, or AP*
Recipient ZIP Code 098010100


Sec. 14 Definition of Terms

ELEMENT	DESCRIPTION
Correction	A correction is an information return filed by the filer/transmitter to correct an information return that was previously filed and successfully processed by the IRS but contained erroneous information.
EIN	A nine-digit employer identification number which has been assigned by the IRS for business federal tax reporting purposes.
Replacement	A replacement is an information return file sent by the filer/transmitter to replace a file that received a bad file status due to errors encountered while processing the filer's Original file or Correction file.
In-house Programmer	An employee or a hired contract programmer.
Payer's Account Number For Payee	Any number assigned by the payer to the payee that can be used by the IRS to distinguish between information returns. This number must be unique for each information return of the same type for the same payee. Refer to Part C. Payee
	 "B" Record, Field Positions 21-40. If a payee has more than one reporting of the same document type, it is vital that each reporting have a unique account number. For example, if a payer has three separate pension distributions for the same payee and three separate Forms 1099-R are filed; three separate unique account numbers are required.
	 A payee's account number may be given a unique sequencing number, such as 01, 02 or A, B, etc., to differentiate each reported information return.
	 Do not use the payee's TIN since this will not make each record unique. This information is critical when corrections are filed.
	 This number will be provided with the backup withholding notification and may be helpful in identifying the branch or subsidiary reporting the transaction.
	 The account number can be any combination of alpha, numeric, or special characters.

27 _____

^{*}AE is the designation for ZIP codes beginning with 090-098, AA for ZIP code 340, and AP for ZIP codes 962-966.

Part B. Data Communication



Sec. 1 Form 4419, Application for Filing Information Returns Electronically

.01 Form 4419, Application for Filing Information Returns Electronically

All transmitters who file information returns electronically through the FIRE System are required to request authorization to file electronically by submitting Form 4419, Application for Filing Information Returns Electronically. Additionally, to transmit files electronically through FIRE, you must have software, a service provider, or an in-house programmer that will create the file in the proper format per the requirements and record layouts in this publication.

Note: A scanned or PDF copy will not be accepted.

To ensure timely filing, submit Form 4419 at least 45 days before the due date of the returns.

.02 Mandate to Electronically File Form 4419

As of October 1, 2019, Form 4419 is mandated to be electronically filed when requesting an original TCC. Submit an online Fill-in Form 4419 located within the FIRE System at https://fire.irs.gov/. Guidelines are provided below:

- Select Log On or Create New Account.
- Under the main menu, select "Fill-in Form 4419."
- Review the "Important Notes" screen to ensure that you have the correct information to proceed and
- Ensure you are authorized to complete and sign the application:

 This application must be completed and submitted by: (a) the owner, if the applicant is a sole proprietorship, (b) the president, vice president, or other principal officer, if the applicant is a corporation, (c) a responsible and duly authorized member or officer having knowledge of its affairs, if the applicant is a partnership, government entity, or other unincorporated organization, or (d) the fiduciary, if the applicant is a trust or an estate.

The FIRE System is down for annual updates from December 6, 2019 through January 7, 2020. Fill-In Form 4419 cannot be submitted during this period. Submit your Fill-In Form 4419 early to be ready to timely transmit through the FIRE System.

Only submit a paper Form 4419 (Rev. 9-2019) when you have an existing Transmitter Control Code (TCC) to:

- Revise current TCC information. Refer to .04 Revise Current TCC Information.
- Request an additional TCC for a form type that you currently have an active TCC or for another form type listed on Form 4419 Block 8. Refer to .05 Do I Need More than One TCC? Provide a reason an additional TCC is necessary.

.03 Application Approval

If your application is approved, a five-character alphanumeric TCC is assigned to your business. An approval letter will be issued to the address listed on Form 4419 informing you of your TCC. Allow 45 days for processing. A TCC will not be issued over the phone or via email. If you do not receive a TCC within 45 days, contact the IRS. Refer to Part A. Sec. 4, Communicating with the IRS.

Electronically filed returns may not be transmitted through FIRE until Form 4419 has been approved and a TCC has been assigned. **Reminder:** You must have software that meets the requirements and record layouts in this publication or a service provider that will create the file in the proper format.

Form 4419 is subject to review before approval to transmit electronically is granted. The IRS will issue correspondence if additional documentation is required. Once a transmitter is approved to file electronically, it is not necessary to reapply unless:

- Payer has discontinued filing electronically for two consecutive years.
- Payer's files were transmitted in the past by a service bureau using the service bureau's TCC, but now
 the payer has computer equipment compatible with that of the IRS and wishes to prepare the files.

The IRS has the authority to revoke the TCC and terminate the release of transmitted files.

Sec. 1 Form 4419 (continued)

.04 Revise Current TCC Information

Transmitters should notify the IRS of any changes to their TCC information. Submit paper Form 4419 (Rev. 9-2019) to update a previously approved Form 4419 for the following information:

- · Legal name and address
- Person to contact or contact information

If your business has been assigned a new EIN, you are required to submit a Fill-in Form 4419 on the FIRE System at https://fire.irs.gov/ for assignment of a new TCC.

Refer to Form 4419 Instructions.

.05 Do I Need More than One TCC?

No. Only one Transmitter Control Code (TCC) is required if you are only filing Forms 1097, 1098, 1099, 3921, 3922, 5498, and W-2G. The TCC is used to catalog files as they are received. The forms listed in Publication 1220 require a single TCC; therefore, only submit one Form 4419. There is no need to request an additional TCC.

For example, if you intend to file Forms 1099-INT, submit Form 4419. If at a later date another type of form will be filed (Forms 1097, 1098, 1099, 3921, 3922, 5498, and W-2G), use the TCC assigned to file Forms 1099-INT. Do not request an additional TCC.

An additional TCC is required for each of the following types of returns. Submit a paper Form 4419 to file:

- Form 1042-S, Foreign Person's U.S. Source Income Subject to Withholding. Refer to Publication 1187.
- Form 8027, Employer's Annual Information Return of Tip Income and Allocated Tips.
 Refer to Publication 1239.
- Form 8955-SSA, Annual Registration Statement Identifying Separated Participants with Deferred Vested Benefits. Refer to Publication 4810.

Note: The IRS encourages transmitters who file for multiple payers to submit one application and use the assigned Transmitter Control Code (TCC) for all payers. The purpose of the TCC is to identify the transmitter of the file. You may transmit files for as many companies as you need under the one TCC. The information return data will be contained in the file itself. While not encouraged, additional TCCs can be issued to payers with multiple TINs. Transmitters cannot use more than one TCC in a file. Each TCC must be reported in separate transmissions. Some service bureaus will transmit files using their TCC, while others will require filers to obtain a TCC of their own.

Refer to Form 4419 Instructions.

.06 Deleted TCC

Your TCC will remain valid as long as you transmit information returns or requests for extension of time to file information returns electronically through the FIRE System. If you do not use your TCC for two consecutive years, your TCC will be deleted. A deleted TCC cannot be reactivated. You will need to submit a new Form 4419.

Sec. 2 User ID, Password, and PIN Requirements

You must establish a FIRE account before you can transmit files through the FIRE Systems (Production and Test). The system will prompt you to create your User ID, password, and a 10-digit Personal Identification Number (PIN). Each user should create their individual FIRE account and login credentials. Multiple FIRE accounts can be created under one TCC.

The FIRE Production System and the FIRE Test System are two different sites that do not communicate with each other. If you plan on sending a production file and a test file, you will need an account on each system.

FIRE Password

FIRE passwords must be a minimum of 8 characters and are limited to a maximum of 20 characters. Passwords must contain at least 1 uppercase letter, 1 lowercase letter, 1 number and one of the following special characters #?!@\$%^&*.,'- and cannot contain the User ID or User Name. The FIRE System will require you to change your password every 90 days or at the first logon attempt after. Additionally, the previous 24 passwords cannot be used.

For all passwords, it is the user's responsibility to remember the password and not allow the password to be compromised.

FIRE PIN

All FIRE accounts are required to have a valid 10-digit PIN. If you fail to establish a valid PIN, you will continue to receive prompts until you do. PINs are required to be 10 unique numbers. The FIRE System will **not** allow a PIN that:

- Consists of all the same numbers, example 1111111111
- Is sequential in ascending or descending order, examples 0123456789 or 9876543210
- Contains alpha characters

Established accounts that do not meet the criteria will be prompted to update their PIN when they log into the FIRE System.

You must enter the PIN each time you electronically send an Original, Corrected, or Replacement file. Authorized agents or transmitters may enter their PIN; however, the payer/filer is responsible for the accuracy of the returns and will be liable for penalties for failure to comply with filing requirements.

If you enter an incorrect PIN three times, you will be locked out of submitting files for a 24-hour period.

If you are submitting files for more than one TCC, it is not necessary to create a separate User ID and password for each TCC.

Sec. 3 Secret Phrase

FIRE accounts require the user to establish a secret phrase to assist in resetting passwords for FIRE Systems (Production and Test).

You will be prompted to create the secret phrase at the same time you create your User ID, Password, and PIN. If you already have a FIRE System account (Production and Test) but don't have a secret phrase, you will be prompted to create one the first time you log into the system. If you fail to establish a valid secret phrase, you will receive continual prompts until you do.

- At the 'Create FIRE System Account Secret Phrase screen', all fields with an asterisk (*) are required fields.
- Your secret phrase must be 8 to 20 characters with one uppercase, one lowercase, one numeric, and one special character with no spaces. The following special characters are allowed: #?!@\$%^&.,'-.
- Secret phrase cannot contain the User ID or User name.
- Enter the validation code (CAPTCHA) exactly as shown in the text box and click 'Create'.
- If all data entered was valid, you will receive the message, "Your Secret Phrase has been successfully created!."

Sec. 3 Secret Phrase (continued)

Resetting your FIRE Password - If you have a FIRE System account (Production and Test) with an established secret phrase and forgot your password, you may reset your password by using your established secret phrase.

- At the FIRE System Log on Screen, click on 'Forgot Password'.
- At the 'FIRE System Forgot Password' screen, enter all the required information and click 'Login'. You will then be prompted to 'Change Your Password' with the specified criteria.

Once logged into the FIRE System, you have the option to 'Change Secret Phrase' if needed.

Note: If you exceed the number of allowed login attempts with the secret phrase, you will be prompted to call the IRS for a secret phrase reset.

Sec. 4 Connecting to FIRE

Connect to the FIRE Production System by accessing https://fire.irs.gov/. The available dates for FIRE Systems (Production and Test) are provided in the chart below:

FIRE Production System Availability		
	From:	Through:
Down for annual updates	December 6, 2019, 6 p.m. ET	January 7, 2020
Controlled launch	January 8, 2020, 8 a.m. ET	January 10, 2020, 4 p.m. ET
Available	January 10, 2020	Available 24 hours a day until end of year updates. Date to be determined and will be available on the FIRE webpage.
FIRE Test System Availability		
	From:	Through:
Down for updates	October 28, 2019	November 3, 2019
Available	November 4, 2019	December 6, 2019, 6 p.m. ET
Down for annual updates	December 6, 2019, 6 p.m. ET	January 1, 2020
Available	January 2, 2020	Date to be determined and will be available on the FIRE webpage.

Note: FIRE Systems (Production and Test) may be down for programming updates and maintenance every Wednesday and Sunday from 2 a.m. ET to 5 a.m. ET

Note: The FIRE Production System and the FIRE Test System do not communicate. You must create and maintain a separate account for each FIRE System.

Sec. 4 Connecting to FIRE (continued)

Follow the table below to connect to the FIRE System.

Connecting to the FIRE System			
1st Time Connection to FIRE Production and Test Systems:	Returning User to FIRE Production and Test Systems:		
 Click "Create New Account" Fill out the registration form and click "Submit" Create User ID Create and verify password Create and verify the Secret Phrase Click "Create" If the message "Account Created" is received, click "OK" Create and verify the 10-digit self-assigned PIN Click "Submit" If the message "Your PIN has been successfully created!" is received, click "OK" Read the bulletin(s) and/or click "Continue" Note: If you are using SPAM filtering software, configure it to allow an email from fire@irs.gov and irs.e-helpmail@irs.gov. 	 Click "Log On" Enter the User ID (not case sensitive) Enter the Password (case sensitive) Read the bulletin(s) and/or select "Continue"		

Sec. 4 Connecting to FIRE (continued)

Uploading Files to FIRE

Filers may upload a file to the FIRE System by taking the following actions:

- After logging in, go to the Main Menu
- Select "Send Information Returns"
- Enter the TCC
- Enter the TIN
- "Submit"
- Verify and update company information as appropriate and/or click "Accept." (The system will display the company name, address, city, state, ZIP code, telephone number, contact, and email address. This information is used to email the transmitter regarding the transmission.)
- Select one of the following:
 - Original file
 - Replacement file
 - Correction file
 - Test File (This option will only be available on the FIRE Test System at https://fire.test.irs.gov/.)
- Enter the 10-digit PIN
- "Submit"
- "Browse" to locate the file and open it
- "Upload"

Note: When the upload is complete, the screen will display the total bytes received and display the name of the file just uploaded. It is recommended that you print the page for your records. If this page is not displayed on your screen, we probably did not receive the file. To verify, go to "Check File Status" option on the main menu. We received the file if the file name is displayed and the count is equal to '0' and the results indicate, "Not Yet Processed."

Sec. 4 Connecting to FIRE (continued)

Checking the Status of Your File

It is the transmitter's responsibility to check the status of submitted files. If you do not receive an email within two days or if you receive an email indicating the file is bad:

- Log back into the FIRE System
- Select "Main Menu"
- Select "Check File Status" The default selection to the File Status drop down is, "All Files."
 When "All Files" is selected, a valid date range is required. The date range cannot exceed three months.
- Enter the TCC
- Enter the TIN and "Search"

Note: During peak filing periods, the time frame for returning file results may be more than two days.

File Status Results:

- Good, Not Released The filer is finished with this file if the "Count of Payees" is correct. The file is automatically released after ten calendar days unless the filer contacts the IRS within this timeframe.
- Good, Released The file has been released for IRS processing.
- **Bad** The file has errors. Click on the filename to view the error message(s), fix the errors, and resubmit the file timely as a "Replacement" file.
- Not Yet Processed The file has been received, but results are not available. Check back in a few days.

Sec. 5 Electronic Specifications

.01 FIRE System

The FIRE System is designed exclusively for electronic filing of Forms 1042-S, 1097, 1098, 1099, 3921, 3922, 5498, 8027, 8955-SSA and W-2G. Electronic files are transmitted through the FIRE Production System at https://fire.irs.gov/. The electronic filing of information returns is not affiliated with any other IRS electronic filing programs. Filers must obtain separate approval to participate in different programs.

The FIRE Production System does not provide fill-in forms, with the exception of:

- Form 8809, Application for Extension of Time to File Information Returns
- Form 4419, Application for Filing Information Returns Electronically (FIRE)

The FIRE System can accept multiple files for the same type of return. For example, if a company has several branches issuing Forms 1099-INT, it is not necessary to consolidate all the forms into one transmission. Each file may be sent separately. Do not transmit duplicate data.

Electronic reporting of information returns eliminates the need for electronic filers to send paper documents to the IRS. Do not send copies of the paper forms to the IRS for any forms filed electronically. This will result in duplicate filing.

.02 FIRE System Internet Security Technical Standards

FIRE System Internet Security Technical Standards are:

- HTTP 1.1 Specification
- TLS 1.2 is implemented using SHA and RSA 1024 bits during the asymmetric handshake
- The filer can use one of the following encryption algorithms, listed in order of priority using TLS:
 - o AES 256-bit (FIPS-197)
 - AES 128-bit (FIPS-197)

Sec. 6 Electronic Submissions

.01 Electronic Submissions

The FIRE System is available for electronic submissions 24 hours a day. For dates of availability, refer to Part B. Sec. 4, Connecting to FIRE, for available dates.

Standard ASCII code is required for all files. The time required to transmit files varies depending upon your type of connection to the internet.

The acceptable file size for the FIRE Systems cannot exceed one million records per file. The count is the total of the entire file determined by adding together the T, A, B, C, K and F Records. If the file exceeds the limit, the file will be rejected. We recommend you visit the Filing Information Returns Electronically (FIRE) website at https://fire.irs.gov/ for the latest system status, updates, and alerts.

When sending electronic files larger than 10,000 records, data compression is encouraged. The time required to transmit a file can be reduced up to 95 percent by using compression.

- WinZip and PKZIP are the only acceptable compression packages. The IRS cannot accept self-extracting zip files or compressed files containing multiple files.
- If you are having trouble transmitting files with a scripting process, please contact the IRS at 866-455-7438 (toll-free) for assistance. Listen to all options before making your selection.

Transmitters may create files using self-assigned file name(s). However, the FIRE System will assign a unique filename. Record the FIRE filename from the "Check File Status" page as it is required when assistance is needed. The FIRE filename consists of:

- Submission type (Original, Correction, Replacement, and Test)
- TCC
- · Four-digit sequence number. The sequence number will be increased for every file sent
- Example, if this is the first Original file for the calendar year and the TCC is 44444, the IRS assigned filename would be ORIG.44444.0001

Prior year data, original, and corrected, must be filed according to the requirements of this publication. Use the record format for the current year when submitting prior year data. Each tax year must be electronically filed in separate transmissions. However, use the actual year designation of the data in field positions 2-5 of the "T", "A", and "B" Records. Transmitter "T" Record Field position 6, Prior Year Data Indicator, must contain a "P." A separate transmission is required for each tax year. See Part C. Record Format Specifications and Record Layouts.

Note: Important filing guidance for tax year 2019 for Form 1099-MISC non-employee compensation (NEC) - Refer to Part A. Sec. 7 Form 1099-MISC NEC Filing Guidance for Tax Year 2019.

.02 File Definitions

It is important to distinguish between the specific types of files:

Original file - Contains information returns that have not been previously reported to the IRS.

Correction file – Contains corrections for information returns that were successfully processed by the IRS with a status of "Good, Released" and you then identified an error with the file. Correction files should only contain records that require a correction, not the entire file.

Replacement file – A Replacement file is sent when a "Bad" status is received. After the necessary changes have been made, transmit the entire file through the FIRE Production System as a Replacement file.

Test File – Contains data that is formatted to the specifications in Publication 1220 and can only be sent through the FIRE Test System at https://fire.test.irs.gov/. Do not transmit live data in the FIRE Test System.

Sec. 6 Electronic Submissions (continued)

.03 Submission Responses

The results of your electronic transmission(s) will be sent to the email address that was provided on the "Verify Your Filing Information" screen within two business days after a file has been submitted. If using email filtering software, configure software to accept email from fire@irs.gov and irs.e-helpmail@irs.gov.

Note: Processing delays may occur during peak filing time frames and you may not get results within two business days. If a file is bad, the transmitter must return to https://fire.irs.gov/ or https://fire.irs.gov/ to identify the errors. At the main menu, select Check File Status.

If a file is "Bad", make necessary changes and resubmit as a Replacement file. You have 60 days from the original transmission date to send a good Replacement file.

Note: If an acceptable Replacement file is received within 60 days, the transmission date for the Original file will be used for penalty determination. Original files submitted after the due date or acceptable Replacement files sent beyond the 60 days may result in a late filing penalty.

If the file is good, it is released for mainline processing after ten calendar days from receipt. Contact the IRS by telephone at 866-455-7438 within the ten-day timeframe to stop processing. When you call, you must indicate if you want the file 'Closed' or 'Made Bad' so that you can send a Replacement file. You will need your TCC and employer identification number (EIN).

Sec. 7 Test Files

A test file is only required if you are participating in the CF/SF Program for the first time. The submission of a test file is recommended for all new electronic filers to test hardware and software. See Part B. Sec. 4, Connecting to FIRE.

The test file must consist of a sample of each type of record:

- Transmitter "T" Record
- Use the Test Indicator "T" in field position 28 on the "T" Record
- Payer "A" Record
- Multiple Payee "B" Records (at least eleven "B" Records per each "A" Record)
- End of Payer "C" Record
- State Totals "K" Record(s) if participating in the CF/SF
- End of Transmission "F" Record

Note: See Part C. Record Format Specifications and Record Layouts, for record formats.

The IRS will check the file to ensure it meets the specifications outlined in this publication. Current filers may send a test file to ensure the software reflects all required programming changes. However, not all validity, consistency, or math error tests will be conducted.

Provide a valid email address on the "Verify Your Filing Information" page. You will be notified of your file acceptance by email within two days of transmission. When using email filtering software, configure software to accept email from fire@irs.gov and irs.e-helpmail@irs.gov.

It is the transmitter's responsibility to check the results of the submission. See Part B. Sec. 4, Connecting to FIRE.

Note: During peak filing periods, the time frame for returning file results may be more than two days.

The following results will be displayed:

- Good, Federal Reporting The test file is good for federal reporting.
- Good, Federal/State Reporting The file is good for the CF/SF.
- Bad The test file contains errors. Click on the filename for a list of the errors.
- Not Yet Processed The file has been received, but results are not available. Please check back in a few days.

Sec. 8 Common Problems

Item	Issue	Resolution
1	You have not received a file status email.	To receive emails concerning files, processing results, reminders, and notices, set the SPAM filter to receive email from fire@irs.gov and irs.e-helpmail@irs.gov.
		Check the File Status to ensure that your information was transmitted.
		Check "Verify Your Filing Information" page in your FIRE account to ensure the correct email address is displayed.
2	You do not know the status of your submission.	Generally, the results of a file are posted to the FIRE System within two days. If the correct email address was provided on the "Verify Your Filing Information" screen when the file was uploaded, an email will be sent regarding the File Status. If the results in the email indicate "Good, Not Released" and the "Count of Payees" is correct, the filer is finished with this file. If any other results are received, follow the instructions in the "Check File Status" option. If the file contains errors, get an online listing of the errors. If the file status is good, but the file should not be processed, filers should contact the IRS within ten calendar days from the transmission of the file. You must state if you want the file made bad or closed.
3	You received a file status of "Bad."	If a file is "Bad", make necessary changes and resubmit as a Replacement file. You have 60 days from the original transmission date to send a good Replacement file.
		Note: If an acceptable Replacement file is received within 60 days, the transmission date for the Original file will be used for penalty determination. Original files submitted after the due date or an acceptable Replacement files sent beyond the 60 days may result in a late filing penalty.
4	You received an error that more than one file is compressed within the file.	Only compress one file at a time. For example, if there are ten uncompressed files to send, compress each file separately and send ten separate compressed files.
5	You resent your entire file as a Correction after only a few changes were made.	Only send those returns that need corrections; not the entire file. See Part A. Sec. 11, Corrected Returns.
6	You received an error that the file is formatted as EBCDIC.	All files submitted electronically must be in standard ASCII code.
7	You receive a TCC/TIN mismatch error when entering your TCC/TIN combination in your FIRE Account.	Enter the TIN of the company assigned to the TCC.
8	Transmitter sent the wrong file.	Contact the IRS at 866-455-7438 (toll-free). The IRS may be able to stop the file before it is processed. Listen to all options before making your selection.
9	You sent a file that is in the "Good, Not Released" status and you want to send a different file in place of the previous one.	Contact the IRS at 866-455-7438 (toll-free) to identify options available. The IRS may be able to close the file or change the status to "Bad." Listen to all options before making your selection.


Sec. 8 Common Problems (continued)

Item	Issue	Resolution
10	You sent a file in PDF format.	All files submitted electronically must be in standard ASCII code. If you have software that is supposed to produce this file, contact the software company to see if their software has the ability to produce a file in the proper format.

Sec. 9 Common Formatting Errors

Item	Issue	Resolution
1	"C" Record contains Control Totals that do not equal the IRS total of "B" Records.	The "C" Record is a summary record for a type of return for a given payer. The IRS compares the total number of payees and payment amounts in the "B" Records with totals in the "C" Records. The two totals must agree. Do not enter negative amounts except when reporting Forms 1099-B,1099-OID, or 1099-Q. Money amounts must be numeric and right justified. Unused positions must be zero (0) filled. Do not use blanks in money amount fields.
2	You identified your file as a correction; however, the data is not coded with a "G" or "C" in position 6.	When a file is submitted as a Correction file, there must be a Corrected Return Indicator "G" or "C" in position 6 of the Payee "B" record. See Part A, Sec. 11, Corrected Returns.
3	"A" Record contains missing or invalid TIN in positions 12-20.	The Payer's TIN reported in positions 12-20 of the "A" Record must be a nine-digit number. Do not enter hyphens. The TIN and the First Payer Name Line provided in the "A" Record must correspond.
4	"T" Record, "A" Record and/or "B" Record appear to have an incorrect tax year in positions 2-5.	The tax year in the transmitter, payer, and payee records must reflect the tax year of the information return being reported. For prior tax year data, there must be a "P" in position 6 of the Transmitter "T" Record. This position must be blank for current year.
5	"T" Record has a "T" (for Test) in position 28; however, your file was not sent as a test.	Remove the "T" from position 28 on the "T" record and resubmit as a replacement. CAUTION: Do not remove the "T" from position 1 of the "T" Record, only from position 28.
6	A percentage of your "B" Records contain missing and/or invalid TINs.	TINs entered in positions 12-20 of the Payee "B" records must consist of 9 numeric characters only. Do not enter hyphens. Incorrect formatting of TINs may result in a penalty.
7	A percentage of your Form 1099-R "B" Records contain invalid or missing distribution codes.	When transmitting Form 1099-R, there must be a valid Distribution Code(s) in positions 545-546 of the Payee "B" Record(s). For valid codes and combinations, refer to, Form 1099-R Distribution Code Chart 2019, located in Part C. If only one distribution code is required, enter in position 545 and position 546 must be blank. A blank in position 545 is not acceptable.
8	"A" Record has an incorrect/invalid type of return and/or amount code(s) in positions 26-43.	The Amount Codes used in the "A" Record must correspond with the payment amount fields used in the "B" Record(s). The Amount Codes must be left justified and in ascending order. Unused positions must be blank filled. For example: If the "B" Record(s) show payment amounts in payment amount fields 2, 4, and 7, then the "A" Record must correspond with 2, 4, and 7 in the amount code fields.

Part C. Record Format Specifications and Record Layouts



Each record must be 750 positions.

"T" Record

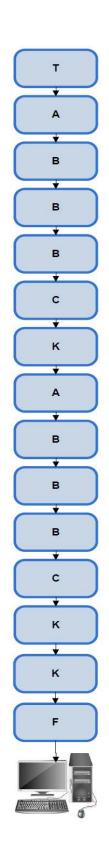
Identifies the Transmitter of electronic file.

"B" Record

Identifies the Payee, the specific payment amounts and information pertinent to the form.

"K" Record

Summary of State(s) Totals (for CF/SF). Each state will have a separate "K" Record.



"A" Record

Identifies the Payer (the institution or person making payments), the type of document being reported, and other miscellaneous information.

"C" Record

Summary of Payee "B" Records and money amounts for each payer per type of return.

"F" Record

End of Transmission.

Sec. 1 Transmitter "T" Record General Field Descriptions

General Field Descriptions

The Transmitter "T" Record identifies the entity transmitting the electronic file. A Replacement file will be requested if the "T" Record is not present. See File Format Diagram located in Part C. Record Format Specifications and Record Layouts.

- Transmitter "T" Record is the first record on each file and is followed by a Payer "A" Record.
- All records must be a fixed length of 750 positions.
- Do not use punctuation in the name and address fields.
- The Transmitter "T" Record contains critical information when it is necessary for the IRS to contact the transmitter.
- For all fields marked "Required," the transmitter must provide the information described under General Field Description. For those fields not marked "Required," a transmitter must allow for the field but may be instructed to enter blanks or zeros in the indicated field positions for the indicated length.
- All alpha characters entered in the "T" Record must be upper case, except an email address which may be case sensitive.

		Record I	Name: Transmitter "T" Record
Field Position	Field Title	Length	General Field Description
1	Record Type	1	Required. Enter "T."
2-5	Payment Year	4	Required . Enter "2019." If reporting prior year data, report the year which applies (2018, 2017, etc.) and set the Prior Year Data Indicator in field position 6.
6	Prior Year Data Indicator	1	Required . Enter "P" only if reporting prior year data. Otherwise, enter a blank.
			Do not enter a "P" if the tax year is 2019. The FIRE System accepts 2010 through 2018 for prior years. You cannot mix tax years within a file.
7-15	Transmitter's TIN	9	Required . Enter the transmitter's nine-digit taxpayer identification number (TIN).
16-20	Transmitter Control Code	5	Required. Enter the five-character alphanumeric Transmitter Control Code (TCC) assigned by the IRS.
21-27	Blank	7	Enter blanks.
28	Test File Indicator	1	Required for test files only. Enter a "T" if this is a test file. Otherwise, enter a blank.
29	Foreign Entity Indicator	1	Enter "1" (one) if the transmitter is a foreign entity. If the transmitter is not a foreign entity, enter a blank.
30-69	Transmitter Name	40	Required . Enter the transmitter name. Left justify the information and fill unused positions with blanks.
70-109	Transmitter Name (Continuation)	40	Enter any additional information that may be part of the name. Left justify the information and fill unused positions with blanks.

	Reco	ord Name:	Transmitter "T" Record (continued)
Field Position	Field Title	Length	General Field Description
110-149	Company Name	40	Required . Enter company name associated with the address in field positions 190-229.
150-189	Company Name (Continuation)	40	Enter any additional information that may be part of the company name.
190-229	Company Mailing Address	40	Required . Enter the mailing address associated with the Company Name in field positions 110-149 where correspondence should be sent.
			For U.S. address , the payer city, state, and ZIP Code must be reported as a 40-, 2-, and 9-position field, respectively. Filers must adhere to the correct format for the payer city, state, and ZIP Code.
			For foreign address, filers may use the payer city, state, and ZIP Code as a continuous 51-position field. Enter information in the following order: city, province or state, postal code, and the name of the country. When reporting a foreign address, the Foreign Entity Indicator in position 29 must contain a "1" (one).
230-269	Company City	40	Required . Enter the city, town, or post office where correspondence should be sent.
270-271	Company State	2	Required. Enter U.S. Postal Service state abbreviation. Refer to Part A. Sec. 13, Table 2, State & U.S. Territory Abbreviations.
272-280	Company ZIP Code	9	Required . Enter the nine-digit ZIP Code assigned by the U.S. Postal Service. If only the first five digits are known, left justify the information and fill unused positions with blanks.
281-295	Blank	15	Enter blanks.
296-303	Total Number of Payees	8	Enter the total number of Payee "B" Records reported in the file. Right justify the information and fill unused positions with zeros.
304-343	Contact Name	40	Required . Enter the name of the person to contact when problems with the file or transmission are encountered.
344-358	Contact Telephone Number & Extension	15	Required . Enter the telephone number of the person to contact regarding electronic files. Omit hyphens. If no extension is available, left justify the information and fill unused positions with blanks.
			Example: The IRS telephone number of 866-455-7438 with an extension of 52345 would be 866455743852345.
359-408	Contact Email Address	50	Required if available. Enter the email address of the person to contact regarding electronic files. If no email address is available, enter blanks. Left justify.

	Keco	ra name:	Transmitter "T" Record (continued)		
Field Position	Field Title	Length	General Field Description		
409-499	Blank	91	Enter blanks.		
500-507	Record Sequence Number	8	Required. Enter the number of the record as it appears within the file. The record sequence number for the "T" Record will always be one (1) since it is the first record on the file and the file can have only one "T" Record. Each record thereafter must be increased by one in ascending numerical sequence, that is, 2, 3, 4, etc. Right justify numbers with leading zeros in the field. For example, the "T" Record sequence number would appear as "00000001" in the field the first "A" Record would be "00000002," the first "B" Record, "00000003," the second "B" Record, "00000004" and so on through the final record of the file, the "F" Record.		
508-517	Blank	10	Enter blanks.		
518	Vendor Indicator	1	Required . If the software used to produce this file was provided by a vendor or produced in-house, enter the appropriate code from the table below.		
			Definition Indicator		
			Software was purchased from a vendor or other V source.		
			Software was produced by in-house programmers.		
			Note: An in-house programmer is defined as an employee or a hired contract programmer. If the software is produced in-house, fields 519-558 titled Vendor Name are not required.		
519-558	Vendor Name	40	Required . Enter the name of the company from whom the software was purchased. If the software is produced in-house, enter blanks.		
559-598	Vendor Mailing Address	40	Required. Enter the mailing address. If the software is produced in-house, enter blanks. For U.S. address, the payer city, state, and ZIP Code must be reported as a 40-, 2-, and 9-position field, respectively. Filers must adhere to the correct format for the payer city, state, and ZIP Code		
			For foreign address, filers may use the payer city, state, and ZIP Code as a continuous 51-position field. Enter information in the following order: city, province or state, postal code, and the name the country. When reporting a foreign address, the Foreign Entity Indicator in position 29 must contain a "1" (one).		
599-638	Vendor City	40	Required . Enter the city, town, or post office. If the software is produced in-house, enter blanks.		

	Reco	ord Name:	Transmitter "T" Record (continued)
Field Position	Field Title	Length	General Field Description
639-640	Vendor State	2	Required . Enter U.S. Postal Service state abbreviation. Refer to Part A. Sec. 13, Table 2, State & U.S. Territory Abbreviations. If the software is produced in-house, enter blanks.
641-649	Vendor ZIP Code	9	Required . Enter the valid nine-digit ZIP Code assigned by the U.S. Postal Service. If only the first five digits are known, fill unused positions with blanks. Left justify. If the software is produced inhouse, enter blanks.
650-689	Vendor Contact Name	40	Required . Enter the name of the person to contact concerning software questions. If the software is produced in-house, enter blanks.
690-704	Vendor Contact Telephone Number & Extension	15	Required . Enter the telephone number of the person to contact concerning software questions. Omit hyphens. If no extension is available, left justify the information and fill unused positions with blanks. If the software is produced in-house, enter blanks.
705-739	Blank	35	Enter blanks.
740	Vendor Foreign Entity Indicator	1	Enter "1" (one) if the vendor is a foreign entity. Otherwise, enter a blank.
741-748	Blank	8	Enter blanks.
749-750	Blank	2	Enter blanks or carriage return/line feed characters (CR/LF).

Transmitter "T" Record - Record Layout

Record Type	Payment Year	Prior Year Data Indicator	Transmitter's TIN	Transmitter Control Code	Blank
1	2-5	6	7-15	16-20	21-27
Test File Indicator	Foreign Entity Indicator	Transmitter Name	Transmitter Name (Continuation)	Company Name	Company Name (Continuation)
28	29	30-69	70-109	110-149	150-189
Company Mailing Address	Company City	Company State	Company ZIP Code	Blank	Total Number of Payees
190-229	230-269	270-271	272-280	281-295	296-303
Contact Name	Contact Telephone Number & Extension	Contact Email Address	Blank	Record Sequence Number	Blank
304-343	344-358	359-408	409-499	500-507	508-517
Vendor Indicator	Vendor Name	Vendor Mailing Address	Vendor City	Vendor State	Vendor ZIP Code
518	519-558	559-598	599-638	639-640	641-649
Vendor Contact Name	Vendor Contact Telephone Number & Extension	Blank	Vendor Foreign Entity Indicator	Blank	Blank or CR/LF
650-689	690-704	705-739	740	741-748	749-750

Sec. 2 Payer "A" Record

General Field Descriptions

The second record on the file must be a Payer "A" Record.

The Payer "A" Record identifies the person making payments. The payer will be held responsible for the completeness, accuracy, and timely submission of electronic files. Examples of a Payer include:

- Recipient of mortgage payments
- Recipient of student loan interest payments
- Educational institution
- Broker
- Person reporting a real estate transaction
- Barter exchange
- Creditor
- Trustee or issuer of any IRA or MSA plan
- Lender who acquires an interest in secured property or who has a reason to know that the property has been abandoned
- A transmitter may include Payee "B" Records for more than one payer in a file; however, each group of "B" Records must be preceded by an "A" Record and followed by an End of Payer "C" Record. A single file may contain different types of returns but the types of returns cannot be intermingled. A separate "A" Record is required for each payer and each type of return being reported.
- The number of "A" Records depends on the number of payers and the different types of returns being reported. Do not submit separate "A" Records for each payment amount being reported. For example, if a payer is filing Form 1099-DIV to report Amount Codes 1, 2, and 3, all three amount codes should be reported under one "A" Record, not three separate "A" Records.
- The maximum number of "A" Records allowed in a file is 99,000. All records must be a fixed length of 750 positions. All alpha characters entered in the "A" Record must be upper case.
- For all fields marked "Required," the transmitter must provide the information described under General Field Description. For those fields not marked "Required," a transmitter must allow for the field, but may be instructed to enter blanks or zeros in the indicated field position(s) and for the indicated length.

	ı	Record Na	me: Payer "A" Record
Field Position	Field Title	Length	General Field Description
1	Record Type	1	Required. Enter an "A."
2-5	Payment Year	4	Required. Enter "2019." If reporting prior year data, report the year which applies (2018, 2017, etc.).
6	Combined Federal/ State Filing Program	1	Required for CF/SF. Enter "1" (one) if approved and submitting information as part of the CF/SF Program or if submitting a test file in order to obtain approval for the CF/SF Program. Otherwise, enter a blank. Note 1: If the Payer "A" Record is coded for CF/SF, there must be coding in the Payee "B" Records and the State Totals "K" Records. Note 2: If "1" (one) is entered in this field position, be sure to code the Payee "B" Records with the appropriate state code. Refer to Part A. Sec. 12, Table 1, Participating States and Codes, for further information.
7-11	Blank	5	Enter blanks.
12-20	Payer's Taxpayer Identification Number (TIN)	9	Required. Enter the valid nine-digit taxpayer identification number assigned to the payer. Do not enter blanks, hyphens, or alpha characters. Filling the field with all zeros, ones, twos, etc., will result in an incorrect TIN. Note: For foreign entities that are not required to have a TIN, this field must be blank; however, the Foreign Entity Indicator, position 52 of the "A" Record, must be set to one (1).
21-24	Payer Name Control	4	Enter the four characters of the name control or enter blanks. See Part E. Exhibit 1, Name Control.
25	Last Filing Indicator	1	Enter "1" (one) if this is the last year this payer name and TIN will file information returns electronically or on paper. Otherwise, enter a blank.

	Reco	rd Name: Pa	ayer "A" Record (continued)	
Field Position	Field Title	Length	General Field Description	
26-27	Type of Return	2	Required. Enter the appropriat unused positions with blanks.	te code. Left justify and fill
			TYPE OF RETURN	CODE
			1097-BTC	ВТ
			1098	3
			1098-C	X
			1098-E	2
			1098-F	FP
			1098-Q	QL
			1098-T	8
			1099-A	4
			1099-B	В
			1099-C	5
			1099-CAP	Р
			1099-DIV	1
			1099-G	F
			1099-H	J
			1099-INT	6
			1099-K	MC
			1099-LS	LS
			1099-LTC	Т
			1099-MISC	А
			1099-OID	D
			1099-PATR	7
			1099-Q	Q
			1099-R	9
			1099-S	S
			1099-SA	М
			1099-SB	SB
			3921	N
			3922	Z
			5498	L
			5498-ESA	V

	Rec	ord Name: Pa	ayer "A" Record (continued	d)
Field Position	Field Title	Length	General Field Description	1
26-27	Type of Return (continued)	2	Required. Enter the appro unused positions with blank	priate code. Left justify and fill ks.
			TYPE OF RETUR	N CODE
			5498-SA	K
			W-2G	W
Amount Codes			used to file electronically. He Publication 1220 governs for amount codes in ascending followed by alphas. Left just positions with blanks. Note: A type of return and in every Payer "A" Record being reported. For a detail	
Form 1097-BT0	C, Bond Tax Credit		Amount Type	Amount Code
	,		Total Aggregate	1
			January payments	2
			February payments	3
			March payments	4
			April payments	5
			May payments	6
			June payments	7
			July payments	8
			August payments	9
			September payments	А
			October payments	В
			November payments	С
			December payments	D

Field Position	Field Title	Length	General Field Description	
Amount Codes	,	'	For Reporting Payments on Form 1098:	
Form 1098, Moi	tgage Interest Stateme	ent	Amount Type	Amount Code
,			Mortgage interest received from payer(s)/borrower(s)	1
			Points paid on the purchase of a principal residence	2
			Refund or credit of overpaid interest	3
			Mortgage Insurance Premium If section 163(h)(3)(E) applies for 2019, enter the total premiums of \$600 or more paid (received) in 2019. If 163(h)(3)(E) does not apply for 2019 leave this box blank." Future developments - For the latest information about developments related to Form 1098 and its instructions, such as legislation enacted after they were published, go to https://www.irs.gov/forms-pubs/form-1098-mortgage-interest-statement.	4
			Blank (Filer's use)	5
			Outstanding Mortgage Principal	6
mount Codes			For Reporting Payments on Form 1098-	·C:
Form 1098-C, C Boats, and Airp	ontributions of Motor lanes	Vehicles,	Amount Type	Amount Code
			Gross proceeds from sales	4
			Value of goods or services in exchange for a vehicle	6
			Note: If reporting other than "Gross production" Value of goods or services in exchange Type of Return Code "X" in field position Code 4 in field position 28 of the "A" Reamount fields in the Payee "B" record w	e for a vehicle," uns 26-27 and Am cord. All paymer

Record Name: Payer "A" Record (continued) Field Title Length General Field Description					
Field Title	Length	General Field [Description		
Amount Code			For Reporting Payments on Form 1098-E:		
Form 1098-E, Student I	Loan Inter	est Statement	Amount Type	Amount Code	
			Student loan interest received by the lender	1	
Amount Codes			For Reporting Payments on Form 1098-F:		
Form 1098-F, Fines, Penalties and Other Amounts		nd Other	Amount Type	Amount Code	
			Total amount required to be paid	1	
			Restitution/remediation amount	2	
			Compliance amount	3	
John dot information					
Contract Information			Amount Type	Code	
			January payments	2	
			February payments March payments	_	
			T I March Davinenis	2	
				3	
			April payments	4	
			April payments May payments	4 5	
			April payments May payments June payments	4 5 6	
			April payments May payments	4 5	
			April payments May payments June payments July payments	4 5 6 7	
			April payments May payments June payments July payments August payments	4 5 6 7 8	
			April payments May payments June payments July payments August payments September payments	4 5 6 7 8 9	
			April payments May payments June payments July payments August payments September payments October payments	4 5 6 7 8 9 A	
			April payments May payments June payments July payments August payments September payments October payments November payments	4 5 6 7 8 9 A B	
			April payments May payments June payments July payments August payments September payments October payments November payments December payments	4 5 6 7 8 9 A B C	

	F	Record Name: Pa	ayer "A" Record (continued)		
Field Title	Length	General Field D	Description		
Amount Codes			For Reporting Payments on Form 1098-T:		
Form 1098-T, Tuition Statement		Amount Type	Amount Code		
			Payments received for qualified tuition and related expenses	1	
			Adjustments made for prior year	3	
			Scholarships or grants	4	
			Adjustments to scholarships or grants for a prior year	5	
			Reimbursements or refunds of qualified tuition and related expenses from an insurance contract	7	
			Note: Amount Codes 3 and 5 are assumed is not necessary to code with an over punindicate a negative reporting.	ch or dash to	
Amount Codes			For Reporting Payments on Form 1099-A	:	
Form 1099-A, Acc Secured Property		ndonment of	Amount Type	Amount Code	
			Balance of principal outstanding	2	
			Fair market value of the property	4	

	Recor	d Name: Pa	ayer "A" Record (continued)		
Field Position	Field Title	Length	General Field Description		
Amount Codes	L		For Reporting Payments on Form 1099-B:		
Form 1099-B, Proceeds From Broker and Barter Exchange Transactions			Amount Type	Amount Code	
			Proceeds (For forward contracts, See Note 1)	2	
			Cost or other basis	3	
			Federal income tax withheld (backup withholding). Do not report negative amounts.	4	
			Wash Sale Loss Disallowed	5	
			Bartering	7	
			Profit (or loss) realized in 2019 (See Note 2)	9	
			Unrealized profit (or loss) on open contracts 12/31/2018 (See Note 2)	А	
			Unrealized profit (or loss) on open contracts 12/31/2019 (See Note 2)	В	
			Aggregate profit (or loss)	С	
			Accrued Market Discount	D	
			Note 1: The payment amount field associations from transaction on a forward contract. Refer to General Field Descriptions and Record La Amount Fields, for instructions on reportining Note 2: Payment amount fields 9, A, B, are the reporting of regulated futures or foreign contracts.	a closing the "B" Record - youts - Payment g negative amounts od C are used for	

Field Position	Field Title	Longth	General Field Description		
Amount Codes	riela fille	Length	General Field Description For Reporting Payments on Form 1099-	·C·	
Amount Codes			To Reporting Payments of Form 1099-	· O.	
Form 1099-C, C	ancellation of Debt		Amount Type	Amount Code	
			Amount of debt discharged	2	
			Interest included in Amount Code 2	3	
			Fair market value of property. Use only if a combined Form 1099-A and 1099-C is being filed.	7	
Amount Code			For Reporting Payments on Form 1099-	CAP:	
Form 1099-CAP, Changes in Corporate and Capital Structure		orate Control	Amount Type	Amount Code	
			Aggregate amount received	2	
Amount Codes	unt Codes		For Reporting Payments on Form 1099-DIV:		
			Amount Type	Amount Code	
Form 1099-DIV,	Dividends and Dis	tributions	Total ordinary dividends	1	
			Qualified dividends	2	
			Total capital gain distribution	3	
			Section 199A Dividends	5	
			Unrecaptured Section 1250 gain	6	
			Section 1202 gain	7	
			Collectibles (28%) rate gain	8	
			Nondividend distributions	9	
			Federal income tax withheld	А	
			Investment expenses	В	
			Foreign tax paid	С	
			Cash liquidation distributions	D	
			Non-cash liquidation distributions	Е	
			Exempt interest dividends	F	
			Specified private activity bond interest dividends	G	

Field Position	Field Title	Length	General Field Description	
Amount Codes	•	<u>,</u>	For Reporting Payments on Form 1099-	G:
Form 1099-G, Certain Government Payments			Amount Type	Amount Code
			Unemployment compensation	1
			State or local income tax refunds, credits, or offsets	2
			Federal income tax withheld (backup withholding or voluntary withholding on unemployment compensation of Commodity Credit Corporation Loans or certain crop disaster payments)	4
			Reemployment Trade Adjustment Assistance (RTAA) programs	5
			Taxable grants	6
			Agriculture payments	7
			Market gain	9

Field Position	Field Title	Length	General Field Description		
Amount Codes		<u> </u>	For Reporting Payments on Form 1099-H:		
Form 1099-H. H	ealth Coverage T	ax credit	Amount Type	Amount Code	
Form 1099-H, Health Coverage Tax credit HCTC) Advance Payments		Gross amount of health insurance advance payments	1		
			Gross amount of health insurance payments for January	2	
			Gross amount of health insurance payments for February	3	
			Gross amount of health insurance payments for March	4	
			Gross amount of health insurance payments for April	5	
			Gross amount of health insurance payments for May	6	
			Gross amount of health insurance payments for June	7	
			Gross amount of health insurance payments for July	8	
			Gross amount of health insurance payments for August	9	
			Gross amount of health insurance payments for September	А	
			Gross amount of health insurance payments for October	В	
			Gross amount of health insurance payments for November	С	
			Gross amount of health insurance payments for December	D	

Field Position	Field Title	Length	General Field Description	
Amount Codes			For Reporting Payments on Form 1099-	INT:
Form 1099-INT, Interest Income		Amount Type	Amount Code	
			Interest income not included in Amount Code 3	1
			Early withdrawal penalty	2
			Interest on U.S. Savings Bonds and Treasury obligations	3
			Federal income tax withheld (backup withholding)	4
			Investment expenses	5
			Foreign tax paid	6
			Tax-exempt interest	8
			Specified private activity bond	9
			Market discount	А
			Bond premium	В
			Bond premium on tax exempt bond	D
			Bond premium on Treasury obligation	E

Field Position	Field Title	Length	General Field Description		
Amount Codes		I	For Reporting Payments on Form 1099-K:		
Form 1099-K, P	ayment Card and T	hird Party	Amount Type	Amount Code	
Network Transa	actions		Gross amount of payment card/third party network transactions	1	
			Card not present transactions	2	
			Federal Income tax withheld	4	
			January payments	5	
			February payments	6	
			March payments	7	
			April payments	8	
			May payments	9	
			June payments	А	
			July payments	В	
			August payments	С	
			September payments	D	
			October payments	Е	
			November payments	F	
			December payments	G	
Amount Code	Reportable Life Ins	urance Sale	For Reporting Payments on Form 1099	-LS:	
·	·		Amount Type	Amount Code	
			Amount paid to payment recipient	1	
Amount Codes			For Reporting Payments on Form 1099	-LTC:	
Form 1099-LTC Accelerated Dea	, Long-Term Care a ath Benefits	and	Amount Type	Amount Code	
			Gross long-term care benefits paid	1	
			Accelerated death benefits paid	2	

Record Name: Payer "A" Record (continued)						
Field Position	Field Title Length General Field Description					
Amount Code	es		For Reporting Payments on Form 1099	9-MISC:		
Form 1099-MISC, Miscellaneous Income			Amount Type	Amount Code		
Nada da Ifaasi	and the second section	. C. Pastan	Rents	1		
(see "B" Reco	y reporting a direct sales ord field position 547), us	se Type of	Royalties (See Note 2)	2		
	field positions 26-27, and position 28 of the Paye		Other income	3		
All payment a will contain zo Note 2: Do n	amount fields in the Paye eros. ot report timber royalties	ee "B" Record under a	Federal income tax withheld (backup withholding or withholding on Indian gaming profits)	4		
"pay-as-cut" (Form 1099-S	contract; these must be i	reported on	Fishing boat proceeds	5		
			Medical and health care payments	6		
			Nonemployee compensation (NEC) (Due Date - January 31)	7		

Substitute payments in lieu of dividends or interest

Excess golden parachute payment

Gross proceeds paid to an attorney in connection with legal services

Crop insurance proceeds

Section 409A deferrals

Section 409A income

8

Α

В

С

D

Ε

Field Position	Field Title	Length	General Field Description	
Amount Codes			For Reporting Payments on Form 1099	-OID:
form 1099-OID, Original Issue Discount			Amount Type	Amount Code
			Original issue discount for 2019	1
			Other periodic interest	2
			Early withdrawal penalty	3
			Federal income tax withheld (backup withholding)	4
			Bond premium	5
			Original issue discount on U.S. Treasury obligations (allows both positive and negative amounts to be reported)	6
			Investment expenses	7
			Market discount	А
			Acquisition premium	В
			Tax-Exempt OID	С

	F	Record Name: Pa	ayer "A" Record (continued)		
Field Position	Field Title	Length	General Field Description		
Amount Codes			For Reporting Payments on Form 1099-PATR:		
Form 1099-PATR, Taxable Distributions Received From Cooperatives		Amount Type	Amount Code		
		Patronage dividends	1		
			Nonpatronage distributions	2	
			Per-unit retain allocations	3	
			Federal income tax withheld (backup withholding)	4	
			Redemption of nonqualified notices and retain allocations	5	
			Deduction for domestic production activities income	6	
			Qualified Payments	В	
			Pass-Through Credits		
			Investment credit	7	
			Work opportunity credit	8	
			Patron's alternative minimum tax (AMT) adjustment	9	
			For filer's use for pass-through credits and deduction	А	
Amount Codes			For Reporting Payments on Form 109	9-Q:	
	ayments From Qu grams (Under Sect		Amount Type	Amount Code	
and 530)	,		Gross distribution	1	
			Earnings (or loss)	2	
			Basis	3	

	Re	ecord Name: P	ayer "A" Record (continued)			
Field Position	Field Title	Length	General Field Description			
Amount Codes			For Reporting Payments on Form 1099-R:			
	istributions From F		Amount Type	Amount Code		
Annuities, Retirement or Profit-Sharing Plans, IRAs, Insurance Contracts, etc.			Gross distribution	1		
			Taxable amount (see Note 1)	2		
			Capital gain (included in Amount Code 2)	3		
			Federal income tax withheld	4		
			Employee contributions/designated Roth contributions or insurance premiums	5		
			Net unrealized appreciation in employer's securities	6		
			Other	8		
			Total employee contributions	9		
			Traditional IRA/SEP/SIMPLE distribution or Roth conversion (see Note 2)	A		
			Amount allocable to IRR within 5 years	В		
			Note 1: If the taxable amount cannot be "1" (one) in position 547 of the "B" Recomust contain zeros. Note 2: For Form 1099-R, report the Roamount distributed from an IRA, SEP, of Amount Field A (IRA/SEP/SIMPLE distributed from the Payee "B" Record, and amount in Payment Amount Field 1 (Ground IRA/SEP/SIMPLE indicator should be seposition 548 of the Payee "B" Record.	oth conversion or total r SIMPLE in Payment ibution or Roth and generally, the same oss Distribution). The		

Record Name: Payer "A" Record (continued)							
Field Position	Field Title	Length	General Field Description				
Amount Codes			For Reporting Payments on Form 1099-S:				
Form 1099-S, Proceeds From Real Estate Transactions Amount Codes			Amount Type	Amount Code			
			Gross proceeds	2			
			Buyer's part of real estate tax	5			
			Note: Include payments of timber royalties made under a "pay-as-cut" contract, reportable under IRC Section 6050N. If timber royalties are being reported, enter "TIMBER" in the description field of the "B" Record. If lump-sum timber payments are being reported, enter "LUMP-SUM TIMBER PAYMENT" in the description field of the "B" record. For Reporting Distributions on Form 1099-SA:				
Form 1099-SA, Distributions From an HSA, Archer MSA, or Medicare Advantage MSA			Amount Type	Amount Code			
			Gross distribution	1			
			Earnings on excess contributions	2			
			Fair market value of the account on the date of death	4			
Amount Codes			For Reporting Information on Form 1099-SB:				
Form 1099-SB, Seller's Investment in Life Insurance Contract		Amount Type	Amount Code				
		Investment in contract	1				
			Surrender amount	2			
Amount Codes			For Reporting Information on Form 3921:				
•	Form 3921, Exercise of a Qualified Incentive Stock Option Under Section 422(b)		Amount Type	Amount Code			
Clock Option 0	11461 36611011 422(D)	Exercise price per share	3				
			Fair market value of share on exercise date	4			

Record Name: Payer "A" Record (continued)							
Field Position	Field Title	Length	General Field Description				
Amount Codes		For Reporting Information on Form 3922:					
Form 3922, Transfer of Stock Acquired Through an Employee Stock Purchase Plan Under Section 423(c)			Amount Type	Amount Code			
			Fair market value per share on grant date	3			
		Fair market value on exercise date	4				
			Exercise price per share	5			
			Exercise price per share determined as if the option was exercised on the date the option was granted	8			
Amount Codes			For Reporting Information on Form 549	98:			
Earm 5409 IDA	Contribution Informatic	n.	Amount Type	Amount Code			
Form 5498, IRA Contribution Information			IRA contributions (other than amounts in Amount Codes 2, 3, 4, 8, 9, A, C, and D.) (See Note 1 and 2)	1			
			Rollover contributions	2			
			Roth conversion amount	3			
			Recharacterized contributions	4			
			Fair market value of account	5			
			Life insurance cost included in Amount Code 1	6			
			FMV of certain specified assets	7			
			SEP contributions	8			
			SIMPLE contributions	9			
			Roth IRA contributions	А			
			RMD amount	В			
			Postponed Contribution	С			
			Repayments	D			
		Note 1: If reporting IRA contributions for military operation, see the Instructions 5498. Note 2: Also, include employee contribution a SEP plan but not salary reduction co	for Forms 1099-R and outions to an IRA unde				
			include employer contributions; these a Amount Code 8.				

Record Name: Payer "A" Record (continued)						
Field Position	Field Title	Length	General Field Description			
Amount Codes		For Reporting Information on Form 5498-ESA:				
Form 5498-ESA, Coverdell ESA Contribution Information			Amount Type	Amount Code		
			Coverdell ESA contributions	1		
			Rollover contributions	2		
Amount Codes			For Reporting Information on Form 5498-SA:			
Form 5498-SA, HSA, Archer MSA or Medicare		Amount Type	Amount Code			
Advantage MSA Information			Employee or self-employed person's Archer MSA contributions made in 2019 and 2020 for 2019	1		
			Total contributions made in 2019	2		
			Total HSA or Archer MSA contributions made in 2020 for 2019	3		
			Rollover contributions (see Note)	4		
			Fair market value of HSA, Archer MSA or Medicare Advantage MSA	5		
			Note: This is the amount of any rollover made to this MSA in 2019 after a distribution from another MSA. For detailed information on reporting, refer to Instructions for Forms 1099-R and 5498.			
Amount Codes			For Reporting Payments on Form W-2G:			
Form W-2G, Certain Gambling Winnings		ings	Amount Type	Amount Code		
			Reportable winnings	1		
			Federal income tax withheld	2		
			Winnings from identical wagers	7		

	Record Name: Payer "A" Record (continued)				
Field Position	Field Title	Length	General Field Description		
44-51	Blank	8	Enter blanks.		
52	Foreign Entity Indicator	1	Enter "1" (one) if the payer is a foreign entipaid by the foreign entity to a U.S. residen a blank.		
53-92	First Payer Name Line	40	Required. Enter the name of the payer who positions 12-20 of the "A" Record. (The trais entered in the Second Payer Name Line applicable). Left justify information and fill with blanks. Delete extraneous information	nsfer agent's name Field, if unused positions	
93-132	Second Payer Name Line	40	If position 133 Transfer (or Paying) Agent "1" (one), this field must contain the name paying agent.		
			If position 133 contains a "0" (zero), this fie either a continuation of the First Payer Nar Left justify the information. Fill unused pos	me Line or blanks.	
133	Transfer Agent Indicator	1	Required. Enter the appropriate numeric of below.	code from the table	
			Meaning	Code	
			The entity in the Second Payer Name Line Field is the transfer (or paying) agent.	1	
			The entity shown is not the transfer (or paying) agent (that is, the Second Payer Name Line Field either contains a continuation of the First Payer Name Line Field or blanks).	0	

	Record Name: Payer "A" Record (continued)				
Field Position	Field Title	Length	General Field Description		
134-173	Payer Shipping Address	40	Required. If position 133 Transfer Agent Indicator is "1" (one), enter the shipping address of the transfer or paying agent. Otherwise, enter the actual shipping address of the payer. The street address includes street number, apartment or suite number, or P.O. Box address if mail is not delivered to a street address. Left justify the information and fill unused positions with blanks. For U.S. addresses, the payer city, state, and ZIP Code must be reported as 40-, 2-, and 9-position fields, respectively. Filers must adhere to the correct format for the payer city,		
			state, and ZIP Code. For foreign addresses, filers may use the payer city, state, and ZIP Code as a continuous 51-position field. Enter information in the following order: city, province or state, postal code, and the name of the country. When reporting a foreign address, the Foreign Entity Indicator in position 52 must contain a "1" (one).		
174-213	Payer City	40	Required. If the Transfer Agent Indicator in position 133 is a "1" (one), enter the city, town, or post office of the transfer agent. Otherwise, enter payer's city, town, or post office city. Do not enter state and ZIP Code information in this field. Left justify the information and fill unused positions with blanks.		
214-215	Payer State	2	Required. Enter the valid U.S. Postal Service state abbreviation. Refer to Part A. Sec. 13, Table 2, State & U.S. Territory Abbreviations.		
216-224	Payer ZIP Code	9	Required. Enter the valid nine-digit ZIP Code assigned by the U.S. Postal Service. If only the first five digits are known, left justify the information and fill unused positions with blanks. For foreign countries, alpha characters are acceptable as long as the filer has entered a "1" (one) in "A" Record, field position 52 Foreign Entity Indicator.		
225-239	Payer's Telephone Number & Extension	15	Enter the payer's telephone number and extension. Omit hyphens. Left justify the information and fill unused positions with blanks.		
240-499	Blank	260	Enter blanks.		

	Record Name: Payer "A" Record (continued)				
500-507	Record Sequence Number	8	Required. Enter the number of the record as it appears within the file. The record sequence number for the "T" Record will always be "1" (one), since it is the first record on the file and the file can have only one "T" Record. Each record thereafter must be increased by one in ascending numerical sequence, that is, 2, 3, 4, etc. Right justify numbers with leading zeros in the field. For example, the "T" Record sequence number would appear as "00000001" in the field, the first "A" Record would be "00000002," the first "B" Record, "00000003," the second "B" Record, "00000004" and so on until the final record of the file, the "F" Record.		
508-748	Blank	241	Enter blanks.		
749-750	Blank	2	Enter blanks or carriage return/line feed (CR/LF) characters.		

Payer "A" Record - Record Layout

Record Type	Payment Year	Combined Federal/State Filing Program	Blank	Payer's TIN	Payer Name Control
1	2-5	6	7-11	12-20	21-24
Last Filing Indicator	Type of Return	Amount Codes	Blank	Foreign Entity Indicator	First Payer Name Line
25	26-27	28-43	44-51	52	53-92
Second Payer Name Line	Transfer Agent Indicator	Payer Shipping Address	Payer City	Payer State	Payer ZIP Code
93-132	133	134-173	174-213	214-215	216-224
Payer's Telephone Number & Extension	Blank	Record Sequence Number	Blank	Blank or CR/LF	
225-239	240-499	500-507	508-748	749-750	-

Sec. 3 Payee "B" Record

General Field Descriptions

The "B" Record contains the payment information from information returns.

- The record layout for field positions 1 through 543 is the same for all types of returns.
- Field positions 544 through 750 vary for each type of return to accommodate special fields for individual forms.
- Allow for all 16 Payment Amount Fields. For the fields not used, enter "0" (zeros).
- All records must be a fixed length of 750 positions.
- All alpha characters must be upper case.
- Do not use decimal points (.) to indicate dollars and cents.

For all fields marked "**Required**," the transmitter must provide the information described under "General Field Description." For those fields not marked "**Required**," the transmitter must allow for the field, but may be instructed to enter blanks or zeros in the indicated field position(s) and for the indicated length.

A field is also provided for Special Data Entries. This field may be used to record information required by state or local governments, or for the personal use of the filer. The IRS does not use the data provided in the Special Data Entries Field; therefore, the IRS program does not check the content or format of the data entered in this field. It is the filer's option to use the Special Data Entries Field.

Following the Special Data Entries Field, payment fields have been allocated for State Income Tax Withheld and Local Income Tax Withheld. These fields are for the convenience of filers. The information will not be used by the IRS.

Adhere to guidelines listed in Sec.12 Combined Federal/State Filing (CF/SF) Program if participating in the program.

Record Name: Payee "B" Record					
Field Position	Field Title	Length	General Field Description		
1	Record Type	1	Required. Enter "B."		
2-5	Payment Year	4	Required. Enter "2019." If reporting year which applies (2018, 2017, etc.		
6	Corrected Return Indicator (See Note)	1	Required for corrections only. Indicates a corrected return. Enter the appropriate code from the following table.		
			Definition	Code	
				For a one-transaction correction or the first of a two-transaction correction	G
			For a second transaction of a two-transaction correction	С	
			For an original return	Blank	
			Note: C, G, and non-coded records separate Payer "A" Records.	must be reported using	
7-10	Name Control	4	If determinable, enter the first four characters of the last name of the person whose TIN is being reported in positions 12-20 of the "B" Record. Otherwise, enter blanks. Last names of less than four characters must be left justified and fill the unused positions with blanks. Special characters and embedded blanks must be removed. Refer to Part E. Exhibit 1, Name Control.		

	Record Name: Payee "B" Record													
Field Position	Field Title	Length	Genera	General Field Description										
11	Type of TIN	1	This field is used to identify the taxpayer identification number (TIN) in positions 12-20 as either an employer identification number (EIN), a social security number (SSN), an individual taxpayer identification number (ITIN) or an adoption taxpayer identification number (ATIN). Enter the appropriate code from the following table:											
			TIN	Type of Account	Code									
			EIN	A business, organization, some sole proprietors or other entity	1									
			SSN An individual, including some sol proprietors		2									
												ITIN	An individual required to have a taxpayer identification number but who is not eligible to obtain an SSN	2
									ATIN	An adopted individual prior to the assignment of a SSN	2			
			N/A	If the type of TIN is not determinable, enter a blank	Blank									
12-20	Payee's Taxpayer Identification Number (TIN)	9	Required. Enter the nine-digit taxpayer identification number of the payee (SSN, ITIN, ATIN, or EIN). Do not enter hyphens or alpha characters. If an identification number has been applied for but not received, enter blanks. All zeros, ones, twos, etc., will have the effect of an incorrect TIN. If the TIN is not available, enter blanks. Note: If the filer is required to report payments made through Foreign Intermediaries and Foreign Flow-Through Entities on Form 1099, refer to General Instructions for Certain Information Returns for reporting instructions.											

	Record Name: Payee "B" Record (continued)				
Field Position	Field Title	Length	General Field Description		
21-40	Payer's Account Number for Payee	20	Required if submitting more than one information return of the same type for the same payee. Enter any number assigned by the payer to the payee that can be used by the IRS to distinguish between information returns. This number must be unique for each information return of the same type for the same payee. If a payee has more than one reporting of the same document type, it is vital that each reporting have a unique account number. For example, if a payer has three separate pension distributions for the same payee and three separate Forms 1099-R are filed; three separate unique account numbers are required. A payee's account number may be given a unique sequencing number, such as 01, 02, or A, B, etc., to differentiate each reported information return. Do not use the payee's TIN since this will not make each record unique. This information is critical when corrections are filed. This number will be provided with the backup withholding notification and may be helpful in identifying the branch or subsidiary reporting the transaction. The account number can be any combination of alpha, numeric, or special characters. If fewer than 20 characters are used, filers may either left or right justify, filling the remaining positions with blanks. Forms 1099-LS and 1099-SB - use this field to report "Policy Number."		
41-44	Payer's Office Code	4	Enter the office code of the payer. Otherwise, enter blanks. For payers with multiple locations, this field may be used to identify the location of the office submitting the information returns. This code will also appear on backup withholding notices.		
45-54	Blank	10	Enter blanks.		
Payment Amount Fields (Must be numeric)			Required. Filers should allow for all payment amounts. For those not used, enter zeros. Each payment field must contain 12 numeric characters. Each payment amount must contain U.S. dollars and cents. The right-most two positions represent cents in the payment amount fields. Do not enter dollar signs, commas, decimal points, or negative payments, except those items that reflect a loss on Form 1099-B, 1099-OID, or 1099-Q. Positive and negative amounts are indicated by placing a "+" (plus) or "-" (minus) sign in the left-most position of the payment amount field. A negative over punch in the unit's position may be used instead of a minus sign, to indicate a negative amount. If a plus sign, minus sign, or negative over punch is not used, the number is assumed to be positive. Negative over punch cannot be used in PC created files. Payment amounts must be right justified and fill unused positions with zeros.		

Caution: If payment amounts exceed the 12 field positions allotted, a separate Payee "B" Record must be submitted for the remainder. The files cannot be exactly the same to avoid duplicate filing discrepancies. For example: For Form 1099-K reporting 12,000,000,000.00, the first "B" record would show 8,000,000,000.00 and the second "B" record would show 4,000,000,000.00. One substitute Form 1099-K may be sent to the recipient aggregating the multiple Forms 1099-K.

	Record Name: Payee "B" Record (continued)				
Field Position	Field Title	Length	General Field Description		
55-66	Payment Amount 1*	12	The amount reported in this field represents payments for Amount Code 1 in the "A" Record.		
67-78	Payment Amount 2*	12	The amount reported in this field represents payments for Amount Code 2 in the "A" Record.		
79-90	Payment Amount 3*	12	The amount reported in this field represents payments for Amount Code 3 in the "A" Record.		
91-102	Payment Amount 4*	12	The amount reported in this field represents payments for Amount Code 4 in the "A" Record.		
103-114	Payment Amount 5*	12	The amount reported in this field represents payments for Amount Code 5 in the "A" Record.		
115-126	Payment Amount 6*	12	The amount reported in this field represents payments for Amount Code 6 in the "A" Record.		
127-138	Payment Amount 7*	12	The amount reported in this field represents payments for Amount Code 7 in the "A" Record.		
139-150	Payment Amount 8*	12	The amount reported in this field represents payments for Amount Code 8 in the "A" Record.		
151-162	Payment Amount 9*	12	The amount reported in this field represents payments for Amount Code 9 in the "A" Record.		
163-174	Payment Amount A*	12	The amount reported in this field represents payments for Amount Code A in the "A" Record.		
175-186	Payment Amount B*	12	The amount reported in this field represents payments for Amount Code B in the "A" Record.		
187-198	Payment Amount C*	12	The amount reported in this field represents payments for Amount Code C in the "A" Record.		
199-210	Payment Amount D*	12	The amount reported in this field represents payments for Amount Code D in the "A" Record.		
211-222	Payment Amount E*	12	The amount reported in this field represents payments for Amount Code E in the "A" Record.		
223-234	Payment Amount F*	12	The amount reported in this field represents payments for Amount Code F in the "A" Record.		
235-246	Payment Amount G*	12	The amount reported in this field represents payments for Amount Code G in the "A" Record.		
	re discrepancies between is publication must be fol		ent amount fields and the boxes on the paper forms, the electronic filing.		
247	Foreign Country Indicator	1	If the address of the payee is in a foreign country, enter a "1" (one) in this field. Otherwise, enter blank. When filers use the foreign country indicator, they may use a free format for the payee city, state, and ZIP Code.		
			Enter information in the following order: city, province or state, postal code, and the name of the country. Do not enter address information in the First or Second Payee Name Lines.		

	Record Name: Payee "B" Record (continued)				
Field Position	Field Title	Length	General Field Description		
248-287	First Payee Name Line	40	Required. Enter the name of the payee (preferably last name first) whose taxpayer identification number (TIN) was provided in positions 12-20 of the Payee "B" Record.		
		Left justify the information and fill unused positions with blanks. If more space is required for the name, use the Second Payee Name Line Field. If reporting information sole proprietor, the individual's name must always be pronounded in the First Payee Name Line. The use of the business name is optional in the Second Payee Name Line Field. The First Payee Name Line with a full word. Extraneous words, titles, and special characters (that is, Mr., Mrs., I period, apostrophe) should be removed from the Payee Name Lines. A hyphen (-) and an ampersand (&) are the acceptable special characters for First and Second Pay Name Lines.			
			Note: If a filer is required to report payments made through Foreign Intermediaries and Foreign Flow-Through Entities on Form 1099, see the General Instructions for Certain Information Returns for reporting instructions.		
288-327	Second Payee Name Line	40	If there are multiple payees (for example, partners, joint owners, or spouses), use this field for those names not associated with the TIN provided in positions 12-20 of the "B" Record, or if not enough space was provided in the First Payee Name Line, continue the name in this field. Do not enter address information. It is important that filers provide as much payee information to the IRS as possible to identify the payee associated with the TIN. See the Note under the First Payee Name Line. Left justify the information and fill unused positions with blanks.		
328-367	Blank	40	Enter blanks.		
368-407	Payee Mailing Address	40	Required. Enter the mailing address of the payee. The street address should include number, street, apartment or suite number, or P.O. Box if mail is not delivered to a street address. Left justify the information and fill unused positions with blanks. Do not enter data other than the payee's mailing address.		
408-447	Blank	40	Enter blanks.		
448-487	Payee City	40	Required. Enter the city, town or post office. Enter APO or FPO if applicable. Do not enter state and ZIP Code information in this field. Left justify the information and fill unused positions with blanks.		
488-489	Payee State	2	Required. Enter the valid U.S. Postal Service state abbreviations for states or the appropriate postal identifier (AA, AE, or AP). Refer to Part A. Sec 13, Table 2, State & U.S. Territory Abbreviations.		

Record Name: Payee "B" Record (continued)				
Field Position	Field Title	Length	General Field Description	
490-498	Payee ZIP Code	9	Required. Enter the valid ZIP Code (nine-digit or five-digit) assigned by the U.S. Postal Service. For foreign countries, alpha characters are acceptable as long as the filer has entered a "1" (one) in the Foreign Country Indicator, located in position 247 of the "B" Record. If only the first five-digits are known, left justify the information and fill the unused positions with blanks.	
499	Blank	1	Enter blank.	
500-507	Record Sequence Number	8	Required. Enter the number of the record as it appears within the file. The record sequence number for the "T" Record will always be one (1), since it is the first record on the file and the file can have only one "T" Record in a file. Each record, thereafter, must be increased by one in ascending numerical sequence, that is, 2, 3, 4, etc. Right justify numbers with leading zeros in the field. For example, the "T" Record sequence number would appear as "00000001" in the field, the first "A" Record would be "00000002," the first "B" Record, "00000003," the second "B" Record, "000000004", and so on until the final record of the file, the "F" Record.	
508-543	Blank	36	Enter blanks.	

Standard Payee "B" Record Format For All Types of Returns, Positions 1-543

Record Type	Payment Year	Corrected Return Indicator	Name Control	Type of TIN	Payee's TIN
1	2-5	6	7-10	11	12-20
Payer's Account Number for Payee	Payer's Office Code	Blank	Payment Amount 1	Payment Amount 2	Payment Amount 3
21-40	41-44	45-54	55-66	67-78	79-90
Payment Amount 4	Payment Amount 5	Payment Amount 6	Payment Amount 7	Payment Amount 8	Payment Amount 9
91-102	103-114	115-126	127-138	139-150	151-162
Payment Amount A	Payment Amount B	Payment Amount C	Payment Amount D	Payment Amount E	Payment Amount F
163-174	175-186	187-198	199-210	211-222	223-234
Payment Amount G	Foreign Country Indicator	First Payee Name Line	Second Payee Name Line	Blank	Payee Mailing Address
235-246	247	248-287	288-327	328-367	368-407
Blank	Payee City	Payee State	Payee ZIP Code	Blank	Record Sequence Number
408-447	448-487	488-489	490-498	499	500-507

Blank

508-543

The following sections define the field positions for the different types of returns in the Payee "B" Record (positions 544-750):

Section	Form	Section	Form
1	1097-BTC	17	1099-LS
2	1098	18	1099-LTC
3	1098-C	19	1099-MISC*
4	1098-E	20	1099-OID*
5	1098-F	21	1099-PATR*
6	1098-Q	22	1099-Q
7	1098-T	23	1099-R*
8	1099-A	24	1099-S
9	1099-B*	25	1099-SA
10	1099-C	26	1099-SB
11	1099-CAP	27	3921
12	1099-DIV*	28	3922
13	1099-G*	29	5498*
14	1099-H	30	5498-ESA
15	1099-INT*	31	5498-SA
16	1099-K*	32	W-2G

^{*} These forms may be filed through the Combined Federal/State Filing (CF/SF) Program. The IRS will forward these records to participating states for filers who have been approved for the program.

(1) Payee "B" Record - Record Layout Positions 544-750 for Form 1097-BTC

Field Position	Field Title	Length	General Field Description		
544-546	Blank	3	Enter blanks.		
547	Issuer Indicator	1	Required. Enter the appropriate indicator from the table below:		
			Usage	Indicator	
			Issuer of bond or its agent filing initial 2019 Form 1097-BTC for credit being reported	1	
			An entity that received a 2018 Form 1097-BTC for credit being reported	2	
548-555	Blank	8	Enter blanks.		
556	Code	1	Required. Enter the appropriate alpha table below:	indicator from the	
			Usage	Indicator	
			Account number	Α	
			CUSIP number	С	
			Unique identification number, not an account/CUSIP number, such as a self-provided identification number	0	
557-559	Blank	3	Enter blanks.		
560-598	Unique Identifier	39	Enter the unique identifier assigned to t an alphanumeric identifier such as the 0 Right justify the information and fill unus blanks.	CUSIP number.	
599-601	Bond Type	3	Required. Enter the appropriate indica	tor from the table.	
			Usage	Indicator	
			Clean Renewable Energy Bond	101	
			Other	199	
602-662	Blank	61	Enter blanks.		
663-722	Special Data Entries	60	This portion of the "B" Record may be used to record information for state or local government reporting or for the filer's own purposes. Payers should contact the state or local revenue departments for filing requirements. You may enter comments here. If this field is not used, enter blanks.		
723-748	Blank	26	Enter blanks.		
749-750	Blank	2	Enter blanks or carriage return/line feed	I (CR/LF) characters.	

Payee "B" Record - Record Layout Positions 544-750 for Form 1097-BTC

Blank	Issuer Indicator	Blank	Code	Blank	Unique Identifier
544-546	547	548-555	556	557-559	560-598
Bond Type	Blank	Special Data Entries	Blank	Blank or CR/LF	
599-601	602-662	663-722	723-748	749-750	

(2) Payee "B" Record - Record Layout Positions 544-750 for Form 1098

Field Position	Field Title	Length	General Field Description
544-551	Mortgage Origination Date	8	Enter the date of the Mortgage Origination in YYYYMMDD format.
552	Property Securing Mortgage Indicator	1	Enter "1" (one) if Property Securing Mortgage is the same as payer/borrowers' address. Otherwise enter a blank.
553-591	Property Address or Description Securing Mortgage	39	Enter the address or description of the property securing the mortgage if different than the payer/borrowers address. Left justify and fill with blanks.
592-630	Other	39	Enter any other item you wish to report to the payer. Examples include: Continuation of Property Address Securing Mortgage Continuation of Legal Description of Property Real estate taxes Insurance paid from escrow If you are a collection agent, the name of the person for whom you collected the interest This is a free format field. If this field is not used, enter blanks. You do not have to report to the IRS any information provided in this box. Left justify and fill with blanks.

Option: FIRE will allow Field Positions 553-591 and Field Positions 592-630 to be combined as continuous space for reporting 'Property address or description of property securing the mortgage beginning at Field Position 553 continuing through 630.

(2) Payee "B" Record - Record Layout Positions 544-750 for Form 1098 (continued)

Field Position	Field Title	Length	General Field Description
631-669	Blank	39	Enter blanks.
670-673	Number of Mortgaged Properties	4	If more than one property securing the mortgage, enter the total number of properties secured by this mortgage. If less than two (2), enter blanks. Valid values are 0000 - 9999.
674-722	Special Data Entries	49	This portion of the "B" Record may be used to record information for state or local government reporting or for the filer's own purposes. Payers should contact the state or local revenue departments for the filing requirements. If this field is not use, enter blanks.
723-730	Mortgage Acquisition Date	8	Enter the date in format YYYYMMDD if the recipient/lender acquired the mortgage in 2019, show the date of acquisition. (for example, January 5, 2019, would be 20190105)
731-748	Blank	18	Enter blanks.
749-750	Blank	2	Enter blanks.

Payee "B" Record - Record Layout Positions 544-750 for Form 1098

Mortgage Origination Date	Property Securing Mortgage Indicator	Property Address or Description Securing Mortgage	Other	Blank
544-551	552	553-591	592-630	631-669
Number of Mortgaged Properties	Special Data Entries	Mortgage Acquisition Date	Blank	Blank
670-673	674-722	723-730	731-748	749-750

(3) Payee "B" Record - Record Layout Positions 544-750 for Form 1098-C

Field Position	Field Title	Length	General Field Description
544-545	Blank	2	Enter blanks.
546	Transaction Indicator	1	Enter "1" (one) if the amount reported in Payment Amount Field 4 is an arm's length transaction to an unrelated party. Otherwise, enter a blank.
547	Transfer After Improvements Indicator	1	Enter "1" (one) if the vehicle will not be transferred for money, other property, or services before completion of material improvements or significant intervening use. Otherwise, enter a blank.
548	Transfer Below Fair Market Value Indicator	1	Enter "1" (one) if the vehicle is transferred to a needy individual for significantly below fair market value. Otherwise, enter a blank.
549-552	Year	4	Enter the year of the vehicle in YYYY format.
553-565	Make	13	Enter the Make of the vehicle. Left justify the information and fill unused positions with blanks.
566-587	Model	22	Enter the Model of the vehicle. Left justify the information and fill unused positions with blanks.
588-612	Vehicle or Other Identification Number	25	Enter the vehicle or other identification number of the donated vehicle. Left justify the information and fill unused positions with blanks.
613-651	Vehicle Description	39	Enter a description of material improvements or significant intervening use and duration of use. Left justify the information and fill unused positions with blanks.
652-659	Date of Contribution	8	Enter the date the contribution was made to an organization, in YYYYMMDD format (for example, January 5, 2019, would be 20190105).

(3) Payee "B" Record - Record Layout Positions 544-750 for Form 1098-C (continued)

Field Position	Field Title	Length	General Field Description		
660	Donee Indicator	1	Enter the appropriate indicator from the following table to report if the donee of the vehicle provides goods or service in exchange for the vehicle.		
			Usage	Indicator	
			Donee provided goods or services	1	
			Donee did not provide goods or services	2	
661	Intangible Religious Benefits Indicator	1	Enter "1" (one) if only intangible religious benefits were provided in exchange for the vehicle. Otherwise, enter a blank.		
662	Deduction \$500 or Less Indicator	1	Enter "1" (one) if under the law the donor cannot claim a deduction of more than \$500 for the vehicle. Otherwise, enter a blank.		
663-722	Special Data Entries	60	You may enter odometer mileage here. It characters. The remaining positions of the to record information for state and local greporting or for the filer's own purposes. contact the state or local revenue depart requirements. If this field is not used, enterties the state of the	nis field may be used government Payers should ments for the filing	
723-730	Date of Sale	8	Enter the date of sale, in YYYYMMDD format (for example, January 5, 2019, would be 20190105). Do not enter hyphens or slashes.		
731-746	Goods and Services	16	Enter a description of any goods and services received for the vehicle. Otherwise, enter blanks. Left justify information and fill unused positions with blanks.		
747-748	Blank	2	Enter blanks.		
749-750	Blank	2	Enter blanks or carriage return/line feed	(CR/LF) characters.	

Payee "B" Record - Record Layout Positions 544-750 for Form 1098-C

Blank	Transaction Indicator	Transfer After Improvements Indicator	Transfer Below Fair Market Value Indicator	Year	Make
544-545	546	547	548	549-552	553-565
Model	Vehicle or Other Identification Number	Vehicle Description	Date of Contribution	Donee Indicator	Intangible Religious Benefits Indicator
566-587	588-612	613-651	652-659	660	661
Deduction \$500 or Less Indicator	Special Data Entries	Date of Sale	Goods and Services	Blank	Blank or CR/LF
662	663-722	723-730	731-746	747-748	749-750

(4) Payee "B" Record - Record Layout Positions 544-750 for Form 1098-E

Field Position	Field Title	Length	General Field Description
544-546	Blank	3	Enter blanks.
547	Origination Fees/ Capitalized Interest Indicator	1	Enter "1" (one) if the amount reported in Payment Amount Field 1 does not include loan origination fees and/or capitalized interest made before September 1, 2004. Otherwise, enter a blank.
548-662	Blank	115	Enter blanks.
663-722	Special Data Entries	60	This portion of the "B" Record may be used to record information for state or local government reporting or for the filer's own purposes. Payers should contact the state or local revenue departments for the filing requirements. If this field is not used, enter blanks.
723-748	Blank	26	Enter blanks.
749-750	Blank	2	Enter blanks or carriage return/line feed (CR/LF) characters.

Payee "B" Record - Record Layout Positions 544-750 for Form 1098-E

Blank	Origination Fees/ Capitalized Interest Indicator	Blank	Special Data Entries	Blank	Blank or CR/LF
544-546	547	548-662	663-722	723-748	749-750

(5) Payee "B" Record – Positions 544-750 for Form 1098-F

Field Position	Field Title	Length	General Field Description		
544-551	Date of Order/Agreement	8	Enter the effective date of the order in YYYYMMDD format (for example, January 5, 2019, would be 20190105).		
552-590	Jurisdiction	39	Enter the jurisdiction for the fines, pena amounts being assessed, if applicable.	lties, or other	
591-629	Case number	39	Enter the case number assigned to the applicable.	order or agreement, if	
630-668	Name or description of matter/suit/agreement	39	Enter a name or description to identify of	order or agreement.	
669-674	Payment Code	6	Enter one or more of the following payn	nent codes.	
			Usage	Indicator	
			Multiple payers/defendants	В	
			Multiple payees	С	
			Property included in settlement	D	
			Settlement payments to non- governmental entities, i.e., charities	Е	
			Settlement paid in full as of time of filing	F	
			No payment received as of time of filing	G	
			Deferred prosecution agreement	Н	
675-734	Special Data Entries	60	This portion of the "B" Record may be used to record information for state or local government reporting or for the filer's own purposes. Payers should contact the state or local revenue departments for the filing requirements. If this field is not used, enter blanks.		
735-750	Blank	16	Enter blanks.		

Payee "B" Record - Record Layout Positions 544-750 for Form 1098-F

Date of order/agreement	Jurisdiction	Case number	Name or description of matter/suit/agreement	Payment Code
544-551	552-590	591-629	630-668	669-674
Special Data Entries	Blank			
675-734	735-750	•		

(6) Payee "B" Record - Record Layout Positions 544-750 for Form 1098-Q

Field Position	Field Title	Length	General Field Description		
544-545	Blank	2	Enter blanks.		
546-553	Annuity Start Date	8	Enter the annuity start date in YYYYMMDD format. If the payments have not started, show the annuity amount payable on start date in YYYYMMDD format.		
554	Start date may be accelerated Indicator	1	Enter "1" (one) if payments have not yet started and the start date may be accelerated. Otherwise, enter a blank.		
Note : For field positions 555-578, enter the date of the premium paid payment per month, enter the date of the last payment in the month. include the total payments for the month.					
555-556	January	2	Enter a two-digit number 01-31. Otherwise, enter blanks.		
557-558	February	2	Enter a two-digit number 01-28. Otherwise, enter blanks.		
559-560	March	2	Enter a two-digit number 01-31. Otherwise, enter blanks.		
561-562	April	2	Enter a two-digit number 01-30. Otherwise, enter blanks.		
563-564	May	2	Enter a two-digit number 01-31. Otherwise, enter blanks.		
565-566	June	2	Enter a two-digit number 01-30. Otherwise, enter blanks.		
567-568	July	2	Enter a two-digit number 01-31. Otherwise, enter blanks.		
569-570	August	2	Enter a two-digit number 01-31. Otherwise, enter blanks.		
571-572	September	2	Enter a two-digit number 01-30. Otherwise, enter blanks.		
573-574	October	2	Enter a two-digit number 01-31. Otherwise, enter blanks.		
575-576	November	2	Enter a two-digit number 01-31. Otherwise, enter blanks.		
577-578	December	2	Enter a two-digit number 01-31. Otherwise, enter blanks.		
579	Blank	1	Enter a blank.		
580-618	Name of Plan	39	If the contract was purchased under a plan, enter the name of the plan. Otherwise, enter blanks.		
619-638	Plan Number	20	If the contract was purchased under a plan, enter the plan number. Otherwise, enter blanks.		
639-647	Plan Sponsor's Employer Identification Number	9	If the contract was purchased under a plan, enter the nine-digit employer identification number of the plan sponsor. Otherwise, enter blanks.		
648-748	Blank	101	Enter blanks.		
749-750	Blank	2	Enter blanks or carriage return/line feed (CR/LF) characters.		

Payee "B" Record - Record Layout Positions 544-750 for Form 1098-Q

Blank	Annuity Start Date	Start day may be accelerated Indicator	January	February	March
544-545	546-553	554	555-556	557-558	559-560
April	May	June	July	August	September
561-562	563-564	565-566	567-568	569-570	571-572
October	November	December	Blank	Name of Plan	Plan Number
573-574	575-576	577-578	579	580-618	619-638
Plan Sponsor's Employer Identification Number	Blank	Blank			
639-647	648-748	749-750			

(7) Payee "B" Record - Record Layout Positions 544-750 for Form 1098-T

Field Position	Field Title	Length	General Field Description
544	Student's taxpayer identification number (TIN Solicitation Certification)	1	 Required. Enter 1 to certify compliance with applicable TIN solicitation requirements regarding individual student when: Educational institution received a TIN from the individual in response to specific solicitation in the current year, a previous year, or the institution obtained the TIN from the student's application for financial aid or other form (whether in the year for which the form is filed or a prior year) and, in either instance, has no reason to believe the TIN on file in the institution's records is incorrect. Educational institution files Form 1098-T with this field blank because it has no record of the student's TIN, but only if the institution made the required written TIN solicitation by December 31 of the calendar year for which the Form 1098-T is being filed. Otherwise, leave blank.
545-546	Blank	2	Enter blanks.
547	Half-time Student Indicator	1	Required . Enter "1" (one) if the student was at least a half-time student during any academic period that began in 2019. Otherwise, enter a blank.
548	Graduate Student Indicator	1	Required . Enter "1" (one) if the student is enrolled exclusively in a graduate level program. Otherwise, enter a blank.
549	Academic Period Indicator	1	Enter "1" (one) if the amount in Payment Amount Field 1 or Payment Amount Field 2 includes amounts for an academic period beginning January through March 2020. Otherwise, enter a blank.
550	Blank	1	Enter a blank.
551-662	Blank	112	Enter blanks.
663-722	Special Data Entries	60	This portion of the "B" Record may be used to record information for state or local government reporting or for the filer's own purposes. Payers should contact the state or local revenue departments for the filing requirements. If this field is not used, enter blanks.
723-748	Blank	26	Enter blanks.
749-750	Blank	2	Enter blanks or carriage return/line feed (CR/LF) characters.

Payee "B" Record – Record Layout Positions 544-750 for Form 1098-T

Student's taxpayer identification number (TIN Solicitation Certification)	Blank	Half-time Student Indicator	Graduate Student Indicator	Academic Period Indicator	Blank	Blank
544	545-546	547	548	549	550	551-662
Special Data Entries	Blank	Blank or CR/LF				
663-722	723-748	749-750				

(8) Payee "B" Record – Record Layout Positions 544-750 for Form 1099-A

Field Position	Field Title	Length	General Field Description		
544-546	Blank	3	Enter blanks.		
547	Personal Liability Indicator	1	Enter the appropriate indicator from the table below:		
			Usage	Indicator	
			Borrower was personally liable for repayment of the debt.	1	
			Borrower was not personally liable for repayment of the debt.	Blank	
548-555	Date of Lender's Acquisition or Knowledge of Abandonment	8	Enter the acquisition date of the secured property or the date the lender first knew or had reason to know the property was abandoned, in YYYYMMDD format (for example, January 5, 2019, would be 20190105). Do not enter hyphens or slashes.		
556-594	Description of Property	39	Enter a brief description of the property. For real property, enter the address, or if the address does not sufficiently identify the property, enter the section, lot and block. For personal property, enter the type, make and model (for example, Car-1999 Buick Regal or Office Equipment). Enter "CCC" for crops forfeited on Commodity Credit Corporation loans. If fewer than 39 positions are required, left justify the		
595-662	Blank	68	information and fill unused positions wit Enter blanks.	II DIALIKS.	
663-722	Special Data Entries	60	This portion of the "B" Record may be used to record information for state or local government reporting or for the filer's own purposes. Payers should contact the state or local revenue departments for the filing requirements. If this field is not used, enter blanks.		
723-748	Blank	26	Enter blanks.		
749-750	Blank	2	Enter blanks or carriage return/line feed	(CR/LF) characters.	

Payee "B" Record – Record Layout Positions 544-750 for Form 1099-A

Blank	Personal Liability Indicator	Date of Lender's Acquisition or Knowledge of Abandonment	Description of Property	Blank	Special Data Entries
544-546	547	548-555	556-594	595-662	663-722
Blank	Blank or CR/LF				
723-748	749-750	•			

(9) Payee "B" Record – Record Layout Positions 544-750 for Form 1099-B

Field Position	Field Title	Length	General Field Description		
544	Second TIN Notice (Optional)	1	Enter "2" (two) to indicate notification by the IRS twice within three calendar years that the payee provided an incorrect name and/or TIN combination. Otherwise, enter a blank.		
545	Noncovered Security Indicator	1	Enter the appropriate indicator from the identify a Noncovered Security. If not enter a blank.		
			Usage	Indicator	
		Noncovered Security Basis not reported to the IRS	1		
			Noncovered Security Basis reported to the IRS	2	
			Not a Noncovered Security	Blank	
546 Type of Gain or Loss Indicator		1	Enter the appropriate indicator from the identify the amount reported in Amount enter a blank.	•	
			Usage	Indicator	
			Short Term	1	
			Long Term	2	
			Ordinary & Short Term	3	
			Ordinary & Long Term	4	

(9) Payee "B" Record – Record Layout Positions 544-750 for Form 1099-B (continued)

Field Position	Field Title	Length	General Field Description		
547	Gross Proceeds Indicator	1	Enter the appropriate indicator from the following table to identify the amount reported in Amount Code 2. Otherwise, enter a blank.		
			Usage	Indicator	
			Gross proceeds	1	
			Gross proceeds less commissions and option premiums	2	
548-555	Date Sold or Disposed	8	Enter blanks if this is an aggregate transaction. For broker transactions, enter the trade date of the transaction. For barter exchanges, enter the date when cash, property, a credit, or scrip is actually or constructively received in YYYYMMDD format (for example, January 5, 2019, would be 20190105). Do not enter hyphens or slashes.		
556-568	CUSIP Number	13	Enter blanks if this is an aggregate transaction. Enter "0s" (zeros) if the number is not available. For broker transactions only, enter the CUSIP (Committee on Uniform Security Identification Procedures) number of the item reported for Amount Code 2 (Proceeds). Right justify the information and fill unused positions with blanks.		
569-607	Description of Property	39	For broker transactions, ente the disposition item (e.g., 100)	shares of XYZ Corp).	
			 For regulated futures and for "RFC" or other appropriate de 		
			 For bartering transactions, sh property provided. 	•	
			If fewer than 39 characters are required information and fill unused positions wi		
608-615	Date Acquired	8	Enter the date of acquisition in the format YYYYMMDD (for example, January 5, 2019, would be 20190105). Do not enter hyphens or slashes.		
616	Logo Not Allowed	1	Enter blanks if this is an aggregate tran		
616	Loss Not Allowed Indicator	I	Enter "1" (one) if the recipient is unable their tax return based on dollar amount (Proceeds). Otherwise, enter a blank.		

(9) Payee "B" Record – Record Layout Positions 544-750 for Form 1099-B (continued)

Field Position	Field Title	Length	General Field Description		
617	Applicable check box of Form 8949	1	Enter one of the following indicators. Othe blank.	rwise, enter a	
			Usage	Indicator	
			Short-term transaction for which the cost or other basis is being reported to the IRS	А	
			Short-term transaction for which the cost or other basis is not being reported to the IRS	В	
			Long-term transaction for which the cost or other basis is being reported to the IRS	D	
			Long-term transaction for which the cost or other basis is not being reported to the IRS	Е	
			Transaction - if you cannot determine whether the recipient should check box B or Box E on Form 8949 because the holding period is unknown	Х	
618	Applicable checkbox for Collectables	1	Enter "1" (one) if reporting proceeds from Collectibles. Otherwise enter blank.		
619	FATCA Filing Requirement Indicator	1	Enter "1" (one) if there is a FATCA Filing F Otherwise, enter a blank.	Requirement.	
620	Applicable Checkbox for QOF	1	Enter a "1" (one) if reporting proceeds from QOF. Otherwise, enter a blank.		
621-662	Blank	42	Enter blanks.		
663-722	Special Data Entries	60	If this field is not used, enter blanks. Report the corporation's name, address, city, state, and ZIP code in the Special Data Entries field. This portion of the "B" Record may be used to record information for state or local government reporting or for the filer's own purposes. Payers should contact the state or local revenue departments for filing requirements.		

(9) Payee "B" Record – Record Layout Positions 544-750 for Form 1099-B (continued)

Field Position	Field Title	Length	General Field Description
723-734	State Income Tax Withheld	12	The payment amount must be right justified and unused positions must be zero-filled. State income tax withheld is for the convenience of the filers. This information does not need to be reported to the IRS. If not reporting state tax withheld, this field may be used as a continuation of the Special Data Entries field.
735-746	Local Income Tax Withheld	12	The payment amount must be right justified and unused positions must be zero-filled. Local income tax withheld is for the convenience of the filers. This information does not need to be reported to the IRS. If not reporting local tax withheld, this field may be used as a continuation of the Special Data Entries Field.
747-748	Combined Federal/State Code	2	Enter the valid CF/SF code if this payee record is to be forwarded to a state agency as part of the CF/SF Program. Enter the valid state code from Part A. Sec. 12, Table 1, Participating States and Codes. Enter blanks for payers or states not participating in this program.
749-750	Blank	2	Enter blanks or carriage return/line feed (CR/LF) characters.

Payee "B" Record - Record Layout Positions 544-750 for Form 1099-B

Second TIN Notice (Optional)	Noncovered Security Indicator	Type of Gain or Loss Indicator	Gross Proceeds Indicator	Date Sold or Disposed	CUSIP Number
544	545	546	547	548-555	556-568
Description of Property	Date Acquired	Loss Not Allowed Indicator	Applicable check box of Form 8949	Applicable check box for Collectables	FATCA Filing Requirement Indicator
569-607	608-615	616	617	618	619
Applicable Checkbox for QOF	Blank	Special Data Entries	State Income Tax Withheld	Local Income Tax Withheld	Combined Federal/State Code
620	621-662	663-722	723-734	735-746	747-748



749-750

(10) Payee "B" Record - Record Layout Positions 544-750 for Form 1099-C

Field Position	Field Title	Length	General Field Description		
544-546	Blank	3	Enter blanks.		
547	Identifiable Event Code	1	Required. Enter the appropriate indicate table:	or from the following	
			Usage	Indicator	
			Bankruptcy	А	
			Other Judicial Debt Relief	В	
			Statute of limitations or expiration of deficiency period	С	
			Foreclosure election	D	
			Debt relief from probate or similar proceeding	Е	
			By agreement	F	
			Creditor's debt collection policy	G	
			Other actual discharge before identifiable event	Н	
548-555	Date of Identifiable Event	8	Enter the date the debt was canceled in (for example, January 5, 2019, would be enter hyphens or slashes.		
556-594	Debt Description	39	Enter a description of the origin of the de loan, mortgage, or credit card expenditure. Form 1099-C and 1099-A is being filed, a description of the property.	re. If a combined	
595	Personal Liability Indicator	1	Enter "1" (one) if the borrower is personal repayment, or enter a blank if not person repayment.		
596-662	Blank	67	Enter blanks.		
663-722	Special Data Entries	60	This portion of the "B" Record may be used to record information for state or local government reporting or for the filer's own purposes. Payers should contact the state or local revenue departments for filing requirements. If this field is not used, enter blanks.		
723-748	Blank	26	Enter blanks.		
749-750	Blank	2	Enter blanks or carriage return/line feed	(CR/LF) characters.	

Payee "B" Record - Record Layout Positions 544-750 for Form 1099-C

Blank	Identifiable Event Code	Date of Identifiable Event	Debt Description	Personal Liability Indicator	Blank
544-546	547	548-555	556-594	595	596-662
Special Data Entries	Blank	Blank or CR/LF			
663-722	723-748	749-750	•		

(11) Payee "B" Record - Record Layout Positions 544-750 for Form 1099-CAP

Field Position	Field Title	Length	General Field Description
544-547	Blank	4	Enter blanks.
548-555	Date of Sale or Exchange	8	Enter the date the stock was exchanged for cash, stock in the successor corporation, or other property received in YYYYMMDD format (for example, January 5, 2019, would be 20190105). Do not enter hyphens or slashes.
556-607	Blank	52	Enter blanks.
608-615	Number of Shares Exchanged	8	Enter the number of shares of the corporation's stock which were exchanged in the transaction. Report whole numbers only. Right justify the information and fill unused positions with zeros.
616-625	Classes of Stock Exchanged	10	Enter the class of stock that was exchanged. Left justify the information and fill unused positions with blanks.
626-662	Blank	37	Enter blanks.
663-722	Special Data Entries	60	This portion of the "B" Record may be used to record information for state or local government reporting or for the filer's own purposes. Payers should contact the state or local revenue departments for filing requirements. If this field is not used, enter blanks.
723-748	Blank	26	Enter blanks.
749-750	Blank	2	Enter blanks or carriage return/line feed (CR/LF) characters.

Payee "B" Record - Record Layout Positions 544-750 for Form 1099-CAP

Blank	Date of Sale or Exchange	Blank	Number of Shares Exchanged	Classes of Stock Exchanged	Blank
544-547	548-555	556-607	608-615	616-625	626-662
Special Data Entries	Blank	Blank or CR/LF			
663-722	723-748	749-750	•		

(12) Payee "B" Record - Record Layout Positions 544-750 for Form 1099-DIV

Field Position	Field Title	Length	General Field Description
544	Second TIN Notice (Optional)	1	Enter "2" (two) to indicate notification by the IRS twice within three calendar years that the payee provided an incorrect name and/or TIN combination. Otherwise, enter a blank.
545-546	Blank	2	Enter blanks.
547-586	Foreign Country or U.S. Possession	40	Enter the name of the foreign country or U.S. possession to which the withheld foreign tax (Amount Code C) applies. Otherwise, enter blanks.
587	FATCA Filing Requirement Indicator	1	Enter "1" (one) if there is a FATCA filing requirement. Otherwise, enter a blank.
588-662	Blank	75	Enter blanks.
663-722	Special Data Entries	60	This portion of the "B" Record may be used to record information for state or local government reporting or for the filer's own purposes. Payers should contact the state or local revenue departments for filing requirements. If this field is not used, enter blanks.
723-734	State Income Tax Withheld	12	State income tax withheld is for the convenience of the filers. This information does not need to be reported to the IRS. If not reporting state tax withheld, this field may be used as a continuation of the Special Data Entries Field. The payment amount must be right justified and unused positions must be zero-filled.
735-746	Local Income Tax Withheld	12	Local income tax withheld is for the convenience of the filers. This information does not need to be reported to the IRS. If not reporting local tax withheld, this field may be used as a continuation of the Special Data Entries Field. The payment amount must be right justified and unused positions must be zero-filled.

(12) Payee "B" Record - Record Layout Positions 544-750 for Form 1099-DIV (continued)

Field Position	Field Title	Length	General Field Description
747-748	Combined Federal/State Code	2	Enter the valid CF/SF Code if this payee record is to be forwarded to a state agency as part of the CF/SF Program. Enter the valid state code from Part A. Sec. 12, Table 1, Participating States and Codes. Enter Blanks for payers or states not participating in this program.
749-750	Blank	2	Enter blanks or carriage return/line feed (CR/LF) characters.

Payee "B" Record - Record Layout Positions 544-750 for Form 1099-DIV

Second TIN Notice (Optional)	Blank	Foreign Country or U.S. Possession	FATCA Filing Requirement Indicator	Blank	Special Data Entries
544	545-546	547-586	587	588-662	663-722
State Income Tax Withheld	Local Income Tax Withheld	Combined Federal/State Code	Blank or CR/LF		
723-734	735-746	747-748	749-750	•	

(13) Payee "B" Record - Record Layout Positions 544-750 for Form 1099-G

Field Position	Field Title	Length	General Field Description		
544	Second TIN Notice (Optional)	1	Enter "2" (two) to indicate notification be three calendar years that the payee proname and/or TIN combination. Otherw	ovided an incorrect	iin
545-546	Blank	2	Enter blanks.		
547	Trade or Business Indicator	1	Enter "1" (one) to indicate the state or local income tax refund, credit, or offset (Amount Code 2) is attributable to income tax that applies exclusively to income from a trade obusiness.		
			Usage	Indicator	
			Income tax refund applies exclusively to a trade or business	1	
			Income tax refund is a general tax refund	Blank	

(13) Payee "B" Record - Record Layout Positions 544-750 for Form 1099-G (continued)

Field Position	Field Title	Length	General Field Description
548-551	Tax Year of Refund	4	Enter the tax year for which the refund, credit, or offset (Amount Code 2) was issued. The tax year must reflect the tax year for which the refund was made, not the tax year of Form 1099-G. The tax year must be in four-position format of YYYY (for example, 2015). The valid range of years for the refund is 2009 through 2018. Note: This data is not considered prior year data since it is required to be reported in the current tax year. Do NOT enter "P" in the field position 6 of Transmitter "T" Record.
552-662	Blank	111	Enter blanks.
663-722	Special Data Entries	60	You may enter your routing and transit number (RTN) here. This portion of the "B" Record may be used to record information for state or local government reporting or for the filer's own purposes. Payers should contact the state or local revenue departments for filing requirements. If this field is not used, enter blanks.
723-734	State Income Tax Withheld	12	State income tax withheld is for the convenience of the filers. This information does not need to be reported to the IRS. If not reporting state tax withheld, this field may be used as a continuation of the Special Data Entries Field. The payment amount must be right justified and unused positions must be zero-filled.
735-746	Local Income Tax Withheld	12	Local income tax withheld is for the convenience of the filers. This information does not need to be reported to the IRS. If not reporting local tax withheld, this field may be used as a continuation of the Special Data Entries Field. The payment amount must be right justified and unused positions must be zero-filled.
747-748	Combined Federal/ State Code	2	Enter the valid CF/SF Code if this payee record is to be forwarded to a state agency as part of the CF/SF Program. Refer to Part A. Sec. 12, Table 1, Participating States and Codes. For those payers or states not participating in this program, enter blanks.
749-750	Blank	2	Enter blanks or carriage return/line feed (CR/LF) characters.

Payee "B" Record - Record Layout Positions 544-750 for Form 1099-G

Second TIN Notice (Optional)	Blank	Trade or Business Indicator	Tax Year of Refund	Blank	Special Data Entries
544	545-546	547	548-551	552-662	663-722
State Income Tax Withheld	Local Income Tax Withheld	Combined Federal/State Code	Blank or CR/LF		
723-734	735-746	747-748	749-750		

(14) Payee "B" Record - Record Layout Positions 544-750 for Form 1099-H

Field Position	Field Title	Length	Description and Remarks
544-546	Blank	3	Enter blanks.
547-548	Number of Months Eligible	2	Required . Enter the total number of months the recipient is eligible for health insurance advance payments. Right justify the information and fill unused positions with blanks.
549-662	Blank	114	Enter blanks.
663-722	Special Data Entries	60	This portion of the "B" Record may be used to record information for state or local government reporting or for the filer's own purposes. Payers should contact the state or local revenue departments for filing requirements. If this field is not used, enter blanks.
723-748	Blank	26	Enter blanks.
749-750	Blank	2	Enter blanks or carriage return/line feed (CR/LF) characters.

Payee "B" Record - Record Layout Positions 544-750 for Form 1099-H

Blank	Number of Months Eligible	Blank	Special Data Entries	Blank	Blank or CR/LF	
544-546	547-548	549-662	663-722	723-748	749-750	

(15) Payee "B" Record - Record Layout Positions 544-750 for Form 1099-INT

Field Position	Field Title	Length	General Field Description
544	Second TIN Notice (Optional)	1	Enter "2" (two) to indicate notification by the IRS twice within three calendar years that the payee provided an incorrect name and/or TIN combination. Otherwise, enter a blank.
545-546	Blank	2	Enter blanks.
547-586	Foreign Country or U.S. Possession	40	Enter the name of the foreign country or U.S. possession to which the withheld foreign tax (Amount Code 6) applies. Otherwise, enter blanks.
587-599	CUSIP Number	13	Enter CUSIP Number. If the tax-exempt interest is reported in the aggregate for multiple bonds or accounts, enter VARIOUS. Right justify the information and fill unused positions with blanks.
600	FATCA Filing Requirement Indicator	1	Enter "1" (one) if there is a FATCA filing requirement. Otherwise, enter a blank.
601-662	Blank	62	Enter blanks.
663-722	Special Data Entries	60	This portion of the "B" Record may be used to record information for state or local government reporting or for the filer's own purposes. Payers should contact the state or local revenue departments for filing requirements. You may enter your routing and transit number (RTN) here. If this field is not used, enter blanks.
723-734	State Income Tax Withheld	12	State income tax withheld is for the convenience of the filers. This information does not need to be reported to the IRS. If not reporting state tax withheld, this field may be used as a continuation of the Special Data Entries Field. The payment amount must be right justified and unused positions zero-filled.
735-746	Local Income Tax Withheld	12	Local income tax withheld is for the convenience of the filers. This information does not need to be reported to the IRS. If not reporting local tax withheld, this field may be used as a continuation of the Special Data Entries Field. The payment amount must be right justified and unused positions zero-filled.
747-748	Combined Federal/State Code	2	Enter the valid state code for the CF/SF if this payee record is to be forwarded to a state agency as part of the CF/SF Program Part A. Sec. 12, Table 1, Participating States and Codes. For those payers or states not participating in this program, enter blanks.
749-750	Blank	2	Enter blanks or carriage return/line feed (CR/LF) characters.

Payee "B" Record - Record Layout Positions 544-750 for Form 1099-INT

Second TIN Notice (Optional)	Blank	Foreign Country or U.S. Possession	CUSIP Number	FATCA Filing Requirement Indicator	Blank
544	545-546	547-586	587-599	600	601-662
Special Data Entries	State Income Tax Withheld	Local Income Tax Withheld	Combined Federal/State Code	Blank or CR/LF	
663-722	723-734	735-746	747-748	749-750	

(16) Payee "B" Record - Record Layout Positions 544-750 for Form 1099-K

Field Position	Field Title	Length	General Field Description		
544	Second TIN Notice (Optional)	1	Enter "2" to indicate notification by the IRS twice within three calendar years that the payee provided an incorrect name and/or TIN combination. Otherwise, enter a blank.		
545-546	Blank	2	Enter blanks.		
547	Type of Filer Indicator	1	Required. Enter the appropriate indicator from the following table.		
			Usage	Indicator	
			Payment Settlement Entity (PSE)	1	
			Electronic Payment Facilitator (EPF)/Other third party	2	
548	Type of Payment Indicator	1	Required. Enter the appropriate indictable.	cator from the following	
			Usage	Indicator	
			Payment Card Payment	1	
			Third Party Network Payment	2	
549-561	Number of Payment Transactions	13	Required. Enter the number of paym include refund transactions. Right justify the information and fill unzeros.		
562-564	Blank	3	Enter blanks.		
565-604	Payment Settlement Entity's Name and Phone Number	40	Enter the payment settlement entity's name and phone number if different from the filer's name. Otherwise, enter blanks. Left justify the information, and fill unused positions with blanks.		
605-608	Merchant Category Code (MCC)	4	Required. Enter the Merchant Category Code (MCC). All MCCs must contain four numeric characters. If no code is provided, fill unused positions with zeros.		
609-662	Blank	54	Enter blanks.		
663-722	Special Data Entries	60	This portion of the "B" Record may be information for state or local governm filer's own purposes. Payers should continue the revenue departments for filing require your routing and transit number (RTN used, enter blanks.	ent reporting or for the contact the state or local ements. You may enter	

Field Position	Field Title	Length	General Field Description
723-734	State Income Tax Withheld	12	State income tax withheld is for the convenience of the filers. This information does not need to be reported to the IRS. If not reporting state tax withheld, this field may be used as a continuation of the Special Data Entries Field. The payment amount must be right justified and unused positions must be zero-filled.
735-746	Local Income Tax Withheld	12	Local income tax withheld is for the convenience of the filers. This information does not need to be reported to the IRS. If not reporting local tax withheld, this field may be used as a continuation of the Special Data Entries Field. The payment amount must be right justified and unused positions must be zero-filled.
747-748	Combined Federal/ State Code	2	Enter the valid CF/SF Code if this payee record is to be forwarded to a state agency as part of the CF/ SF Program. Part A. Sec. 12, Table 1, Participating States and Codes. For those payers or states not participating in this program, enter blanks.
749-750	Blank	2	Enter blanks or carriage return/line feed (CR/LF) characters.

Payee "B" Record - Record Layout Positions 544-750 for Form 1099-K

Second TIN Notice (Optional)	Blank	Type of Filer Indicator	Type of Payment Indicator	Number of Payment Transactions	Blank
544	545-546	547	548	549-561	562-564
Payment Settlement Entity's Name and Phone Number	Merchant Category Code (MCC)	Blank	Special Data Entries	State Income Tax Withheld	Local Income Tax Withheld
565-604	605-608	609-662	663-722	723-734	735-746
Combined					

Combined Federal/State Code	Blank or CR/LF
-----------------------------------	----------------

747-748 749-750

(17) Payee "B" Record - Record Layout Positions 544-553 for Form 1099-LS

Field Position	Field Title	Length	General Field Description
544-545	Blank	2	Enter blanks.
546-553	Date of Sale	8	Enter the Date of Sale in format YYYYMMDD (for example January 5, 2019, would be 20190105). Do not enter hyphens or slashes.
554-662	Blank	109	Enter blanks.
663-701	Issuers Information	39	Enter Issuer's Contact Name.
702-748	Blank	47	Enter blanks.
749-750	Blank	2	Enter blanks or carriage return/line feed (CR/LF) characters.

Payee "B" Record - Record Layout Positions 544-750 for Form 1099-LS

	Blank	Date of Sale	Blank	Issuers Information	Blank	Blank
-	544-545	546-553	554-662	663-701	702-748	749-750

(18) Payee "B" Record - Record Layout Positions 544-750 for Form 1099-LTC

Field Position	Field Title	Length	General Field Description		
544-546	Blank	3	Enter blanks.		
547	Type of Payment Indicator	1	Enter the appropriate indicator fr Otherwise, enter blanks.	om the following table.	
			Usage	Indicator	
			Per diem	1	
			Reimbursed amount	2	
548-556	Social Security Number of Insured	9	Required. Enter the social secur	rity number of the insured.	
557-596	Name of Insured	40	Required. Enter the name of the	e insured.	
597-636	Address of Insured	40	Required. Enter the address of address should include number, number (or P.O. Box if mail is not address). Do not input any data address. Left justify the informati with blanks. For U.S. addresses, the payee of must be reported as a 40-, 2-, ar respectively. Filers must adhere insured's city, state, and ZIP Cod	street, apartment or suite of delivered to street other than the payee's ion and fill unused positions ity, state, and ZIP Code and 9-position field, to the correct format for the	
		For foreign addresses, filers may use the insured state, and ZIP Code as a continuous 51-position information in the following order: city, province of postal code, and the name of the country. When foreign address, the Foreign Country Indicator in must contain a "1" (one).		y use the insured's city, yous 51-position field. Enter c: city, province or state, e country. When reporting a	
637-676	City of Insured	40	Required. Enter the city, town, or post office. Left justify the information and fill unused positions with blanks. Enter APO or FPO, if applicable. Do not enter state and ZIP Code information in this field. Left justify the information and fill unused positions with blanks.		
677-678	State of Insured	2	Required. Enter the valid U.S. Postal Service state abbreviations for states or the appropriate postal identifier (AA, AE, or AP). Refer to Part A. Sec. 13, Table 2, State & U.S. Territory Abbreviations.		
679-687	ZIP Code of Insured	9	Required. Enter the valid nine-d the U.S. Postal Service. If only the left justify the information and fill blanks. For foreign countries, also acceptable as long as the filer has Foreign Country Indicator, located Record.	the unused positions with oha characters are as entered a "1" (one) in the	

Field Position	Field Title	Length	General Field Description	
688	Status of Illness Indicator (Optional)		Enter the appropriate code from the the status of the illness of the insured blank.	
			Usage	Indicator
			Chronically ill	1
			Terminally ill	2
689-696	Date Certified (Optional)	8	Enter the latest date of a doctor's cer the insured's illness in YYYYMMDD to January 5, 2019, would be 20190105 or slashes.	format (for example,
697	Qualified Contract Indicator (Optional)	1	Enter "1" (one) if benefits were from a qualified long-term care insurance contract. Otherwise, enter a blank.	
698-722	Blank	25	Enter blanks.	
723-734	State Income Tax Withheld	12	State income tax withheld is for the control of the state information does not need to be Right justify the information and fill unceros.	reported to the IRS.
735-746	Local Income Tax Withheld	12	Local income tax withheld is for the of This information does not need to be The payment amount must be right positions with zeros.	reported to the IRS.
747-748	Blank	2	Enter blanks.	
749-750	Blank	2	Enter blanks or carriage return/line fe	eed (CR/LF) characters.

Payee "B" Record - Record Layout Positions 544-750 for Form 1099-LTC

Blank	Type of Payment Indicator	Social Security Number of Insured	Name of Insured	Address of Insured	City of Insured
544-546	547	548-556	557-596	597-636	637-676
State of Insured	ZIP Code of Insured	Status of Illness Indicator (Optional)	Date Certified (Optional)	Qualified Contract Indicator (Optional)	Blank
677-678	679-687	688	689-696	697	698-722
State Income Tax Withheld	Local Income Tax Withheld	Blank	Blank or CR/LF		
723-734	735-746	747-748	749-750	-	

(19) Payee "B" Record - Record Layout Positions 544-750 for Form 1099-MISC

Field Position	Field Title	Length	General Field Description	
544	Second TIN Notice (Optional)	1	Enter "2" (two) to indicate notification by the IRS twice within three calendar years that the payee provided an incorrect name and/or TIN combination. Otherwise, enter a blank.	
545-546	Blank	2	Enter blanks.	
547	Direct Sales Indicator (See Note)	1	Enter "1" (one) to indicate sales of \$5,000 or more of consumer products to a person on a buy-sell, deposit-commission, or any other commission basis for resale anywhere other than in a permanent retail establishment. Otherwise, enter a blank. Note: If reporting a direct sales indicator only, use Type of Return "A" in Field Positions 26-27, and Amount Code 1 in Field Position 28 of the Payer "A" Record. All payment	
			amount fields in the Payee "B" Record will contain zeros.	
548	FATCA Filing Requirement Indicator	1	Enter "1" (one) if there is FATCA filing requirement. Otherwise, enter a blank.	
549-662	Blank	114	Enter blanks.	
663-722	Special Data Entries	60	This portion of the "B" Record may be used to record information for state or local government reporting or for the filer's own purposes. Payers should contact the state or local revenue departments for filing requirements. If this field is not used, enter blanks.	
723-734	State Income Tax Withheld	12	State income tax withheld is for the convenience of the filers. This information does not need to be reported to the IRS. The payment amount must be right justified and unused positions must be zero-filed. If not reporting state income tax withheld, this field may be used as a continuation of the Special Data Entries field.	
735-746	Local Income Tax Withheld	12	Local income tax withheld is for the convenience of the filers. This information does not need to be reported to the IRS. The payment amount must be right justified and unused positions must be zero-filled. If not reporting local tax withheld, this field may be used as a continuation of the Special Data Entries Field.	
747-748	Combined Federal/ State Code	2	Enter the valid CF/SF code if this payee record is to be forwarded to a state agency as part of the CF/SF Program. Enter the valid state code from Part A. Sec. 12, Table 1, Participating States and Codes. Enter blanks for payers or states not participating in this program.	
749-750	Blank	2	Enter blanks or carriage return/line feed (CR/LF) characters.	
	State Code		forwarded to a state agency as part of the CF/SF Program Enter the valid state code from Part A. Sec. 12, Table 1, Participating States and Codes. Enter blanks for payers of states not participating in this program.	

Payee "B" Record - Record Layout Positions 544-750 for Form 1099-MISC

Second TIN Notice (Optional)	Blank	Direct Sales Indicator	FATCA Filing Requirement Indicator	Blank	Special Data Entries
544	545-546	547	548	549-662	663-722
State Income Tax Withheld	Local Income Tax Withheld	Combined Federal/State Code	Blank or CR/LF		
723-734	735-746	747-748	749-750	•	

(20) Payee "B" Record - Record Layout Positions 544-750 for Form 1099-OID

Field Position	Field Title	Length	General Field Description
544	Second TIN Notice (Optional)	1	Enter "2" (two) to indicate notification by the IRS twice within three calendar years that the payee provided an incorrect name and/or TIN combination. Otherwise, enter a blank.
545-546	Blank	2	Enter blanks.
547-585	Description	39	Required. Enter the CUSIP number, if any. If there is no CUSIP number, enter the abbreviation for the stock exchange and issuer, the coupon rate, and year of maturity (must be four-digit year). For example, NYSE XYZ 12/2019. Show the name of the issuer if other than the payer. If fewer than 39 characters are required, left justify the information and fill unused positions with blanks.
586	FATCA Filing Requirement Indicator	1	Enter "1" (one) if there is a FATCA filing requirement. Otherwise, enter a blank.
587-662	Blank	76	Enter blanks.
663-722	Special Data Entries	60	This portion of the "B" Record may be used to record information for state or local government reporting or for the filer's own purposes. Payers should contact the state or local revenue departments for filing requirements. If this field is not used, enter blanks.
723-734	State Income Tax Withheld	12	State income tax withheld is for the convenience of the filers. This information does not need to be reported to the IRS. If not reporting state tax withheld, this field may be used as a continuation of the Special Data Entries Field. The payment amount must be right justified and unused positions zero-filled.
735-746	Local Income Tax Withheld	12	Local income tax withheld is for the convenience of the filers. This information does not need to be reported to the IRS. If not reporting local tax withheld, this field may be used as a continuation of the Special Data Entries Field. The payment amount must be right justified and unused positions zero-filled.

Field Position	Field Title	Length	General Field Description
747-748	Combined Federal/State Code	2	Enter the valid CF/SF Code if this payee record is to be forwarded to a state agency as part of the CF/SF Program. Refer to Part A. Sec. 12, Table 1, Participating States and Codes. For those payers or states not participating in this program, enter blanks.
749-750	Blank	2	Enter blanks or carriage return/line feed (CR/LF) characters.

Payee "B" Record - Record Layout Positions 544-750 for Form 1099-OID

Second TIN Notice (Optional)	Blank	Description	FATCA Filing Requirement Indicator	Blank	Special Data Entries
544	545-546	547-585	586	587-662	663-722
State Income Tax Withheld	Local Income Tax Withheld	Combined Federal/ State Code	Blank or CR/LF		
723-734	735-746	747-748	749-750	•	

(21) Payee "B" Record - Record Layout Positions 544-750 for Form 1099-PATR

Field Position	Field Title	Length	General Field Description
544	Second TIN Notice (Optional)	1	Enter "2" (two) to indicate notification by the IRS twice within three calendar years that the payee provided an incorrect name and/or TIN combination. Otherwise, enter a blank.
545-662	Blank	118	Enter blanks.
663-722	Special Data Entries	60	This portion of the "B" Record may be used to record information for state or local government reporting or for the filer's own purposes. Payers should contact the state or local revenue departments for filing requirements. If this field is not used, enter blanks.
723-734	State Income Tax Withheld	12	State income tax withheld is for the convenience of the filers. This information does not need to be reported to the IRS. The payment amount must be right justified and unused positions must be zero-filled. If not reporting state income tax withheld, this field may be used as a continuation of the Special Data Entries Field. The payment amount must be right justified and unused positions must be zero-filled.

Field Position	Field Title	Length	General Field Description
735-746	Local Income Tax Withheld	12	Local income tax withheld is for the convenience of the filers. This information does not need to be reported to the IRS. If not reporting local income tax withheld, this field may be used as a continuation of the Special Data Entries Field. The payment amount must be right justified and unused positions must be zero-filled.
747-748	Combined Federal/ State Code	2	Enter the valid CF/SF code if this payee record is to be forwarded to a state agency as part of the CF/SF Program. Enter the valid state code from Part A. Sec. 12, Table 1, Participating States and Codes. Enter blanks for payers or states not participating in this program.
749-750	Blank	2	Enter blanks or carriage return/line feed (CR/LF) characters.

Payee "B" Record - Record Layout Positions 544-750 for Form 1099-PATR

Second TIN Notice (Optional)	Blank	Special Data Entries	State Income Tax Withheld	Local Income Tax Withheld	Combined Federal/State Code
544	545-662	663-722	723-734	735-746	747-748

Blank or CR/LF

749-750

(22) Payee "B" Record - Record Layout Positions 544-750 for Form 1099-Q

Field Position	Field Title	Length	General Field Description	
544-546	Blank	3	Enter blanks.	
547	Trustee to Trustee Transfer Indicator	1	Required. Enter "1" (one) if report transfer. Otherwise, enter a blank	•
548	Type of Tuition Payment	1	Required . Enter the appropriate of indicate the type of tuition paymer blank.	
			Usage	Indicator
			Private program payment	1
			State program payment	2
			Coverdell ESA contribution	3
549	Designated Beneficiary	1	Required. Enter "1" (one) if the reddesignated beneficiary. Otherwise	
550-662	Blank	113	Enter blanks.	
663-722	Special Data Entries	60	This portion of the "B" Record may information for state or local gover filer's own purposes. Payers show revenue departments for filing required positions 663-772 may be use ESA distributions when fair market	rnment reporting or for the all contact the state or local suirements. sed to record Coverdell set value is reported.
			If this field is not used, enter blank	(S.
723-748	Blank	26	Enter blanks.	
749-750	Blank	2	Enter blanks or carriage return/line	e feed (CR/LF) characters.

Payee "B" Record - Record Layout Positions 544-750 for Form 1099-Q

Blank	Trustee to Trustee Transfer Indicator	Type of Tuition Payment	Designated Beneficiary	Blank	Special Data Entries
544-546	547	548	549	550-662	663-722
Blank	Blank or CR/LF				
723-748	749-750				

Field Position	Field Title	Length	General Field Description
544	Blank	1	Enter blank.
545-546	Distribution Code	2	 Required. Enter at least one distribution code from the table below. More than one code may apply. If only one code is necessary, it must be entered in position 545 and position 546 will be blank. When using Code P for an IRA distribution under Section 408(d)(4) of the Internal Revenue Code, the filer may also enter Code 1, 2, 4, B or J, if applicable. Only three numeric combinations are acceptable; Codes 8 and 1, 8 and 2, and 8 and 4, on one return. These three combinations can be used only if both codes apply to the distribution being reported. If more than one numeric code is applicable to different parts of a distribution, report two separate "B" Records. Distribution Codes 5, 9, E, F, N, Q, R, S and T cannot be used with any other codes. Distribution Code C can be a stand alone or combined with Distribution Code D only. Distribution Code G may be used with Distribution Code 4 only if applicable. Distribution Code K is valid with Distribution Codes 1, 2,
			 4, 7, 8, or G. Distribution Code M can be a stand alone or combined with Distribution Codes 1, 2, 4, 7, or B.

Field Position	Field Title	Length	General Field Description	
For a detailed explanation of distribution codes see the Instructions for Forms			Category	Code
1099-R and 5498. See the chart at the end of this record			*Early distribution, no known exception (in most cases, under age 59½)	1
layout for a diagram of valid combinations of Distribution Codes.		*Early distribution, exception applies (under age 59½)	2	
			*Disability	3
			*Death	4
			*Prohibited transaction	5
		Section 1035 exchange (a tax- free exchange of life insurance, annuity, qualified long-term care insurance, or endowment contracts)	6	
			*Normal distribution	7
		*Excess contributions plus earnings/excess deferrals (and/or earnings) taxable in 2019	8	
		Cost of current life insurance protection (premiums paid by a trustee or custodian for current insurance protection)	9	
			May be eligible for 10-year tax option	А
			Designated Roth account distribution	В
			Reportable Death Benefits under Section 6050Y(c)	С
			Annuity payments from nonqualified annuity payments and distributions from life insurance contracts that may be subject to tax under Section 1411	D

Field Position	Field Title	Length	General Field Description	
545-546	Distribution Code	2		
(continued)			Category	Code
			Distribution under Employee Plans Compliance Resolution System (EPCRS)	Е
			Charitable gift annuity	F
			Direct rollover and rollover contribution	G
		Direct rollover of distribution from a designated Roth account to a Roth IRA	Н	
			Early distribution from a Roth IRA (This code may be used with a Code 8 or P)	J
			Distribution of IRA assets not having a readily available FMV	K
			Loans treated as deemed distributions under Section 72(p)	L
		Qualified Plan Loan Offsets	М	
		Recharacterized IRA contribution made for 2019	N	
			*Excess contributions plus earnings/excess deferrals taxable for 2018	Р
		Qualified distribution from a Roth IRA. (Distribution from a Roth IRA when the 5-year holding period has been met, and the recipient has reached 59½, has died, or is disabled)	Q	
			Recharacterized IRA contribution made for 2018	R
			*Early distribution from a SIMPLE IRA in first 2 years no known exceptions	S
		Roth IRA distribution exception applies because participant has reached 59½, died or is disabled, but it is unknown if the 5-year period has been met	Т	
			Distribution from ESOP under Section 404(k)	U
			Charges or payments for purchasing qualified long-term care insurance contracts under combined arrangements	W

^{*}If reporting a traditional IRA, SEP, or SIMPLE distribution or a Roth conversion, use the IRA/SEP/SIMPLE Indicator of "1" (one) in position 548 of the Payee "B" Record. **Note:** The trustee of the first IRA must report the recharacterization as a distribution on Form 1099-R (and the original contribution and its character on Form 5498).

Field Position	Field Title	Length	General Field Description
547	Taxable Amount Not Determined Indicator	1	Enter "1" (one) only if the taxable amount of the payment entered for Payment Amount Field 1 (Gross distribution) of the "B" Record cannot be computed. Otherwise, enter a blank. (If the Taxable Amount Not Determined Indicator is used, enter "0s" [zeros] in Payment Amount Field 2 of the Payee "B" Record.) Please make every effort to compute the taxable amount.
548	IRA/SEP/SIMPLE Indicator	1	Enter "1" (one) for a traditional IRA, SEP, or SIMPLE distribution or Roth conversion. Otherwise, enter a blank. If the IRA/SEP/SIMPLE Indicator is used, enter the amount of the Roth conversion or distribution in Payment Amount Field A of the Payee "B" Record. Do not use the indicator for a distribution from a Roth or for an IRA recharacterization. Note: For Form 1099-R, generally, report the Roth conversion or total amount distributed from a traditional IRA, SEP, or SIMPLE in Payment Amount Field A (traditional IRA/SEP/SIMPLE distribution or Roth conversion), as well as Payment Amount Field 1 (Gross Distribution) of the "B" Record. Refer to Instructions for Forms 1099-R and 5498 for exceptions (Box 2a instructions).
549	Total Distribution Indicator	1	Enter a "1" (one) only if the payment shown for Distribution Amount Code 1 is a total distribution that closed out the account. Otherwise, enter a blank. Note: A total distribution is one or more distributions within one tax year in which the entire balance of the account is distributed. Any distribution that does not meet this definition is not a total distribution.
550-551	Percentage of Total Distribution	2	Use this field when reporting a total distribution to more than one person, such as when a participant is deceased and a payer distributes to two or more beneficiaries. Therefore, if the percentage is 100, leave this field blank. If the percentage is a fraction, round off to the nearest whole number (for example, 10.4 percent will be10 percent; 10.5 percent will be 11 percent). Enter the percentage received by the person whose TIN is included in positions 12-20 of the "B" Record. This field must be right justified, and unused positions must be zero-filled. If not applicable, enter blanks. Filers are not required to enter this information for any IRA distribution or for direct rollovers.
552-555	First Year of Designated Roth Contribution	4	Enter the first year a designated Roth contribution was made in YYYY format. If the date is unavailable, enter blanks.
556	FATCA Filing Requirement Indicator	1	Enter "1" (one) if there is a FATCA Filing Requirement. Otherwise, enter a blank.
557-564	Date of Payment	8	Enter date of payment in YYYYMMDD format. (for example, January 5, 2019, would be 20190105). Do not enter hyphens or slashes.
565-662	Blank	98	Enter Blanks.

Field Position	Field Title	Length	General Field Description
663-722	Special Data Entries	60	This portion of the "B" Record may be used to record information for state or local government reporting or for the filer's own purposes. Payers should contact the state or local revenue departments for filing requirements. If this field is not used, enter blanks.
723-734	State Income Tax Withheld	12	The payment amount must be right justified and unused positions must be zero-filled. State income tax withheld is for the convenience of filers. This information does not need to be reported to the IRS. If not reporting state tax withheld, this field may be used as a continuation of the Special Data Entries Field.
735-746	Local Income Tax Withheld	12	Local income tax withheld is for the convenience of filers. This information does not need to be reported to the IRS. If not reporting local tax withheld, this field may be used as a continuation of the Special Data Entries Field. The payment amount must be right justified and unused positions zero-filled.
747-748	Combined Federal/ State Code	2	Enter the valid CF/SF code if this payee record is to be forwarded to a state agency as part of the CF/SF Program. Enter the valid state code from Part A. Sec. 12, Table 1, Participating States and Codes. Enter blanks for payers or states not participating in this program.
749-750	Blank	2	Enter blanks or carriage return/line feed (CR/LF) characters.

FORM 1099-R DISTRIBUTION CODE CHART 2019

POSITION 546

X – Denotes valid combinations

POSITION 545

	blank	1	2	3	4	5	6	7	8	9	А	В	С	D	Е	F	G	н	J	к	L	М	N	Р	Q	R	s	Т	U	w
1	Х								Х			Х		Х						х	Х	х		Х						
2	Х								Х			Х		Х						х	х	х		Х						
3	Х													Х																
4	х								Х		х	х		Х			Х	Х		х	Х	х		Х						
5	Х																													
6	Х																													Х
7	х										х	Х		Х						х	Х	х								
8	Х	Х	х		Х							Х							х	х										
9	Х																													
Α					Х			х																						
В	Х	Х	Х		Х			Х	Х								Х				х	х		Х					Х	
С	х													Х																
D		Х	х	Х	Х			х					Х																	
E	Х																													
F	Х																													
G	Х				Х							Х								х										
Н	Х				Х																									
J	Х								Х															Х						
K		Χ	Х		Х			Х	Х								Х													
L	Х	Χ	Х		Х			Х				Х																		
M	Х	Χ	Х		Х			Х				Х																		
N	х																													
Р	X	Χ	Х		Х							Х							Х											
Q	Х																													
R	Х																													
s	х																													
т	Х																													
U	х											Х																		
w	Х						Х																							

Payee "B" Record - Record Layout Positions 544-750 for Form 1099-R

Blank	Distribution Code	Taxable Amount Not Determined Indicator	IRA/SEP/ SIMPLE Indicator	Total Distribution Indicator	Percentage of Total Distribution
544	545-546	547	548	549	550-551
First Year of Designated Roth Contribution	FATCA Filing Requirement Indicator	Date of Payment	Blank	Special Data Entries	State Income Tax Withheld
552-555	556	557-564	565-662	663-722	723-734
Local Income Tax Withheld	Combined Federal/State Code	Blank or CR/LF			
735-746	747-748	749-750			

(24) Payee "B" Record - Record Layout Positions 544-750 for Form 1099-S

Field Position	Field Title	Length	General Field Description
544-546	Blank	3	Enter blanks.
547	Property or Services Indicator	1	Required . Enter "1" (one) if the transferor received or will receive property (other than cash and consideration treated as cash in computing gross proceeds) or services as part of the consideration for the property transferred. Otherwise, enter a blank.
548-555	Date of Closing	8	Required . Enter the closing date in YYYYMMDD format (for example, January 5, 2019, would be 20190105). Do not enter hyphens or slashes.
556-594	Address or Legal Description	39	Required. Enter the address of the property transferred (including city, state, and ZIP Code). If the address does not sufficiently identify the property, also enter a legal description, such as section, lot, and block. For timber royalties, enter "TIMBER." If fewer than 39 positions are required, left justify the information and fill unused positions with blanks.
595	Foreign Transferor	1	Required. Enter "1" if the transferor is a foreign person (nonresident alien, foreign partnership, foreign estate, or foreign trust). Otherwise, enter a blank.
596-662	Blank	67	Enter blanks.

Field Position	Field Title	Length	General Field Description
663-722	Special Data Entries	60	This portion of the "B" Record may be used to record information for state or local government reporting or for the filer's own purposes. Payers should contact the state or local revenue departments for filing requirements. If this field is not used, enter blanks.
723-734	State Income Tax Withheld	12	State income tax withheld is for the convenience of the filers. This information does not need to be reported to the IRS. If not reporting state tax withheld, this field may be used as a continuation of the Special Data Entries Field. The payment amount must be right justified and unused positions must be zero-filled.
735-746	Local Income Tax Withheld	12	Local income tax withheld is for the convenience of the filers. This information does not need to be reported to the IRS. If not reporting local tax withheld, this field may be used as a continuation of the Special Data Entries Field. The payment amount must be right justified and unused positions must be zero-filled.
747-748	Blank	2	Enter blanks.
749-750	Blank	2	Enter blanks or carriage return/line feed (CR/LF) characters.

Payee "B" Record - Record Layout Positions 544-750 for Form 1099-S

Blank	Property or Services Indicator	Date of Closing	Address or Legal Description	Foreign Transferor	Blank
544-546	547	548-555	556-594	595	596-662
Special Data Entries			Blank	Blank or CR/LF	
663-722	723-734	735-746	747-748	749-750	

(25) Payee "B" Record - Record Layout Positions 544-750 for Form 1099-SA

Field Position	Field Title	Length	General Field Description	
544	Blank	1	Enter blank.	
545	Distribution Code	1	Required. Enter the applicable code from the indicate the type of payment.	e table below to
			Category	Code
			Normal distribution	1
			Excess contribution	2
			Disability	3
			Death distribution other than code 6 (This includes distributions to a spouse, nonspouse, or estate beneficiary in the year of death and to an estate after the year of death.)	4
			Prohibited transaction	5
			Death distribution after the year of death to a nonspouse beneficiary. (Do not use for a distribution to an estate.)	6
546	Blank	1	Enter a blank.	
547	Medicare Advantage MSA Indicator	1	Enter "1" (one) if distributions are from a Med MSA. Otherwise, enter a blank.	dicare Advantage
548	HSA Indicator	1	Enter "1" (one) if distributions are from a HA enter a blank.	S. Otherwise,
549	Archer MSA Indicator	1	Enter "1" (one) if distributions are from an Ar Otherwise, enter a blank.	cher MSA.
550-662	Blank	113	Enter blanks.	
663-722	Special Data Entries	60	This portion of the "B" Record may be used information for state or local government rep filer's own purposes. Payers should contact revenue departments for filing requirements used, enter blanks.	oorting or for the the state or local
723-734	State Income Tax Withheld	12	The payment amount must be right justified positions must be zero-filled. State income to the convenience of the filers. This information to be reported to the IRS. If not reporting statinis field may be used as a continuation of the Entries Field. The payment amount must be and unused positions must be zero-filled.	ax withheld is for on does not need ate tax withheld, ne Special Data

Field Position	Field Title	Length	General Field Description
735-746	Local Income Tax Withheld	12	Local income tax withheld is for the convenience of the filers. This information does not need to be reported to the IRS. If not reporting local tax withheld, this field may be used as a continuation of the Special Data Entries Field. The payment amount must be right justified and unused positions must be zero-filled.
747-748	Blank	2	Enter blanks.
749-750	Blank	2	Enter blanks or carriage return/line feed (CR/LF) characters.

Payee "B" Record - Record Layout Positions 544-750 for Form 1099-SA

Blank	Distribution	Blank	Medicare Advantage MSA	HSA Indicator	Archer MSA
J	Code		Indicator		Indicator
544	545	546	547	548	549
Blank	Special Data Entries	State Income Tax Withheld	Local Income Tax Withheld	Blank	Blank or CR/LF
550-662	663-722	723-734	735-746	747-748	749-750

(26) Payee "B" Record - Record Layout Positions 544-750 for Form 1099-SB

Field Position	Field Title	Length	General Field Description
544-662	Blank	119	Enter blanks.
663-701	Issuers Information	39	Enter Issuer's contact name.
702-748	Blank	47	Enter blanks.
749-750	Blank	2	Enter blanks or carriage return/line feed (CR/LF) characters.

Payee "B" Record - Record Layout Positions 544-750 for Form 1099-SB

Blank	Issuers Information	Blank	Blank
 544-662	663-701	702-748	749-750

(27) Payee "B" Record - Record Layout Positions 544-750 for Form 3921

Field Position	Field Title	Length	General Field Description
544-546	Blank	3	Enter blanks.
547-554	Date Option Granted	8	Required . Enter the date the option was granted in YYYYMMDD format (for example, January 5, 2019, would be 20190105).
555-562	Date Option Exercised	8	Required . Enter the date the option was exercised in YYYYMMDD format (for example, January 5, 2019, would be 20190105).
563-570	Number of Shares Transferred	8	Required . Enter the number of shares transferred. Report whole numbers only, using standard rounding rules as necessary. Right justify the information and fill unused positions with zeros.
571-574	Blank	4	Enter blanks.
575-614	If Other Than Transferor Information	40	Enter other than transferor information, left justify the information and fill unused positions with blanks.
615-662	Blank	48	Enter blanks.

Field Position	Field Title	Length	General Field Description
663-722	Special Data Entries	60	This portion of the "B" Record may be used to record information for state or local government reporting or for the filer's own purposes. Payers should contact the state or local revenue departments for filing requirements. If this field is not used, enter blanks.
723-748	Blank	26	Enter blanks.
749-750	Blank	2	Enter blanks or carriage return/line feed (CR/LF) characters.

Payee "B" Record - Record Layout Positions 544-750 for Form 3921

Blank	Date Option Granted	Date Option Exercised	Number of Shares Transferred	Blank	If Other Than Transferor Information
544-546	547-554	555-562	563-570	571-574	575-614
Blank	Special Data Entries	Blank	Blank or CR/LF		
615-662	663-722	723-748	749-750	•	

(28) Payee "B" Record - Record Layout Positions 544-750 for Form 3922

Field Position	Field Title	Length	General Field Description
544-546	Blank	3	Enter blanks.
547-554	Date Option Granted to Transferor	8	Required . Enter the date the option was granted to the transferor in YYYYMMDD format (for example, January 5, 2019, would be 20190105).
555-562	Date Option Exercised by Transferor	8	Required . Enter the date the option was exercised by the transferor YYYYMMDD format (for example, January 5, 2019, would be 20190105).
563-570	Number of Shares Transferred	8	Required . Enter the number of shares transferred. Report whole numbers only, using standard rounding rules as necessary. Right justify the information and fill unused positions with zeros.
571-578	Date Legal Title Transferred by Transferor	8	Required . Enter the date the legal title was transferred by the transferor as YYYYMMDD (for example, January 5, 2019, would be 20190105). Otherwise, enter blanks.
579-662	Blank	84	Enter blanks.

Field Position	Field Title	Length	General Field Description
663-722	Special Data Entries	60	This portion of the "B" Record may be used to record information for state or local government reporting or for the filer's own purposes. Payers should contact the state or local revenue departments for filing requirements. If field is not used, enter blanks.
723-748	Blank	26	Enter blanks.
749-750	Blank	2	Enter blanks or carriage return/line feed (CR/LF) characters.

Payee "B" Record - Record Layout Positions 544-750 for Form 3922

Blank	Date Option Granted to Transferor	Date Option Exercised by Transferor	Number of Shares Transferred	Date Legal Title Transferred by Transferor	Blank
544-546	547-554	555-562	563-570	571-578	579-662
Special Data Entries	Blank	Blank or CR/LF			
663-722	723-748	749-750	-		

(29) Payee "B" Record - Record Layout Positions 544-750 for Form 5498

Field Position	Field Title	Length	General Field Description
544-546	Blank	3	Enter blanks.
547	IRA Indicator (Individual Retirement Account)	1	Enter "1" (one) if reporting a rollover (Amount Code 2) or Fair Market Value (Amount Code 5) for an IRA. Otherwise, enter a blank.
548	SEP Indicator (Simplified Employee Pension)	1	Enter "1" (one) if reporting a rollover (Amount Code 2) or Fair Market Value (Amount Code 5) for a SEP. Otherwise, enter a blank.
549	SIMPLE Indicator (Savings Incentive Match Plan for Employees)	1	Enter "1" (one) if reporting a rollover (Amount Code 2) or Fair Market Value (Amount Code 5) for a SIMPLE. Otherwise, enter a blank.
550	Roth IRA Indicator	1	Enter "1" (one) if reporting a rollover (Amount Code 2) or Fair Market Value (Amount Code 5) for a Roth IRA. Otherwise, enter a blank.
551	RMD Indicator	1	Enter "1" (one) if reporting RMD for 2020. Otherwise, enter a blank.
552-555	Year of Postponed Contribution	4	Enter the year in YYYY format. Otherwise, enter blanks.

Field Position	Field Title	Length	General Field Description	
556-557	Postponed Contribution Code	2	Required , if applicable. Enter the code Right justify. Otherwise, enter blanks.	from the table below.
			Category	Code
			Federally Designated Disaster Area	FD
			Public Law	PL
			Executive Order	EO
			Rollovers of qualified plan loan offset amounts	PO
			For participants who have certified that the rollover contribution is late becaus of an error on the part of a financial institution, death, disability, hospitalization, incarceration, restrictions imposed by a foreign country, postal error, or other circumstance listed in Section 3.02(2) of Rev. Proc. 2016-47 or other event beyond the reasonable control of the participant.	e
558-563	Postponed Contribution Reason	6	Required, if applicable. Enter the federa area, public law number or executive or which the postponed contribution is beir Right justify. Otherwise, enter blanks.	der number under
564-565	Repayment Code	2	Required . Enter the two-character alph Right justify. Otherwise, enter blanks.	a Repayment Code.
			Category	Code
			Qualified Reservist Distribution	QR
			Federally Designated Disaster Distribution	DD
566-573	RMD Date	8	Enter the date by which the RMD amou to avoid the 50% excise tax. Format the YYYYMMDD (for example, January 5, 2 20190105). Otherwise, enter blanks.	date as
574-575	Codes	2	Equal to one alpha character or two alpha characters or blank. Valid characters are: • Two-character combinations can consist of A, B, C, D, E, F, and G.	
			Valid character H cannot be p characters.	resent with any other
576-662	Blank	87	Enter Blanks.	

Field Position	Field Title	Length	General Field Description
663-722	Special Data Entries	60	This portion of the "B" Record may be used to record information for state or local government reporting or for the filer's own purposes. Payers should contact the state or local revenue departments for filing requirements. If this field is not used, enter blanks.
723-746	Blank	24	Enter blanks.
747-748	Combined Federal/ State Code	2	Enter the valid CF/SF code if this payee record is to be forwarded to a state agency as part of the CF/SF Program. Enter the valid state code from Part A. Sec. 12, Table 1, Participating States and Codes. Enter blanks for payers or states not participating in this program.
749-750	Blank	2	Enter blanks or carriage return/line feed (CR/LF) characters.

Payee "B" Record - Record Layout Positions 544-750 for Form 5498

Blank	IRA Indicator	SEP Indicator	SIMPLE Indicator	Roth IRA Indicator	RMD Indicator
544-546	547	548	549	550	551
Year of Postponed Contribution	Postponed Contribution Code	Postponed Contribution Reason	Repayment Code	RMD Date	Codes
552-555	556-557	558-563	564-565	566-573	574-575
Blank	Special Data Entries	Blank	Combined Federal/State Code	Blank or CR/LF	
576-662	663-722	723-746	747-748	749-750	

(30) Payee "B" Record - Record Layout Positions 544-750 for Form 5498-ESA

Field Position	Field Title	Length	General Field Description
544-662	Blank	119	Enter blanks.
663-722	Special Data Entries	60	This portion of the "B" Record may be used to record information for state or local government reporting or for the filer's own purposes. Payers should contact the state or local revenue departments for filing requirements. If this field is not used, enter blanks.
723-748	Blank	26	Enter blanks.
749-750	Blank	2	Enter blanks or carriage return/line feed (CR/LF) characters.

Payee "B" Record - Record Layout Positions 544-750 for Form 5498-ESA

Blank	Special Data Entries	Blank	Blank or CR/LF
544-662	663-722	723-748	749-750

(31) Payee "B" Record - Record Layout Positions 544-750 for Form 5498-SA

Field Position	Field Title	Length	General Field Description
544-546	Blank	3	Enter blanks.
547	Medicare Advantage MSA Indicator	1	Enter "1" (one) for a Medicare Advantage MSA. Otherwise, enter a blank.
548	HSA Indicator	1	Enter "1" (one) for an HSA. Otherwise, enter a blank.
549	Archer MSA Indicator	1	Enter "1" (one) for an Archer MSA. Otherwise, enter a blank.
550-662	Blank	113	Enter blanks.
663-722	Special Data Entries	60	This portion of the "B" Record may be used to record information for state or local government reporting or for the filer's own purposes. Payers should contact the state or local revenue departments for filing requirement. Otherwise, enter blanks.
723-748	Blank	26	Enter blanks.
749-750	Blank	2	Enter blanks or carriage return/line feed (CR/LF) characters.

Payee "B" Record - Record Layout Positions 544-750 for Form 5498-SA

Blank	Medicare Advantage MSA Indicator	HSA Indicator	Archer MSA Indicator	Blank	Special Data Entries
544-546	547	548	549	550-662	663-722

|--|

723-748 749-750

(32) Payee "B" Record - Record Layout Positions 544-750 for Form W-2G

Field Position	Field Title	Length	General Field Description	
544-546	Blank	3	Enter blanks.	
Type of Wager Code		1	Required. Enter the applicable type of wag table below.	er code from the
			Category	Code
			Horse race track (or off-track betting of a horse track nature)	1
			Dog race track (or off-track betting of a dog track nature)	2
			Jai-alai	3
			State-conducted lottery	4
			Keno	5
			Bingo	6
			Slot machines	7
			Poker winnings	8
			Any other type of gambling winnings	9
548-555	Date Won	8	Required. Enter the date of the winning tra YYYYMMDD format (for example, January 20190105). This is not the date the money after the date of the race (or game). Do not enter hyphens or slashes.	5, 2019, would be
556-570	Transaction	15	Required. For state-conducted lotteries, en other identifying number. For keno, bingo, and slot machines, enter the number (and color, if applicable), machines any other information that will help identify the transaction.	he ticket or card serial number, or
	_	<u> </u>	For all others, enter blanks.	
571-575	Race	5	If applicable, enter the race (or game) relatiticket. Otherwise, enter blanks.	ng to the winning
576-580	Cashier	5	If applicable, enter the initials or number of making the winning payment. Otherwise, e	
581-585	Window	5	If applicable, enter the window number or lo person paying the winning payment. Other blanks.	
586-600	First ID	15	For other than state lotteries, enter the first number of the person receiving the winning Otherwise, enter blanks.	

Field Position	Field Title	Length	General Field Description
601-615	Second ID	15	For other than state lotteries, enter the second identification number of the person receiving the winnings. Otherwise, enter blanks.
616-662	Blank	47	Enter blanks.
663-722	Special Data Entries	60	This portion of the "B" Record may be used to record information for state or local government reporting or for the filer's own purposes. Payers should contact the state or local revenue departments for filing requirements. If this field is not used, enter blanks.
723-734	State Income Tax Withheld	12	State income tax withheld is for the convenience of the filers. This information does not need to be reported to the IRS. If not reporting state tax withheld, this field may be used as a continuation of the Special Data Entries field. The payment amount must be right justified and unused positions must be zero-filled.
735-746	Local Income Tax Withheld	12	Local income tax withheld is for the convenience of the filers. This information does not need to be reported to the IRS. If not reporting local tax withheld, this field may be used as a continuation of the Special Data Entries field. The payment amount must be right justified and unused positions must be zero-filled.
747-748	Blank	2	Enter blanks.
749-750	Blank	2	Enter blanks or carriage return/line feed (CR/LF) characters.

Payee "B" Record - Record Layout Positions 544-750 for Form W-2G

Blank	Type of Wager Code	Date Won	Transaction	Race	Cashier
544-546	547	548-555	556-570	571-575	576-580
Window	First ID	Second ID	Blank	Special Data Entries	State Income Tax Withheld
581-585	586-600	601-615	616-662	663-722	723-734
Local Income Tax Withheld	Blank	Blank or CR/LF			
735-746	747-748	749-750			

Sec. 4 End of Payer "C" Record

General Field Descriptions

The End of Payer "C" Record consists of the total number of payees and the totals of the payment amount fields filed for each payer and/or particular type of return. The "C" Record must follow the last "B" Record for each type of return for each payer. For each "A" Record and group of "B" Records on the file, there must be a corresponding "C" Record.

The End of Payer "C" Record is a fixed length of 750 positions. The control fields are each 18 positions in length.

Record Name: End of Payer "C" Record

Field Position	Field Title	Length	General Field Description
1	Record Type	1	Required. Enter "C."
2-9	Number of Payees	8	Required. Enter the total number of "B" Records covered by the preceding "A" Record. Right justify the information and fill unused positions with zeros.
10-15	Blank	6	Enter blanks.
16-33	Control Total 1	18	Required. Accumulate totals of any payment amount fields in the "B" Records into the appropriate control total fields of
34-51	Control Total 2	18	the "C" Record. Control totals must be right justified and unused control total fields zero-filled. All control total fields
52-69	Control Total 3	18	are 18 positions in length. Each payment amount must contain U.S. dollars and cents. The right-most two positions
70-87	Control Total 4	18	represent cents in the payment amount fields. Do not enter
88-105	Control Total 5	18	dollar signs, commas, decimal points, or negative payments, except those items that reflect a loss on Form 1099-B, 1099-
106-123	Control Total 6	18	OID, or 1099-Q. Positive and negative amounts are indicated by placing a "+" (plus) or "-" (minus) sign in the left-most
124-141	Control Total 7	18	position of the payment amount field.
142-159	Control Total 8	18	
160-177	Control Total 9	18	
178-195	Control Total A	18	
196-213	Control Total B	18	
214-231	Control Total C	18	
232-249	Control Total D	18	
250-267	Control Total E	18	
268-285	Control Total F	18	
286-303	Control Total G	18	
304-499	Blank	196	Enter blanks.

Record Name: End of Payer "C" Record (continued)

Field Position	Field Title	Length	General Field Description
500-507	Record Sequence Number	8	Required. Enter the number of the record as it appears within the file. The record sequence number for the "T" Record will always be "1" (one), since it is the first record on the file and the file can have only one "T" Record in a file. Each record, thereafter, must be increased by one in ascending numerical sequence, that is, 2, 3, 4, etc. Right justify numbers with leading zeros in the field. For example, the "T" Record sequence number would appear as "00000001" in the field, the first "A" Record would be "00000002," the first "B" Record, "00000003," the second "B" Record, "00000004" and so on until the final record of the file, the "F" Record.
508-748	Blank	241	Enter blanks.
749-750	Blank	2	Enter blanks or carriage return/line feed (CR/LF) characters.

End of Payer "C" Record - Record Layout

		I			
Record Type	Number of Payees	Blank	Control Total 1	Control Total 2	Control Total 3
1	2-9	10-15	16-33	34-51	52-69
Control Total 4	Control Total 5	Control Total 6	Control Total 7	Control Total 8	Control Total 9
70-87	88-105	106-123	124-141	142-159	160-177
Control Total A	Control Total B	Control Total C	Control Total D	Control Total E	Control Total F
178-195	196-213	214-231	232-249	250-267	268-285
Control Total G	Blank	Record Sequence Number	Blank	Blank or CR/LF	
286-303	304-499	500-507	508-748	749-750	•

Sec. 5 State Totals "K" Record

General Field Descriptions

The State Totals "K" Record is a summary for a given payer and a given state and used only when state reporting approval has been granted. Refer to Part A. Sec. 12, Combined Federal/State Filing Program (CF/SF).

Submit a separate "K" Record for each state being reported. The "K" Record is a fixed length of 750 positions. The control total fields are each 18 positions in length.

The "K" Record contains the total number of payees and the total of the payment amount fields filed by a given payer for a given state. The "K" Record(s) must be written after the "C" Record for the related "A" Record. Refer to Part C, File Format Diagram. Example: If a payer used Amount Codes 1, 3, and 6 in the "A" Record, the totals from the "B" Records coded for this state would appear in Control Totals 1, 3, and 6 of the "K" Record.

Record Name: State Totals "K" Record - Record Layout Forms 1099-B, 1099-DIV, 1099-G, 1099-INT, 1099-K, 1099-MISC, 1099-OID, 1099-PATR, 1099-R, and 5498

Field Position	Field Title	Length	General Field Description
1	Record Type	1	Required. Enter "K."
2-9	Number of Payees	8	Required . Enter the total number of "B" Records being coded for this state. Right justify the information and fill unused positions with zeros.
10-15	Blank	6	Enter blanks.
16-33	Control Total 1	18	Required. Accumulate totals of any payment amount fields in the "B" Records for each state being reported into the
34-51	Control Total 2	18	appropriate control total fields of the appropriate "K" Record.
52-69	Control Total 3	18	Each payment amount must contain U.S. dollars and cents. The right-most two positions represent cents in the payment
70-87	Control Total 4	18	amount fields. Control totals must be right justified and fill unused positions with zeros. All control total fields are
88-105	Control Total 5	18	eighteen positions in length. Do not enter dollar signs,
106-123	Control Total 6	18	commas, decimal points, or negative payments, except those items that reflect a loss on Form 1099-B or 1099-OID.
124-141	Control Total 7	18	Positive and negative amounts are indicated by placing a "+" (plus) or "-" (minus) sign in the left-most position of the
142-159	Control Total 8	18	payment amount field.
160-177	Control Total 9	18	
178-195	Control Total A	18	
196-213	Control Total B	18	
214-231	Control Total C	18	
232-249	Control Total D	18	
250-267	Control Total E	18	
268-285	Control Total F	18	
286-303	Control Total G	18	
304-499	Blank	196	Enter blanks.

Record Name: State Totals "K" Record - Record Layout Forms 1099-B, 1099-DIV, 1099-G, 1099-INT, 1099-K, 1099-MISC, 1099-OID, 1099-PATR, 1099-R, and 5498 (continued)

Field Position	Field Title	Length	General Field Description
500-507	Record Sequence Number	8	Required. Enter the number of the record as it appears within the file. The record sequence number for the "T" Record will always be "1" (one), since it is the first record on the file and the file can have only one "T" Record in a file. Each record, thereafter, must be increased by one in ascending numerical sequence, that is, 2, 3, 4, etc. Right justify numbers with leading zeros in the field. For example, the "T" Record sequence number would appear as "00000001" in the field, the first "A" Record would be "00000002," the first "B" Record, "00000003," the second "B" Record, "00000004" and so on through the final record of the file, the "F" Record.
508-706	Blank	199	Enter blanks.
707-724	State Income Tax Withheld Total	18	Aggregate totals of the state income tax withheld field in the Payee "B" Records. Otherwise, enter blanks. (This field is for the convenience of filers.)
725-742	Local Income Tax Withheld Total	18	Aggregate totals of the local income tax withheld field in the Payee "B" Records. Otherwise, enter blanks. (This field is for the convenience of filers.)
743-746	Blank	4	Enter blanks.
747-748	Combined Federal/ State Code	2	Required . Enter the CF/SF code assigned to the state which is to receive the information. Refer to Part A. Sec. 12, Table 1, Participating States and Codes.
749-750	Blank	2	Enter blanks or carriage return/line feed (CR/LF) characters.

State Totals "K" Record - Record Layout Forms 1099-B, 1099-DIV, 1099-G, 1099-INT, 1099-K, 1099-MISC, 1099-OID, 1099-PATR, 1099-R, and 5498

Record Type	Number of Payees	Blank	Control Total 1	Control Total 2	Control Total 3
1	2-9	10-15	16-33	34-51	52-69
Control Total 4	Control Total 5	Control Total 6	Control Total 7	Control Total 8	Control Total 9
70-87	88-105	106-123	124-141	142-159	160-177
Control Total A	Control Total B	Control Total C	Control Total D	Control Total E	Control Total F
178-195	196-213	214-231	232-249	250-267	268-285
Control Total G	Blank	Record Sequence Number	Blank	State Income Tax Withheld Total	Local Income Tax Withheld Total
286-303	304-499	500-507	508-706	707-724	725-742
Blank	Combined Federal/State Code	Blank or CR/LF			
743-746	747-748	749-750			

Sec. 6 End of Transmission "F" Record

General Field Descriptions

The End of Transmission "F" Record is a summary of the number of payers/payees in the entire file. This record must be written after the last "C" Record (or last "K" Record, when applicable) of the entire file.

The "F" Record is a fixed record length of 750 positions.


Field Position	Field Title	Length	General Field Description
1	Record Type	1	Required. Enter "F."
2-9	Number of "A" Records	8	Enter the total number of Payer "A" Records in the entire file. Right justify the information and fill unused positions with zeros or enter all zeros.
10-30	Zero	21	Enter zeros.
31-49	Blank	19	Enter blanks.

Record Name: End of Transmission "F" Record (continued)

Field Position	Field Title	Length	General Field Description
50-57	Total Number of Payees	8	If this total was entered in the "T" Record, this field may be blank filled. Enter the total number of Payee "B" Records reported in the file. Right justify the information and fill unused positions with zeros.
58-499	Blank	442	Enter blanks.
500-507	Record Sequence Number	8	Required. Enter the number of the record as it appears within the file. The record sequence number for the "T" Record will always be "1" (one), since it is the first record on the file and the file can have only one "T" Record in a file. Each record, thereafter, must be increased by one in ascending numerical sequence, that is, 2, 3, 4, etc. Right justify numbers with leading zeros in the field. For example, the "T" Record sequence number would appear as "00000001" in the field, the first "A" Record would be "00000002," the first "B" Record, "00000003," the second "B" Record, "00000004" and so on until the final record of the file, the "F" Record.
508-748	Blank	241	Enter blanks.
749-750	Blank	2	Enter blanks or carriage return/line feed (CR/LF) characters.

End of Transmission "F" Record - Record Layout

Part D. Extension of Time



Sec. 1 Extension of Time

.01 Application for Extension of Time to File Information Returns (30-day automatic)

An application for extension of time to file information returns covered by Form 8809 must be filed by the due date of the return for which the extension is being requested. A separate extension application is required for each payer/filer.

Form W-2 and Form 1099-MISC reporting NEC in Box 7 can only request a non-automatic extension of time and must be filed on paper Form 8809. An automatic 30-day extension is not available. Treasury Decision (TD) 9838.

The IRS encourages the payer/filer community to utilize electronic filing via the FIRE production system (options listed below) in lieu of the paper Form 8809. There are three methods for filing a request for an extension of time to file information returns:

Method	How To	Notification
Refer to Part B. Sec. 1, Application for Filing Information Returns Electronically	A request for an extension of time to file information returns may be filed electronically by transmitting an electronic extension file. Files must be formatted based on the Extension of Time Record Layout. Scanned or PDF documents will not be accepted. Note: This option cannot be used to request non-automatic extensions for Forms W-2, 1099-MISC with NEC, and additional 30-day extensions. Refer to Form 8809 Instructions.	Transmitters requesting an extension of time via an electronic file will receive the file status results online.
Online submission of Extension of Time to File Information Returns	Fill-in Form 8809 may be completed online via the FIRE Production System at https://fire.irs.gov/. From the Main Menu click "Extension of Time Request" and then click "Fill-in Extension Form." In order to complete the submission, enter your valid 10-digit PIN. Refer to Part B. Sec. 4, Connecting to FIRE. Note: This option cannot be used to request non-automatic extensions for Forms W-2, 1099-MISC reporting NEC, and additional 30-day extensions. Refer to Form 8809 Instructions.	Forms 8809 completed online receive an instant acknowledgement on screen if forms are completed properly and timely.
Paper submissions of Form 8809, Application for Extension of Time to File Information Returns	Form 8809 (Rev. 11-2018) will be available on https://www.irs.gov/forms-pubs. Note: Extension requests submitted on an obsolete Form 8809 will not be accepted. Mailing address: Department of the Treasury Internal Revenue Service Ogden, UT 84201-0209 Faxing is no longer an option.	Approval letters will not be issued for automatic and additional 30-day extension requests and non-automatic extension requests. Payer/filer will receive incomplete or denial letters when applicable.

Sec. 1 Extension of Time (continued)

Electronic file processing results will be sent via email if a valid email address was provided on the "Verify Your Filing Information" screen. If you are using email filtering software, configure software to accept email from fire@irs.gov and irs.e-helpmail@irs.gov.

If the request for an extension of time to file an information return is received beyond the due date of the information return, the request will be denied. For more information on extension requests and requesting an additional extension of time, see Form 8809, Application for Extension of Time to File Information Returns.

For information on Additional Extension of Time and Extension of Time for Recipient Copies of Information Returns, see Part M. of the General Instructions for Certain Information Returns.

To create the file used to submit extensions of time via electronic file transmission method, the transmitter must have an active Transmitter Control Code (TCC) and submit files containing only one TCC.

Extension of Time requests submitted through the FIRE System (Production and Test) will require the entry of your FIRE account PIN.

Note: Do not electronically transmit tax year 2019 extension requests before January 10, 2020. If an alert is posted on the FIRE webpage indicating the system is available before then, you may transmit extension requests.

Sec. 1 Extension of Time (continued)

.02 Extension of Time Record Layout

The following Record Layout contains the specifications to create a file to transmit extensions of time requests electronically that include:

- Required 200-byte format.
- General Field Description with information to assist in completing each field.

Record Layout for Extension of Time

Field Position	Field Title	Length	General Field Description
1-5	Transmitter Control Code	5	Required . Enter the five-character alphanumeric Transmitter Control Code (TCC) issued by the IRS. Only one TCC per file is acceptable.
	6 through 187 should cont Do not enter transmitter i		tion about the payer for whom the extension of time to file is in these fields.
6-14	Payer TIN	9	Required. Enter the valid nine-digit EIN or SSN assigned to the payer. Do not enter blanks, hyphens or alpha characters. All zeros, ones, twos, etc., will have the effect of an incorrect TIN. For foreign entities that are not required to have a TIN, this field may be blank; however, the Foreign Entity Indicator in position 187 must be set to "X."
15-54	Payer Name	40	Required . Enter the name of the payer whose TIN appears in positions 6-14. Left justify the information and fill unused positions with blanks.
55-94	Second Payer Name	40	Required . If additional space is needed, this field may be used to continue name line information. Otherwise, enter blanks. Example: c/o First National Bank. Left justify information and fill unused positions with blanks.
95-134	Payer Address	40	Required . Enter the payer's address. The street address should include the number, street, apartment, suite number, or P.O. Box if mail is not delivered to a street address. Left justify information and fill unused positions with blanks.
135-174	Payer City	40	Required . Enter the payer's city, town, or post office. Left justify information and fill unused positions with blanks.
175-176	Payer State	2	Required. Enter the payer's valid U.S. Postal Service state abbreviation. Refer to Part A. Sec. 13, Table 2, State & U.S. Territory Abbreviations.

Record Layout for Extension of Time (continued)

Field Position	Field Title	Length	General Field Description																																																			
177-185	Payer ZIP Code	9	Required . Enter the payer's ZIP Code. If using a five-digit ZIP Code, left justify the information and fill unused positions with blanks. Numeric characters only.																																																			
Document Indicator (See Note)		1	Required. From the table below document code that indicates the extension of time is being required.	he form for which an																																																		
			Document	Code																																																		
			1097-BTC, 1098, 1098-C, 1098-E, 1098-F, 1098-T, 1098-Q, 1099-A, 1099-B, 1099-C, 1099-CAP, 1099-DIV, 1099-G, 1099-INT, 1099-K, 1099-LTC, 1099-LS, 1099-MISC not reporting NEC (Box 7 is not checked), 1099-OID, 1099-PATR, 1099-Q, 1099-R,1099-S, 1099-SA, 1099-SB, 3921, 3922, or W-2G	2																																																		
																									5498	3																												
			8027	5																																																		
			5498-SA	6																																																		
			5498-ESA	7																																																		
																																																					1095-B	8
			Note 1: Do not enter any other separate record for each docur requesting an extension for For for the same payer, submit one field and another record with "3 requesting an extension for For MISC for the same payer, submit this field. Note 2: Extension requests for NEC in Box 7 are non-automat submitted on paper Form 8809	ment. For example, when rm 1099-INT and Form 5498 e record with "2" coded in this 8" coded in this field. When rm 1099-DIV and Form 1099-mit one record with "2" coded r Form 1099-MISC reporting ic extensions and must be																																																		

Record Layout for Extension of Time (continued)

Field Position	Field Title	Length	General Field Description
187	Foreign Entity Indicator	1	Enter "X" if the payer is a foreign entity.
188-198	Blank	11	Enter blanks.
199-200	Blank	2	Enter blanks or carriage return/line feed (CR/LF) characters.

Extension of Time Record Layout

Transmitter Control Code	Payer TIN	Payer Name	Second Payer Name	Payer Address	Payer City
1-5	6-14	15-54	55-94	95-134	135-174
Payer State	Payer ZIP Code	Document Indicator	Foreign Entity Indicator	Blank	Blank or CR/LF
175-176	177-185	186	187	188-198	199-200

Part E. Exhibits




Exhibit 1 Name Control

The "B" record includes a field in the payee records titled, "Name Control" in which the first four characters of the payee's last name are to be entered by the filer. If filers are unable to determine the first four characters of the last name, the Name Control Field may be left blank.

It is important to submit the "B" record with an accurate Name Control as it facilitates the identification of the payee within the IRS programs. The guidelines below are broken into organization type.

Individuals

A name control for an individual is generally the first four characters of the last name on the information return.

- The name control consists of four alpha and/or numeric characters.
- The hyphen (-) or a blank space are the only special characters allowed in the name control. These characters cannot be in the first position of the name control.
- The name control can have less, but no more than four characters. Blanks may be present only as the last three positions of the name control.
- If an individual has a hyphenated last name, the name control is the first four characters from the first of the two last names.
- For joint returns, regardless of whether the payees use the same or different last names, the name control is the first four characters of the primary payee's last name.

Examples - Individuals

=xampies marriadais		
Name	Name Control	
Ralph <u>Teak</u>	TEAK	
Dorothy Willow	WILL	
Joe <u>McCe</u> dar	MCCE	
Brandy <u>Ceda</u> r-Hawthorn	CEDA	
Victoria Windsor-Maple	WIND	
Joseph <u>Ash</u> & Linda Birch	ASH	
Edward & Joan <u>Mapl</u> e	MAPL	

Sole Proprietor

- A sole proprietor must always use his/her individual name as the legal name of the business for IRS purposes.
- The name control consists of four alpha and/or numeric characters.
- The name control can have less, but no more than four characters.
- The hyphen (-) or a blank space are the only special characters allowed in the name control. These characters cannot be in the first position of the name control.
- When the taxpayer has a true name and a trade name, the name control is the first four characters of the individual's last name.
- When an individual's two last names are hyphenated, the name control is the first four characters of the first last name.

Examples – Sole Proprietor

Name	Name Control	Comment	
Arthur P. Aspen Trade Name: Sunshine Restaurant	ASPE	The name control for a sole proprietor's name is the first four significant characters of the last name.	
Maiden Name: Jane Smith Married Name: Jane Smith Jones	JONE	When two last names are used but are not hyphenated, the name control is the first four characters of the second	
Jane Smith-Jones	SMIT	last name.	
Elena de la Rosa	DELA	The Spanish phrases "de", "De", "del", and "de la" are part of the name control.	
Juan Garza Morales	GARZ	For Spanish names, when an individual has two last names, the name control is the first four characters of the first last name.	
Maria Lopez Moreno	LOPE		
Sunny Ming Lo	LO	For last names that have only two letters the last two spaces will be "blank." Blanks may be present only as the last three positions of the name control.	
Kim Van Nguyen	NGUY	Vietnamese names will often have a middle name of Van (male) or Thi (female).	

Partnerships

The name control for a partnership will usually result in the following order of selection:

- 1. For businesses "doing business as" (dba) or with a trade name, use the first four characters of the dba or trade name.
- 2. If there is no business or trade name, use the first four characters of the partnership name (even if it is an individual's name, such as in a law firm partnership).
- 3. Online receipt of EINs generates separate rules for the name control of partnerships.
- 4. Whether received online or via paper, if the first word is "The," disregard it unless it is followed by only one other word.
- 5. If the EIN was assigned online (the EIN will begin with one of the following two digits: 20, 26, 27, or 45), then the name control for a partnership is developed using the first four characters of the primary name line.
- 6. If the first two digits of the EIN are other than 20, 26, 27, or 45, the name control for a partnership results from the trade or business name of the partnership. If there is no trade or business name, a name control results from the first four letters of a partnership name. In the case of a list of partners followed by the word partnership or an abbreviation thereof, use the last name of the first partner on the original Form SS-4, Application for Employer Identification Number.

Examples – Partnerships

Name	Name Control
Rosie's Restaurant	ROSI
Burgandy_Olive & Cobalt_Ptrs	BURG
The Hemlock	THEH
John Willow and James Oak Partnership (EIN assigned online)	JOHN
A.S. Green_(The) Oak Tree	OAKT
K.L. Black & O. H. Brown	BLAC
Bob Orange and Carol Black_ et al. Prs. Dba The Merry Go Round	MERR

Corporations

The name control for a corporation is the first four significant characters of the corporate name.

Examples – Corporations

Name	Name Control	Comment
The Meadowlark Company	MEAD	Omit the word "The" when followed by more than one word.
The Flamingo	THEF	Include the word "The" in the name control when followed by only one word.
George Giraffe PSC	GEOR	Corporate name control rules apply if an individual name contains the abbreviations PC (Professional Corporation), SC (Small Corporation), PA (Professional Association), PS (Professional Service), or PSC (Personal Service Corporation).
Kathryn Canary Memorial Foundation	KATH	When the organization name contains the words "Fund" or "Foundation", corporate name control rules apply.
Barbara J. Zinnia ZZ Grain	ZZGR	When an individual name and a corporate name appear, the name control is the first four characters of the corporation name.

Estates, Trusts, and Fiduciaries

The name control for estates is the first four characters of the last name of the decedent. The last name of the decedent must have the word "Estate" after the first four characters in the primary name line.

The name control for trusts and fiduciaries results in the following:

- 1. Name controls for individual trusts are created from the first four characters of the individual's last name.
- 2. For corporations set up as trusts, use the first four characters of the corporate name.
- 3. There are separate rules for the name control of trusts, depending on whether the EIN is an online assignment.
- 4. If the EIN is assigned online (the EIN will begin with one of the following two digits: 20, 26, 27, or 45), then the name control is developed using the first four characters of the first name on the primary name line.
 Note: The online EIN application will begin assigning the first two digits of 46 and 47 in the future.
 Ignore leading phrases such as "Trust for" or "Irrevocable Trust."
- 5. If the first two digits of the EIN are other than 20, 26, 27, or 45, (46 and 47, in the future) then the name control for a trust or fiduciary account results from the name of the person in whose name the trust or fiduciary account is established.

Examples - Estates, Trusts, and Fiduciaries

Name	Name Control
Howard J. Smith Dec'd Howard J Smith, Estate	SMIT
Howard J. Smith Dec'd Howard J Smith, Estate (EIN assigned online)	HOWA
Michael T Azalea Revocable Trust Michael T Azalea Rvoc Tr	AZAL
Sunflower Company Employee Benefit Trust Sunflower Company Employee Benefit Trust	SUNF
Jonathan Periwinkle Memory Church Irrevocable Trust (EIN assigned online)	PERI
Trust for the benefit of Bob Jones (EIN assigned online)	BOBJ
Trust for the benefit of Bob Jones	JONE

Other Organizations

Compliance with the following will facilitate the computer programs in identifying the correct name control:

- 1. The only organization, which you will always abbreviate, is Parent Teachers Association (PTA). The name control will be "PTA" plus the first letter of the name of the state in which the PTA is located.
- 2. The name control for a local or post number is the first four characters of the national title.
- 3. Use the name control of the national organization name if there is a Group Exemption Number (GEN).
- 4. For churches and their subordinates (for example nursing homes, hospitals), the name control consists of the first four characters of the legal name of the church or subordinate.
- 5. If the organization's name indicates a political organization, use the individual's name as the name control.
- 6. The words Kabushiki Kaisha or Gaisha are the Japanese translation of the words "stock company" or "corporation." Therefore, if these words appear in a name line, these words would move to the end of the name where the word corporation" would normally appear.

Examples - Other Organizations

Name	Name Control
Parent Teachers Association Congress of Georgia	PTAG
Church of All	CHUR
Committee to Elect Patrick Dole:	PATR
Green Door Kabushik Kaisha	GREE

Exhibit 2 Publication 1220 Tax Year 2019 Revision Updates

Date	Location	Update
10/29/2019	1099-G Payee B Record Field Position 544 Second TIN Notice (Optional)	General Field Description - removed the word 'Required.'
3/16/2020	Part A Sec. 12 .02 Participation in CF/SF Program Page 24	Revised to state: State Coordinators need to contact their IRS Government Liaison to request a state be added or deleted to the CF/SF program. Requests must be submitted by January 1st and the request will be implemented the following tax year. For example: To be added or deleted to the CF/SF program for tax year 2020, the request would need to be submitted by January 1, 2020.
3/16/2020	Part B Sec 1 .04 Revise Current TCC Information Page 32	Revised to state: If your business has been assigned a new EIN, you are required to submit a Fill-in Form 4419 on the FIRE System at https://fire.irs.gov/ for assignment of a new TCC.
3/16/2020	Part B Sec 5 .02 FIRE System Internet Security Technical Standards Page 38	Removed Internet Security Standards TLS 1.1 and TDES 168-bit (FIPS-46-3)
3/16/2020	Part B. Data Communication Page 38 and 40	Removed all references on externals closing bad files. This option will be removed from the FIRE System in April, 2020.

