# Voya Index Solution 2055 Portfolio - Initial Class

Category Target-Date 2055

## **Investment Objective & Strategy**

#### From the investment's prospectus

The investment seeks to provide total return consistent with an asset allocation targeted at retirement in approximately 2055

Under normal market conditions, the Portfolio invests at least 80% of its net assets (plus borrowings for investment purposes) in a combination of underlying funds which are passively managed index funds. The underlying funds invest in U.S. stocks, international stocks, U.S. bonds, and other debt instruments and the Portfolio uses an asset allocation strategy designed for investors expecting to retire around the year 2055.

Past name(s) : ING Index Solution 2055 Portfolio I.

## Volatility and Risk



#### **Principal Risks**

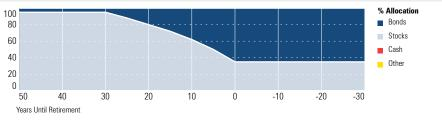
Credit and Counterparty, Extension, Inflation/Deflation, Inflation-Protected Securities, Prepayment (Call), Currency, Emerging Markets, Foreign Securities, Loss of Money, Not FDIC Insured, Country or Region, Capitalization, Growth Investing, Value Investing, Index Correlation/Tracking Error, Issuer, Interest Rate, Market/Market Volatility, Bank Loans, Commodity, Equity Securities, High-Yield Securities, Industry and Sector Investing, Restricted/Illiquid Securities, Underlying Fund/Fund of Funds, Derivatives, Cash Drag, China Region, Conflict of Interest, Credit Default Swaps, Management, Target Date, Real Estate/REIT Sector

### Important Information

## Morningstar Investment Profiles must be accompanied by Morningstar Disclosure and Glossary.

Funds or their affiliates may pay compensation to  $\mathsf{Voya} \ensuremath{\mathbb{R}}$ affiliates offering a fund. Such compensation may be paid out of distribution, service and/or 12b-1 fees that are deducted from the fund's assets, and/or may be paid directly by the fund's affiliates. Any fees deducted from fund assets are discussed in the fund's prospectus and disclosed in the fund fact sheet. Because these fees are paid on an on-going basis over time these fees will increase the cost of your investment and may cost you more than paying other types of sales charges. If offered through a retirement program, additional fees and expenses may be charged under that program. NOT A DEPOSIT. NOT FDIC INSURED. NOT INSURED BY ANY FEDERAL GOVERNMENT AGENCY. NOT GUARANTEED BY THE INSTITUTION. MAY GO DOWN IN VALUE.





65.6

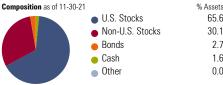
30.1

27

1.6

0.0

## **Portfolio Analysis**

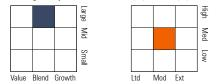


Top 5 Holdings as of 11-30-2	1		% Assets				
Voya US Stock Index P2 Voya International Index P2 Voya Emerging Markets Index P2							
				Voya Russell Small Cap Index P2 Voya Russell Mid Cap Index P2			7.83
							4.94
Credit Analysis: % Bonds as	s of 09	I-30-21					
AAA	50	BB	0				
AA	4	В	0				
A	22	Below B	0				
BBB	24	Not Rated	0				
Operations							
Gross Prosp Exp Ratio		0.54% of fund assets					
Net Prosp Exp Ratio		0.39% of fund assets					
Management Fee		0.20%					
12b-1 Fee		_					
Other Fee		0.02%					
Miscellaneous Fee(s)		0.32%					
Fund Inception Date		03-08-10					
Total Fund Assets (\$mil)		621.7					
Annual Turnover Ratio %		29.00					
Fund Family Name		Voya					

#### Notes

There is no guarantee that any investment option will achieve its stated objective. Principal value fluctuates and there is no guarantee of value at any time, including the target date. The "target date" is the approximate date when an investor plans to start withdrawing their money. When their target date is reached, they may have more or less than the original amount invested. For each target date Portfolio, until the day prior to its Target Date, the Portfolio will seek to provide total returns consistent with an asset allocation targeted for an investor who is retiring in approximately each Portfolio's designation target year. On the Target Date, the Portfolio will seek to provide a combination of total return and stability of principal. The Portfolio's Management Fee structure is a "bifurcated fee" structure as follows: an annual rate of 0.20% of the Portfolio's average daily net assets invested in Underlying Funds within the Voya family of funds, and 0.40% of the Portfolio's average daily net assets invested in direct investments. Total Annual Portfolio Operating Expenses may be higher than the Portfolio's ratio of expenses to average net assets shown in the Portfolio's Financial Highlights, which reflects the operating expenses of the Portfolio and does not include Acquired Fund Fees and Expenses. The adviser is contractually obligated to limit expenses to 0.39% for Class I shares through May 1, 2022. The limitation does not extend to interest, taxes, investment-related costs, leverage expenses and extraordinary expenses. Termination or modification of this obligation requires approval by the Portfolio's board.

Morningstar Style Box™ as of 11-30-21(EQ) ; 09-30-21(F-I) .arge



Morningstar Super Sectors as of 11-30-21	% Fund
🕑 Cyclical	34.59
V Sensitive	43.83
→ Defensive	21.59

Morningstar F-I Se	ectors as of 11-30-21		% Fund
🕫 Governmen	t		29.05
🗿 Corporate			17.14
6 Securitized			16.95
🔁 Municipal			0.60
😳 Cash/Cash I	Equivalents		36.25
🗅 Other			0.00
Waiver Data	Type	Exp. Date	%

Contractual

Expense Ratio Portfolio Manager(s)

Paul Zemsky, CFA. Since 2010.

Advisor

Halvard Kvaale, Since 2012.

Voya Investments, LLC Subadvisor Voya Investment Management Co. LLC

05-01-22

0.15

©2022 Morningstar, Inc., Morningstar Investment Profiles 1or 312-696-6000. All rights reserved. The information contained herein: (1) is proprietary to Morningstar and/or its content providers; (2) may not be copied or distributed and (3) is not warranted to be accurate, complete or timely. Neither Morninostar nor its content providers are responsible for any damages or losses arising from any use of information. Past performance is no guarantee of future performance. Visit our investment website at www.morningstar.com.

M RNINGSTAR'

13.1161-421 (01/22) CN1943339 1223



Release Dat 12-31-21