## Vanguard® Target Retirement 2020 Fund - Investor Shares

Release Date

12-31-19

Category Target-Date 2020

## **Investment Objective & Strategy**

#### From the investment's prospectus

The investment seeks to provide capital appreciation and current income consistent with its current asset allocation.

The fund invests in other Vanguard mutual funds according to an asset allocation strategy designed for investors planning to retire and leave the workforce in or within a few years of 2020 (the target year). The fund's asset allocation will become more conservative over time, meaning that the percentage of assets allocated to stocks will decrease while the percentage of assets allocated to bonds and other fixed income investments will increase.



#### **Principal Risks**

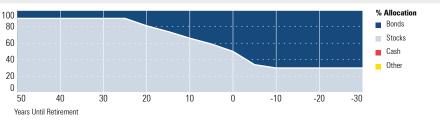
Hedging Strategies, Credit and Counterparty, Prepayment (Call), Currency, Loss of Money, Not FDIC Insured, Country or Region, Income, Interest Rate, Market/Market Volatility, Equity Securities, Fixed-Income Securities, Management, Target Date

#### Important Information

## Morningstar Investment Profiles must be accompanied by Morningstar Disclosure and Glossary.

Funds or their affiliates may pay compensation to Voya® affiliates offering a fund. Such compensation may be paid out of distribution, service and/or 12b-1 fees that are deducted from the fund's assets, and/or may be paid directly by the fund's affiliates. Any fees deducted from fund assets are discussed in the fund's prospectus and disclosed in the fund fact sheet. Because these fees are paid on an on-going basis, over time these fees will increase the cost of your investment and may cost you more than paying other types of sales charges. If offered through a retirement program, additional fees and expenses may be charged under that program. NOT A DEPOSIT. NOT FDIC INSURED. NOT INSURED BY ANY FEDERAL GOVERNMENT AGENCY. NOT GUARANTEED BY THE INSTITUTION. MAY GO DOWN IN VALUE.

#### **Allocation of Stocks and Bonds**



30.1

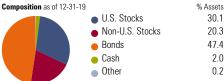
20.3

47.4

2.0

0.2

## **Portfolio Analysis**




Top 5 Holdings as	% Assets		
Vanguard Total S	30.45		
Vanguard Total B	29.16 20.57		
Vanguard Total I			
Vanguard Total I	12.37		
Vanguard Shrt-T	7.45		
Credit Analysis: %	Bonds as of 11-3	80-19	
AAA	59	BB	0
AA	9	В	0
A	13	Below B	0
BBB	18	Not Rated	0
Anerations			

## Operations

Gross Prosp Exp Ratio	0.13% of fund assets	
Net Prosp Exp Ratio	0.13% of fund assets	
Management Fee	0.00%	
12b-1 Fee	_	
Other Fee	_	
Miscellaneous Fee(s)	0.13%	
Fund Inception Date	06-07-06	
Total Fund Assets (\$mil)	33,719.1	
Annual Turnover Ratio %	13.00	
Fund Family Name	Vanguard	

#### Notes

# Morningstar Style Box™ as of 12-31-19(EQ) ; 11-30-19(F-I) -arge



Morningstar Super Sectors as of 12-31-19	% Fund
🕑 Cyclical	36.49
V Sensitive	40.29
→ Defensive	23.21

Morningstar F-I Sectors as of 12-31-19	% Fund
📆 Government	61.45
🗿 Corporate	18.84
🔂 Securitized	15.29
🔁 Municipal	0.36
😅 Cash/Cash Equivalents	4.06
🗈 Other	0.00

Waiver Data Туре

### Portfolio Manager(s)

William Coleman, CFA. Since 2013. Walter Nejman. Since 2013.

Advisor Subadvisor Exp. Date

0/

©2020 Morningstar, Inc., Morningstar Investment Profiles 🐃 312-696-6000. All rights reserved. The information contained herein: (1) is proprietary to Morningstar and/or its content providers; (2) may not be copied or distributed and (3) is not warranted to be accurate, complete or timely. Neither Morningstar nor its content providers are responsible for any damages or losses arising from any use of information. Past performance is no guarantee of future performance. Visit our investment website at www.morningstar.com.

Vanguard Group Inc