HANDMADE

OCTOBER 2014

COLD PROCESS
HARVEST MOON SOAP

SEASONAL, FESTIVE & FUN!!

THIS MONTH'S INSPIRATION:

WARM VANILLA CLASSIC OATMEAL HARVEST MOON

FALL FRAGRANCES
AUTUMN & HARVEST SCENTS




FEATURED ARTICLE:

DOES YOUR BUSINESS STILL CULTIVATE YOUR PASSIONS?

IN THIS ISSUE:

DIY Soap, Bath & Body Recipes, Business Articles, Sale Calendar, Coupons & More



COVER FEATURE | Harvest Moon Cold Process Soap

This beautiful soap loaf was inspired by the changing seasons and the full harvest moon. The colors are fun for Halloween! Read on Pg. 18

ON THE COVER

- 4 Warm Vanilla
- 10 Classic Oatmeal
- **16** Harvest Moon
- **18** Harvest Moon Cold Process
- **27** Does Your Business Still Cultivate Your Passions?

IN EVERY ISSUE

22 Featured Product Picks



- **32** Featured Q&A, Contest Winners
- **70** WSP Sale Calendar & Monthly Coupons
- **72** Recent Issues

RFCIPFS

www.wholesalesuppliesplus.com

- **6** Vanilla Salt Scrub Cubes
- 7 Vanilla Verhena Bubble Bath
- **8** Vanilla Moisturizing Lotion Bars
- **9** French Vanilla Cold Process Soap
- **12** Oatmeal & Honey Bath Fizzies
- **13** Oatmeal & Aloe Lotion
- **14** Oatmeal, Milk & Honey Cold Process Soap
- **15** Goatmilk & Oatmeal Castile Soap
- **18** Harvest Moon Cold Process Soap
- **19** Moonlight Glow Foaming Hand Wash
- **20** Harvest Pumpkin Lager Soap
- **21** Whipped Pumpkin Butter


Pg. 19



FEATURED RECIPE | Harvest Pumpkin Lager Soap

This fun harvest soap has hints of vanilla. The color will change and darken over time. It makes a great unisex bar soap for your product line. Read on Pg. 19

HANDMADE MAGAZINE | VOLUME 26



FEATURE ARTICLE | She Tweeted What?!

Intriguing article about how celebrity trends have an affect on the handmade soap and bath and body industry. Read on Pg. 28

FFATURED TRENDS

- **23** Fall Fragrances: Autumn & Harvest Scents
- A Splash Of Gold
- Cranberry, Pumpkin Spice, Apple & Orchard



TREND WATCH Pumpkin Spice - Page 31

ARTICLES

- 24 She Tweeted What?! Bv: Catherine McGinnis
- **25** Are You A Serial Quitter? Here's How To Get Things Done By: Marla Tabaka




FEATURED ARTICLE

Vanilla: Not So Plain Jane Page 26

- Vanilla: Not So Plain Jane Bv: Alison Kontur
- 27 Does Your Business Still Work To **Cultivate Your Passions?** By: Stephanie Taylor Christenson

Managing Overhead Expense 28

By: Geoffrey Michael



autumn product line. See this trend on Pg. 30

Published By: Burning River Books | Disclaimer: All attempts are made to provide accurate, truthful information in the educational articles, recipes and other information provided within this publication. However, the publisher and editors of Handmade assume no responsibility for injuries or loss incurred by anyone utilizing the information within this publication.

Copyright® 2014 by Handmade of Burning River Books All Rights Reserved. Material may not be reproduced in whole or in part without written permission. For reprints of this publication, contact: Wholesale Supplies Plus, Inc 10035 Broadview Road. Broadview Heights, OH 44147 Toll Free: (800) 359-0944 | Local OH / International: (440) 526-6556 Fax: (440)526-6597 | Email: Contact@wholesalesuppliesplus.com



TREND: Warm Vanilla INSPIRED BY: Classic Comfort Scents

Vanilla is an all-time favorite fragrance for many. You can't go wrong with this sweet classic! Something about the changing seasons makes us long for the comforts of home. Why not introduce some of these old and new recipes into your product line? Make them as hostess gifts for Thanksgiving parties or use them in your home to warm up the season. Vanilla is always a classic scent that you can include in your product line all year round, and even more so during the fall and winter holiday season.



Crafter's Choice™ carries almost 400 different vanilla fragrance oils and blends.

WE SPOTTED THIS TRENDVANILLA PRODUCTS IN RETAIL

Vanilla products are always popular in retail.



Elucx Lavender & Vanilla Body Scrub urbanoutfitters.com



White Nail Polish RGB - needsupply.com



Vanilla Creme Brule Lip Butter crabtree-evelyn.com

RECIPES FOR THIS TREND VANILLA RECIPES IN THIS ISSUE

Perfect additions to your standard product line.



Vanilla Salt Scrub Cubes *Pg.* 6



Vanilla Verbena Bubble Bath *Pg. 7*



Vanilla Moisturizing Lotion Bars *Pg. 8*











WARM VANILLA FEATURED INGREDIENTS:

- A. Crafters Choice™ Vanilla Verbena* Fragrance Oil 650
- B. Our Best Sugar Scrub Kit Vanilla
- C. Organza Bag Ivory (6.5" x 5")
- D. Crafters Choice™ Warm Vanilla Sugar* Fragrance Oil 310
- E. Vanilla Color Stabilizer CP Soap
- F. Vanilla Mint Lip Balm Kit
- G. Vanilla Musk Fragrance Oil 773
- H. Yogurt Powder
- I. White Granulated Sugar
- J. White Box (4" x 3" x 2.5")











BATH AND BODY RECIPE:

VANILLA SALT SCRUB CUBES

These single-use cubes of Vanilla Almond Salt Scrubs are perfect for the shower or bath. The soap creates a creamy lather while the salt gently exfoliates leaving the skin silky smooth.

Project Level: Easy Estimated Time: 1/2 Hour Yields: Approx. 48 Cubes



WHAT YOU NEED:

- 16 Ounce(s) Premium Ultra White MP Soap Base
- 16 Ounce(s) Foaming Bath Whip
- 32 Ounce(s) European Spa Salt Medium Grain
- 2 Ounce(s) Vanilla Almond Fragrance Oil 624
- 1 Teaspoon(s) Brown Sparkle Mica Powder
- 1 Piece(s) Brownie Bite (24 Mini Squares) Silicone Mold
- 8 Piece(s) Organza Bag Gold (6.5" x 5")
- Natural Raffia
- Large Mixing Bowls 3
- Large Mixing Spoons
- Cookie Sheet
- Scale Digital Display (Professional)
- Microwave
- Straight Soap Cutter

DIRECTIONS:

- 1. NOTE: If you are making these products for sale, good manufacturing practices recommend you wear a hairnet, gloves and a mask. We also recommend a clean apron.
- 2. Weigh out 16oz. of your soap and cut them into small pieces. Place them in a microwavable bowl and melt in 30 second intervals until melted.
- 3. Weigh out 16oz. of Foaming Bath Whip and place into the melted soap. Place in the microwave for an additional 20 seconds. Stir until completely melted and smooth.
- 4. Weigh out 32 oz. of the European Spa Salts, add into the soap mixture and blend with large mixing spoon.
- Add Brown Sparkle Mica Powder until desired color is achieved.
- 6. Add 2oz. of the Vanilla Almond* FO 624 and mix through.
- 7. Start scooping the mixture into the Brownie Bite mold with a spoon and pack it down in the mold.
- 8. You will have enough to fill two of the Brownie Bite Molds. Cover remaining mixture with plastic wrap until ready to use.
- 9. Let them dry for 1-2 hrs. then unmold them and place them on a cookie sheet to finish setting.
- 10. If mixture starts to harden you can place in the microwave for another 15 seconds.
- 11. Repeat step 7.
- 12. Allow scrubs to air dry for 24 -48 hrs.
- 13. To package we recommend wrapping each individual cube with plastic wrap. Place 6 cubes in an organza bag.

INCI INGREDIENT LABEL:

Spa Salts, Propylene Glycol, Sorbitol, Glycerin, Sodium Laureth Sulfate, Sodium Stearate, Sodium Myristate, Sodium Cocoyl Isethionate, Water, Disodium Lauryl sulfosuccinate, Stearic Acid, Sodium Chloride, Diazolidinyl Urea (and) Iodopropynyl Butylcarbamate, Tetrasodium EDTA, Triethanolamine, Titanium Dioxide, Fragrance, Mica (and) Iron Oxides

Handmade Magazine is not responsible for the products you create from our supplies. You alone are responsible for product and recipe testing to ensure compatibility and safety.



FRAGRANCE HIGHLIGHT: VANILLA ALMOND 624

A comforting blend of nutty almond with warm vanilla and cinnamon notes.

"Awesome scent! Love this smell for my hand scrubbies and lotions. A simple smell that almost anyone will love."



👉 👚 Customer Review - Tarin 6/9/14

BATH & BODY RECIPE:

VANILLA VERBENA BUBBLE BATH

Enjoy a relaxing bubble bath with soft notes of Vanilla and Verbena. This bubble bath produces big "Hollywood" style bubbles for a calming experience. Pamper yourself like a queen!

Project Level: Easy Estimated Time: 1/2 Hour Yields: 2 - 16oz Bottles

WHAT YOU NEED:

- 32 Ounce(s) Bubble Bath Clear
- 4 Tablespoon(s) Lathanol LAL Powder aka: SLSa
- 3 Ounce(s) Bubble Up
- 1.5 Ounce(s) Bubble Wash Pearlizer
- 15 ml(s) Vanilla Verbena* Fragrance Oil 650
- 2 Piece(s) 16 oz Clear Round Bullet Plastic Bottle 24/410
- 2 Piece(s) 24/410 White Smooth Basic Top Cap
- Large Glass Measuring Cup
- Scale Digital Display (Professional)
- Measuring Spoons
- Face Mask (for Lathanol Powder)
- Wire Whisk

DIRECTIONS:

- 1. NOTE: If you are making these products for sale good manufacturing practices recommend you wear a hairnet, gloves and a mask. We also recommend a clean apron.
- 2. Measure 4 Tablespoons of Lathanol Powder and place in large glass measuring cup. *Be sure to wear a face mask Lathanol Powder is an air born product.
- Place glass measuring cup on your digital scale and zero out the scale. Weigh your Bubble Bath, Bubble Up and Bubble Wash Pearlizer in the glass measuring cup while it is on the scale.
- 4. Whisk all ingredients together until completely mixed together.
- 5. Add 15mls fragrance and whisk to mix well.
- 6. Divide the bubble bath between 2 bottles.
- *Because this fragrance contains 7.27% vanilla the bubble bath may darken over time. To prevent any color change you can use the Vanilla Color Stabilizer for Lotions and Washes. See directions on product for proper use.

INCI INGREDIENT LABEL:

Water, Sodium Laureth Sulfate, Sodium Lauryl Sulfate, Cocamide MEA, Sodium Lauryl Sulfoacetate, Cocamidopropyl Betaine, Glycol Distearate, Laureth-10, Methylparaben, Methylchoroisothiazolinone, Methylisothiazolinone, Citric Acid, Sodium Chloride, Fragrance

Handmade Magazine is not responsible for the products you create from our supplies. You alone are responsible for product and recipe testing to ensure compatibility and safety.





FRAGRANCE HIGHLIGHT: VANILLA VERBENA* 650

Bright Verbena, Sicilian Lemon, Orange Zest, Jasmine, Creamy Helitrope, Amber, White Musk, Precious Woods

*Compare our fragrance to Bath & Body Works Vanilla Verbena. Wholesale Supplies Plus is not affiliated or associated with Bath & Body Works, Inc.

"I had a customer that absolutely adored the fragrance that a big name brand store carried under this same name. I bought it on a whim hoping that it would be similar. It's practically identical, and so nice that now I can make her custom products like a hair oil and bar soap that the big name company does not!"



Customer Review - Alisha 9/2013

BATH & BODY RECIPE:

VANILLA MOISTURIZING **LOTION BARS**

Indulge your skin with this soothing lotion bar that will leave your dry skin begging for more.

Project Level: Easy Estimated Time: 1 Hour Yields: 5 Lotion Bars

WHAT YOU NEED:

- 2 Ounce(s) Brazil Nut Butter Blend
- 1.5 Ounce(s) Kokum Butter
- 2 Ounce(s) Beeswax White Pastilles NF
- 1 Teaspoon(s) Tapioca Starch Pure
- 1 ml(s) Vitamin E Natural T-50
- 3.5 ml(s) Warm Vanilla Sugar* Fragrance Oil 310
- 1 Piece(s) Flowers Guest Soap Mold (MW 45)
- 5 Piece(s) 2 oz Silver Shallow Metal Tin Assembled Set
- Metal Pan or Double Boiler
- Stove Top
- Mixing Spoon
- Small Bowls 3

DIRECTIONS:

- 1. If you are making these products for sale good manufacturing practices recommend you wear a hairnet, gloves and a mask. We also recommend a clean apron.
- 2. Measure out 2 oz. Brazil Nut Butter Blend. 1.5 oz. Kokum Butter and 1.5oz Beeswax white pastilles into 3 separate bowls.
- 3. Use medium heat to melt the wax/ butter mixture. Add your waxes to a double boiler or a metal pan for use on the stove - and then add your butters. Stir in until all of the butters and waxes have melted. Once mixture has melted take off heat or turn down heat.
- 4. Add the Jojoba Oil- Golden, Vitamin E T-50 to the wax and butter mixture. Mix well! If mixture should start to cool or thicken, place back on heat source to melt.
- 5. Add 1 teaspoon of Tapioca Starch-Pure. Stir in and make sure all of the clumps are out.
- 6. Add 3.5 ml of Warm Vanilla Sugar fragrance oil 310 and mix in.
- 7. Pour warm liquid into the 5 cavities. Do not fill completely to the top. Place the mold into the freezer for about 20 minutes. Once they have molded, they should pop right out of the mold.
- 8. Place 1 lotion bar into 1 silver metal tin.
- 9. Label product according to FDA regulations.

INCI INGREDIENT LABEL:

Berthorlletia Excelsa Seed Oil (and) Hydrogenated Vegetable Oil, Beeswax, Garcinia Indica Seed Butter, Tapioca Starch, Fragrance, Tocopherol



Handmade Magazine is not responsible for the products you create from our supplies. You alone are responsible for product and recipe testing to ensure compatibility and safetv.

EXCELLENT ADDITION TO YOUR PRODUCT LINE ALL YEAR ROUND:

Vanilla is a popular fragrance for all seasons and it makes a wonderful gift. This little tin fits wonderfully in your purse or in a desk drawer. Wrap it with a red ribbon and share it as a stocking stuffer!



FRAGRANCE OIL HIGHLIGHT: WARM VANILLA SUGAR*

Rich, decadent notes of brown sugar and vanilla nestled with a hint of musk.

*Compare our fragrance to Bath and Body Works, Wholesale Supplies Plus is not affiliated or associated with Bath and Body Works.

"Wonderful! This is always one of my best sellers. Especially in winter. Smells just like BBW."



Customer Review - Susan, 5/2014

COLD PROCESS SOAP RECIPE: FRENCH VANILLA SOAP

This classic french vanilla scented soap combines creamy vanilla with hints of sugar and musk. The addition of lanolin makes this soap not only feel extra luxurious in the bath, but it also makes it a great shaving soap by giving your razor that extra slip for a smooth shave.

Project Level: Advanced

Estimated Time: 4-6 Weeks Cure Time

Yields: 40-44oz of Soap

WHAT YOU NEED:

- 2.1 oz. Crafter's Choice Refined & Deodorized (Ultra White) Cocoa Butter
- 9.5 oz. Crafter's Choice 76° Melt Coconut Oil
- 4.4 oz. Crafter's Choice Refined Sunflower Oil
- 6.5 oz. Crafter's Choice Soybean Oil
- 1.5 oz. Crafter's Choice Apricot Kernel Oil
- 3 oz. Crafter's Choice Castor Oil
- 9 oz. Crafter's Choice Palm Oil
- 1 oz. Crafter's Choice Lanolin Butter
- 12 oz. Distilled Water
- 5 oz. Crafter's Choice Sodium Hydroxide Flakes
- 2 oz. Crafter's Choice French Vanilla Fragrance 639
- 1 Tablespoon Crafter's Choice White Kaolin Clay
- Crafters Choice™ Regular Loaf Silicone Mold 1501

DIRECTIONS:

- 1. Prepare the lye-water by weighing out the water and lye, then pouring the lye into the water, mixing until dissolved. Set aside to cool.
- 2. Weigh out the cocoa butter, coconut, sunflower, soybean, apricot kernel, castor and palm oils, and the lanolin into a stainless steel pot. Heat on the stove over medium heat just until all oils are melted. Remove from heat and allow to cool.
- 3. Once the lye-water and soapmaking oils reach approximately 95°-100°F pour the lye-water into the oils and mix with a stick blender until you reach a light trace.
- 4. Add the fragrance and clay and mix well until fully incorporated.
- 5. Pour the soap into your prepared mold then cover and insulate for 24 hours.
- 6. Unmold the soap and cut into bars, then allow to cure 4-6 weeks before use.



This project and these instructions have been written for someone who has experience making soap and knows the potential dangers due to working with sodium hydroxide. It will not outline safety methods of working with dangerous chemicals, it is simply a soap recipe for advanced soapmakers. Handmade Magazine is not responsible for the products you create from our supplies. You alone are responsible for product and recipe testing to ensure compatibility and safety.



FRAGRANCE OIL HIGHLIGHT: FRENCH VANILLA - 639

A classic, rich and creamy vanilla with subtle hints of pure white sugar and musk.

"Smells just like homemade ice cream!! it was such a delight smelling this one!! I used this with some ground coffee in a CP recipe and it came out wonderfully!!!"





This recipe was formulated and contributed by Rebecca D. Dillon of Rebecca's Soap Delicatessen (http:// www.soapdelicatessen.com) who has been making soap for over a decade and crafting since she was old enough to hold a crayon. In addition to making soap, Rebecca also blogs for Soap Deli News (http://soapdelinews.com) where she shares her other DIY projects, inspirations and fabulous handmade finds with readers.



TREND: Classic Oatmeal

INSPIRED BY: All Time Favorites

Oatmeal is considered a 'super food' because it is abundant in anti-oxidants and whole-grain goodness. Oats and grains are also amazing for your skin! For years, many people have used oatmeal as a natural remedy for acne and other skin irritants. It is said to heal skin and open up pores. It can be used as soothing relief for dryness because it helps to lock in moisture and naturally calm your skin. We recommend trying these creative oatmeal recipes. They are simple and work great in your fall product line.



Try this easy-to-use melt & pour soap base made with real oatmeal.

WE SPOTTED THIS TREND OATMEAL PRODUCTS IN RETAIL

Oatmeal products are always in retail.



Oatmeal & Wheatgerm Triple Milled Soap crabtree-evelyn.com



Organic Oatmeal Facial Scrub formulary55.com



Honey Almond Oatmeal Soap gwenshomemadegifts - etsy.com

RECIPES FOR THIS TREND OATMEAL RECIPES IN THIS ISSUE

Perfect additions to your regular product line.




Oatmeal & Honey Bath Fizzies *Pg. 12*




Oatmeal & Aloe Lotion *Pg. 13*



Oatmeal Milk & Honey CP Pg. 14











E,

CLASSIC OATMEAL FEATURED INGREDIENTS:

- A. Signature Oatmeal MP Soap Base
- B. Oatmeal Rebatch Soap Kit
- C. Oatmeal Colloidal NF
- D. Crafters Choice™ Oat Scrub
- E. Oatmeal Rounded Soap Mold
- F. Oatmeal Scrubby Soap Making Kit
- G. Oatmeal Stout Fragrance Oil 627
- H. Oatmeal, Milk & Honey Fragrance
- I. Bentonite Clay
- J. Oat Scrub Chopped Oats











BATH & BODY RECIPE:

OATMEAL & HONEY BATH FIZZIES

A decadent aroma of Oatmeal and Honey will leave your skin rejuvenated and replenished after a luxurious soak.

Project Level: Moderate Estimated Time: 1 Hour Yields: 24 - 1oz Bath Fizzies

WHAT YOU NEED:

- 12 Ounce(s) Citric Acid Powder
- 24 Ounce(s) Baking Soda (Sodium Bicarbonate)
- 1 Ounce(s) Yogurt Powder
- 6 Ounce(s) Soy Butter Blend
- 3 Ounce(s) White Kaolin Clay
- .5 Ounce(s) Oatmeal n' Honey Fragrance Oil 660
- 2 Ounce(s) Oat Scrub
- 6 Ounce(s) Signature Honey MP Soap Base (2 lb. Tray)
- 2 Piece(s) Muffin (Petite) Silicone Mold
- 1 Piece(s) Beaker Natural Polypropylene
- 6 Piece(s) Premium Crystal Cello Bags (3.5" x 2" x 7.5")
- Natural Raffia
- Large Mixing Bowl
- Measuring Cups and Spoons
- Wire Whisk
- Digital Scale (to weigh ingredients)
- Cookie Sheet
- Sifter
- Microwave
- 1 Piece(s) Droppers Plastic
- Blender/Food Processor

DIRECTIONS:

- NOTE: If you are making these products for sale, good manufacturing practices recommend you wear a hairnet, gloves and a mask. We also recommend a clean apron.
- 2. Set mold on a cookie sheet for stability. This will also allow for an easier clean up. Set aside until ready to use.
- Measure the baking soda, citric acid, clay and yogurt powder. Place into mixing bowl and mix well. If you find these have clumps, a sifter will allow you to break up the clumps and better blend the ingredients.
- 4. Melt the Soy butter and add that to the dry mixture and drizzle it around.
- 5. Using a plastic dropper, add 19 ml or 0.5 oz. fragrance oil by drizzling into different locations of the mixture. Do not pour all of fragrance into one location of the bowl.
- 6. Using a whisk or fork, mix well by breaking up lumps of fragrance oil.
- Once the mixture is moist enough to stick together, press a few tablespoons of the mix into the mold cavity. Press firmly. Fill the cavities of both soap molds with the mixture.
- 8. These bath fizzies are softer so we recommend letting them sit for 24 hours before unmolding.



- 9. Once you have unmolded your bath fizzies, set them on a cookie sheet.
- 10. Place 1/2 cup of oat scrub into a blender and quickly chop for 5-10 seconds. You do not want to turn the scrub into a powder but you do want it to be a finer texture.
- 11. Melt 6 ounces of Honey Melt and Pour.
- 12. Sprinkle the Oat Scrub across the top of each fizzie.
- 13. Drizzle the Honey MP Soap across the top of each fizzie over the oat scrub. Allow MP Soap to dry.
- 14. After the soap has set up over the oatmeal, package your bath fizzies.
- 15. We recommend using a 3.5 x 5 Crystal Cello Bag. Lay the bag on a table with the opening on the side. Place a plain white 3 x 5 index card into the bag. Lay 4 bath fizzies on the top of the index card (trim card if it is too large). Fold over extra and tape to the back. Tie with raffia to finish it off.

INCI INGREDIENT LABEL:

Sodium Bicarbonate, Citric Acid, Hydrogenated Soybean Oil, Propylene Glycol, Sorbitol, Water, Sodium Stearate, Sodium Laureth Sulfate, Sodium Myristate, Honey, Sodium Laurate, Kaolin, Avena Sativa (Oat) Kernel Meal, Yogurt Powder, Fragrance

Handmade Magazine is not responsible for the products you create from our supplies. You alone are responsible for product and recipe testing to ensure compatibility and safety.

BATH & BODY RECIPE:

OATMEAL & ALOE LOTION

This lotion is packed full of skin-nourishing ingredients. The colloidal oatmeal and aloe butter helps moisturize and soothe the skin. This will leave your skin silky smooth without any greasy feel.

Project Level: Easy Estimated Time: 1/2 Yields: 8 - 8oz. Bottles

WHAT YOU NEED:

- 50 Ounce(s) Water
- 5 Ounce(s) Aloe Butter Blend
- 2 Ounce(s) Grape Seed Oil
- 2 Ounce(s) Babassu Oil
- 2.56 Ounce(s) Stearic Acid
- 3.5 Ounce(s) Emulsifying Wax Traditional
- 2 Ounce(s) Cyclomethicone NF (Sprayable Silky Perfume)
- 1 Ounce(s) Oatmeal Colloidal NF
- 2 Ounce(s) Caramel Woods Fragrance Oil 499
- .5 Ounce(s) Vitamin E Natural T-50
- .70 Ounce(s) Optiphen Plus
- 8 Piece(s) 8 oz Clear Cosmo Oval Plastic Bottle 24/410
- 8 Piece(s) 24/410 Black Smooth Disc Top Cap
- Large Glass Mixing Bowl
- Microwave
- Scale Digital Display (Professional)
- Spatula
- Stick Blender or Hand Mixer
- Thermometer
- Mixing Spoon
- Food Processor

DIRECTIONS:

- NOTE: If you are making these products for sale, good manufacturing practices recommend you wear a hairnet, gloves and a mask. We also recommend a clean apron.
- 2. In a large gass mixing bowl, add 50 ounces of water.
- 3. Measure and add to water the Stearic Acid and Emulsifying Wax.
- Place bowl in microwave and heat until stearic and wax is completely melted. This could take between 3-5 minutes or longer depending on wattage of your microwave. Waxes must be completely melted for lotion to emulsify properly.
- 5. Stir water/wax mixture once completely melted in.
- To water mixture, add in Aloe Butter, Grapeseed Oil and Babassu Oil. Gently stir to allow butter to soften and melt.
- 7. Using a stick blender or hand mixer, begin to blend ingredients. Continue blending until mixture starts to thicken. This may take at least 5 minutes.



- 8. Once mixture starts to thicken, turn off blender.
- 9. Add 2 oz. of Cyclomethicone, 2 oz. of fragrance and .5 oz. of Vitamin E. Continue blending. Product should, again, start to thicken.
- After a minute or two, turn off blender. Check temperature of lotion to be sure it is under 176°F. Add the .70 oz. of Optiphen Plus and the 1 oz. of Colloidal Oatmeal.
- 11. Blend mixture for about 1 minute.
- 12. Cover mixture and let set overnight. Lotion will thicken as it sits.
- 13. Place some lotion into a pastry bag or a large ziploc bag. Cut the tip off and sqeeze lotion into an 8 oz. bottle. Continue until all bottles have been filled. Place caps on and label according to FDA regulations.
- 14. If desired, place lotion into 16 4 oz. bottles.
- 15. NOTE: This fragrance contains 6% vanilla. Lotion will darken gradually overtime due to this natural occurence. If desired, the fragrance can be mixed with Vanilla Color Stabilizer for Lotions and Washes to help prevent this. To the 2 oz. of fragrance, you would add 1 oz. of the stabilizer. Mix well before adding to the lotion.

INCLINGREDIENT LABEL:

Water, Cocos Nucifera (Coconut) Oil, Aloe Barbadensis Leaf Extract, Cetearyl Alcohol (and) Polysorbate 60, Stearic Acid, Vitis Vinifera (Grape) Seed Oil,

Handmade Magazine is not responsible for the products you create from our supplies. You alone are responsible for product and recipe testing to ensure compatibility and safety.

COLD PROCESS SOAP RECIPE:

OATMEAL MILK & HONEY

Oatmeal, Milk & Honey fragrance is the perfect comfort scent for fall and winter. This soap creates moisturizing bubbles while the oatmeal soothes and exfoliates the skin.

Project Level: Advanced Level - Dangerous Chemicals

Estimated Time: 1 Hour Yields: 8 - 1" Slices

WHAT YOU NEED:

- 10.64 Ounce(s) Water
- 3.964 Ounce(s) Sodium Hydroxide Flakes
- 7.84 Ounce(s) Coconut Oil 76° Melt
- 5.6 Ounce(s) Palm Oil
- 3.36 Ounce(s) Olive Oil Pomace
- 7.84 Ounce(s) Sunflower Oil Refined
- 2.24 Ounce(s) Shea Butter Natural
- 1.12 Ounce(s) Castor Oil
- 1.0 Ounce(s) Oatmeal, Milk & Honey Fragrance Oil 105
- 4.0 Ounce(s) Oat Scrub
- Glass Pyrex Bowls 2
- Large Mixing Bowl
- Mixing Utensils
- Safety Equipment (glasses,gloves,long sleeves)
- Scale Digital Display (Professional)
- Stick Blender

DIRECTIONS:

- This project and these instructions have been written for someone who has experience making soap and knows the potential dangers due to working with sodium hydroxide. It will not outline safety methods of working with dangerous chemicals, it is simply a soap recipe for advanced soapmakers
- 2. In separate containers, measure by weight your water and your lye. Gradually stir in small amounts of the lye in the water until the lye is dissolved completely. Set aside in a safe place and allow cooling.
- 3. Place 4 oz. or ½ cup of oat scrub in a food processor. Grind oats until slightly coarse. The oats should not be ground too much so they become powder.
- 4. Measure all of your oils and butters and place in a large bowl. NOTE: This will be the bowl you will stick blend in, so make sure it will be large enough.
- Warm oils in microwave or over low heat until melted. Set aside to cool.
- Check temperatures of the lye water and then of the oil/butter mixture. When both are about the same temperature-approximately 120°F, you are ready to mix them together.
- 7. Place stick blender in the oils and tap it on the bottom of the bowl to "burp" it and release any air bubbles.
- Pour the lye water over the shaft of the stick blender. Carefully blend your oils and lye water until the mixture comes to a very light trace. Take the stick blender out of



the mixture and place it on a safe protected place on the counter. REMEMBER: There is active lye on the blender.

- By hand, using a spatula, add the Oatmeal, Milk & Honey Fragrance Oil. Mix in well.
- 10. Carefully separate the mixture into 2 bowls to add oatmeal. They do not need to be exactly equal parts.
- 11. To one bowl carefully blend in the 4 oz. of oats, saving a small amount to sprinkle on the top. Pour this into the bottom of the loaf mold.
- 12. Pour the remaining soap over the oatmeal soap.
- 13. Using a spoon or spatula, finish off the top of the soap by making peaks or whatever you wish. Sprinkle the remaining oats on top, if desired.
- 14. Carefully insulate the sides of the loaf with towels. After it has set up some, lightly cover the top as well.
- 15. After 24 hours, you can unmold the loaf and cut the soap into 1 inch slices. If the soap seems too soft to remove from mold, let it set in the mold for an additional 24 hours. Allow the soap to cure for 4-6 weeks before using.

INCI INGREDIENT LABEL:

Water, Cocos Nucifera (Coconut) Oil, Elaeis Guineensis (Palm) Oil, Avena Sativa (Oat) Kernel Meal, Sodium Hydroxide, Olea Europaea (Olive) Fruit Oil, Helianthus Annuus (Sunflower) Seed Oil, Butyrospermum Parkii (Shea Butter), Ricinus Communis (Castor) Seed Oil, Fragrance.

This project and these instructions have been written for someone who has experience making soap and knows the potential dangers due to working with sodium hydroxide. It will not outline safety methods of working with dangerous chemicals, it is simply a soap recipe for advanced soapmakers. Handmade Magazine is not responsible for the products you create from our supplies. You alone are responsible for product and recipe testing to ensure compatibility and safety.

COLD PROCESS SOAP RECIPE:

UNSCENTED GOATMILK & OATMEAL CASTILE SOAP

This recipe is soft for sensitive skin. You can share it as a bar soap for babies and people with sensitive skin.

Project Level: Advanced

Estimated Time: Cure 4-6 Weeks

Yields: 40-44oz of Soap

WHAT YOU NFFD:

- 3.6 oz. Distilled Water
- 2.3 oz. Goatmilk
- 28 oz. Crafters Choice Olive Oil Extra Virgin
- 3.6 oz. Sodium Hydroxide
- 1 cup Crafters Choice Oatmeal Colloidal NF

DIRECTIONS:

(This recipe fills a Crafters Choice silicone loaf mold.)

Add room temperature goatmilk to olive oil. Next, add lye to water and stir (this lye water is extra strong since we used part of our liquid phase in the oils as goatmilk, so please be careful!). Let cool to room temperature. At desired temperature for oils and water (between room temperature and 110F recommended), add lye solution to oil/goatmilk and bring to light trace using a stickblender. Put stickblender aside and stir in colloidal oatmeal. (Tip: To prevent lumping of oatmeal, reserve a small amount of traced soap to a bowl, mix in oatmeal and then add back to larger pot.)

Let sit overnight covered with plastic wrap to prevent any soda ash. Release and unmold. Cut into bars. Cure for 4-6 weeks before use.

This project and these instructions have been written for someone who has experience making soap and knows the potential dangers due to working with sodium hydroxide. It will not outline safety methods of working with dangerous chemicals, it is simply a soap recipe for advanced soapmakers. Handmade Magazine is not responsible for the products you create from our supplies. You alone are responsible for product and recipe testing to ensure compatibility and safety.





INGREDIENT HIGHLIGHT: SODIUM HYDROXIDE FLAKES

Our Sodium Hydroxide, sometimes called lye, is food grade. It is commonly used to made high quality, handmade soap. Highest quality produced which makes top quality soap.

"Packaged well! I was very pleased with the safety of the packaging and double sealed with a plastic bag. Chips dissolve quickly."



toustomer Review - Ashley 9/2014



Marla Bosworth is the CEO and President of Back Porch Soap Company in Jackson Hole, Wyoming. Her company retails, wholesales and offers private label bath and body products to resorts, boutiques and upscale stores worldwide. Marla conducts seminars on how to formulate soaps and natural skin care products as well as entrepreneurial classes in New York City, Boston, California and Jackson Hole, Wyoming. www.backporchsoap.com



TREND: Harvest Moon

INSPIRED BY: Autumn Nights
the changing seasons and cold pight

The full harvest moon is a sure sign of the changing seasons and cold nights to come. Low hanging dust in the air can create an array of beautiful colors on these nights. We were inspired by harvest fragrances and the purple tones that can come along with this celestial phenomenon. We found an abundance of moon-inspired and harvest-inspired products in retail and suggested several colors, molds and scents that incorporate this fun theme. Be creative with the color palette on your own. Come up with your own fun recipes from our inspirational ideas!



Orchid, magenta & purple inspired the palette in this feature.

WE SPOTTED THIS TREND HARVEST PRODUCTS IN RETAIL

Autumn spiced scents are popping up in retail.



Lavender Harvest Shea Liquid Soap usa.loccitane.com



Moonlight Path Product Line bathandbodyworks.com



Pumpkin Harvest Product Line stonewallkitchen.com

RECIPES FOR THIS TREND HARVEST RECIPES IN THIS ISSUE

Perfect additions to your seasonal product line.



Harvest Moon Cold Process Soap *Pg. 18*



Moonlight Glow Foaming Hand Soap *Pg. 19*



Harvest Pumpkin Lager Soap *Pg. 20*



















- A. Crafters Choice™ Twilight Woods* Fragrance Oil 615
- B. Whipped Pumpkin Butter Kit
- C. Crafters Choice™ Moonlight Path* Fragrance Oil 316
- D. Sun and Moon Tray Mold
- E. Matte Orchid Liquid Pigment
- F. Sun & Moon Guest Soap Mold
- G. Midnight Pomegranate* Fragrance
- H. Lilac Purple Glitter
- I. Whipped Acai Butter Lotion Kit
- J. Matte Purple Pigment Powder



COLD PROCESS SOAP RECIPE:

HARVEST MOON SOAP

Project Level: Advanced Cure Time: 4-6 Weeks Yields: 8 - 4oz Soap Balls

WHAT YOU NEED:

1-Round Ball 2 1/4" Silicone Soap Mold 1801 (You will make this recipe once and pour in this mold at least a day ahead of time before completing this recipe) See soap ball recipe instructions below

- 1-Crafters Choice™ Regular Loaf Silicone Mold 1501
- 3.2 oz. Crafters Choice™ Sunflower Oil Refined
- 6.4 oz. Crafters Choice™ Avocado Oil
- 13.44 oz. Crafters Choice™ Coconut Oil 76º Melt
- 7.68 oz. Crafters Choice™ Olive Oil Refined A
- 1.28 oz. Crafters Choice™ Shea Butter Ultra Refined
- 2 Tbsp. Neon Bunch Berry Purple Dye Powder
- 2 Tbsp. Crafters Choice™ Black Sparkle Mica Powder
- 1 Tbsp. Crafters Choice™ Jet Black Glitter
- 1.5 oz. Midnight Pomegranate* Fragrance Oil 111
- 4.72 oz. Crafters Choice™ Sodium Hydroxide Flake
- 9.44 oz. Distilled water
- Mix & Pour Funnel Pitcher
- Mixing bowl
- Mixing Spoon
- Microwave safe bowl
- Stick Blender
- Goggles
- Gloves
- Spatula

DIRECTIONS:

Day 1: Soap Ball Instructions:

We are going to make the balls for the "moon" first (you must make them at least 24 hours ahead of time). We will be making the above recipe two times for this tutorial. One for the ball mold and one for the actual log.

Measure out the distilled water and set aside. Measure the Sodium Hydroxide and pour into the distilled water stirring well. Set aside to cool.

In microwave safe dish or a double boiler melt the shea butter and coconut oil together just until melted. Then add sunflower, avocado and olive oil into melted oils.

Stir in the fragrance oil.

In a small container add 2 Tbsp. berry purple color and add some of your melted oils in to break up color and mix well. And stir the color mixture into the melted oils and stir.

Make sure your two piece round ball mold is put together and



on a flat surface.

With your cooled lye pour into the oil mixture and hand stir for a minute. With stick blender, blend for 30 second burst until you come to trace. (You do not want a heavy trace so you can pour soap into the hole in the ball mold). Pour your mixture into the pour pitcher and fill the ball molds up making sure to tap down on countertop to make sure there are no air bubbles. Let sit 24-48 hours unmold. This recipe makes 8-4 oz. soap balls. So you will have extra soap balls for your next project.

Day 2:

Repeat recipe above not adding any color yet. Bring to a light trace. Pour about 4 oz. of soap mixture into a separate container adding ½ tsp. of the berry purple color, mix and set aside. This will make the purple swirl in the black soap. In your soap pot add the black mica to the soap mixture and bring to a full trace. Take the purple mixture and pour into the black soap mixture. Take your spatula and make and "X" mark in your mixture. Do not over mix or you will not see the purple.

Pour about an inch of soap into the silicone log mold, next place soap balls lining up next to each other until mold is full. Gently pour rest of soap mixture on top covering all of the soap balls filling to the top. Let sit for a few minutes and then take a clean spatula and make a fun top and sprinkle with the black glitter!

Let soap sit in mold 24-48 hours. Cut and let cure 4-6 weeks.

When making soap you can always scrap your soap pots and fill ball molds with whatever you are making then you will always have soap balls ready to make this fun recipe!

This project and these instructions have been written for someone who has experience making soap and knows the potential dangers due to working with sodium hydroxide. It will not outline safety methods of working with dangerous chemicals, it is simply a soap recipe for advanced soapmakers. Handmade Magazine is not responsible for the products you create from our supplies. You alone are responsible for product and recipe testing to ensure compatibility and safety.



This recipe is from Holly Port the owner of Lotion Bar Café in Colorado Springs, Colorado. Her bath and body products are available for retail and wholesale. She sells to boutiques and stores in several states. Holly teaches product making classes nationwide and has turned recent author and loves sharing her knowledge. www.lotionbarcafe.com

FOAMING HAND SOAP RECIPE:

MOONLIGHT GLOW FOAMING SOAP

This foaming soap provides a nice, rich, creamy lather that is sure to please everyone. The scent is a deeply romantic fragrance capturing the essence of moonlit strolls in lush gardens.

Project Level: Easy Estimated Time: 1/2 Hour Yields: 16 - 8.5oz Bottles

WHAT YOU NEED:

- 128 Ounce(s) Creamy Hand & Body Wash Foaming
- 5.2 Ounce(s) FO & EO Modifier
- 1.28 Ounce(s) Moonlight Path* Fragrance Oil 316
- 40 ml(s) Stained Glass Violet Purple Liquid Color
- 16 Piece(s) 8.5 oz Clear Table Top Bottle 40mm Foamer
- 16 Piece(s) 40 mm Table Top Foamer Pump Top BLACK
- 3 Piece(s) Droppers Plastic
- 1 Piece(s) Beaker Natural Polypropylene
- Large Glass Measuring Cup 64 oz.
- Wire Whisk
- Scale Digital Display (Professional)
- Microwave

DIRECTIONS:

- 1. NOTE: If you are making these products for sale, good manufacturing practices recommend you wear a hairnet, gloves and a mask. We also recommend a clean apron.
- 2. Into a large glass mixing bowl, pour 64 oz. of the Creamy Hand & Body Wash.
- 3. Place in microwave and heat product for about 3 minutes. The product must be warm when mixing with the fragrance.
- 4. Since this is a water-based product, you will need to modify the fragrance oil to make it water soluble.
- 5. Place small glass bowl on scale and tare. Pour in .64 oz of fragrance. Add 2.6 oz. of FO/EO Modifier or until scale reaches 3.24 oz. and blend well.
- 6. Add fragrance oil mixture to the warm hand soap. Gently mix so as not to make too many bubbles.
- Add 20ml Stained Glass Violet Purple Liquid Color to hand soap mixture. Gently mix so as not to make too many bubbles.
- To fill place an empty bottle on the scale and tare. Fill all eight bottles by weight to 8.5oz, about 3/4 full. You will need to leave room for the foamer top which fits down into the bottle.
- 9. Let product cool completely. Place foamer top onto bottle and screw on tightly.
- 10. Repeat above steps to make the remaining half gallon of product.



INCLINGREDIENT LABEL:

Water, Ammonium Lauryl Sulfate, Ammonium Laureth Sulfate, Cocamphodiacetate, Cocamide MEA, PEG-80 Glyceryl Cocoate, Aloe Barbadensis, Quaternium-15, Wheat Germ Amino Acids, Citric Acid, Tocopheryl Acetate, Dimethicone, Propylene Glycol, Tetrasodium EDTA, Fragrance, Benzophenone-4, Triethanolamine, Methylparaben, Propylparaben, Ext Violet 2, Glycerin

Handmade Magazine is not responsible for the products you create from our supplies. You alone are responsible for product and recipe testing to ensure compatibility and safety.



FRAGRANCE OIL HIGHLIGHT: CRAFTER'S CHOICE™ MOONLIGHT PATH* 316

Notes of French lavender, lily of the valley, oakmoss, and musk are woven in this deeply romantic fragrance capturing

the essence of moonlit strolls in lush gardens. *Compare our fragrance to Bath and Body Works. Wholesale Supplies Plus is not affiliated or associated with Bath and Body Works.

"Beautiful! I just absolutely love this fragrance. It is soft and romantic. Nice and strong, too."



Customer Review - Kelly Anne 5/2014

MELT & POUR SOAP RECIPE:

HARVEST PUMPKIN LAGER SOAP

Everyone will love this creamy goat milk and oatmeal soap. The spicy pumpkin fragrance is perfect for fall and will be great for both men and women.

Project Level: Easy Estimated Time: 1/2 Hour Yields: (18) 4.45 oz. Bars

WHAT YOU NEED:

- 16 Ounce(s) Premium Goat Milk MP Soap Base
- 16 Ounce(s) Signature Oatmeal MP Soap Base
- 1 Ounce(s) Pumpkin Lager Fragrance Oil 663
- 1 Piece(s) Sun and Moon Tray Mold (MW 116)
- Large Heat Safe Measuring Cup
- Spatula or Spoon
- Droppers Plastic

DIRECTIONS:

- NOTE: If you are making these products for sale, good manufacturing practices recommend you wear a hairnet, gloves and a mask. We also recommend a clean apron.
- 2. Weigh 16oz Premium Goat Milk MP Soap. Cut into 1 inch chunks and place in large heat safe measuring cup. Heat in microwave at 30sec. bursts until completely melted.
- 3. Add 15ml (0.5oz) Pumpkin Lager FO 663 and stir to mix well.
- 4. Pour melted soap into mold and allow to cool completely.
- 5. Weigh 16oz. Signature Oatmeal MP Soap. Cut into 1 inch chunks and place in large heat safe measuring cup. Heat in microwave at 30sec. bursts until completely melted.
- Add 15ml (0.5oz) Pumpkin Lager FO 663 and stir to mix well.
- 7. Spray first layer with alcohol. Pour melted soap into mold and allow to cool completely. (*be careful not to pour too hot or you will risk melting your first layer. Your max pour temp. should be at 125°F or lower.)
- 8. Unmold soap, wrap and enjoy.
- 9. Repeat steps 1-7 to make the next 9 bars of soap.
- 10. NOTE: This fragrance contains vanilla which may cause this soap to darken over time. If you do not wish this to happen, you can add Vanilla Color Stabilizer for MP soap to the fragrance to help prevent this discoloration.

INCLINGREDIENT LABEL:

Propylene Glycol, Sorbitol, Water, Sodium Stearate, Sodium Laureth Sulfate, Goats Milk, Sodium Myristate, Avena Sativa (Oat) Kernel Meal, Silica, Sodium Laurate, Tocopherol, Titanium Dioxide, Yellow 5, Fragrance.

Handmade Magazine is not responsible for the products you create from our supplies. You alone are responsible for product and recipe testing to ensure compatibility and safety.



CREATIVE TIPS FOR THIS RECIPE:

Remix this recipe by changing the soap mold and the fragrances. You may have to adjust your amounts to fill the molds.

Try some of these fun combinations:

- Pumpkin Guest Soap Mold with Perfect Pumpkin Fragrance Oil 452
- Bee Fancy Soap Mold with Honey & Shea Type Fragrance Oil 572



FRAGRANCE HIGHLIGHT: PUMPKIN LAGER - 663

A seasonal malt blend of fresh picked pumpkin, nutmeg and finishing notes of fermented warm vanilla.

"Love this scent! I use this for my hot process beer soap and it is always a huge hit! It is a wonderful fall scent and appeals to both men and women!!"



the Customer Review - Carrie 4/2014

BATH & BODY RECIPE:

WHIPPED PUMPKIN BUTTER

This luxurious butter will leave your skin feeling moisturized but not greasy. Pumpkin butter is high in Omega-3, 6 & 9 fatty acids which is very beneficial for healthy skin.

Project Level: Easy Estimated Time: 1 Hour Yields: (12) 3oz. Jars

WHAT YOU NEED:

- 16 Ounce(s) Pumpkin Seed Butter Blend
- 1 Ounce(s) Babassu Oil
- 1 Ounce(s) Arrowroot Powder
- .5 Ounce(s) Vitamin E Natural T-90
- 15 ml(s) Pumpkin Pie Type Fragrance Oil 408
- 12 Piece(s) 3 oz Natural LOW PROFILE Plastic Jar
- Hand Mixer
- Large Glass Mixing Bowl
- Measuring Spoons
- Spatula

DIRECTIONS:

- NOTE: If you are making these products for sale, good manufacturing practices recommend you wear a hairnet, gloves and a mask. We also recommend a clean apron.
- 2. Empty 16 oz. container of Pumpkin Seed Butter into a large glass bowl.
- 3. With hand mixer, whip butter until fluffly
- 4. Add 1 oz. Babassu Oil and 1 oz.(2 Tbsp) Arrowroot Powder.
- 5. And 10-15ml (3 tsp) of Crafter's Choice Pumpkin Pie FO and .5oz (1 Tbs) Vitamin E oil.
- 6. With hand mixer, blend ingredients and continue mixing until fluffy, about 5 minutes on high speed.
- 7. Package in 3oz. Low Profile Jars and label accordingly.

INCI INGREDIENT LABEL:

Cucurbita Pepo (Pumpkin) Seed Oil (and) Hydrogenated Vegetable Oil, Orbignya Oleifera Seed Oil, Maranta Arundinaceae (Arrowroot) Powder, Fragrance, Tocopherol

Handmade Magazine is not responsible for the products you create from our supplies. You alone are responsible for product and recipe testing to ensure compatibility and safety.



CREATIVE TIPS FOR THIS RECIPE:

Remix this recipe by using different pumpkin fragrances. Here are some popular scents:

- Pumpkin Pecan Waffles Fragrance Oils 790
- Pumpkin Caramel Latte* Fragrance Oil 528
- Perfect Pumpkin Fragrance Oil 452
- Spiced Pumpkin Fragrance Oil 776



INGREDIENT HIGHLIGHT: PUMPKIN SEED BUTTER BLEND

Thought to be beneficial to the cellular health of the skin due to high Omega-6, 6 and 9 fatty acids. Exhibits excellent spread-ability on the skin, making it ideal as a massage butter.

"Smooth, rich and creamy! Pumpkin butter has a smooth rich creamy texture with low odor making it perfect for butters. Great product!"



🔭 🁚 🁚 👚 Customer Review - Andrew 9/2014

A E F







Crafter's Choice®



Crafter'sChoice®

CrarrersChoice



NEW PRODUCTS

NEW SILICONE COLUMN MOLDS

We are really excited about these NEW column molds for loaf soaps. Fun seasonal molds from Milky Way™ are also in stock.

www.wholesalesuppliesplus.com

- A. Star 1 1/2" Column Mold
- B. Tree 2 1/2" Column Mold
- C. Gingerbread 1 3/4" Column Mold
- D. Cornucopia Soap Mold
- E. Squiggle 2" Column Mold
- F. Tulip 1 1/2" Column Mold
- G. Daisy 1 1/2" Column Mold
- H. Round 2 3/4" Column Mold
- I. Spooks Soap Mold Tray
- J. Stars Soap Mold Tray

G



Crafter's Choice®

Н




Crafter'sChoice®

D

C



Crafter's Choice













C



AUTUMN & HARVEST SCENTS


We are inspired by crisp leaves, autumn wreaths, cinnamon & spices.

Here are some of our favorite fall scents:

- A. Twigs & Berries Fragrance Oil 677
- B. Apple Caramel Crunch 558
- C. Cinnamon Fragrance Oil 828
- D. Apple Pie Fragrance Oil 475
- E. Autumn Spice Fragrance Oil 491
- F. Perfect Pumpkin 452
- G. Sage & Cinnamon Type 580
- H. Apple N Spice Fragrance Oil 363
- I. Autumn Breeze Fragrance Oil 535
- J. Autumn Wreath* 545

www.wholesalesuppliesplus.com













SHE TWEETED WHAT?!

By Catherine McGinnis

The business of celebrity endorsement in the US is a multimillion dollar industry. Bath and body organizations clamor to secure top celebrities in hopes of gaining consumer recognition for their products. But how to gain a celebrity endorsement is not really what this article is about. The heart of my discussion is how celebrity endorsements affect you as a small business owner.

Today's assortment of celebrities includes a-listers, sports stars, musicians, television icons and even internet personalities; each with the power of social media at their fingertips. If a superstar tweets that her daily use of argan oil is the secret to her flawless skin, you can bet that search engines will go wild with individuals seeking out argan oil based products. Social media directly influences your sales and with a few tricks you can stay on top.

SEARCH ENGINE OPTIMIZATION KEYWORDS

Have you assigned keywords to your website, etsy store or facebook page? Keywords are what consumers type in when searching for products, services or information. Choosing the correct keywords is so very important to success.

When choosing the words to describe your shop and items, think like a consumer. Choose the keywords that you would use when searching for your products. But be wary about adding keywords that do not pertain to your offerings. If you opt to add keywords or tags on products you don't carry just for the sole purpose of driving traffic to your site/store, it may backfire. The consumers will undoubtedly become confused, frustrated and leave without making a purchase.

Let's use the idea of the celebrity that tweeted about argan oil as an example. Do you sell argan oil neat or as an additive? Be specific with your keyword selection as to how it is sold. If it is by the ounce or gram you may use keywords such as argan oil or pure argan oil. If you sell it as an additive in your lotion you may opt to use keywords such as lotion with argan oil or argan oil face cream. Choose to stay away from one word description as they are too vague.

RETWEET. REPOST OR REBLOG

Don't be afraid of sharing useful information to your followers on social media sites. It is a fantastic way to boost your search rating and online presence. It not only allows you to share pertinent information, but increase your visibility in search engines. For example, retweeting the celebrity's post of the argan oil with an added note that argan oil is the main ingredient in your face cream offers validity to the use of your products. As an added bonus, you may garner the attention of the celebrity originating the tweet as well as her followers.

If you do retweet, repost or reblog, do so responsibly. Give credit where credit is due. Never claim information or research as your own if it is not. Too many times credibility can be lost forever by use of plagiarism and/or copyright infringement.

BECOME A FOLLOWER

Want to know what products celebrities love? Or what is on the a-listers must have for skin care lists? You can gain this information (and plenty more) by monitoring them. Subscribe to their facebook fan pages, follow their blogs or twitter account. Even flipping through a beauty magazine will pinpoint what is hot in Hollywood. The guilty pleasure of spending an hour getting lost in a glossy (for the sake of business research) is my idea of time well spent.

Keep a list of products mentioned that aligns with your business model. Then start your research. Weed out the ones that do not seem feasible or that are outside your capabilities. From the narrowed down list, begin experimenting. Formulate and reformulate until the product is your own masterpiece. You may now just have the next most celebrity sought after product. Don't forget to tweet about it!

Staying abreast on what is current in your industry is not just important, it is imperative. Stand out amongst your competitors by creating products with trendy ingredients. Trends can have an impact on how consumers reach your business, influence growth and point out product lines. Embrace social media and let its influence work for you.



Catherine McGinnis is the creative mind behind Soaping101. Catherine earned her MBA, Summa Cum Laude from MSU. With a background in marketing and a keen eye for design, soapmaking was a perfect fit. She founded newt+fig Soaps which soon gained a faithful following and led to requests for video

tutorials. She now helps soapmakers sharpen their skills through free online classes. Soaping101.com

ARE YOU A SERIAL QUITTER? HERE'S HOW TO GET THINGS DONE.

By Marla Tabaka

If you're like most entrepreneurs you love new ideas, engaging content, and the excitement of taking on something different. This is the curse and blessing of the entrepreneurial mind. The gift of seeing the potential and value in just about anything is one of the things that define you as a successful and driven individual. It's also greatly responsible for an entrepreneur's tendency to be a serial quitter.

Quitting projects before they reach completion, even if they may bring great value to the business, are classic signs of what I call the bright and shiny object syndrome. This well known, rarely discussed problem can be every visionary entrepreneur's Achilles heel.

I know, you're thinking: but I like new and exciting things! Of course you do! That's why you need to give yourself permission to explore, imagine, and dream.

HOW TO HAVE IT ALL.. When I broach the topic of focus with my coaching clients, many of them snap to a defensive response. Bridging the brain-gap between being a visionary and a doer seems virtually impossible to many of them; as though they have to choose between one or the other. Ideally, as a small business grows, the leader's role transitions into one of connector and idea-generator, but in start-ups and micro-businesses the leaders typically have to play a dual role.

Here are a few tips that will help you be in that dual role effectively, yet not feel deprived of your time to explore all of the possibilities for your future.

ASSIGN TIME TO DABBLE IN THE FUN STUFF. I had a client who spent about ninety percent of his time in his creative, "what it" brain. He resented having to do the tasks associated with serving his clients. Obviously, he never got anything done and his income it reflected it. The solution? He was very visual so we set up a reward system instead of a task list.

The task-oriented things that he disliked were written down on blue sticky notes. Every new task got a new note. The things he loved doing, including time to browse the internet, daydream, be creative, and engage in social media and lengthy conversations and debates, were listed individually on bright yellow sticky notes. The sets of notes were then prioritized and placed on his office wall.

For every three blue tasks he completed he got to choose a fun yellow activity. Both types of activities served his business well in the long run but he needed balance.

By allowing and welcoming the time to be his creative self, my client held far less resentment for the other things that had to get done. He never came to love these activities but he stopped viewing them as a form of torture; instead they represented a gateway to creativity.

Don't forget who you are. Put time on your calendar or find another more creative way to remind you to engage in the activities that keep you dreaming big and happy.



SET YOURSELF UP FOR SUCCESS. There's something scientists call cognitive control. It means we can reign in our impulses in view of the possible consequences and rewards. If you learn to manage your attention you will be far more productive.

Begin with these simple steps and you'll see a lot of improvement in your ability to focus and get things done.

1. MEDITATE

Fortune 500 companies including, Google, General Mills, Aetna Health Insurance, and even the traditionally conservative McKinsey & Company have invested millions into mindfulness programs for their employees. That should tell us something!

Don't get intimidated, meditation is defined in many ways: your brain does not have to be a blank slate! Guided visualizations are often the best way to begin a meditation practice. Simply search on-line for a few that resonate with you. Keep them short and sweet and try to spend time at least every other day practicing your meditation. You'll quickly see a difference in your attention span and stress levels.

2. DEFINE COMPLETION

If you have a large project to complete break it into segments. Define what you intend to achieve in your blocks of work time. Stay real! If you find yourself missing the target often, then you are expecting too much of yourself. It's best to begin with smaller goals and experience (and celebrate) your success than to fail every time.

3. FIND YOUR ONE-TRACK MIND

You'll have to block out distractions when you're in the "doing" mode. Turn off the phone and close your email and browser if you don't need them for the project you're working on. Set aside two-hour chunks of time without worrying about what others need and everything else that must get done. Shut out the rest of the world and keep focused!

TIP: Sometimes I set my timer to go off every ten minutes as a reminder to remember to focus! All too often that little beep catches me lost in social media or drifting on to different tasks. Turn off the multi-tasking brain and stay on track!



Internationally known success coach and Inc. Magazine author Marla Tabaka helps entrepreneurs get what they want--personal and financial success. Her integrative approach to coaching combines mindset management and strategic planning, delivering results that have taken many of

her clients well into the millions. If you would like to work with Marla contact her at Marla@MarlaTabaka.com

VANILLA: NOT SO PLAIN JANE

By Allison B. Kontur

Vanilla comes from the orchid family and is known as Vanilla planifolia. It is the only edible fruit of that family and is the largest family of flowering plants in the world. The current annual demand for vanilla in the United States is 2200 tons. Nearly 300 tons of vanilla beans are used in the U.S. every year just for preparing cola-type drinks.

Vanilla is the second most expensive spice in the world, after saffron, due to highly labor-intensive methods of cultivation. It takes between 18 months and three years from planting a cutting of the orchid vine until the plant produces orchids. The orchids bloom and die within a few hours unless they are pollinated by hand. The beans (which are actually seed-pods) must stay on the vine for nine months before being harvested. The beans then go through a curing, drying, and resting process for several months. Each vanilla bean is handled hundreds of times before it's ready to use.

Vanilla has at least 500 organic components that make up its distinctive flavor and fragrance, but only about 250 have been positively identified. Scientists have been trying to genetically clone and reproduce vanilla in a laboratory environment for decades, however, they haven't been able to capture the elusive and distinctive qualities that make it so popular.

The aroma of vanilla is said to calm the nerves and soothe the spirit. Sloan Kettering hospital pioneered experiments with fragrances to soothe patients going through MRI testing. They found that the scent of vanilla helped patients endure the claustrophobic effects of MRIs. The aroma of vanilla is calming and comforting to both animals and humans. This phenomenon helps to explain why vanilla is often used by realtors who want to make their properties seem warm and inviting to potential buyers.

Tests conducted at the Institute for Smell and Taste in Chicago found that the aroma of vanilla was a powerful stimulant to men. Another independent poll asked men to identify the scent that "drives them wild," and while 26% selected floral perfume, gourmand scents (which include vanilla based perfumes), came in a close second at 23%.

The vanilla plant is a source of catechins (also known as polyphenols), which exhibit antioxidant activity and serve as anti-inflammatory agents which could make it useful as an ingredient in skincare products.

Vanilla essence comes in two forms. Natural vanilla fragrance is a complicated mixture of several hundred different compounds, including acetaldehyde, acetic acid, furfural, hexanoic acid, 4-hydroxybenzaldehyde, eugenol, methyl cinnamate, and isobutyric acid. Synthetic vanilla fragrance consists of a solution of synthetic vanillin in ethanol. Vanillin can now be easily and inexpensively synthesized from various raw materials including rice bran.



Vanilla absolute is the most concentrated and expensive form of vanilla fragrance. Because it's so expensive, most skincare products are made from synthetic vanillin. Vanilla Absolute is used in luxury products in small quantities and often mixed with other fragrance compounds to create sophisticated perfumes.

Vanilla fragrance (whether natural or synthetic) can be blended with almost any other fragrance compound imaginable. It can be sourced naturally for cosmetic products in the natural, premium and luxury arenas. It can also be sourced synthetically when cost effectiveness, availability and consistency are necessary. Vanilla provides a blank canvas for formulators who want to use a familiar, yet exotic ingredient that can be blended successfully with an array of ordinary as well as unusual components to create unique cosmetic and aromatherapy products with broad appeal.

REFERENCES:

1.http://www.npr.org/blogs/thesalt/2014/08/29/344262822/real-vanilla-isnt-plain-it-depends-on-dare-we-say-it-terroir

2.Fox, Kate. "The Smell Report." Social Issues Research Centre. Retrieved 28 August 2014.

3.http://www.yourtango.com/200919019/what-your-favorite-scent-woman 4."Vanilla planifolia fruit extract." Drugs Experimental Clinical Research, 2004; 30(1):1–10

5.Cochennec, Corine. "Natural Vanillin Obtained By Means Of Bioconversion." Perfumer & Flavorist, August 2013. Vol. 38, pgs 20-25. 6.http://globalriskinsights.com/2013/08/20/the-world-vanilla-market-is-anything-but-vanilla/

7.http://www.accuval.net/insights/industryinsights/detail.php?ID=177

8.https://library.mskcc.org/blog/2014/05/msk-receives-100-million-donation-for-cancer-research-and-more/

9.http://www.smellandtaste.org/?action=books#book5



Allison B. Kontur is an inventive scientist and educator specializing in natural cosmetic formulation and short-run, private label skincare. Since 2005, she has worked as chief cosmetic formulator, business consultant and CEO of various skin care companies.

Allison is the co-founder of AliMar, LLC, (www.alimarlabs.com) a private label manufacturer specializing in ultra-low minimums, as well as co-founder of the Vegan skincare line, Sydni Monique (www.sydnimonique.com).

DOES YOUR BUSINESS STILL CULTIVATE YOUR PASSIONS?

By Stephanie Taylor Christensen

The harvest season in agriculture terms traditionally represents a time of "reaping what one sows" and transitioning from external factors to the internal. This shift in seasons, behavior, and mindset also represents a time business owners can leverage to check in with the state of business to assess how the fruits of their labor have paid off thus far, and determine if you're still running the type of business that speaks to your passions and interests. Here are a few questions to help assess if your business, and the role you play in it, still nourishes your internal passions.

HOW MUCH OF YOUR ATTENTION IS ON DOING WHAT YOU

LOVE? Studies performed by positive psychologist Martin Seligman indicate that the things people pay the most attention to most impact how they perceive the world around them. If you're currently placing most of your focus on business tasks that inherently involve negativity, like tending to customer complaints, or dissatisfied vendors, for example, it's likely that you'll take on a negative perception of your business, too. The same can be true when most of your focus is dedicated to tasks you're not particularly well-suited for, or interested in, but find yourself managing regularly as a business owner, whether it's accounting, human resources, operations, or vendor negotiation. That said, Seligman's work also shows that by consciously changing your mindset and what you "notice, you can shift a negative focus into a positive one. Start by taking an honest look at how the bulk of typical workweek is spent, and why. Note the tasks that you handle, how you feel about them, and why you're handling them, to formulate an action plan to course correct where needed. While you may not be able to outsource every aspect of your work you don't enjoy, remember that you can always shift you perceive the task. Instead of viewing vendor negotiations as an uncomfortable conversation, for example, focus on the new skills you're learning, and honing, as a result.

IS YOUR MISSION STILL PERSONALLY RELEVANT? If you wrote a formal business plan before you opened your doors, revisit the relevance of your mission statement; read through old emails and communications that serve to remind you of the mindset you had when business began. Be honest about whether the mission you identified when you started your business still matters to you; if it doesn't, consider how you might evolve the focus of your business, product, or service to match what you care about in the here and now. Though there's nothing wrong with admitting that the business you started no longer pulls on your heart strings, there's inherent risk in failing to acknowledge when it's time to change—before your market makes the decision for you. When you proactively formulate a plan for how to re-identify what makes




you feel excited about your business, the more likely you'll continue the momentum you've established.

WHAT IS YOUR OVERALL MINDSET OF YOUR COMPANY? One of the greatest gifts you have as business owner is control of the "happiness factor" you cultivate in your business environment. Focusing on positivity, recognizing every small "win," and taking time to be thankful for all the things that are going "right" (when it may seem like more are going "wrong) can make your business a positive, productive, engaged workplace. Consider the impact former Burt's Bees CEO John Replogle positive focus had on the company when it was undergoing a massive global expansion. As a Harvard Business Review article explains, Replogle made a point to acknowledge team members daily for a job well done, and continually reminded his team to focus on positivity and happiness—even in the wake of stress and pressing business needs related to the expansion. As a result, the culture of the company remained fully functioning and "in tact" -- in the face of great change. Examine your attitude as leader, and how it relates to your other managers, and that of your staff. If everyone on your team doesn't feel excited about the company, the mission at hand, or the importance of their individual contribution, reconsider how you can make every day at work feel more fulfilling—for all involved.



Stephanie Taylor Christensen is a former financial services marketer turned stay at home working mom, yoga instructor and freelance writer covering personal finance, small business, consumer issues, work-life balance and health/wellness topics for ForbesWoman, Minyanville, SheKnows, Mint, Intuit Small Business, Investopedia and several

other online properties. She is also the founder of Wellness On Less and Om for Mom prenatal yoga. Stephanie wrote this feature article exclusively for Debbie May.com (www.DebbieMay.com), an organization dedicated to helping small businesses succeed.



MANAGING OVERHEAD **EXPENSE**

By Geoffrey Michael

Running out of cash is a common cause of small business failures, but it doesn't happen all of a sudden. It's really a symptom of underlying problems that weren't corrected quickly enough to put the business on a sound footing.

Paying attention to finances has to start before you open for business on day one. While the prospect of doing this doesn't excite many entrepreneurs, failure to do so greatly reduces your chances of success.

Controlling expenses is just as important as generating sales. All the sales in the world won't yield a profit if your spending exceeds a sustainable rate. Here are some ideas on how to monitor and manage the way you spend your money.

DEFINITION

Overhead or indirect costs comprise all the costs that aren't directly attributable

to your products. Examples include rent, utilities, office furnishings and supplies, insurance, advertising, loan payments, employee benefits, and equipment to understand where your money is maintenance.

To make a profit, you have to spread these costs over your products to recoup them along with the cost of production. Reducing your overhead benefits you in multiple, potential ways:

- Increases profit per unit, assuming price remains the same
- Allows you to reduce prices and still earn the same profit per unit
- Reducing prices may also increase sales volume, resulting in a greater overall profit

EVALUATE AS-IS CONDITION

Once your business is up and running, most overhead expenses remain fairly constant, assuming your production capacity isn't measurably increased or decreased. While this provides the advantage of predictability, these costs tend to grow over time if you don't . actively manage them. Unfortunately, the path of least resistance for operating costs is usually up.

summary will alert you to changes will greatly influence your choice of and trends. It helps to plot each cost workspace. The goal is to save money

category on a graph, and there are excellent software programs that will do this automatically. Use these data going every month. It will form the basis for determining if action is needed to control future expenses.

SPACE

If you work out of your home, this isn't an issue. If you're renting space, it's probably one of your biggest monthly expenses. Evaluating the right space for your business should include an assessment of the following factors:

- Does your location make the most sense financially?
- Do you need a downtown storefront, or could you be in a non-central location?
- How often will you interact personally with customers?
- Is the square footage appropriate, and is there adjacent space that you could rent for expansion?
- Is your business better suited for a mall or a standalone building?
- Is the space suited for maximum productivity?

A regular review of an overhead cost The type and size of your business

and time by optimizing that space to fit your specific requirements.

UTILITIES

Technology has made it much easier to keep your utility bills to a minimum. While some initial investment may be needed to realize significant savings, it's worth it in the long run.

Sizable potential savings are in heating and air conditioning costs, and keeping these systems maintained is an important aspect of controlling costs. Also important is a programmable thermostat that provides automatic turn-on/turn-off and temperature The Nest thermostat adjustment. programs itself based on your personal schedule and adjustments that you've made manually. It stores that data as it "learns" the optimum settings and continually adapts to any changes. It can also be controlled remotely from a variety of electronic devices, as well as provide energy usage data.

Efficient light bulbs are more expensive but pay off over time. The two most common are LED (light-emitting diode) and CFL (compact fluorescent lamp). LED bulbs consume the least electricity and last the longest, but they also cost the most. Both types will save you money over traditional incandescent bulbs when efficiency and longevity are factored in.

A slightly pricier power strip has two banks of outlets. One bank is powered all the time. The other bank automatically powers off when the item plugged into the master outlet is turned off. So if you have a computer (master outlet), monitor, printer, speakers, and lamp plugged into that bank, the power is cut off to all of them when the computer is off. This saves energy because you might forget to turn all of them off, and many electrical devices draw power even when you do turn them off.

An inexpensive energy-use monitor can be plugged into any outlet, and

it will calculate the annual cost of any device you plug into it. A conserve socket is also available that will cut off power to any device plugged into it after a preset time has elapsed. Lights can be controlled by motion sensors and timers.

GFT FFFICIENT

Go paperless to the maximum extent possible and sign contracts electronically. This will save time, money, and reduce clutter and the need for more space. Look into bundling services such as phone, fax, internet and security monitoring, and buy supplies in bulk whenever feasible. Keep your equipment maintained to avoid costly repairs and shutdowns. Get at least three bids from potential vendors and contractors.

Streamline processes and procedures to the minimum necessary to get the job done effectively and professionally, and increase productivity. Keep your inventory as low as possible and still meet your projected seasonal demand.

Word-of-mouth advertising has never been easier because of social media. You can avoid costly advertising bills by exploiting the use of electronic media to spread your message and cultivate goodwill for your business. Get involved in community activities that allow an opportunity to showcase your business.

BOTTOM LINE

While you need to spend money to make money, keeping those expenses under control is crucial. Technology has provided the tools to minimize expenses, so take advantage in every way you can. You can do it without making your business look cheap and unprofessional.

Schedule regular reviews of your insurance coverages and financial records, and stay on top of negative trends. If you don't take prompt corrective action, those trends may get worse and end up costing much more in the long run.



Geoffrey Michael (www.geoffreymichael.pro) is a freelance writer specializing in business, marketing, personal finance, law, science, aviation, sports, travel, and political analysis. He graduated from the United States Air Force Academy and is also licensed to practice law in California and New Hampshire. He has 40 years experience in the successful management and execution of high-

technology programs and also cofounded an aviation consulting firm.



Call to Place Your Order: **800.908.7042**



SOAP MAKING SUPPLIES FOR CP AND MELT & POUR SOAP MAKERS













A SPLASH OF GOLD

This fall, little glitters of gold are popping up in retail. We are inspired by the many different shades of these shimmers. Gild your autumn product line with dozens of golden products at WSP.







D. Gold Mine Shimmer Conditioner drybar • sephora.com

E. Golden Pumpkin Wedding Decor intimateweddings.com

F. DIY Gilded Night Stand crabandfish.blogpost.com













Find these at wholesalesuppliesplus.com

- G. 24 Karat Gold Sparkle Mica Powder
- H. Light Gold Curling Ribbon
- I. Handcrafted Seal/Label Gold
- J. Leprechaun's Gold Soap Loaf Kit

OCTOBER 2014 RETAIL TRENDS

AUTUMN SPICES, COLORS & SCENTS





CRANBERRY

- A. Cranberry Body Butter burtsbees.com
- B. Cranberry Liquid Hand Soap mrsmeyers.com
- C. Cranberry Orange Lip Balm kissmyface.com





C









PUMPKIN SPICE

- D. Pumpkin Pecan Waffle Body Wash bathandbodyworks.com
 - E. Sweet Pumpkin Spice Soap SymbolicImports • etsy.com
 - F. Pumpkin Cheesecake Lip Scrub StellaKenton Body Shop • etsy.com





APPLE & ORCHARD

- G. Apple-A-Day Liquid Lip Balm Almay • ulta.com
 - H. Orchard Body Lotion bathandbodyworks.com
- I. Cinammon Apple Bath Bomb Fizzbanger • lushusa.com

Н





FEATURED Q&A | NEW PRODUCTS AT WHOLESALE SUPPLIES PLUS



WIITON® **BAG & TIE SETS - CELEBRATION** (20 BAGS/PACK)



Debbie Asked:

"What size are they?



WSP Staff Answered:

"This bag measures 4" x 9.5". The set comes with 20 bags and 20 twist ties."



CRAFTER'S CHOICE® TREE 2 1/4" COLUMN SILICONE SOAP MOLD 2006



Kristen Asked:

'Are these Food Grade?"



WSP Staff Answered:

"No. While many of our products may be food grade, we are not an approved food repackaging facility. Therefore there is a high risk of contamination from other products we carry which are not food grade."



MII KY WAY[©] SNOWFLAKE 3 SOAP MOLD MW-174



Heather Asked:

Whats the best way to pop these out? And how long should you wait to unmold?"



A: WSP Staff Answered:

"For easier unmolding, place into freezer for 30 minutes, and then immerse bottom of the mold in hot water for a few moments. You only need to wait until your soap has hardened. For MP soap that would be about 30 min to 1 hour. For CP soap we recommend 24 hours."

WIN A \$50, \$30, \$15, \$10 or \$5 GIFT CERTICATE!

DO YOU HAVE OUESTIONS? I WIN A GIFT CERTIFICATE JUST FOR ASKING!

Each week the top five contributors to the Wholesale Supplies Plus Questions and Answers feature will be awarded gift certificates in the following amounts per top contributor. To learn more about this program click the 'learn more here' link on the homepage under the Questions and Answers heading.

LAST MONTH'S CONTRIBUTOR CONTEST WINNERS | SEPTEMBER 2014

\$50 WINNERS	\$30 WINNERS	\$15 WINNERS	\$10 WINNERS	\$5 WINNERS
Chanda - 120 Karen - 97 Chris - 40	Sherri - 38 Debbie - 45 Tasha - 36	Melissa - 37 Heather - 39 Sherri - 33	Shannon - 36 Nancy - 31 Timothy - 32	Barbara - 24 Jane - 24 Julie - 21
Rose - 69	Heather O 57	Heather S 40	Natalie - 24	Judd - 1

PRODUCT CATALOG | OCTOBER 2014

ONE-STOP SHOP FOR SUPPLIES & INGREDIENTS - WE HAVE IT ALL



MAKE SOAP THAT WILL 'RAISE THE BAR.'



ACTUAL PRODUCT REVIEWS FROM SATISFIED SOAPERS

" I love this melt and pour. It worked exactly as I thought it would...Great product! "



Basic Clear MP Soap Base Customer Review - Pamela, 1/2014

"Quality is awesome! Skin is soft after use. Thanks again for such good quality and price!"



Basic MP Soap Base Customer Review - Gohar, 6/2014

"Gives luxurious lather. Has great skin feel. Customers love the creaminess and feeling of moisturizing after."



A Basic MP Soap Base - Goat Milk Customer Review - Dorothy, 7/2013

"This base was perfect for my melt and pour soaps and everyone who has tried it has been raving about it! "



Detergent Free Three Butter Soap Customer Review - Lindsey, 2/2014

WE STOCK THE BEST MELT & POUR SOAP BASES.

DETERGENT FREE - BASIC - PREMIUM - SIGNATURE











DETERGENT FREE BASES

Traditional soap that does not contain synthetic detergents or parabens. Excellent skincare performance with 100% of the lather produced from saponification of natural oils.

- Aloe & Olive Oil
- Baby Buttermilk
- Clear
- Coconut Milk
- Goat Milk
- Hemp
- Honey
- Shea Butter
- Three Butter
- White

BASIC BASES

Very popular bases, ideal for price sensitive shoppers. Formulated with a smaller percentage of foam boosting additives which results in a beautiful creamy lather.

- CLEAR
- GOAT MILK
- WHITE

PREMIUM BASES

Commonly referred to as the "best of the best" in the industry. High lather ingredients resulting in exceptional skin care performance.

- Aloe & Olive Oil Melt & Pour
- Extra Clear Melt & Pour
- Goat Milk Melt & Pour
- Clear Melt & Pour
- White Melt & Pour
- Shea Butter Melt & Pour
- Ultra White Melt & Pour

SIGNATURE BASES

Used to produce soap for some of the largest retail establishments. Made with tight ingredient specifications while using unique processes that optimize performance.

- Crystal Clear
- Honey
- Oatmeal
- Shave & Shampoo
- Suspension Clear
- Suspension White
- Three Butter Plus

MAKE THE BEST SOAPS. USE THE BEST INGREDIENTS.

CRAFTER'S CHOICE BRANDSTM AT WHOLESALE SUPPLIES PLUS



PROFESSIONAL QUALITY FIXED OILS FOR SOAP MAKING

The best quality ingredients help your products to stand out from the crowd. Try these soaper's favorites:

- COCONUT OIL 76° MELT
- SHEA BUTTER NATURAL
- · COCOA BUTTER NATURAL
- · OLIVE OIL EXTRA VIRGIN
- PALM OIL & PALM KERNELS



Number One Brand Chosen By Professional Crafters.



THE BEST OILS & BUTTERS.

SPECIALTY FIXED OILS - NATURAL BUTTERS

CRAFTER'S CHOICE® FIXED OILS

Aloe Vera Oil - Clear & Golden Apricot Kernel Oil

Argan Oil

Avocado Oil

Babassu Oil Camelina Oil

Castor Oil

Coconut Oil - 76º Melt

Coconut Oil - Fractionated

Evening Primrose Oil

Glycerin - Natural

Grape Seed Oil

Hazelnut Oil

Hemp Seed Oil - Natural

Jojoba Oil - Clear & Golden

Macadamia Nut Oil

Meadowfoam Seed Oil

Mineral Oil

Neem Oil

Olive Oil - Extra Virgin

Olive Oil - Pomace

Olive Oil - Refined A

Palm Kernel Flakes - 102º Melt

Palm Oil

Pumpkin Seed Oil

Rice Bran Oil

Rose Hip Seed Oil

Safflower Oil

Sesame Oil

Shea Butter - Liquid, Refined

Soybean Oil

Sunflower Oil - Refined

Sweet Almond Oil - Refined

Walnut Oil

Wheat Germ Oil

CRAFTER'S CHOICE® BUTTERS

Acai Butter Blend Almond Butter Blend Aloe Butter Blend

Argan Butter Blend

Avocado Butter Blend

Brazil Nut Butter Blend Chamomile Butter Blend

Cocoa Butter - Refined & Natural

Coffee Butter Blend

Cranberry Butter Blend

Cupuacu Butter

Green Tea Butter Blend

Hemp Seed Butter Blend Horsetail Butter Blend

Jojoba Butter Blend

Kokum Butter

Lanolin Butter

Lemon Butter Blend

Macadamia Butter Blend

Mango Butter - Refined

Monoi Butter Blend

Olive Butter Blend

Palm Butter Blend

Pumpkin Seed Butter

Shea Butter - High Melt, Refined

Shea Butter - Liquid, Refined

Shea Butter - Natural

Shea Butter - Ultra Refined

Shorea (Sal) Butter

Soy Butter Blend

Tucuma Butter



LOTION BASES.

BODY LOTION - GENTLE FACE LOTION - LUXURY LOTION



Customers keep coming back for more!"

"This is by far my best selling product of all.

Goat Milk & Honey Lotion Base Customer Review - Thema, 6/2014 GOAT MILK & HONEY LOTION BASE HEAD TO TOE LOTION BASE LUXURY HAND & BODY LOTION BASE MOISTURIZING WITH EVENING PRIMROSE

SATIN & SILK LOTION BASE

SHEA ALOE BUTTER BASE
SHEA BUTTER & ALOE LOTION BASE

SILKY BODY BUTTER BASE

READY-MADE BASES.

LIQUID SOAPS - SHAMPOO - HAIR CONDITIONER & MORE

CRAFTER'S CHOICE® BASIC BASES

Basic Lotion Base Bubble Bath - Clear Lotion with Evening Primrose Pet Shampoo Shower Gel - Crystal Clear

CRAFTER'S CHOICE® PRFMIUM BASES

Aloe Vera Gel Body Splash Clear Conditioning Shampoo Foaming Hand & Body Soap Gentle Face and Baby Cream Goat Milk & Honey Lotion Head to Toe Lotion Liquid Suspension Soap Base Luxury Hand and Body Cream Luxury Moisturizing Mist Pampering Pet Spray Satin & Silk Lotion Shea Butter & Aloe Lotion Silky Body Butter

CRAFTER'S CHOICE® SPECIALTY BASES

Bath Tea: Balancing Bath Tea: Basic Bath Tea: Cold & Flu Bath Tea: Herbal Blend Bath Tea: Muscle Rescue Bath Tea: Pampering Bath Tea: Relaxation Bath Tea: Sinus Relief Bath Water Crystals - Medium Dead Sea Salt - Coarse, Fine Grain Dendritic Salt Epsom Salts (Magnesium Sulfate) European Spa Salt - Fine, Med, Course Foaming Bath Whip Hair Conditioner Concentrate Lip Balm Base for Pots Lip Balm Base for Sticks Multi-Spray Concentrate Roll on Perfume Base Salt Blend - Dead Sea (Pure) Shea Aloe Butter Salt Blend - European Sea

COSMETIC ADDITIVES.

SOLID ADDITIVES - LIQUID ADDITIVES - POWDER ADDITIVES

CRAFTER'S CHOICE® SOLID ADDITIVES

Beeswax - White Pastilles NF Beeswax - Yellow Pastilles NF

Candellila Wax

Candy Sprinkles - Carnival Colors Candy Sprinkles - Chocolate Brown

Carnauba Wax

Emulsifying Wax - Conditioning Emulsifying Wax - Soft & Silky Emulsifying Wax - Traditional Jojoba Beads - Green, Pink, Blue

Kelp Granules Lemon Peel Granules

Smooth & Creamy Lotion Bar Additive

Sodium Hydroxide - 55 lb Bag

Stearic Acid

Vita Burst Beads - Blue

CRAFTER'S CHOICE® LIOUID ADDITIVES

Bamboo Extract - Water & Oil Soluble

Bubble Un

Bubble Wash Pearlizer Bubble Wash Thickener

Calendula Extract - Water Soluble Carrot Seed Extract - Water Soluble

Chamomile Extract - Water Soluble

Cyclomethicone (Sprayable Perfume)

Dimethicone

Dipropylene Glycol

Germaben II

Germaben II E

Germall Plus Liquid

Glycerin - Natural

Honevauat

Hydrosols

Isopropyl Myristate

Jewelweed Extract - Water Soluble

Mineral Oil

Optiphen Plus

Phenonin

Polysorbate 20

Rosemary Oleoresin Extract (ROE)

Saccharin for Oil (Sweet for Lip Bases)

Silk Amino Acids Liquid

Sodium Lactate 60%

Vanilla Color Stabilizer - CP Soap

Vanilla Color Stabilizer - Lotions - Washes

Vanilla Color Stabilizer - MP Soap

Vitamin E Natural T-50

Vitamin E Natural T-90

White Tea Extract - Water Soluble



"Luse these flakes in salts & scrubs & my customers love them. They are exfoliating and have a nice smell to them."

Pumpkin Flakes Customer Review - Michelle, 1/2014



CRAFTER'S CHOICE® **POWDER ADDITIVES**

Aloe Vera Powder - 100X & 200X

Apricot Seed Powder

Arrowroot Powder

Baking Soda (Sodium Bicarbonate)

Beige Illite Clav

Benzoin Powder

Blueberry Seeds

Blush Kaolin Clay

Brown Sugar - Raw Demerara Crystals

Buttermilk Powder

Chocolate Brown Illite Clay

Citric Acid Powder

Coconut Milk Powder

Cornstarch - Pure

Goats Milk Powder

Grav Illite Clav

Lathanol LAL Powder - aka: SLSa

Luffa Powder - Natural

Nettle Leaf - Botanical

Oat Scrub

Oat Scrub - Chopped Oats

Oatmeal - Colloidal NF

Orange Illite Clay

Orange Peel Granules

Poppy Seeds

Puddy Illite Clay

Pumice Powder

Pumice Powder - Super Fine

Pumpkin Flakes

Pumpkin Illite Clav

Silk Amino Acids Powder

Slate Kaolin Clay

Soy Milk Powder

Soy Scrub

Strawberry Seeds

Sugar - White Granulated Sugar

Super Sweet (All Natural)

Tan Illite Clay

Tapioca Starch - Modified

Tapioca Starch - Pure

Walnut Shell Powder

Xanthan Gum - Transparent Thickener

Yogurt Powder

Zinc Oxide Powder

A RAINBOW OF SOAP COLOR BARS.

SPARKLE MICAS - NEONS - PIGMENTS & OXIDES - CLEAR

CRAFTER'S CHOICE® SOAP COLOR BARS

24 Karat Gold Sparkle Soap Color Bar Black Sparkle Soap Color Bar Bronze Sparkle Soap Color Bar Brown Sparkle Soap Color Bar Cafe Latte Sparkle Soap Color Bar Crimson Sparkle Soap Color Bar Ivory Lace Sparkle Soap Color Bar Matte Americana Red Soap Color Bar Matte Black Soap Color Bar Matte Brown Soap Color Bar Matte Cobalt Blue Soap Color Bar Matte Lavender Soap Color Bar Matte Orchid Soap Color Bar Matte Teal Green Soap Color Bar Matte Woodland Green Soap Color Bar Matte Yellow Soap Color Bar Neon Bunch Berry Purple Soap Color Bar Neon Citrus Blast Soap Color Bar Neon Laser Lemon Soap Color Bar Neon Mango Madness Soap Color Bar Neon Tutti Frutti Soap Color Bar Stained Glass Brilliant Lemon Lime Color Bar Stained Glass Citrus Orange Soap Color Bar Stained Glass Forest Green Soap Color Bar Stained Glass Lemon Yellow Soap Color Bar Stained Glass Ocean Blue Soap Color Bar Stained Glass Santa Red Soap Color Bar Stained Glass Violet Purple Soap Color Bar White Sparkle Soap Color Bar Yellow Gold Sparkle Soap Color Bar

WHOLESALESUPPLIESPLUS.COM

A COLOR FOR **EVERY OCCASION**

THESE SOAP COLOR BARS ARE SO FUN & SIMPLE TO USE YOU WILL WANT TO TRY THEM ALL TO FIND YOUR FAVORITES!

COLOR BAR SAMPLER SETS

NEON

Sampler Set (5 Bars)

SPARKLING MICA

Sampler Set (9 Bars)

STAINED GLASS

Sampler Set (7 Bars)

POWDER COLORS, HERBS & CLAYS.

MICA - STAINED GLASS CLEAR POWDERS - NATURAL COLORS - CLAYS

CRAFTER'S CHOICE® POWDER COLORS & GLITTER

24 Karat Gold Sparkle Mica Powder Bath Bomb Blue Powder Color Bath Bomb Orange Powder Color Bath Bomb Red Powder Color Bath Bomb Yellow Powder Color Black Sparkle Mica Powder Blue Oil Locking Mica Shimmer Bronze Sparkle Mica Powder Brown Sparkle Mica Powder Cafe Latte Sparkle Mica Powder Caribbean Blue Glitter Copper Sparkle Mica Powder Coral Oil Locking Mica Shimmer Crimson Sparkle Mica Powder **Emerald Green Glitter** Green Oil Locking Mica Shimmer Iridescent Super Sparkle Glitter Ivory Lace Sparkle Mica Powder Jet Black Glitter Lilac Purple Glitter Marigold Yellow Glitter Matte Americana Red Oxide Pigment Matte Black Oxide Pigment Powder Matte Brown Oxide Pigment Powder Matte Cobalt Blue Ultramarine Powder Matte Lavender Ultramarine Powder Matte Orchid Ultramarine Powder Matte Purple Pigment Powder Matte Teal Green Pigment Powder Matte White Pigment Powder - For Oil Matte White Pigment Powder - For Water Matte Woodland Green Pigment Powder Matte Yellow Oxide Pigment Powder Neon Bunch Berry Purple Dye Powder Neon Citrus Blast Dye Powder

Neon Laser Lemon Dye Powder Neon Mango Madness Dve Powder Neon Tutti Frutti Dve Powder Pink Sparkle Mica Powder Red Orange Glitter Red Orange Oil Locking Mica Shimmer Ruby Red Glitter Stained Glass Apple Red Powder Color Stained Glass Brilliant Lemon Lime Powder Stained Glass Citrus Orange Powder Color Stained Glass Lemon Yellow Powder Color Stained Glass Ocean Blue Powder Color Stained Glass Sea Blue-Green Powder Color Stained Glass Strawberry Red Powder Color Stained Glass Sunflower Orange Powder Color Stained Glass Violet Purple Powder Color Turquoise Green Glitter White Sparkle Mica Powder Yellow Gold Sparkle Mica Powder Yellow Oil Locking Mica Shimmer

24 Karat Gold Sparkle Mica Powder

CRAFTER'S CHOICE® HERBS & CLAYS

Alfalfa Powder Alkanet Root Powder Annatto Seed Powder Basil Powder Beet Root Powder Bentonite Clav Black Walnut Powder Carrot Powder Chamomile Powder Cornsilk Powder Fig Powder Flax Seed Powder Fuller's Earth Clay Grape Seed Powder Kelp Powder Lemon Powder Maddar Root Powder Myrrh Gum Powder Olive Leaf Powder Orange Powder Paprika Powder Parslev Powder Pomegranate Powder Pumpkin Powder Rhassoul Clav Rose Hip Powder Rose Kaolin Clay Rosemary Powder Sage Powder Sea Clav Soapwort Root Powder Spinach Powder Spirulina Powder Tomato Powder Turmeric Powder White Kaolin Clay



LIQUID COLORS.

MATTE LIQUID PIGMENTS - STAINED GLASS CLEAR LIQUID COLORS

CRAFTER'S CHOICE® MATTE LIQUID COLORS

Matte Americana Red Liquid Pigment Matte Black Liquid Pigment Matte Brown Liquid Pigment Matte Cobalt Blue Liquid Pigment Matte Lavender Liquid Pigment Matte Orchid Liquid Pigment Matte Purple Liquid Pigment Matte Teal Green Liquid Pigment Matte White Liquid Pigment Matte Woodland Green Liquid Pigment Matte Yellow Liquid Pigment

CRAFTER'S CHOICE® **CLEAR LIQUID COLORS**

Stained Glass Apple Red Liquid Color Stained Glass Brilliant Lemon Lime Clear Color Stained Glass Citrus Orange Liquid Color Stained Glass Forest Green Liquid Color Stained Glass Lemon Yellow Liquid Color Stained Glass Ocean Blue Liquid Color Stained Glass Santa Red Liquid Color Stained Glass Sea Blue-Green Liquid Color Stained Glass Strawberry Red Liquid Color Stained Glass Sunflower Orange Liquid Color Stained Glass Violet Purple Liquid Color







"I really like the stained glass liquid colors from WSP. They incorporate a bit more easily and evenly into my products. This one gives a nice bold color (lemon) in clear bases with a very small amount and creates pretty pastels (banana) in white bases."



SHOP OUR SILICONE MOLDS.

MELT & POUR - COLD PROCESS - HOT PROCESS

CRAFTER'S CHOICE SILICONE MOLDS

15 Cavity Euro Rectangle Silicone Soap Mold 1613

Daisy 1 1/2" Column Silicone Soap Mold 2002

Euro Round Silicone Soap Mold 1614 Gingerbread 1 3/4" Column Silicone Soap Mold 2007

Guest Loaf Silicone Mold 1502 Heart 2" Column Silicone Soap Mold 2001 Heart Guest Silicone Mold 1612

Long Loaf Silicone Soap Mold (Fits In Wood Mold)

Oval Basic Silicone Mold 1606 Oval Classic Silicone Mold 1604 Oval Guest Silicone Mold 1608 Oval Silicone Lip Tube Filling Tray 3002 Rectangle Basic Silicone Mold 1601 Rectangle Classic Silicone Mold 1603 Rectangle Guest Silicone Mold 1610

Regular Loaf Silicone Mold 1501 Round 2 3/4" Column Soap Mold 2008 Round Ball 1 1/4" Silicone Soap Mold 1802 Round Ball 2 1/4" Silicone Soap Mold 1801 Round Ball 7/8" Silicone Soap Mold 1803

Round Basic Silicone Mold 1602 Round Guest Silicone Mold 1607

Round Silicone Lip Tube Filling Tray 3001 Small Loaf Silicone Mold 1504

Soap Pop Silicone Mold 1611

Square Basic Silicone Mold 1605 Square Guest Silicone Mold 1609

Squiggle 2" Column Silicone Mold 2003 Star 11/2" Column Silicone Mold 2005

Tray 12 Rectangles Silicone Mold 1701

Tree 2 1/4" Column Silicone Mold 2006

Tube Mold: Gingerbread Man Mold 1903 Tube Mold: Hearts & Lips Mini Mold 1901

Tulip 11/2" Column Silicone Mold 2004

Crafter'sChoice®

WILTON SILICONE MOLDS

Brownie Bite (24 Mini Squares) Silicone Mold Bunny Heads (24 Mini) Silicone Mold Cake Pop Silicone Mold Christmas Assorted Silicone Mold (Full Size) Christmas Bulb (24 Mini) Silicone Mold Christmas Tree (24 Mini) Silicone Mold Cupcake Round Silicone Molds Daisy Flower (Petite) Silicone Mold Deco-It: Ferns & Dragonflies Silicone Mold Deco-It: Folk Designs Silicone Mold Deco-It: Jewelry Silicone Mold Deco-It: Macrame Silicone Mold Deco-It: Sea Life Silicone Mold Easter Egg (Petite) Silicone Mold Flip Flop (Mini) Silicone Mold Flower Silicone Mold Football Silicone Mold Gingerbread Man (12 cavity) Silicone Mold Gingerbread Man (24 Mini) Silicone Mold Heart Mold Silicone Mold Heart Pops Silicone Mold Heart Ruffled Silicone Mold Lips Silicone Mold Muffin (Petite) Silicone Mold Muffin Silicone Mold Pumpkin (24 Mini) Silicone Mold Pumpkin Faces Silicone Mold Shamrock Silicone Mold Silicone Set 1 - Seashore, Stars, Flowers Silicone Set 2 - Snowman & Christmas Trees Snowflake (24 Mini) Silicone Mold Snowman Silicone Soap Mold (His & Her) Star Pops Silicone Mold Star Silicone Mold





"Perfect! Nice weight. Firm yet flexible. So many silicone molds are just too flimsy to use, but not this one! I liked it so much I purchased another one!"









Crafters Choice™ Round Basic Mold 1602 Customer Review - Barbara, 5/2014



"I love making my soap pops with this mold. It is so much fun and the pops look like the real thing, it is so much fun! My very time selling them I sold out. My customers turned into big kids when they saw them. And it is hard to resist a lick!"









SILICONE LOAF MOLDS FOR SOAP MAKING.

EASY TO USE - CUSTOMER FAVORITE

CRAFTER'S CHOICE WOODEN MOLD

Crafters Choice™ Loaf - Long Silicone Soap Mold (Fits In Wood Mold)

Crafters Choice™ Mold Bag Liner - Fits In Long Wood Soap Mold

CRAFTER'S CHOICE SILICONE LOAF MOLDS

Crafters Choice™ Loaf - Long Wood Soap Mold

Crafters Choice™ Loaf - Regular Silicone Mold 1501

Crafters Choice™ Loaf - Guest Silicone Mold 1502

CRAFTER'S CHOICE PLASTIC LOAF MOLD

Crafters Choice™ Loaf - Plastic Soap Mold (CC 136)

Crafter'sChoice®







"Thank you for producing such a strong mold that is made to withstand years of soap making. Truth be told. I will only buy my molds from WSP after ordering this one; The prices are the best around and the quality is UNMATCHED. Thank you for understanding what constitutes an excellent product."



Long Silicone Loaf Soap Mold Customer Review - Bryan, 11/2013

PLASTIC SOAP MOLDS.

MELT & POUR - COLD PROCESS - HOT PROCESS

Dove of Peace Soap Mold (MW 71)

MILKY WAY PLASTIC MOLDS

Apple Guest Soap Mold (MW152) Arabesque Heart Soap Mold (MW 130) Arabesque Soap Mold (MW 03) Art Nouveau Tiles Soap Mold (MW 55) Assorted 4 in 1 Guest Soap Mold (MW 103) Assorted 4 in 1 Soap Mold (MW 40) Baby Hearts Guest Soap Mold (MW 56) Bamboo Soap Mold (MW 57) Bee & Blossoms Soap Mold (MW 58) Bee & Flower Soap Mold (MW 59) Bee and Honeycomb Soap Mold (MW 07) Bee Fancy Soap Mold (MW 41) Bee Skep Soap Mold (MW 60) Bicycle Soap Mold (MW 53) Boots and Spurs Soap Mold (MW 61) Bugs Guest Soap Mold (MW 90) Butterfly Guest Soap Molds (MW 36) Butterfly Soap Mold (MW 31) Cameo Soap Mold (MW 42) Candies Guest Soap Mold (MW 62) Cat Sleeping Soap Mold (MW 91) Celtic Circle Soap Mold (MW 63) Celtic Clover Soap Mold (MW 64) Celtic Guest Soap Mold (MW 153) Celtic Heart Soap Mold (MW 65) Celtic Knots Guest Soap Mold (MW 92) Celtic Lace Soap Mold (MW 66) Celtic Oval Soap Mold (MW 67) Christmas Tree Decorated Soap Mold (MW 93) Christmas Tree Oval Soap Mold (MW 94)

Chrysanthemum Soap Mold (MW 32)
Citrus Guest Soap Mold (MW 154)
Clover Guest Soap Mold (MW 46)
Conch Soap Mold (MW 20)
Cornucopia Soap Mold (MW 173)
Cow and Calf Soap Mold Tray (MW 79)
Cow Soap Mold (MW 68)
Daffodils Soap Mold (MW 69)
Dinos Soap Mold (MW 70)
Dog Bone Soap Mold (MW 19)
Dog Sitting Soap Mold (MW 95)

Dolphins Soap Mold (MW 38)

Domed Wave Soap Mold (MW 28)

Dragonfly Soap Mold (MW 72) Eggs in a Basket Soap Mold (MW 147) Filigree Bee Soap Mold (MW 01) Fir Tree Soap Mold Tray (MW 96) Fish Soap Mold (MW 39) Fleur de Lis Guest Soap Mold (MW 155) Fleur de Lis Soap Mold Tray (MW 12) Floral Heart Soap Mold (MW 73) Floral Ovals Soap Mold (MW 74) Flowers Cut Cookie Mold (MW 43) Flowers Guest Soap Mold (MW 45) Frog Soap Mold (MW 169) Fruit Guest Soap Mold Tray (MW 97) Garden Seeds Soap Mold (MW 75) Gift Box 2 Soap Mold (MW 76) Gingerbread Man Soap Mold (MW 13) Goat Head Soap Mold (MW 78) Goat Milk Bar Soap Mold (MW 77) Goat Milk Guest Tray Soap Mold (MW 09) Goat Sleeping Soap Mold (MW 98) Goat Standing Soap Mold (MW 24) Goats Milk Soap Mold Tray (MW 21) Goldfish Guest Soap Mold (MW 99) Gone Fishing Soap Mold (MW 80) Good Dogs 2 Soap Mold (MW 171) Good Dogs Soap Mold (MW 168) Goose Soap Mold (MW 165) Gothic Florals Soap Mold Tray (MW 11) Grapes & Leaves Soap Mold Tray (MW 100) Guest VW Bug Car Soap Mold (MW 170) Halloween 1 Soap Mold (MW 82) Halloween 2 Soap Mold (MW 81) Handmade Guest Tray Soap Mold (MW 22) Handmade Large Soap Mold Tray (MW 144) Handmade Soap Mold Tray (MW 15) Happy Holidays Soap Mold (MW 83) Heart with Doves Soap Mold (MW 84) Heart with Roses Soap Mold (MW 85) Heart with Tulips Soap Mold (MW 131) Hearts Carved Soap Mold Tray (MW 102) Hearts Floral Soap Mold (MW 44) Hearts Guest Soap Mold (MW 47) Hearts with Arrow Soap Mold Tray (MW 104) Hibiscus Soap Mold (MW 05) Hibiscus Soap Mold Tray (MW 150) Holly Soap Mold (MW 86) Honeybee Guest Soap Mold (MW 156) Honeybee Guest Soap Mold Tray (MW 105) Horse Running Soap Mold (MW 106) Horse Soap Mold (MW 87) Hummingbird Soap Mold (MW 107) Iris Soap Mold (MW 34) Kids Amphibians Guest Soap Mold (MW 108) Kids Critters 1 Guest Soap Mold (MW 109) Kids Critters 2 Guest Soap Mold (MW 110) Kids Critters 3 Guest Soap Mold (MW 111) Kids Critters 4 Guest Soap Mold (MW 112) Kids Critters 5 Guest Soap Mold (MW 101) Kids Reptiles Guest Soap Mold (MW 113) Kids Spaceships Soap Mold (MW 114) Knots Soap Mold Tray (MW 115) Lavender Guest Rectangle Soap Mold (MW 33) Lavender Soap Mold Tray (MW 117) Lavender Wild Soap Mold (MW 118) Leaf Guest Soap Mold (MW 157) Leaves Guest Soap Mold (MW 48) Lilies Soap Mold (MW 119) Lilypad Soap Mold (MW 120) Little Birds Guest Soap Mold (MW 49) Lotus Blossom Guest Soap Mold (MW 158) Massage Egg Soap Mold (MW 121) Nautical Soap Mold (MW 122) Nouveau Flowers Soap Mold Tray (MW 164) Oatmeal Rounded Soap Mold (MW 123) Oliva Soap Mold (MW 124) Olive Oil Soap Mold Tray (MW 06) Op Art Soap Mold Tray (MW 125) Ornaments Soap Mold (MW 02) Paisley Soap Mold Tray (MW 126) Paw Prints Soap Mold (MW 14) Paw Prints Soap Mold Tray (MW 37) Pea Pods Guest Soap Mold (MW 35) Peace Globe Soap Mold (MW 127) Pine Cone Guest Soap Mold (MW 159) Pinecone Soap Mold (MW 128) Pinecones & Poinsettas Guest Mold (MW 50) Pinecones Soap Mold Tray (MW 129)

MORE PLASTIC MOLDS.

MELT & POUR - COLD PROCESS - HOT PROCESS

MILKY WAY CONT.

Pumpkin Guest Soap Mold (MW 160) Rectangle Basic Soap Mold Tray (MW 23) Rectangle Guest Soap Mold Tray (MW 27) Rectangle Large Soap Mold Tray (MW 142) Ribbons Soap Mold Tray (MW 132) Roses Guest Soap Mold (MW 51) Sand Dollar Soap Mold (MW 166) Save the Honeybees Soap Mold (MW 30) Seasons Greetings Soap Mold (MW 133) Shamrock Soap Mold (MW 134) Shanti Soap Mold (MW 149) Sheep Soap Mold (MW 135) Shell Guest Soap Mold (MW 161) Shells 3 Soap Mold Tray (MW 167) Sleigh Soap Mold (MW 136) Snowflake 2 Soap Mold (MW 26) Snowflake 3 Soap Mold (MW 174) Snowflake Guest Soap Mold (MW 17) Snowman & Gingerbread Man Guest Mold Spiral Flower Guest Soap Mold (MW 162) Spooks Soap Mold Tray (MW 172) Square Basic Soap Mold Tray (MW 16) Square Large Soap Mold Tray (MW 143) Star Soap Mold (MW 138) Stars Soap Mold Tray (MW 175) Strawberry Guest Soap Mold (MW 163) Sun & Moon Guest Soap Mold (MW 54) Sun and Moon Tray Mold (MW 116) Sunflower Soap Mold (MW 139) Thanksgiving Soap Mold (MW 140) Tree of Life Guest Soap Mold Tray (MW 148) Tropical Vines Tray Soap Mold (MW 04) Turtle Soap Mold (MW 141) Two Gents Soap Mold (MW 146) Victorian Heart Soap Mold (MW 25) Yin Yang Soap Mold (MW 29)



CRAFTER'S CHOICE® PLASTIC MOLDS

Apple with Leaf Soap Mold (CC 178) Baby Bootie Soap Mold (CC 182) Cherub Soap Mold (CC 171) Cross Soap Mold (CC 181) Heart Wedding Rings Soap Mold (CC 169) Horse Shoes Soap Mold (CC 184) Lighthouse Soap Mold (CC 175) Loaf - Plastic Soap Mold (CC 136) Lobster Soap Mold (CC 168) Massage Bar Soap Mold (CC 141) Nautical Anchor Soap Mold (CC 170) Scallop Shell Soap Mold (CC 173) Star Soap Mold (CC 186) Stork with Bundle Soap Mold (CC 174) Liquid Plastic Loaf - Long Wood Soap Mold Loaf - Plastic Soap Mold (CC 136) Silicone Rubber Part A & B Tray Soap Mold: 12 Beveled Rectangle (CC 116) Tray Soap Mold: 12 Beveled Square (CC 101) Tray Mold: 24 Beveled Rectangle (CC 123) Tray Soap Mold: 24 Beveled Square (CC 117)

Crafter'sChoice®



"I love these for my mp soap, makes a great gift. Very popular mold I'm glad I got it!!"

> Pumpkin Guest Soap Mold (MW 160) Customer Review - Timothy 9/2014





"When I can.I like for customers to visually recognize what kind of soap they are getting. There is no mistaking this is an oatmeal soap. I made this up today and am very pleased with these soaps. Highly recommend."

Oatmeal Rounded Soap Mold (MW 123) Customer Review - Linda 4/2014



FRAGRANCE OILS.

STANDARD - SPECIALTY - PREMIUM - TOP QUALITY FRAGRANCES

WE DO NOT COST REDUCE, DILUTE OR CUT OUR FRAGRANCE OILS WITH INEXPENSIVE ADDITIVES TO REDUCE THE PRICE BECAUSE THAT WILL IMPACT THE QUALITY OF YOUR PRODUCT. ALL OF OUR FRAGRANCE OILS ARE PACKAGED IN AMBER GLASS BOTTLES TO PRESERVE THE PRODUCT.



RECEIVE UP TO

5 FREE FRAGRANCE OILS & 5 FREE COSMETIC COLORS

ALL ORDERS OVER \$50 QUALIFY FOR A FREE SAMPLE SIZE COSMETIC COLOR INCLUDED IN YOUR ORDER.



FRAGRANCE OILS

SHOP STANDARD SCENTS

Almond Fragrance Oil 86 Apple Caramel Crunch Fragrance Oil 558 Apple Orchard Fragrance Oil 273 Apple Pie Fragrance Oil 475 Bamboo Fragrance Oil 253 Banana Coconut Fragrance Oil 325 Banana Fragrance Oil 183 Beach Daisies Fragrance Oil 456 Bergamot & Mandarin* Fragrance Oil 190 Berries & Cream Fragrance Oil 302 Berry Vanilla* Fragrance Oil 643 Black Amber Musk Fragrance Oil 547 Blood Orange Fragrance Oil 254 Blueberry Fragrance Oil 621 Brown Sugar Fragrance Oil 636 Bubble Gum* Fragrance Oil 107 Cherry Almond Fragrance Oil 132 Chestnuts & Brown Sugar FO 402 Cinnabun Fragrance Oil 300 Clean Laundry Fragrance Oil 331 Clove Fragrance Oil 237 Cookie & Cream Pie Fragrance Oil 501 Cotton Candy Fragrance Oil 124 Cotton Candy Twist Fragrance Oil 826 Crackling Firewood Fragrance Oil 618 Cucumber Mint Fragrance Oil 312 Cupcake Fragrance Oil 360 Dewberry Fragrance Oil 378 Dreamsicle Fragrance Oil 228 Eucalyptus Fragrance Oil 244 French Vanilla Fragrance Oil 639 French Vanilla Pear Fragrance Oil 271 Fudge Brownie Fragrance Oil 299 Garden Mint* Fragrance Oil 319 Goat Milk & Honey Fragrance Oil 255 Green Apple Fragrance Oil 266 Guava Fig Fragrance Oil 560 Hazelnut Cappuccino Fragrance Oil 164 Honeysuckle Hollow Fragrance Oil 301 Hot Apple Pie Fragrance Oil 333 Indonesian Teakwood Fragrance Oil 369 Irish Coffee Fragrance Oil (Special Order) Island Nectar* Fragrance Oil 137 Kiwi Strawberry Fragrance Oil 497 Lavender & Basil Fragrance Oil 629 Lavender Fragrance Oil 91 Lemongrass Green Tea Fragrance Oil 425 Lilac in Bloom Fragrance Oil 87 Mango Papaya Fragrance Oil 93 Maple Pecan Streusel Fragrance Oil 303

Maraschino Cherry Fragrance Oil 181 Margarita Lime Fragrance Oil 472 Melon Ball Fragrance Oil 467 Moroccan Mint Fragrance Oil 430 Mulberry Fragrance Oil 185 Nantucket Briar* Fragrance Oil 350 Orange Cranberry Fragrance Oil 274 Orange Cream Vanilla Fragrance Oil 388 Passionfruit Nectarine Fragrance Oil 438 Peony* Fragrance Oil 424 Pink Berry Mimosa Fragrance Oil 440 Pink Grapefruit Fragrance Oil 97 Purely Peppermint Fragrance Oil 278 Rainforest Fragrance Oil 502 Sage & Citrus Type Fragrance Oil 445 Sand Dune Fragrance Oil 332 Sandalwood Incense Fragrance Oil 168 Santa's Pipe Fragrance Oil 516 Sea Kelp & Agave Fragrance Oil 336 Sex in the Shower Fragrance Oil 429 Soothing Sandalwood Fragrance Oil 449 South Pacific Waters Fragrance Oil 564 Sparkling Mojito* Fragrance Oil 487 Spiced Cranberry Fragrance Oil 149 Stormy Nights Type Fragrance Oil 313 Strawberries & Cream Fragrance Oil 286 Strawberry Jam Fragrance Oil 156 Sun Dried Cotton Fragrance Oil 471 Sunflower Type Fragrance Oil 306 Tropical Spice* Fragrance Oil 488 Tropical Vacation Fragrance Oil 281 Vanilla Blossom Fragrance Oil 480 Vanilla Buttercream Fragrance Oil 339 Vanilla Fragrance Oil 121 Vanilla Hazelnut Fragrance Oil 469 Vanilla Lavender Fragrance Oil 131 Vineyard Type Fragrance Oil 293 Water Lily* Fragrance Oil 777 Water Orchid Fragrance Oil 338 White Gardenia Flowers Fragrance Oil 98

CALL FOR PRICING CALL 1.800.359.0944

Pricing also available at wholesalesuppliesplus.com



CRAFTER'S CHOICE®

BROWN SUGAR FRAGRANCE OIL 636

"Realistic! This is a nice warm fragrance. It's not ooey, gooey, sticky sweet. It smells authentic."

Customer Review - Denise 12/2013





CRAFTER'S CHOICE®

VANILLA BLOSSOM FRAGRANCE OIL 480

"Wow! I really love this one. A very alluring fragrance. This will be great in bath products."

Customer Review - Alicia 3/2009





CRAFTER'S CHOICE®

APPLE CARAMEL CRUNCH FRAGRANCE OIL 558 "You can smell the apple and the caramel!

Customer Review - Carla 9/2013





CRAFTER'S CHOICE® CINNAMON FRAGRANCE OIL 828

"Love the scent! Good for year round but especially now that Fall is just around the corner!"

Customer Review - Alysa 8/2014



FRAGRANCE OILS

SHOP PREMIUM SCENTS

Abalone & Sea Fragrance Oil 314 Absinthe* Fragrance Oil 177 Acai Berries & Satin* Fragrance Oil 415 Agave Nectar Odor Neutralizing FO 426 Almond & Honey Fragrance Oil 143 Aloha Waikiki* Fragrance Oil 220 Alpine Frost Fragrance Oil 752 Amaretto Cocoa Fragrance Oil 769 Amber Fragrance Oil 235 Angel Food Cake Type Fragrance Oil 681 Apple & Cinnamon* Fragrance Oil 248 Apple Balsam Pine Fragrance Oil (152) Apple Jack N' Peel Type Fragrance Oil 148 Apple Mango Tango* Fragrance Oil 524 Apple N Spice Fragrance Oil 363 Apples & Acorns Fragrance Oil 534 April Showers Fragrance Oil (264) Aqua Spa Fragrance Oil 340 Autumn Breeze Fragrance Oil 535 Autumn Spice Fragrance Oil 491

Baby Bee Buttermilk* Fragrance Oil 442 Baby Powder Fragrance Oil 498 Bamboo Lotus Fragrance Oil 117 Bamboo Teak Fragrance Oil 283 Barely Bacon Brittle Fragrance Oil 798 Basil Fragrance Oil 236 Bayberry* Fragrance Oil 568 Be Delicious Blossom* Fragrance Oil 334 Beach Type Fragrance Oil 88 Beautiful Day* Fragrance Oil 734 Bedtime Bath Type Fragrance Oil 361 Bella's Kiss Fragrance Oil 645 Beneath the Stars Fragrance Oil 341 Berried Treasure Fragrance Oil 521 Birthday Cake Fragrance Oil 275 Black Cashmere Fragrance Oil 351 Black Cherry Merlot Fragrance Oil 362 Black Pepper* Fragrance Oil 595 Black Tie Fragrance Oil 118 Blackberry Bordeaux Fragrance Oil 194 Blood Orange & Goji Fragrance Oil 805 Blueberry Lemon Verbena Fragrance Oil 370 Blueberry Muffin Fragrance Oil 785 Butterfly Orchid Fragrance Oil 623 Butterscotch Fragrance Oil 172 Cafe Latte Fragrance Oil 187 Calla Lily* Fragrance Oil 328 Calypso Sun* Fragrance Oil 689 Candy Crush Fragrance Oil 382 Caramel Pecan Type Fragrance Oil 416 Caribbean Chocolate Fragrance Oil 167 Caribbean Coconut Fragrance Oil 108 Caribbean Escape* Fragrance Oil 495 Caribbean Smoothie Fragrance Oil 383 Cashmere Glow* Fragrance Oil 596 Cashmere Woods Fragrance Oil 700 Champagne Kisses Fragrance Oil 184 Chardonnay Wine Fragrance Oil 482 Cherry Vanilla Fragrance Oil 188 Chestnuts & Cherries Fragrance Oil 772 Chocolate Devils Food Cake FO 189 Chocolate Drizzle Fragrance Oil 344 Chocolate Lavender Fragrance Oil 601 Chocolate Type Fragrance Oil 441 Christmas Eve Cookies Fragrance Oil 507 Christmas Woods Fragrance Oil 764 Christmas Wreath Type Fragrance Oil 508 Cinnamon Candies Fragrance Oil 284 Cinnamon Fragrance Oil 828 Citrus Cilantro Type Fragrance Oil 548 Coconut Fragrance Oil 94 Coconut Milk Fragrance Oil 821 Coffee Bar Fragrance Oil 751 Confetti Cake Fragrance Oil 648 Cool Cucumber Fragrance Oil 186 Cottage Breeze Type Fragrance Oil 691 Cranberry Fizz Fragrance Oil 356 Cranberry Fragrance Oil 282 Crazy Caramel Corn* Fragrance Oil 396

Cucumber & Fresh Mint Fragrance Oil 409 Cucumber Melon Fragrance Oil 122 Dancing Waters* Fragrance Oil 686 Deluxe Vanilla Fragrance Oil 179 Dirt Fragrance Oil 126 Dirty Dawg Fragrance Oil 145 Dog Dayz Fragrance Oil 397 Dreams Unlimited* Fragrance Oil 546 Dulce Caramelo* Fragrance Oil 573 Dune Grass Type Fragrance Oil 146 Ed Hardy for Women* Fragrance Oil 696 Edward's Temptation Fragrance Oil 646 Egyptian Jasmine Fragrance Oil 417 English Tea Rose Fragrance Oil 613 Exotic Coconut* Fragrance Oil 112 Fabuloso Lavender* Fragrance Oil 386 Farmer's Market Baby Bibb FO 448 Farmer's Market Sweet Strawberry FO 678 Farmer's Market Vine Ripe Tomato Fragrance Farmhouse Cider Fragrance Oil 262 Fifty Shades Fragrance Oil 125 Fig & Rosemary Fragrance Oil 468 First Rain Type Fragrance Oil 374 Fisherman Fragrance Oil 496 Forever Red* Fragrance Oil 599 Frasier Fir Fragrance Oil 311 Fresh Bamboo* Fragrance Oil 349 Fresh Brewed Coffee Fragrance Oil 151 Fresh Ginger Lime* Fragrance 130 Fresh Picked Apple* Fragrance Oil 165 Fresh Picked Blackberry* FO 505 Fresh Picked Blueberry* FO 309 Fresh Picked Pears Fragrance Oil 749 Fresh Picked Raspberry* FO 644 Fresh Picked Strawberry* FO 517 Fresh Picked Watermelon* FO 642 Fresh Vanilla* Fragrance Oil 263 Freshly Zested Lemon Fragrance Oil 630 Frosted Cranberry Fragrance Oil 657 Fruit Loops Fragrance Oil 294 Gain* Fragrance Oil 261 Galactic Grape Fragrance Oil 616 Gardenia* Fragrance Oil 158 Georgia Peach Fragrance Oil 159 Ginger Spice Fragrance Oil 161 Gingersnap Cookies Fragrance Oil 243 Gingham Apple* Fragrance Oil 758 Goji Berry Bliss Fragrance Oil 557 Goody Goody Gum Drops Fragrance Oil 761 Grape Fragrance Oil 549 Grape Soda Fragrance Oil 257 Grapefruit Lily Fragrance Oil 391 Guavaberry Goji Fragrance Oil 760 Harvest Ale Fragrance Oil 486 Hawaiian Breeze* Fragrance Oil 735 Hawaiian Coconut Fragrance Oil 171 Hemp Fragrance Oil 506 Ho-Ho-Ho Fragrance Oil 406

Home Sweet Home* Fragrance Oil 570 Honey & Patchouli Fragrance Oil 509 Honey & Shea Type Fragrance Oil 572 Honey Almond* Fragrance Oil 115 Honey Bear Fragrance Oil 198 Honeysuckle & Nectar Fragrance Oil 729 Honeysuckle Blossom* Fragrance Oil 697 Honeysuckle Gardenia Fragrance Oil 757 Hot Buttered Rum Fragrance Oil 523 Hot Cocoa Fragrance Oil 539 Hyacinth Fragrance Oil (242) Hydrangea Fragrance Oil 226 Island Breeze Odor Neutralizing FO 346 Island Colada* Fragrance Oil 522 Island Fever Fragrance Oil 740 Island Margarita* Fragrance Oil 694 Japanese Cherry Blossom* FO 695 Jelly Doughnut Fragrance Oil 556 Jingle Bell Ale Fragrance Oil 527 Karma* Fragrance Oil 654 Lavender & Peach Fragrance Oil 718 Lavender Sage Type Fragrance Oil 622 Leather Fragrance Oil 530 Lemon Drop Cookies Fragrance Oil 280 Lemon Lavender Type Fragrance Oil 176 Lemon Poundcake Fragrance Oil 173 Lemon Seed & Parsley Fragrance Oil 577 Lick Me All Over Fragrance Oil 490 Lime Mint Fragrance Oil 427 Madagascar Black Pepper Fragrance Oil Magnolia Fragrance Oil 355 Mahogany Teakwood* Fragrance Oil 559 Make A Wish Fragrance Oil 767 Mango Berry Tea Odor Neutralizing FO 342 Mango Cilantro* Fragrance Oil 157 Mango Coconut Fragrance Oil 116 Mango Fragrance Oil 178 Mango Tango Twist Fragrance Oil 324 Maple Bacon Bars Fragrance Oil 797 Market Peach* Fragrance Oil 759 Marshmallow Fragrance Oil 566 Meet Me In Tahiti* Fragrance Oil 600 Meyer Lemon Fragrance Oil 323 Mid Summers Night* Fragrance Oil 454 Mistletoe Type Fragrance Oil 567 Monoi de Tahiti Fragrance Oil 127 Moonlight Path* Fragrance Oil 316 My Main Squeeze Fragrance Oil 555 Mystical Woods Fragrance Oil 763 Nag Champa Fragrance Oil 304 Naughty or Nice Fragrance Oil 799 Neapolitan Ice Cream Fragrance Oil 641 Neroli Fragrance Oil 619 Noel Type Fragrance Oil 392 North Pole Fragrance Oil 403 O' Christmas Tree Fragrance Oil 514 Oatmeal n' Honey Fragrance Oil 660 Oatmeal Stout Fragrance Oil 627

Oatmeal, Milk & Honey Fragrance Oil 105 Ocean Rain Fragrance Oil 106 Ocean Water Type Fragrance Oil 439 Orange Clove - Low Cost 632 Orange Guava Odor Neutralizing FO 433 Orange Sapphire* Fragrance Oil 541 Paradise Daiquiri* Fragrance Oil (Spec Ordr) Passionada Fragrance Oil 366 Patchouli Fragrance Oil 102 Peach Bellini* Fragrance Oil 633 Peach Jubilee Fragrance Oil 389 Pear Ouince Fragrance Oil 780 Peppermint Bark Fragrance Oil 747 Peppermint Candy Fragrance Oil 200 Peppermint Cocoa Fragrance Oil 765 Peppermint Cream Fragrance Oil 272 Pikake Flowers Fragrance Oil 193 Pineapple Cilantro Fragrance Oil 788 Pineapple Mango* Fragrance Oil 515 Pineapple Punch* Fragrance Oil 229 Pink Champagne Fragrance Oil 203 Pink Chiffon Fragrance Oil 750 Pink Cotton Candy Fragrance Oil 219 Pink Lemonade Fragrance Oil 446 Pink Panties Fragrance Oil 658 Pink Sangria* Fragrance Oil 692 Pink Sugar Type Fragrance Oil 538 Pink Watermelon Apricot FO 578 Pistachio Macaroon Fragrance Oil 756 Polynesian Hibiscus Fragrance Oil 766 Pomegranate & Sweet Orange* FO 500 Pomegranate Apple Fragrance Oil 635 Pomegranate Cider Fragrance Oil 659 Pomegranate Fragrance Oil 276 Pumpkin Caramel Latte* Fragrance Oil 528 Pumpkin Lager Fragrance Oil 663 Pumpkin Pecan Waffles Fragrance Oils 790 Pumpkin Pickin Fragrance Oil 783 Pure Amber Fragrance Oil 637 Pure Rain Type Fragrance Oil 434 Rainforest Sugarcane Fragrance Oil 295 Raspberry Blitz Fragrance Oil 221 Red Hibiscus & Acai Fragrance Oil 359 Revitalizing Rosemary Mint FO 209 Rockin' Raspberry Fragrance Oil 666 Romance Type Fragrance Oil 210 Rootbeer Float Fragrance Oil 631 Rose Garden Fragrance Oil 211 Rosewood Fragrance Oil 685 Sage & Cinnamon Type Fragrance Oil 580 Sandalwood Patchouli Fragrance Oil 810 Santa's Tree Farm Fragrance Oil 529 Satsuma Guava Fragrance Oil 398 Satsuma* Fragrance Oil 612 Sea of Love Fragrance Oil 394 Seaside Escape* Fragrance Oil 651 Sex on the Beach Fragrance Oil 218 Sexy Little Things* Fragrance Oil 249

Shea & Coconut Fragrance Oil 638

Snickerdoodle Cookie Fragrance Oil 285 Sparkling Plum Fragrance Oil 230 Spiced Chestnut* Fragrance Oil 554 Spiced Pumpkin Fragrance Oil 776 Strawberry Shortcake Fragrance Oil 607 Sugar & Spice Fragrance Oil 364 Sugar Cookie Gourmet Fragrance Oil 287 Sugar Leaf Fragrance Oil 493 Summer Ale Fragrance Oil 733 Sun Ripened Raspberry* FO 227 Sweet Honevsuckle* Fragrance Oil 120 Sweet Juicy Pear Fragrance Oil 231 Sweet on Paris* Fragrance Oil 579 Sweet Potato & Brown Sugar F0748 Sweet Pumpkin Spice Fragrance Oil 532 Sweet Rain Fragrance Oil 561 Sweet Vanilla Chai Fragrance Oil 774 Three Wise Men Fragrance Oil 318 True Lilac Fragrance Oil 96 Tuscan Herb Fragrance Oil 753 Tuscan Olive Leaf Fragrance Oil 787 Twigs & Berries Fragrance Oil 677 Twilight Woods for Men* Fragrance Oil 693 Urban Cowbov Fragrance Oil 754 Vanilla Almond Fragrance Oil 624 Vanilla Bacon Milkshake Fragrance Oil 793 Vanilla Bean Fragrance Oil 240 Vanilla Cream Fragrance Oil 241 Vanilla Musk Fragrance Oil 773 Vanilla Swirl Fragrance Oil 420 Vanilla Verbena* Fragrance Oil 650 Verbena & Lemon Type Fragrance Oil 574 Victorian Rose Fragrance Oil 483 Warm Vanilla Sugar* Fragrance Oil 310 Watermelon Infusion Fragrance Oil 144 Watermelon Lemonade Fragrance Oil 755 Watermelon Mania Fragrance Oil 277 Wedding Cake Fragrance Oil 562 Wedding Day Type Fragrance Oil 246 White Chocolate Raspberry FO 238 White Christmas Type Fragrance Oil 569 White Pineapple Fragrance Oil 354 White Tea Fragrance Oil 381 White Truffle Raspberry Fragrance Oil 634 Wild Berry Tulips* Fragrance Oil 603 Wild Currant & Sandalwood FO 582 Wild Peach Poppies* Fragrance Oil 817 Wild Rose Fragrance Oil 771

CALL FOR PRICING CALL 1.800.359.0944

Pricing also available at wholesalesuppliesplus.com

FRAGRANCE OILS

SHOP SIGNATURE SCENTS

A Mother's Love Fragrance Oil (252) Amazing Style* Fragrance Oil 676 Amber Romance* Fragrance Oil 827 Angel* Fragrance Oil 443 Apricot & Fig Type Fragrance Oil 463 Apricot Freesia Fragrance Oil 155 Asian Plum Fragrance Oil 268 Autumn Lodge* Fragrance Oil 401 Autumn Wreath* Fragrance Oil 545 Baby* Fragrance Oil 675 Baked Bread Fragrance Oil 824 Bamboo Sugar Cane* Fragrance Oil 552 Banana Nut Bread Fragrance Oil 375 Barber Shoppe Fragrance Oil 123 Bay Rum Fragrance Oil 129 Beach House Type Fragrance Oil 166 Beautiful Type Fragrance Oil 206 Bikini Beach Fragrance Oil (Special Order) Bird of Paradise Fragrance Oil 321 Black Cherry Fragrance Oil 453 Black Raspberry Vanilla* FO 89 Blackberry Amber* Fragrance Oil 825 Blackberry Sage Tea Fragrance Oil 180 Blooming Tulips Fragrance Oil 390 Bourbon Vanilla Type Fragrance Oil 462 Brown Sugar & Fig* Fragrance Oil 256 Bumped Off the Shelf Fragrance Oil 762 Burmese Wood Type Fragrance Oil 673 Butt Naked in Bed Fragrance Oil 444 Butterfly Flower* Fragrance Oil 290 Cabernet Sauvignon Wine FO 225 Cake Batter Ice Cream Fragrance Oil 457 Calming Water* Fragrance Oil 195 Cantaloupe Fragrance Oil 212 Caramel Woods Fragrance Oil 499 Cashmere & Cotton Fragrance Oil 492 Chamomile Fragrance Oil 823 Chanel Chance Type Fragrance Oil 436

Cherry Blossom* Fragrance Oil 192 Chocolate Mousse Fragrance Oil 251 Cinnamon Stick Fragrance Oil 267 Citrus Splash Fragrance Oil 419 Clean Cotton Type Fragrance Oil 335 Coco Cabana* Fragrance Oil 474 Coco Mademoiselle* Fragrance Oil 393 Coconut Lime Verbena* Fragrance Oil 92 Coffee Beans Fragrance Oil 320 Coffee Mocha Type Fragrance Oil 213 Cool Citrus Basil* Fragrance Oil 422 Cool Water For Men* Fragrance Oil 109 Cotton Blossom* Fragrance Oil 297 Country Apple* Fragrance Oil 476 Country Clothesline Odor Neutral FO 353 Cranberry Fig Fragrance Oil 385 Cucumber Melon* (2010 Edition) FO 647 Dark Kiss* Fragrance Oil 822 Double Mint Fragrance Oil 550 Dragons Blood Fragrance Oil 464 Drakkar Noir Type Fragrance Oil 447 Dream Angel* Fragrance Oil 478 Ed Hardy for Men* Fragrance Oil 553 Enchanted Apple* Fragrance Oil 373 Enchanted Orchid* Fragrance Oil 829 Endless Love* Fragrance Oil 376 Eucalyptus & Spearmint* FO 101 Fairy Dust Fragrance Oil 269 Falling In Love* Fragrance Oil 674 Farmer's Market Honeydew FO (Special Order) Festival of Lights Type Fragrance Oil 510 Fireside* Fragrance Oil 407 First Snow Fragrance Oil 404 Flowering Herb* Fragrance Oil 147 Forever Sunshine* Fragrance Oil 322 Frankincense Fragrance Oil 494 Freesia* Fragrance Oil 150 Fresh Cut Grass Fragrance Oil 153 Fresh Cut Roses Type Fragrance Oil 110 Fresh Flowers Fragrance Oil 481 Fresh Lemonade* Fragrance Oil 259 Fresh Linen* Fragrance Oil 154 Fresh Mint Type Fragrance Oil 620 Fresh Picked Pomelo Fragrance Oil 525

Fresh Picked Snap Peas Fragrance Oil 327 Freshwater Cucumber* Fragrance Oil 682 Frosted Snowdrops* Fragrance Oil 405 Gardenia Lily* Fragrance Oil 197 Ginger Orange* Fragrance Oil 461 Ginger Peach Type Fragrance Oil 423 Gingerbread Cookie Fragrance Oil 511 Gingerbread Fragrance Oil 162 Grapefruit Fragrance Oil 114 Green Aloe & Clover* Fragrance Oil 450 Green Tea & Cucumber* Fragrance Oil 466 Green Tea Type Fragrance Oil 163 Happy for Women Type Fragrance Oil 292 Heavenly* Fragrance Oil 368 Hello Sugar* Fragrance Oil 377 Holiday Berry Type Fragrance Oil 512 Honey Apple Fragrance Oil 279 Iced Tea Twist* Fragrance Oil 688 Intuition for Men Type Fragrance Oil 542 Island Kiss Type Fragrance Oil 503 Island Orchard Type Fragrance Oil 455 Jack Frost Type Fragrance Oil 317 Jacob's Desire Fragrance Oil 649 Jasmine Vanilla* Fragrance Oil 504 Jasmine* Fragrance Oil 270 Jolly Rancher Type Fragrance Oil 260 Juniper Breeze* Fragrance Oil 169 Killer Queen* Fragrance Oil 201 L de' Lolita Lempicka* Fragrance Oil 372 Lavender Breeze Fragrance Oil 223 Lavender Fields Fragrance Oil 99 Lemon Ice Fragrance Oil 265 Lemon Sugar Type Fragrance Oil 683 Lemon Verbena Mint Fragrance Oil 365 Lemon, Lemon, Lemon Fragrance Oil 205 Lemongrass Mint Fragrance Oil 379 Lemongrass Sage* Fragrance Oil 160 Lemongrass Verbena* Fragrance Oil 357 Light Blue* Fragrance Oil 531 Lily of the Valley Fragrance Oil 175 Lime, Basil, Mandarin* Fragrance Oil 418 London for Men Type Fragrance Oil 296 Love Spell* Fragrance Oil 90 Mad About You* Fragrance Oil 387 Mango Peach* 371



CRAFTER'S CHOICE® GINGER ORANGE* FRAGRANCE OIL 461

 $^{\star}\text{Compare}$ our fragrance to Bath and Body Works. Wholesale Supplies Plus is not affiliated or associated with Bath and Body Works.

"When I first received this I was taken a back by the smell of citrus. I added a small amount of sandalwood and let me tell you it flew out of my inventory. I will definitely be ordering more."

PRODUCT USED IN: Soap - Cold Process, Lotions, Creams & Body Butters, Massage Oils, Room & Linen Sprays



Customer Review - Nalisha, 5/2014

Mango Sorbet Type Fragrance Oil 614 Masculine Musk Fragrance Oil 182 Mayan Gold Fragrance Oil 347 Mediterranean Fig Type Fragrance Oil 551 Michael Kors for Women Type FO 222 Midnight Pomegranate* Fragrance Oil 111 Monkey Farts Fragrance Oil 95 Natures Rain Fragrance Oil (Spec Ordr) Night Blooming Jasmine* FO 784 Nutcracker Fragrance Oil 513 Oakmoss Fragrance Oil 473 Oakmoss Sandalwood Fragrance Oil 199 Olive* Fragrance Oil 437 Orange Burst Fragrance Oil 343 Orange Clove Fragrance Oil 690 P.S. I Love You* Fragrance Oil 626 Passionfruit & Pineapple Fragrance Oil 617 Peach Daiguiri Fragrance Oil 239 Peach Sangria Fragrance Oil 298 Peach Zinfandel Fragrance Oil 207 Pear Glace* Fragrance Oil 307 Pearberry* Fragrance Oil 196 Peppermint Stick Fragrance Oil 540 Perfect Pumpkin Fragrance Oil 452 Pina Colada Fragrance Oil 217 Pineapple Fragrance Oil 315 Pineapple Orchid* Fragrance Oil (Special Order) Pink Type Fragrance Oil - Revised 465 Plumeria* Fragrance Oil 459 Pomegranate* Fragrance Oil 544 Pumpkin Crunch II Fragrance Oil 672 Pumpkin Crunch ORIGINAL FO 191 Pumpkin Pie Type Fragrance Oil 408 Puppy Powder Fragrance Oil 326 Pure Seduction* Fragrance Oil 414 Raspberry Cabernet Fragrance Oil 291 Raspberry Cream Type Fragrance Oil 479

Sandalwood Fragrance Oil 104 Sandalwood Vanilla Fragrance Oil 214 Sands of Morocco Fragrance Oil 174 Sea Glass Fragrance Oil 215 Sea Island Cotton* Fragrance Oil 484 Seaside Cotton Odor Neutralizing FO 435 Secret Wonderland* Fragrance Oil 458 See* Fragrance Oil 721 Sensual Amber* Fragrance Oil 655 Sexy Sandalwood Fragrance Oil 680 Snuggles Fragrance Oil 477 Spa Tonic Fragrance Oil 384 Spa' taneous Fragrance Oil (Special Order) Sparkling Snowflake Fragrance Oil 518 Spring Rain Fragrance Oil 224 Straight Strawberry Fragrance Oil 234 Strawberries & Champagne* FO 247 Sugar Plum Fragrance Oil 410 Sugared Shortbread* Fragrance Oil 411 Sugared Spruce Fragrance Oil 412 Summer Melon Spritzer Fragrance Oil (Spec Ordr) Sun & Sand Type Fragrance Oil 128 Sun Ripened Strawberry Fragrance Oil 421 Sweet Pea* Fragrance Oil 308 Sweet Strawberry Type Fragrance Oil 432 Tangerine Fragrance Oil 232 Tobacco Caramel Type Fragrance Oil 543 Tomato* Fragrance Oil 431 Tranquil Sleep* Fragrance Oil 289 Tuberose Fragrance Oil 352 Twilight Woods* Fragrance Oil 615 Vanilla Bean Noel* Fragrance Oil 113 Vanilla Fig* Fragrance Oil 399

Velvet Sugar* Fragrance Oil 380 Vera Wang Type Fragrance Oil 565 Verbena* Fragrance Oil 348 Very Merry Cranberry* Fragrance Oil 400 Very Sexy For Men* Fragrance Oil 133 Very Sexy For Women* Fragrance Oil 451 Vetyver* Fragrance Oil 485 Violet Bouquet* Fragrance Oil 413 Viva La Juicy* Fragrance Oil 119 Watermelon Fragrance Oil 245 Whip Pumpkin Mousse* (Special Order) Whispering Mist* Fragrance Oil 367 White Citrus* Fragrance Oil 305 White Linen Type Fragrance Oil 563 White Tea & Ginger* Fragrance Oil 103 Wild Honeysuckle* Fragrance Oil 250 Windsong Balsam Pine Fragrance Oil 519 Wisteria Fragrance Oil (202) Witches Brew Type Fragrance Oil 520 Yuzu Fragrance Oil 537

ON TREND WITH SOAP & CANDLE

Wholesale Supplies Plus does their best to stay on trend with the handmade industry. They are constantly bringing in new fragrances and flavor oils



CALL FOR PRICING CALL 1.800.359.0944

Vanilla Noir* Fragrance Oil 628

Vanilla Oak Type Fragrance Oil 625

Pricing also available at wholesalesuppliesplus.com



Raspberry Lemonade* Fragrance Oil 428 Red Currant & Thyme* Fragrance Oil 460

Rice Flower & Shea* Fragrance Oil 233

Rio Glow* Fragrance Oil - Special Order Romance in Bed Fragrance Oil (Spec Ordr) Ruby Pomegranate Fragrance Oil 170

Relaxation Fragrance Oil 208

CRAFTER'S CHOICE® PERFECT PUMPKIN FRAGRANCE OIL 452

Sweet Autumn pumpkin topped with the perfect touch of cinnamon and clove. Sweet sugary maple adds the finishing touch to this fabulous fall fragrance.

"This is one of my favorites for winter. Great pumpkin fragrance just a hint of spice. Gets better with curing in the CP soap."



Customer Review - Christine, 12/2013



SAFE FOR LIP

SWEETENED FLAVOR OILS

Apple - Sweetened Flavor Oil 778
Candied Lemon Drop - Sweetened Flavor Oil 779
Carnival Cotton Candy - Sweetened Flavor Oil 575
Cherry Kiss - Sweetened Flavor Oil 781
CinnaMint - Sweetened Flavor Oil 698
Classic Watermelon - Sweetened Flavor Oil 800
Coconut Cream - Sweetened Flavor Oil 820

Creamy Caramel - Sweetened Flavor Oil 611
Double Bubble Gum - Sweetened Flavor Oil 808
Doublemint- Sweetened Flavor Oil 813
Dulce de Leche - Sweetened Flavor Oil 661
Grape - Sweetened Flavor Oil 809
Limeade - Sweetened Flavor Oil 665
Makin Bacon - Sweetened Flavor Oil 804
Melon - Sweetened Flavor Oil 807
Menthol - Sweetened Flavor Oil 722
Orange Creamsicle - Sweetened Flavor Oil 796
Peppermint - Sweetened Flavor Oil 818

Pink Lemonade - Sweetened Flavor Oil 814
Raspberry Glaze - Sweetened Flavor Oil 801
Strawberry Sorbet - Sweetened Flavor Oil 803
Sugared Strawberry - Sweetened Flavor Oil 812
Tupelo Honey - Sweetened Flavor Oil 670
Vanilla - Sweetened Flavor Oil 806
Vanilla Mint - Sweetened Flavor Oil 815
Wild Grape - Sweetened Flavor Oil 816

ONE-STOP SHOP FOR LIP BALMS.

LIP BALM BASES - COLORS - SWEETENERS

"Everyone loves this lip balm.

It is so easy to make. I just heat up, add my essential oils and pour into pot. It's an easy seller when people see they are all natural."

> All Natural & Paraben Free Lip Balm Base for Pots Customer Review - Michelle 6/2014



READY-TO-USE LIP BALM BASES

SO SIMPLE TO USE THIS BASE! JUST ADD YOUR FLAVOR. **COLOR & SWEETENER!**

CRAFTER'S CHOICE LIP BALM BASE FOR POTS

Soft, silky base that readily accepts flavor fragrance and color.

CRAFTER'S CHOICE LIP BALM BASE FOR STICKS

Ideal for lip products and lotion bars. Smooth base with conditioning feel. Readily accepts flavor fragrance, fragrance oil and color.

POPULAR MICAS FOR LIP BALM



RED ORANGE OIL LOCKING MICA SHIMMER



CORAL OIL LOCKING MICA SHIMMER



PINK SPARKLE MICA



CRIMSON SPARKLE MICA

PURE ESSENTIAL OILS.

CERTIFIED PURE - UNADULTERATED - ESSENTIAL OILS



PURE ESSENTIAL OILS

SHOP 100% PURE NATURAL ESSENTIAL OILS

Anise EO - Certified 100% Pure 720
Bergamot EO - Certified 100% Pure 731
Bitter Almond - Certified 100% Natural 587
Cedarwood EO- Certified 100% Pure 135
Cinnamon Leaf EO- Certified 100% Pure 702
Citronella EO - Certified 100% Pure 703
Clove Bud EO- Certified 100% Pure 704
Eucalyptus (80/82) EO - Certified 100% Pure 705
Eucalyptus (80/85) EO - Certified 100% Pure 142
Fir Needle EO- Certified 100% Pure 726
Geranium EO- Certified 100% Pure 732

Ginger EO- Certified 100% Pure 724 Grapefruit (Pink) EO - Certified 100% Pure 141 Grapefruit (White) EO - Certified 100% Pure 706 Lavandin EO- Certified 100% Pure 576 Lavender 30/32 EO- Certified 100% Pure 100 Lavender 40/42 EO- Certified 100% Pure 139 Lemon EO- Certified 100% Pure 140 Lemon Eucalyptus EO - Certified 100% Pure 598 Lemongrass EO- Certified 100% Pure 138 Lime EO- Certified 100% Pure 708 Litsea Cubeba EO- Certified 100% Pure 709 Orange (15x Clear) EO - Certified 100% Pure 602 Orange (Blood) EO - Certified 100% Pure 710 Orange (Sweet) EO - Certified 100% Pure 134 Patchouli EO - Certified 100% Pure 711 Peppermint (Natural) EO - Certified 100% Pure 712 Peppermint (Redist) EO - Certified 100% Pure 699

Rosemary EO - Certified 100% Pure 714 Spearmint EO - Certified 100% Pure 713 Tangerine EO - Certified 100% Pure 727 Tea Tree EO - Certified 100% Pure 136 Wintergreen EO - Certified 100% Pure 597 Ylang Ylang III EO - Certified 100% Pure 719

CALL FOR PRICING CALL 1.800.359.0944

Pricing also available at wholesalesuppliesplus.com

ESSENTIAL OIL BLENDS.

BLENDS OF PURE ESSENTIALS WITH FRAGRANCE OILS



ESSENTIAL OIL BLENDS

SHOP NATURAL ESSENTIAL OIL BLENDS

Basil, Sage & Mint - EO & FO Blend 687
Bergamot Grapefruit - EO & FO Blend 736
Bliss - Certified 100% Natural 669
Cedarwood Sage - EO & FO Blend 610
Chamomile & Lavender - EO & FO Blend 584
Chamomile Neroli - EO & FO Blend 609
Energizing - EO & FO Blend 605
Eucalyptus Spearmint - EO & FO Blend 608
Euphoria* - EO & FO Blend 591

Frankincense & Myrrh - EO & FO Blend 594
Headache - EO & FO Blend 586
Honey Almond - EO & FO Blend 741
Indigenous* - EO & FO Blend 588
Lavender* - EO & FO Blend 590
Lemon Sage Ginger - EO & FO Blend 743
Lemon Verbena - EO & FO Blend 715
Madagascar* - EO & FO Blend 589
Mother Earth - Certified 100% Natural 329
Muscle Rescue - EO & FO Blend 581
Orange, Cinnamon and Clove - EO & FO Blend 744
Rainforest - Certified 100% Natural 668
Rainforest* - EO & FO Blend 592
Relaxation - EO & FO Blend 745
Rosemary Peppermint - EO & FO Blend 739

Shampure* - EO & FO Blend 585 Sinus - EO & FO Blend 583 Sleep Time - EO & FO Blend 606 Summer Honey - Certified 100% Natural 395 Sweet Bay Rose - EO & FO Blend 604 Valencia* - EO & FO Blend 593

CALL FOR PRICING CALL 1.800.359.0944

Pricing also available at wholesalesuppliesplus.com

PACKAGING SUPPLIES.

BOTTLES, JARS, TINS & LIP TUBES IN ALL COLORS, SHAPES & SIZES







EVERYTHING YOU NEED FOR YOUR BATH & BODY BUSINESS.

WSP carries a regular line of plastic and glass bottles and jars in popular sizes and shapes so that the bottles you need are always in stock for your regular product line.







"Just gorgeous! These are crystal clear and are excellent for colored liquid soaps. Awesome product that is now a permanent fixture in my line!"



4 oz Clear Boston Round Plastic Bottle Customer Review - Jennifer, 9/2006

PLASTIC BOTTLES & TOPS.

PLASTIC BOTTLES IN MANY SHAPES, COLORS & SIZES

PLASTIC BOTTLES

15 ml Natural LDPE Boston Round - 15/415 15 ml Standard Natural LDPE Malibu 50 ml Clear & White PET Foamer 75 ml Clear & White PET Foamer 1 oz Clear Cosmo Oval Plastic Bottle 1 oz Clear Cylinder Round Plastic Bottle 1 oz Clear Rectangle Plastic Bottle 1 oz Clear Round Bullet Plastic Bottle 1 oz Frosted Airless Pump, Bottle & Top 1 oz Green Round Bullet Plastic Bottle 1 oz Natural Boston Round Plastic Bottle 1 oz Natural Cylinder Plastic Bottle 1 oz White Round Bullet Plastic Bottle 2 oz Amber Boston Round Plastic Bottle 2 oz Amber Bullet Plastic Bottle 2 oz Amber Cosmo Oval Plastic Bottle 2 oz Black Bullet Plastic Bottle 2 oz Black Cylinder Round Plastic Bottle 2 oz Blue Bullet Plastic Bottle - 20/410 2 oz Blue Cosmo Oval Plastic Bottle 2 oz Clear Boston Round Plastic Bottle 2 oz Clear Cosmo Oval Plastic Bottle 2 oz Clear Cylinder Round Plastic Bottle 2 oz Clear Round Bullet Plastic Bottle 2 oz Green Bullet Plastic Bottle 2 oz Natural Boston Round Plastic Bottle 2 oz Natural Cylinder Round Plastic 2 oz Standard Malibu Tottle Bottle 2 oz White Bullet Plastic Bottle 3.5 oz Natural Airless Pump Set 4 oz Amber Boston Round Plastic Bottle 4 oz Amber Bullet Plastic Bottle - 20/410 4 oz Amber Cosmo Oval Plastic Bottle 4 oz Black Bullet Plastic Bottle - 20/410 4 oz Black Cylinder Round Plastic Bottle 4 oz Blue Bullet Plastic Bottle 4 oz Blue Cosmo Oval Plastic Bottle

4 oz Clear Boston Round Plastic Bottle

4 oz Clear Cosmo Oval Plastic Bottle -4 oz Clear Cylinder Round Plastic Bottle 4 oz Clear Round Bullet Plastic Bottle 4 oz Clear Round Bullet Plastic Bottle 4 oz Green Bullet Plastic Bottle - 20/410 4 oz Natural Boston Round Plastic Bottle 4 oz Natural Cylinder Round Plastic 4 oz Standard Malibu Tottle 22/400 1.5" 4 oz White Bullet Plastic Bottle - 20/410 5 oz Natural Airless Pump, Bottle & Top 6 oz Natural Boston Round Plastic Bottle 8 oz Amber Boston Round Plastic Bottle 8 oz Amber Bullet Plastic Bottle - 24/410 8 oz Amber Cosmo Oval Plastic Bottle 8 oz Black Bullet Plastic Bottle - 24/410 8 oz Black Cylinder Round Plastic Bottle 8 oz Blue Bullet Plastic Bottle - 24/410 8 oz Blue Cosmo Oval Plastic Bottle 8 oz Clear Boston Round Plastic Bottle 8 oz Clear Cosmo Oval Plastic Bottle 8 oz Clear Cylinder Round Plastic Bottle 8 oz Clear Keuka Bottle Plastic Bottle 8 oz Clear Modern Boston Bottle 8 oz Clear Modern Round Plastic Bottle 8 oz Clear PET Honey Bear Bottle 8 oz Clear Round Bullet Plastic Bottle 8 oz Green Bullet Plastic Bottle 8 oz Natural Boston Round Plastic Bottle 8 oz Natural Cylinder Round Plastic 8 oz Pink Bullet Plastic Bottle - 24/410 8 oz Purple Bullet Plastic Bottle - 24/410 8 oz White Bullet Plastic Bottle - 24/410 8.5 oz Amber Table Top Bottle 8.5 oz Clear Table Top Bottle 16 oz Clear Round Bullet Plastic Bottle 16 oz Natural Cylinder Round Bottle 64 oz - 1/2 Gallon Natural Jug 38/400 0.75 oz Natural Twist-up Tube & Top 1 oz. Natural LDPE Cylinder Round Bottle 128 oz - 1 Gallon Natural Jug 8 oz Natural Modern Boston Bottle

BOTTLE TOPS, CAPS & LIDS

15/415 Black Smooth Basic Top Cap 15/415 White Smooth Flip Top Cap 20/410 Black & Natural Yorker Twist Open Top 20/410 Black Petite Treatment Pump Top - Clear Cap 20/410 Black Ribbed Basic Top Cap - F217 Liner 20/410 Black Ribbed Sprayer Top - Clear Cap 20/410 Black Smooth Disc Top Cap 20/410 Natural Plastic Bottle Orifice Reducer 20/410 Natural Ribbed Sprayer Top - Clear Cap 20/410 Natural Smooth Disc Top Cap 20/410 White Petite Treatment Pump Top - Clear Cap 20/410 White Ribbed Basic Top Cap - F217 Liner 20/410 White Ribbed Sprayer Top - Clear Cap 20/410 White Smooth Disc Top Cap 22/400 Black Flip Top Cap - 1.5 inch 22/400 Black Flip Top Cap - 2.0 inch 22/400 Natural Flip Top Cap - 1.5 inch 22/400 Natural Flip Top Cap - 2.0 inch 22/400 White Flip Top Cap - 1.5 inch 22/400 White Flip Top Cap - 2.0" (Scrub Opening) 24/410 Black & Natural Yorker Twist Open Top 24/410 Black Ribbed Basic Top Cap - F217 Liner 24/410 Black Ribbed ELITE Pump Top 24/410 Black Ribbed Sprayer Top - Clear Cap 24/410 Black Smooth Basic Top - F217 Liner 24/410 Black Smooth Disc Top Cap 24/410 Natural Mini Trigger Spraver 24/410 Natural Plastic Bottle Orifice Reducer 24/410 Natural Ribbed ELITE Pump 24/410 Natural Ribbed Sprayer & Clear Cap 24/410 Natural Smooth Disc Top 24/410 White & Silver Metal Sprayer & Clear Cap 24/410 White Ribbed Basic Top - F217 Liner 24/410 White Ribbed ELITE Pump Top 24/410 White Ribbed Sprayer & Clear Cap 24/410 White Smooth Basic Top Cap 24/410 White Smooth Disc Top Cap 28/400 Phenolic Black Top Cap - Polycone Liner

JARS & TOPS.

A VARIETY OF SHAPES, COLORS & SIZES

PLASTIC JARS

1/2 oz Clear PET Basic Plastic Jar - 33/400 1/4 oz LDPE Polycon - Black 1/4 oz LDPE Polycon - Natural 1/4 oz LDPE Polycon - White 1/4 oz White Double Wall Jar - 33/400 1 oz Clear PET Basic Plastic Jar - 38/400 2 oz Black Double Wall Plastic Jar - 58/400 2 oz Clear Basic Plastic Jar - 48/400 2 oz Clear Heavy Wall Plastic Jar - 58/400 2 oz White Double Wall Plastic Jar - 58/400 2 oz White LOW PROFILE Plastic Jar - 70/400 2 oz White Plastic Jar - 58/400 (Surplus) 3 oz Natural LOW PROFILE Plastic Jar & Top 4 oz Amber Basic Plastic Jar - 58/400 4 oz Black Double Wall Plastic Jar - 70/400 4 oz Blue Basic Plastic Jar - 58/400 4 oz Clear Basic Plastic Jar - 58/400 4 oz Clear Heavy Wall Plastic Jar - 70/400 4 oz Clear Powell Oval Plastic Jar - 58/400 4 oz Green Basic Plastic Jar - 58/400 4 oz White Basic Plastic Jar - 58/400 4 oz White Double Wall Plastic Jar - 70/400 16 oz Natural Ice Cream Tub & Natural Lid Set 16 oz White Ice Cream Tub & White Lid Set 8 oz Amber Basic Plastic Jar - 70/400 8 oz Black Double Wall Plastic Jar - 89/400 8 oz Blue Basic Plastic Jar - 70/400 8 oz Clear Basic Plastic Jar - 70/400 8 oz Clear Heavy Wall Plastic Jar - 89/400 8 oz Clear Powell Oval Plastic Jar - 70/400 8 oz Green Basic Plastic Jar - 70/400 8 oz White Basic Plastic Jar - 70/400 8 oz White Double Wall Plastic Jar - 89/400 16 oz Clear Basic Plastic Jar -89/400 4 oz Natural Classic Plastic Jar - 71 mm Top 6.5 oz Natural LOW PROFILE Jar and Top

TOPS FOR JARS

33/400 Black Ribbed Basic Top Cap - F217 Liner 33/400 Phenolic Black Top Cap - Polycone Liner 33/400 White Dome Basic Top Cap - F217 Liner 33/400 White Ribbed Basic Top Cap - F 217 Liner 33/400 White Straight Basic Top Cap - F217 Liner 38/400 Black Ribbed Basic Top Cap - F217 Liner 38/400 Gallon Jug Pump 38/400 Phenolic Black Top Cap - Polycone Liner 38/400 White Ribbed Top Cap - F217 Liner 38/400 White Straight Top Cap - F217 Liner 40 mm Table Top Foamer Pump Top - BLACK 40 mm Table Top Foamer Pump Top - WHITE 43/400 Black Ribbed Top Cap - F217 Liner 43/400 White Ribbed Top Cap - F217 Liner 48/400 Black Ribbed Top Cap - F217 Liner 48/400 White Ribbed Top Cap - F217 Liner 48/400 White Straight Top Cap - F217 Liner 58/400 Black Dome Top Cap - F217 Liner 58/400 Black Ribbed Top Cap - F217 Liner 58/400 Black Straight Top Cap - F217 Liner 58/400 Silver Metal Basic Top Cap - Foam Liner 58/400 White Dome Top Cap - F217 Liner 58/400 White Ribbed Top Cap - F217 Liner 58/400 White Straight Top Cap - F217 Liner 70/400 Black Dome Top Cap - F217 Liner 70/400 Black Ribbed Top Cap - F217 Liner 70/400 Black Straight Top Cap - F217 Liner 70/400 Silver Metal Basic Top Cap - Foam Liner 70/400 White Dome Top Cap - F217 Liner 70/400 White Ribbed Top Cap - F217 Liner 70/400 White Straight Top Cap - F217 Liner 71 mm Natural Top Cap - No Liner 89/400 Black Dome Top Cap - No Liner 89/400 Black Ribbed Top Cap - F217 Liner 89/400 Black Straight Top Cap - F217 Liner 89/400 White Dome Top Cap - F217 Liner 89/400 White Ribbed Top Cap - F217 Liner 89/400 White Straight Top Cap - F217 Liner

60

CLAMSHELLS, BATH BOMB MOLDS & SOAP CUPS.

SOAP CLAMSHELLS - SOAP CUPS - BATH BOMB MOLDS



CRAFTER'S CHOICE® CLAMSHELLS

Basket Weave Clamshell
Bath Bomb Ball Mold - 1.75" diameter (2 pc set)
Bath Bomb Ball Mold - 2.75" diameter (2 pc set)
Bee & Honeycomb Clamshell
Break-A-Way Clamshell
Celtic Heart Clamshell
Celtic Oval Clamshell
Celtic Rectangle Clamshell
Clamshell with Hinged Lid - 6 Small Cubes
Clamshell with Hinged Lid - 6 Medium Squares
Gingerbread Rectangle Clamshell
Lighthouse Rectangle Clamshell

Palm Tree Rectangle Clamshell Plain Heart Clamshell Plain Oval Clamshell Plain Rectangle Clamshell Snowflake Oval Clamshell Soap Cup - Rectangle Soap Cup - Round Victorian Heart Clamshell Victorian Oval Clamshell Victorian Rectangle Clamshell Wedding Rings Clamshell

"Fantastic product! So easy to use!"



Plain Rectangle Clamshell Customer Review - Kimberly 6/2004



CRAFTER'S CHOICE® SOAP CUPS

Crafters Choice™ Soap Cup - Rectangle Crafters Choice™ Soap Cup - Round

"Perfect size! Love these! These cups are so convenient. They make the process so quick and easy! Product ideas are endless."



Soap Cup - Round Customer Review - Sharon, 5/2014



CRAFTER'S CHOICE® BATH BOMB MOLD

Bath Bomb Ball Mold - 1.75" diameter (2 pc set) Bath Bomb Ball Mold - 2.75" diameter (2 pc set)

"In a word, awesome. My bath bombs came out perfectly. Because they can stay in the mold while hardening, they didn't develop warts. And the best part is, they pop right out - no sticking whatsoever."



Bath Bomb Ball Mold - 2.75" Diameter (2 PC Set) Customer Review - Barbara, 3/2014

SPECIALTY PACKAGING, BAGS & WRAP.

BAGS - SHRINK WRAP - RIBBONS - SOAP BOXES

BAGS, WRAP ETC

Embed Paper for Soap (Water Soluble Paper) Muslin Drawstring Bags - Large 5 x 7 70 mm Clear Disc Jar Liner (Flat) Bath Tea Bags (2.5" x 2.5") Bath Tea Bags (5" x 3.75") Black Curling Ribbon Brown Curling Ribbon Burgundy Curling Ribbon Citrus Green Curling Ribbon Clear Poly - Zip Close Bags 3 x 4 Clear Poly - Zip Close Bags 4 x 4 Clear Poly - Zip Close Bags 5 x 7 Clear Poly - Zip Close Bags 8 x 10 Clear Poly - Zip Close Bags 8 x 12 Clear Poly Bags - 10" x 3" (50 bags/pack) Clear Poly Bags - 11" x 5" x 3" (20 bags/pack) Clear Poly Bags - 4.75" x 3" (100 bags/pack) Clear Poly Bags - 6" x 3.75" (100 bags/pack) Clear Poly Bags - 9" x 4" x 2" (30 bags/pack) Clear Poly Bags 14 x 20 Crinkled Paper Filler - Brown Crinkled Paper Filler - Green (Sage) Crinkled Paper Filler - Ivory Crinkled Paper Filler - Pink (Bright) Handcrafted Seal/Label - Gold Embossed Heat Seal Sample Packet - Silver, 2 x 4.75 inches Heat Seal Travel Packet - Silver, 3 x 5 inches Heat Seal Zip Close Bag - Silver Front & Back Kraft Window Tin Tie Bag - 1/2 Pound (Medium) Lip Tube Arched Display Box - (NATURAL COLOR) Lip Tube Arched Display Box - (WHITE COLOR) Mold Bag Liner - Fits In Long Wood Soap Mold Muslin Drawstring Bags - Traditional 4 x 6 Natural Frost Handled Bag (12" x 15") Natural Frost Handled Bag (9" x 12")

Organza Bag - Gold (6.5" x 5") Organza Bag - Gold (9" x 5.5") Organza Bag - Ivory (4" x 3") Organza Bag - Ivory (6.5" x 5") Organza Bag - Ivory (9" x 5.5") Organza Bag - Lavender (4" x 3") Organza Bag - Lavender (6.5" x 5") Organza Bag - Lavender (9" x 5.5") Organza Bag - Light Blue (4" x 3") Organza Bag - Light Blue (6.5" x 5") Organza Bag - Light Blue (9" x 5.5") Organza Bag - Pink (4" x 3") Organza Bag - Pink (6.5" x 5") Organza Bag - Pink (9" x 5.5") Organza Bag - White (4" x 3") Organza Bag - White (6.5" x 5") Organza Bag - White (9" x 5.5") Pink Curling Ribbon Premium Glassine Bags (2 3/4" x 4 1/4") Premium Glassine Bags (4 1/2" x 6 3/4") Premium Glassine Bags (5 1/2" x 7 3/4") Press & Seal Liner - 20mm Press & Seal Liner - 22mm Press & Seal Liner - 24mm Press & Seal Liner - 33mm Press & Seal Liner - 38mm Press & Seal Liner - 48mm Press & Seal Liner - 58 mm Press & Seal Liner - 70 mm Press & Seal Liner - 89 mm Purple Curling Ribbon Red Curling Ribbon Royal Blue Curling Ribbon Semi Clear Handled Bag (12" x 7" x 22") Shredded Wood Excelsion Zip Pouch - Black with Window Zip Pouch - White with Window Zip Pouch: 1 oz. Clear Side & Silver Side Zip Pouch: 16 oz. Clear Side & Silver Side Zip Pouch: 2 oz. Clear on Both Sides

SHRINK WRAP BAGS

Shrink Wrap Flat Bags - 4 x 6 Shrink Wrap Flat Bags - 6 x 11 Shrink Wrap Flat Bags - 6 x 6

SHRINK WRAP BANDS

Shrink Wrap Bands - 20 x 82 (Slim Lip Tube) Shrink Wrap Bands - 28 x 63 (Round Lip Tube) Shrink Wrap Bands - 28 x 70 (Oval Lip Tube) Shrink Wrap Bands - 35 x 90 Shrink Wrap Bands - 40 x 40 Shrink Wrap Bands - 50 x 55 Shrink Wrap Bands - 57 x 55 Shrink Wrap Bands - 65 x 55 Shrink Wrap Bands - 80 x 55 Shrink Wrap Bands - 95 x 55 Shrink Wrap Bands - 102 x 102 (Soap Band) Shrink Wrap Bands - 115 x 55 Shrink Wrap Bands - 120 x 55 Shrink Wrap Bands - 135 x 55 Shrink Wrap Bands - 155 x 55

CRYSTAL CELLO BAGS

Shrink Wrap Bands - 170 x 55

Premium Crystal Cello Bags (12" x 6" - Cone) Premium Crystal Cello Bags (2.5" x 2" x 6") Premium Crystal Cello Bags (3.5" x 2" x 7.5") Premium Crystal Cello Bags (4" x 2" x 9") Premium Crystal Cello Bags (4" x 2.5" x 10.25") Premium Crystal Cello Bags (4.75" x 6.75") Premium Crystal Cello Bags (5" x 3" x 11.5")

Natural Raffia

Orange Curling Ribbon

Organza Bag - Black (4" x 3")

Organza Bag - Black (6.5" x 5")

Organza Bag - Black (9" x 5.5") Organza Bag - Gold (4" x 3")

SPECIALTY PACKAGING SUPPLIES.

METAL TINS - LIP TUBES - METAL & GLASS BOTTLES

SPECIALTY PACKAGING

2 ml Clear Square Jar with Clear Top 1/4 oz Clear Hinged Compact 1/4 oz Clear Pot & Clear Screw Top 4 ml Natural Plastic Roll On Bottle Natl Top 5 ml Frosted Plastic Roll On Bottle Natl Top 1/2 oz Clear Pot & Clear Screw Top 1/3 oz Clear Jar with Black Top 1/3 oz Clear Jar with Natural Top 1/3 oz Clear Jar with White Top 10 ml Clear Plastic Bottle, Sprayer, Cap Top 15 ml Clear Plastic Bottle and Roller White Cap 1.7 oz Natural Airless Pump, Bottle & Top Set 0.07 oz Lip Tube & Cap - NATURAL, SLIM ROUND 0.15 oz Lip Tube & Cap - NATURAL, OVAL 0.15 oz Lip Tube & Cap - WHITE, OVAL 0.15 oz Lip Tube Only - BLACK, ROUND 0.15 oz Lip Tube Only - NATURAL, ROUND 0.15 oz Lip Tube Only - WHITE, ROUND 1 oz Clear Push Up Sticks & Tops 1.5 x 6" Clear PETG Tube with White Cap 128 oz (1 gallon) White Bucket & Lid with Gasket 2 oz Natural Twist-up Tube & Top 2.25 oz White Lotion Bar Tube & Top - Dial Up 5 oz Paper Powder Shaker Container - White Glass Packer - Large Glass Packer - Small Lip Tube Individual Box - (WHITE COLOR) Silver Aluminum Bullet - - 2.5 oz (24/410) Silver Aluminum Bullet - 4 oz (24/410) White Bucket & Lid with Gasket - 3.5 gallon White Handled Pail & Tab Lid - 1 gallon

SPECIALTY TOPS

Black Cap for 7 ml Clear Glass Roll On Bottle Cap for Lip Tube - Black, Round Cap for Lip Tube - Natural, Round Cap for Lip Tube - White, Round Surplus - Cap for Lip Tube - Bright Pink, Round Surplus - Cap for Lip Tube - Dk Red, Round Surplus - Cap for Lip Tube - Tan, Round White Cap for 7 ml Clear Glass Roll On Bottle

TINS

0.25 oz Lip Slide Tin Set - Silver 0.5 oz Silver Shallow Metal Tin Assembled Set 1 oz Silver Shallow Metal Tin Assembled Set 2 oz Silver Shallow Metal Tin Assembled Set 4 oz Silver Shallow Metal Tin Assembled Set

GLASS BOTTLES

1 oz Clear Glass Boston Round - 20/400 7 ml Glass Bottle, Metal Roller Ball - Black 7 ml Glass Bottle, Plastic Roller - Black 7 ml Glass Bottle, Plastic Roller - White 2 oz Amber Glass Wide Mouth Bottle 4 oz Clear French Square Glass Bottle 8 oz Clear French Square Glass Bottle 16 oz Clear French Square Glass Bottle



START UP YOUR BUSINESS WITH STARTER KITS.



FUN & EASY KIT LOOKS GOOD ENOUGH TO EAT!

THESE CARAMEL APPLETUP BALMS WERE MADE WITH A SIMPLE STARTER KIT. BUY ALL OF THE INGREDIENTS AND SUPPLIES TO MAKE THIS PRODUCT FOR ONE FLAT PRICE!



CRAFTER'S CHOICE® CREAMY CARAMEL - SWEETENED FLAVOR OIL 611

A decedent creamy blend of caramelized sugar and farm fresh butter blended to sweet perfection.

"I just started using this flavor oil and my customers love it! I like the flavor selection that you offer. Keep up the great work and I will be your customer forever!"



Customer Review - Cindy, 5/2014

STARTER KITS.

SOAP MAKING KITS - HOME CARE - PET CARE KITS

SOAP MAKING KITS

A Single Rose Soap Making Kit Abalone & Sea Shells Soap Making Kit Acorn & Cinnamon Sticks Soap Making Kit Americana Stars Soap Pop Kit Anchors Away Americana Soap Making Kit Apple Balsam Pine Tree Soap Loaf Kit Apple Brown Betty Soap Loaf Kit Artistic First Snow Soap Tray Mold Kit Artistic Perfect Pumpkin Soap Kit Baby Ducks Soap Making Kit Bath Tea Guest Soap Making Kit Be My Valentine Soap Making Kit Bed of Roses Loaf Soap Making Kit Beer Soap Pop Making Kit Birthday Party Ducks Soap Making Kit Black Tie Soap Making Kit Blades of Grass Gridiron Soap Making Kit Blank Canvas Soap Making Kit Blue Heart Soap Bar Kit Calendula Sun Soap Making Kit Candy Corn Soap Making Kit (in clamshell) Candy Shop Soap Pop Kit Candy Swirl Lollipop Soap Making Kit Celebration Loaf Soap Loaf Kit Celtic Rectangle Soap Making Kit Champagne at Midnight Soap Making Kit Champagne Soap Loaf Kit Chocolate Truffles Bar Soap Making Kit Chunky Ocean Rain Soap Making Kit Chunky Pink Berry Mimosa Soap Kit Class of 2013 Soap Making Kit Coconut Milk & Luffa Soap Loaf Kit Coffee Mocha Loaf Soap Making Kit Confetti Guest Soap Loaf Kit Curlz and Stars Soap Loaf Kit Easter Cross Soap Making Kit Easter Eggs in Basket Soap Making Kit Easter Eggs with Embed Paper Soap Kit Elegant Holiday Soap Loaf Kit Embedded White Calla Lillies Soap Kit Fall Luffa Soap Making Kit Fish in a Dish Soap Making Kit Fisherman Soap Making Kit Flower Power Apricot Scrubby Soap Kit Fluorescent Neon Layers Soap Loaf Kit Football Soap Making Kit Gingerbread Man Pop Soap Making Kit

Glitter and Glam Soap Making Kit Glittery Party Cupcakes Soap Making Kit Graduation Cap Soap Making Kit Green Beer & Clover Leaf Soap Loaf Kit Gym Bag Soap Making Kit - Single Use Halloween Ducks Soap Making Kit Heart Wedding Rings Soap Making Kit Hearts and Clovers Soap Loaf Kit Holiday Ducks Soap Making Kit Holiday Gift Box Soap Kit Hoot Owl Soap Making Kit Iced Tea Soap Loaf Kit Inspirational Soap Bar Kit Japanese Cherry Blossom Soap Kit Kids Critter MP Soap Making Kit Kitchen Scrubbie MP Soap Making Kit Lemon Sugar Soap Making Kit Leprechaun's Gold Soap Loaf Kit Margarita Lime Soap Loaf Kit Melon Cupcakes Soap Making Kit Mens Clay and Tea Tree Soap Kit Mens Shave Soap Making Kit Mens Travel Shave Soap Making Kit Mustache Soap Making Kit My Teens Favorite Bar Soap Making Kit Neapolitan Soap Pop Kit Neopolitan Ice Cream Loaf Soap Kit Oatmeal Scrubby Soap Making Kit Ombre Bunny Guest Soap Kit Pamper Me Pedicure (Blue) Soap Kit Pamper Me Pedicure (Green) Soap Kit Pamper Me Pedicure (Orange) Soap Kit Pamper Me Pedicure (Red) Soap Kit Paw Prints and Footballs Soap Kit Pet Paws Soap Making Kit Photo Frame Soap Making Kit Pink Berry Mimosa Cupcake Soap Kits Pink Ribbon Bar Soap Kit Poppy Flowers Soap Making Kit Pot O' Gold Soap Making Kit Purple Calla Lily Soap Cakes Kit Raindrop Soap Loaf Kit Rainy Day Soap Making Kit Reindeer Ducks Soap Making Kit Retro Bicycle Soap Making Kit Rustic Wedding Favors Soap Kit

Santa's Tree Farm Soap Kit

School Books Soap Kit School Chalkboard Eraser Soap Kit School Ruler & Eraser Soap - Guest Bar Kit Scrabble Tiles Soap Favor Kit Sea Glass Guest Soap Making Kit Sea Glass Soap Loaf Kit Snow Balls Soap Making Kit Snow Cone Soap Loaf Kit Snow Globe Soap Kit Soap Frosting Starter Kit Spa Duck Soap Making Kit Sport Ball Embed Paper Soap Making Kit Star and Curls Tree Soap Loaf Kit Summer Fruit Soap Pop Kit Sunny Day Flip Flops Soap Making Kit Team Jersey Soap Making Kit Tree with Falling Snow Soap Loaf Kit Under the Sea 3D Soap Making Kit Valentine Kiss Me Frogs Soap Making Kit Valentine Mini Ducks Soap Making Kit Valentine Sugar Cookies Soap Making Kit Valentine Whoopie Pies Soap Making Kit Very Merry Cranberry Tree Soap Loaf Kit Watermelon Slice Soap Loaf Kit Wedding Gift Box Soap Kit

HOME CARE KITS

Gingham Apple Air Freshener Wax Tart Kit Harvest Ale Air Freshener Wax Tart Kit Kitchen Scrubbie MP Soap Making Kit Multi-Purpose Cleaning Spray/Hand Wash Room and Carpet Refresher Kit

PET KITS

Dog Bone Pet Shampoo Bar Nose & Paws Lotion Bar Kit Pampering Pet Set Kit Pet Paws Soap Making Kit Pet Shampoo Kit Pet Spritz Kit

SPECIALTY SOAP KIT

Soap Frosting Starter Kit

MORE STARTER KITS.

BATH & BODY - LOTIONS - LIQUID SOAPS

Flip Flop Heel Helper Lotion Bar Kit

BATH & BODY KITS

After Sports Waterless Hand Cleaner Kit After-Shave Gel Kit All Natural (From Scratch) Lip Balm Kit All Natural Pink Grapefruit Lip Balm Kit Amber Romance Bath Splash Kit Apple Cider Lotion Making Kit Aromatherapy Lotion Bar Kit Athletic Moisturizing Balm Making Kit Basic Lotion Making Kit Bath Salts with Botanicals Kit Bath Tea with Spa Salts Kit Bath Tub Paints Kit Beach Bag Travel Set Kit Beach Bag Travel Set Kit Beach Bag Travel Set Kit Beach Butter Balm Kit Beach Day Body Scrub Kit Beer for Men Lotion Making Kit Belly Balm Lotion Bar Kit Black Raspberry Vanilla Body Wash Kit Blueberry Bath Whip Making Kit Blushing Body Butter Kit Body Glitter Gel Kit Body Spray Kit - Do Not Bug Me Callus Cream Hand Care Kit Carrot Extract Facial Cleanse & Polish Kit Champagne Kisses Body Wash Kit Chocolate Mint Lip Gloss Kit Coconut Milk & Lavender Bath Salt Kit Cool Menthol Foot Scrub Kit Cool Menthol Foot Scrub Kit Cooling Cucumber Face Mask Kit Cotton Candy Emulsified Sugar Scrub Kit Cotton Candy Shaving Cream Kit Cranberry Lip Scrub and Body Butter Kit Cranberry Thumbprint Cookie Bath Tart Kit Creamy Berry Lip Balm Kit Cuticle Cream Kit Cuticle Cream with Mango Butter Kit Don't Bug Me Lotion Bar Kit Easter Carrot Bath Salt Kit Endless Love Shower Gel Kit Face Cream with White Tea Extract Kit Fifty Shades (Alcohol Free) Cologne Kit Flip Flop Heel Helper Lotion Bar Kit

Flower with Rose Petals Bath Fizzie Kit Foaming Cranberry Hand Soap Kit Foaming Fun for Kids Soap Kit Foaming Soy Milk Bath Kit Fresh Lemonade Body Wash Gentle Orange Face Wash with Scrub Goat Milk Lotion Kit Golfers Lotion Making Kit Green Tea Butter Lotion Kit Hair Conditioner Kit Hair Serum - Split End & Shine Kit Hair Shampoo Kit Heart Cupcake Bath Fizzie Kit Hemp Lotion (from scratch) Kit His & Hers Body Wash Kit Holiday Body Care Gift Set Kit Ice Cream Sundae Scrub Kit Lavender Lotion Bar Kit Lavender Rose Bath Fizzie Making Kit Leave In Spray Hair Conditioner Kit Lemongrass Body Wash for Men Kit Liberty Lip Balm Making Kit Locker Room Foot Powder Making Kit Luxurious Lime Foot Soak Kit Marshmallow Sugar Scrub Kit Massage and Body Oil Kit Massage Bar Making Kit Mechanics Scrub Kit Melon Ball Bath Fizzie Kit Melon Cube Sugar Scrub Kit Melon Scoop Salt Scrub Kit Men's Cooling Face Refresher Kit Mens Pre Shave Oil & After Shave Kit Mustache Wax & Beard Oil Kit Orange Ginger Bath Cookie Kit Our Best Sugar Scrub Kit - Gingerbread Our Best Sugar Scrub Kit - Peppermint Our Best Sugar Scrub Kit - Vanilla Pampered Hands Kit - 3 Recipes Pampering Mom Bath Fizzie Kit Peppermint Cream Massage Oil Kit Peppermint Salt Scrub Cube Kit Perfect Pumpkin Salt Scrub Kit Pink Chiffon Heart Bath Melt Kit

Pink Pair Lotion & Shower Gel Kit Pink Sugar Bath Fizzie Kit Pre-Sun Lotion Bar Kit Pretty Feet Lotion Stick Kit Pretty Feet Lotion Stick Kit Pumpkin Bath Melts Kit Revitalizing Face Mask Kit Robin Egg in Nest Bath Fizzie Kit Roll On Perfume Kit - Sun and Sand Romantic Trio Massage Oil Kit Ruby Red Raspberry Lip Gloss Kit Sea Salt Hair Spritz Kit Shea Butter & Pink Grapefruit Salt Scrub Kit Shimmer Stick Kit Shimmery Marshmallow Fluff Lotion Making Kit Shower and Tub Tab Kit - Muscle Rescue Shower and Tub Tab Kit - Ouiet Time Shower and Tub Tab Kit - Sinus Shower and Tub Tab Kit - Sleep Time Shower and Tub Tab Kit - Stress Less Silky Souffle Lotion Making Kit - Pink Grapefruit Slithering Snakes Shower Gel Kit Soap Frosting Starter Kit Softly Silky Hair Shampoo & Conditioner Kit Soothing Serenity Face/Body Cream Kit Soothing Shaving Cream Kit Spa Bath Salt Kit - Four Scents and Colors Spiced Gum Drops Scrub Kit Spiced Pumpkin Latte Sugar Scrub Kit Sprayable Perfume Kit - Sun and Sand Strawberries & Champagne Bubble Bath Kit Striped Candy Lip Balm Kit Sugar Leaf Lotion Bar Kit Summer Shimmer Lotion Making Kit Sweet Orange Lip Balm Kit Sweetie Tarts Bath Fizzie Kit Tropical Drink Lip Butter and Scrub Kit Valentine Ducky Bath Fizzie Kit Vanilla Mint Lip Balm Kit Waterless Hand Cleaner Kit Watermelon Bath Fizzie Pops Whipped Chamomile Body Butter Kit Whipped Pumpkin Butter Lotion Making Kit Whipped Shea Butter Lotion Making Kit Winter Wonder Lotion Bar Kit



NATURAL COLORS & EXFOLIANT SAMPLER KITS

NATURAL COLORS - CLAYS - EXFOLIANTS - MICAS & MORE

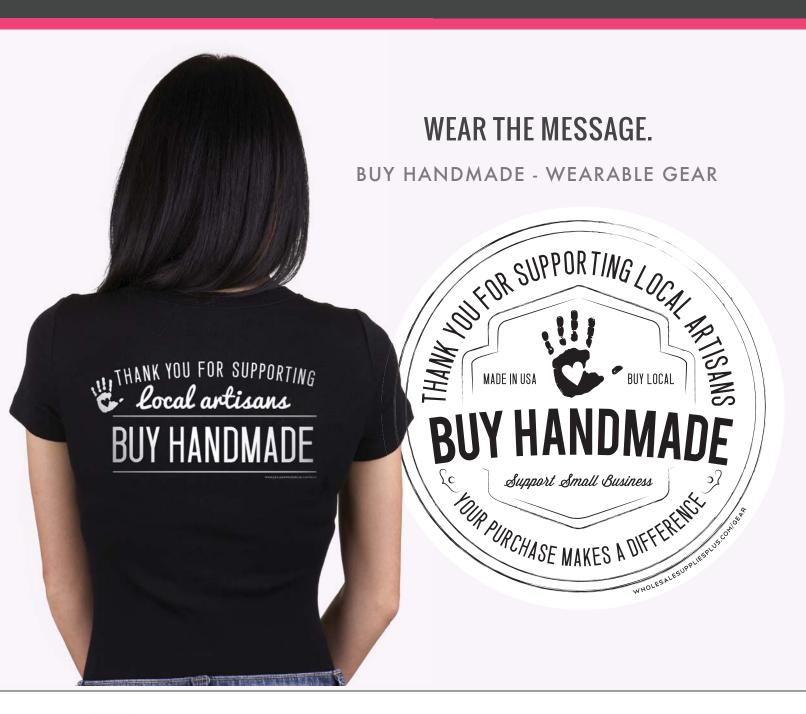














TOOLS & ACCESSORIES.

MEASURING CUPS - SOAP CUTTERS - EMBEDS & MORE

TOOLS

Bath Bomb Ball Mold - 2.75" diameter Bath Fizzy Super Scooper Beaker - Natural Polypropylene Cutter - Stamp & Punch Combo Decorator Pro - Stainless Steel Droppers - Plastic Evewash Gloves Latex (Extra Large) - Powder Free Gloves Latex (Large) - Powder Free Gloves Latex (Medium) - Powder Free Gloves Latex (Small) - Powder Free Gloves Vinvl (Extra Large) - Low Powder Gloves Vinyl (Large) - Low Powder Gloves Vinvl (Medium) - Low Powder Gloves Vinvl (Small) - Low Powder Grater Hairnets - 21 inch Disposable Jelly Roll Pan Mask - Basic Procedures Mask with Exhalation Valve Measuring Cup - 1 ounce, Clear Blue HDPE Measuring Cup - 1 ounce, Natural HDPE Mesh Bath Tea Ball Mini Mixer - Cordless Mitre Box - For CC Regular Loaf Mix & Pour Funnel Pitcher

Pail Opener pH Test Strips - Paper Roll pH Test Strips - Plastic Strips Rotary Drum Pump Safety Equipment Kit Safety Glasses Safety Glasses - Standard Scale - Digital Display (Professional) Scoop - 0.15 ml (Micro Size) Scoop - 1/2 ounce Scoop - Squeeze Handle (Medium) Scoop - Squeeze Handle (Small) Soap Dish - Premium White Oak, Large Soap Dish - Premium White Oak, Medium Soap Loaf Equipment Kit Soap Loaf Equipment Kit - Mini Kit Soap Pop Sticks Spatula - 2.3" (Curved White Plastic) Spatula - 2.5" (Straight Black Plastic) Spatula - 2.5" (Straight Natural Wood) Spatulas - 5.75" (Straight White Plastic) Stackable Racks Straight Soap Cutter Thermometer - High Temperature Thermometer - Infrared, Professional Wavy Soap Cutter

TOYS & ACCESSORIES

10 inch Luffa 5 inch Luffa 7/8 inch Luffa Baby Shower Boy and Girl Duck Toys Bath Tub Duck Toys Birthday Duck Toys Candy Sprinkles - Carnival Colors Candy Sprinkles - Chocolate Brown Clear Soothing Spa Mask - SURPLUS Embed Paper for Soap (Water Soluble Paper) Gingerbread Men (Mini) Toys Gold Fish - Vinvl Halloween Duck Toys Holiday Duck Toys Monster Duck Tovs Reindeer Duck Toys Scoop - 1/2 ounce Shaving Brush - Boar Bristle (Green) Shaving Brush - Boar Bristle (Ivory) Shaving Brush - Boar Bristle (Navy) Snake Vinvl Tov Soap Dish - Premium White Oak, Large Square

Soap Dish - Premium White Oak, Medium

Spatula - 2.3" (Curved White Plastic) Spatula - 2.5" (Straight Black Plastic) Spatula - 2.5" (Straight Natural Wood) Spatulas - 5.75" (Straight White Plastic)



Valentine (Mini) Duck Toys Valentine Frog Toys - Vinyl

Rectangle

Turtle Toys

SALES & COUPONS | OCTOBER 2014

SALE CALENDAR OCTOBER 2014						
SUN.	MON.	TUES.	WED.	THUR.	FRI.	SAT.
	ост. 6		ODA & CITF - MONDAY	RIC ACID , OCTOBER	R 6TH	
	ост. 13		ATMEAL PRO - MONDAY	DDUCTS , OCTOBEF	R 13TH	
	OCT. 20		BATH WHIP - MONDAY	, OCTOBEF	R 20TH	
	ост. 27			AGRANCE O , OCTOBER		
	NOV.		<mark>K LOTION B</mark> A - MONDAY	A <mark>SE</mark> , novembe	ER 3RD	

FRAGRANCE OF THE MONTH

Crafters Choice™ WARM VANIIIA SUGAR*

ON SALE IN OCT.

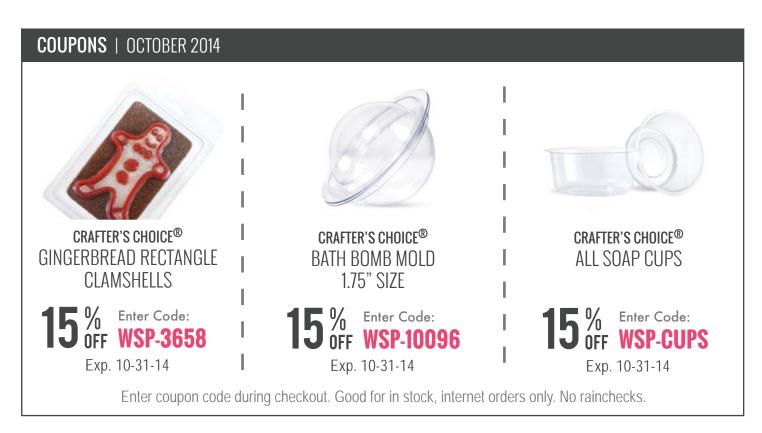


WIN \$50 GIFT CERTIFICATE FOR PARTICIPATING IN O&A

Every week, our top contributors to WSP product Q&A will receive a gift certificate of \$50, \$30, \$15, \$10, and \$5 to WSP.

RECEIVE COUPONS FOR RATING PRODUCTS ON WSP

Every time you submit a product review on the WSP website, you will receive a coupon for that product that can be applied on your next order!



HANDMADE LLIANCE

Join Today and COSMETIC Help Make a Difference!

"Supporting Over 260,000 Small Handmade Cosmetic Microbusiness and the Communities They Serve"

The Handmade Cosmetic Alliance is an alliance of artisans, business owners, cosmetic and soap makers from across the country that want to preserve the freedom to produce and sell handmade soap & cosmetics in the USA.

> For More Information and to Get Involved. Join for Free! HandmadeCosmeticAlliance.org





Qualify to become distributor of soap making supplies through Crafter's Choice and be eligible for special pricing. Ensure that your students are getting the very best supplies for the best prices.

Crafters-Choice.com



Dne-Stop Supply Shop

- SOAP MAKING SUPPLIES
- BATH & BODY SUPPLIES
- STARTER KITS
- FRAGRANCE & ESSENTIAL OILS
- BOTTLES, TUBES, JARS, BAGS & BOXES
- GEAR FOR HANDMADE ARTISANS

www.WholesaleSuppliesPlus.com



This affordable, easy-to-use website can help you create what you need to help you succeed.

- **Standard Web Templates**
- **E-Commerce Templates**
- **Graphic Design Services**



Call to Place Your Order: 800.908.7042

READER FEEDBACK

We love to hear feedback from our readers. Here are some reviews shared on our social media pages. Thank you so much for taking the time to share a kind word with us!



PREVIOUS ISSUES...

For more articles online, visit www.WholesaleSuppliesPlus.com/Handmade



AUTUMN & SPICE September 2014



BACK TO SCHOOL August 2014



FARMER'S MARKETS July 2014



ALL-AMERICAN June 2014



SUMMER ISSUE May 2014