

# **Michigan Flu Focus**

Weekly Influenza Surveillance Report

December 10, 2021

Vol. 19; No. 9

# Week Ending December 4, 2021 | WEEK 48

#### Editor: Sue Kim Editor email: <u>KimS2@michigan.gov</u>

Data provided in this report are preliminary and will be updated as additional data is received

Influenza-Like Illness (ILI) Activity Level Indicator Determined by Data Reported to ILINet

### Updates of Interest

A Morbidity and Mortality Weekly Report (MMWR) Notes from the Field was recently published summarizing an influenza A (H3N2) outbreak on a university campus in Michigan.

See the following link for the Early Release: https://www.cdc.gov/mmwr/volumes/70/wr/mm70 49e1.htm?s cid=mm7049e1 W

## **Seasonal Flu Vaccination Coverage**

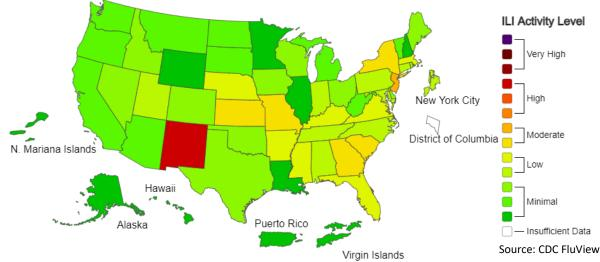
Michigan's goal is to vaccinate **4 million** residents during the 2021-2022 flu season.

As of <u>December 7, 2021</u> there have been 2,644,177 doses administered (67.7% towards goal) for the 2021-2022 flu season.

Please visit the Flu Vaccination Dashboard at <u>www.michigan.gov/flu</u> for more info.

This system monitors visits for ILI (fever and cough or sore throat), not laboratory confirmed influenza and may capture patient visits due to other respiratory pathogens that cause similar symptoms.





Note: This map represents U.S. ILI activity levels reported to ILINet. The display used in past seasons showing Geographic spread of influenza has been suspended for the 2021-2022 influenza season

## Influenza-associated Pediatric Mortality

Nationally, zero (0) influenza-associated pediatric deaths have been reported thus far for the 2021-2022 flu season.

No pediatric deaths have been confirmed by MDHHS for the 2021-2022 flu season to date.

# Influenza-like Illness Outpatient Surveillance

## Week Ending Dec 4, 2021

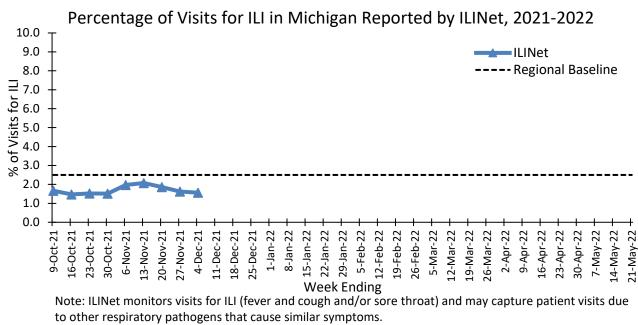
## U.S. Outpatient Influenza-like Illness Surveillance Network (ILINet)

Michigan participates in ILINet, a collaborative effort between the CDC, state and local health departments, and volunteer sentinel clinicians as part of Michigan's influenza surveillance. ILINet provides data on the total number of outpatient visits to health care providers seen for any reason and the number of those patients with influenza-like illness (ILI<sup>‡</sup>). Participating Michigan emergency department and urgent care facilities send syndromic data voluntarily in near real-time to the Electronic Surveillance System for the Early Notification of Community Based Epidemics (ESSENCE). Discharge diagnosis and chief complaint data elements are used to determine whether visits meet the ILI case definition. One-hundred and forty-one (141) Michigan facilities contributing data to ESSENCE were validated and enrolled in ILINet for the 2021-2022 flu season.

<sup>+</sup>ILI is defined as fever (>100°F) and a cough and/or a sore throat (new definition for the 2021-2022 season).

#### Number of Reports and ILI % by Region during this time period:

Region	С	N	SE	SW
No. of Reporters (151)	51	18	54	28
ILI %	1.4	1.8	1.7	1.4





## Michigan ILI Activity: 1.6%

(Last week: <u>1.6</u>%) Regional Baseline\*: 2.5% A total of 1,227 patient visits due to ILI were reported out of 78,493 outpatient visits for Week 48.

\*Regional baseline is determined by calculating the mean percentage of patient visits due to ILI during non-influenza weeks for the previous three seasons and adding two standard deviations.

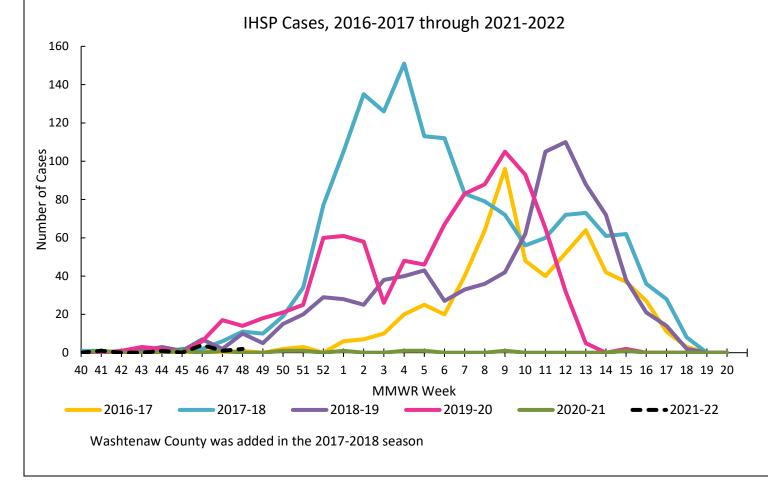
#### **National Surveillance**

In the United States, <u>2.5</u>% of outpatient visits were due to ILI (Last week: 2.4%) This is **at** the national baseline of 2.5%

## Influenza Hospitalization Surveillance Project (IHSP)

The CDC's Influenza Hospitalization Surveillance Network (FluSurv-NET) provides populationbased rates of laboratory-confirmed influenza-associated hospitalizations from October 1<sup>st</sup> through April 30<sup>th</sup> each year. Michigan participates as an IHSP state in FluSurv-NET for Clinton, Eaton, Genesee, Ingham, and Washtenaw Counties.

There were 2 (1 pediatric, 1 adult) influenza-associated hospitalizations reported to MDHHS for the IHSP during this time period. Since October  $1^{st}$ , <u>9</u> (2 pediatric, 7 adult) influenza-associated hospitalizations were reported in the catchment area for the 2021-2022 season.



## Join the Influenza Sentinel Hospital Network (ISHN)!

What is it? ISHN is a group of hospitals in Michigan that voluntarily report weekly aggregate counts of influenza positive inpatients to assist MDHHS with statewide influenza surveillance.

<u>How it works</u>: As a participating hospital in the ISHN, you would complete a brief Survey Monkey every week containing:

- Number of hospitalizations with a positive influenza test by age group during that time period
- The total number of hospitalizations due to any condition during that time period (if available)

The data you provide will assist public health in recognizing changes in the age or geographic distribution of influenza in this population.

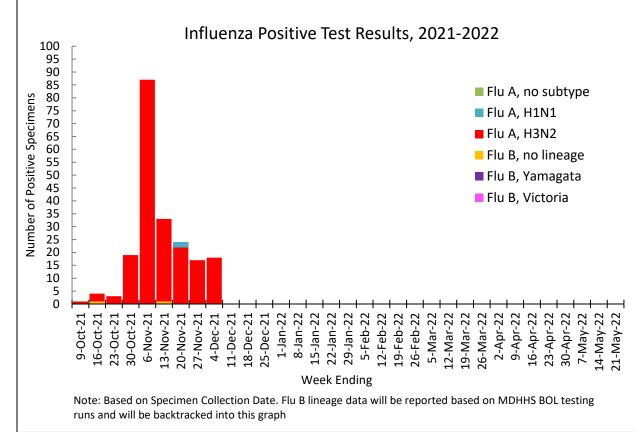
If your facility is interested in participating or would like more information, please contact Sue Kim (<u>KimS2@michigan.gov</u>)

## **MDHHS BOL Virology Laboratory Data**

There were <u>18</u> (4C, 0N, 1SE, 13SW) positive influenza results reported by the MDHHS Bureau of Laboratories (BOL) during this time period. Positive flu results for the 2021-2022 season are summarized below.

#### # of Positive Influenza Virus Results by Region

	С	Ν	SE	SW	Total
H1N1	0	0	2	0	2
H3N2	11	0	156	35	202
Infl B	0	0	2	0	2
Total	11	0	160	35	206



#### Michigan Sentinel Clinical Lab Network Respiratory Virus Data

Nine (9) sentinel clinical labs (2SE, 1SW, 5C, 1N) reported for the week ending 12/4

	SE Region			
Influenza A:	elevated			
Influenza B:	sporadic			
Parainfluenza:	elevated			
RSV:	moderate			
Adenovirus:	elevated			
hMPV:	low			
	Central Region			
Influenza A:	low			
Influenza B:	sporadic			
Parainfluenza:	slightly elevated			
RSV:	elevated			
Adenovirus:	slightly elevated			
hMPV:	low			
	SW Region			
Influenza A:	elevated			
Influenza B:	sporadic			
Parainfluenza:	low			
RSV:	elevated			
Adenovirus:	sporadic – low			
hMPV:	sporadic – Iow			
	North Region			
Influenza A:	sporadic			
Influenza B:	no activity			
Parainfluenza:	low			
RSV:	elevated			
Adenovirus:	low			
hMPV:	low			

There was 1 (1C, ON, OSE, OSW) influenza outbreak reported to MDHHS during this time period. Influenza outbreaks for the 2021-2022 season are summarized below.

# of Influenza Outbreaks by MI Region					
Facility Type	С	N	SE	SW	Total
Schools: K-12 & College	1	0	1	2	4
Long-term Care / Assisted Living Facility	0	0	0	1	1
Healthcare Facility	0	0	0	0	0
Daycare	0	0	0	0	0
Homeless Shelter	0	0	0	0	0
Correctional Facility	0	0	0	0	0
Other	0	0	0	0	0
Total	1	0	1	3	5

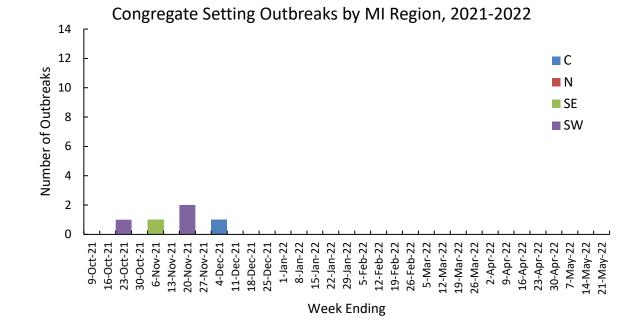
## Did you know?

Congregate setting outbreaks of viral respiratory illness are <u>required</u> to be reported to your local health department? See:

- Influenza Guidance for Healthcare Providers
- <u>Guideline for influenza and</u>
  <u>Respiratory Virus Outbreaks in</u>
  <u>Long-Term Care Facilities</u>

Note: Data are reported on laboratory confirmed influenza outbreaks. For information on outbreaks exclusively associated with COVID-19, please visit the MDHHS Covid-19 webpage located under Additional Resources on the last page. Non-flu, non-COVID outbreaks and ILI outbreaks without confirmatory flu testing are not reported in the table and graph.

Mixed outbreaks with confirmed flu (including COVID) will be included in the table and graph. There were <u>0</u> mixed outbreaks reported during Week 48.



# Flu Bytes

#### Influenza Vaccine Update Influenza Vaccinations During the COVID-19 Pandemic

On November 12, 2021, The Centers for Disease Control and Prevention (CDC) published a <u>Morbidity and Mortality Weekly Report (MMWR)</u> discussing influenza vaccinations during the COVID-19 pandemic for the months September through December 2020. Data was collected from 11 U.S. Jurisdictions.

Overall, influenza vaccine administration increased 9.0% in 2020 when compared to the average influenza administration in the 2018 and 2019. However, when examining data by age, children aged 6 through 23 months old saw a 13.9% decrease. Similarly, children aged 2 through 4 years old saw a 11.9% decline in influenza vaccination rate.

These findings are consistent with those of a 2021 study of influenza vaccination coverage using national survey data from the National Immunization Survey-Flu and Behavioral Risk Factor Surveillance System (BRFSS). The BRFSS found persons aged 6 months through 17 years old experienced a drop in coverage rates and persons aged 18 years and older experienced an increase in coverage for the 2020-2021 influenza season.

Several factors may have contributed to the decline in coverage rates for children. Worldwide influenza activity was unusually low for the 2020-2021 flu season. Public health measures used to limit the spread of SARS-CoV-2 may have inadvertently contributed to the decline of influenza viruses circulating. Virtual and hybrid schooling may have led parents to believe their children were not at much risk of contracting influenza. Lastly, COVID-19 may have created barriers for parents to access healthcare in the form of well-child visits where influenza vaccination would have been discussed and offered.

Children are considered to be especially vulnerable to developing complications from influenza that may result in hospitalization or death. Everyone 6 months and older is recommended an annual influenza vaccination. Find where to get a flu vaccine at <u>www.vaccinefinder.org</u>.

#### **Influenza News Blast**

- <u>World Health Organization (WHO) Influenza Update</u>
- <u>Mandatory Influenza Vaccination for Healthcare</u>
  <u>Personnel Honor Roll</u>
- Flu and Tdap Vaccination Coverage Among Pregnant Women – United States, April 2021
- <u>CDC Program Engages Partners to Promote Vaccine</u> Equity Among Racial and Ethnic Minority Groups
- Pediatric Flu Deaths During 2019-2020 Reach New High
- <u>CDC 2021-2022 Flu Vaccination Campaign Kickoff</u>
- <u>Study: Identifies Racial and Ethnic Disparities in</u> <u>Severe Flu Outcomes</u>

#### **Additional Resources**

- MDHHS Influenza Webpage
- Influenza Surveillance in Michigan
- MDHHS Bureau of Laboratories (BOL) Webpage and <u>Test Request Forms</u>
- MDHHS COVID-19 Outbreak Reporting
- CDC FluView Weekly Report
- <u>CDC Healthcare Professionals Flu Toolkit</u>
- Immunization Action Coalition: Ask the Experts Flu

## **MDHHS Contributors**

Bureau of Infectious Disease Prevention

S. Bidol, MPH, M. Doebler, MPH, S. Kim, MPH, M. Laski, BS

**Bureau of Laboratories** B. Robeson, MT, V. Vavricka, MS

To be added to the distribution list, please contact Sue Kim at KimS2@michigan.gov